



292 football student-athletes have earned their degrees since Mark Richt became head coach.



2015 GEORGIA FOOTBALL MEDIA GUIDE



TABLE OF CONTENTS

General Information 2 Media Guidelines 3 Radio Network 4 Media Outlets 5
2015 PREVIEW Outlook 6-7 Rosters 8-9 Depth Chart 10 Dog Tracks (Notes) 11-13
COACHING STAFF Mark Richt
2015 PLAYERS 2015 Bulldogs34-55 2015 Signees56-58
OPPONENTS Opponents/Schedules59
2014 SEASON REVIEW
Georgia Stats60-61
Game by Game Indiv. Stats62
Defensive Game-by-Game63
Game-by-Game Participation64
Game-by-Game Team Stats65
Superlatives, Kicking Stats66
The Last Time67
Game Summaries68-74
A LOOK AT
GEORGIA FOOTBALL
GEORGIA FOOTBALL Georgia Football
GEORGIA FOOTBALL Georgia Football76-77 Opportunity for Success78
GEORGIA FOOTBALL Georgia Football
GEORGIA FOOTBALL Georgia Football76-77 Opportunity for Success78 Preparations for Success79 Rankin Smith Student Center79
GEORGIA FOOTBALL Georgia Football76-77 Opportunity for Success78 Preparations for Success79 Rankin Smith Student Center79 What Parents Say80-81
GEORGIA FOOTBALL Georgia Football76-77 Opportunity for Success78 Preparations for Success79 Rankin Smith Student Center79 What Parents Say80-81 Bowl Bound82-83
GEORGIA FOOTBALL Georgia Football
GEORGIA FOOTBALL Georgia Football76-77 Opportunity for Success78 Preparations for Success79 Rankin Smith Student Center79 What Parents Say80-81 Bowl Bound82-83
GEORGIA FOOTBALL Georgia Football
GEORGIA FOOTBALL Georgia Football
GEORGIA FOOTBALL Georgia Football 76-77 Opportunity for Success 78 Preparations for Success 79 Rankin Smith Student Center 79 What Parents Say 80-81 Bowl Bound 82-83 Bulldogs in the NFL 84-89 What the Pros Say 90-91 Butts-Mehre Heritage Hall 92-93 Locker Room & Lounge 93 Sanford Stadium 94 Woodruff Practice Fields 95 Strength & Conditioning 96-97 Athletic Training 98-99 Bulldogs in Spotlight 100-101 Georgia Tradition 102-103 Coaches Pledge 103 CHAMPS/Life Skills 104 Accent on Service 105-106 Bulldogs on the Field 107 Walk-ons 108
GEORGIA FOOTBALL Georgia Football 76-77 Opportunity for Success 78 Preparations for Success 79 Rankin Smith Student Center 79 What Parents Say 80-81 Bowl Bound 82-83 Bulldogs in the NFL 84-89 What the Pros Say 90-91 Butts-Mehre Heritage Hall 92-93 Locker Room & Lounge 93 Sanford Stadium 94 Woodruff Practice Fields 95 Strength & Conditioning 96-97 Athletic Training 98-99 Bulldogs in Spotlight 100-101 Georgia Tradition 102-103 Coaches Pledge 103 CHAMPS/Life Skills 104 Accent on Service 105-106 Bulldogs on the Field 107 Walk-ons 108 East Campus Village 109
GEORGIA FOOTBALL Georgia Football 76-77 Opportunity for Success 78 Preparations for Success 79 Rankin Smith Student Center 79 What Parents Say 80-81 Bowl Bound 82-83 Bulldogs in the NFL 84-89 What the Pros Say 90-91 Butts-Mehre Heritage Hall 92-93 Locker Room & Lounge 93 Sanford Stadium 94 Woodruff Practice Fields 95 Strength & Conditioning 96-97 Athletic Training 98-99 Bulldogs in Spotlight 100-101 Georgia Tradition 102-103 Coaches Pledge 103 CHAMPS/Life Skills 104 Accent on Service 105-106 Bulldogs on the Field 107 Walk-ons 108 East Campus Village 109 This is UGA/Athens 110-111
GEORGIA FOOTBALL Georgia Football 76-77 Opportunity for Success 78 Preparations for Success 79 Rankin Smith Student Center 79 What Parents Say 80-81 Bowl Bound 82-83 Bulldogs in the NFL 84-89 What the Pros Say 90-91 Butts-Mehre Heritage Hall 92-93 Locker Room & Lounge 93 Sanford Stadium 94 Woodruff Practice Fields 95 Strength & Conditioning 96-97 Athletic Training 98-99 Bulldogs in Spotlight 100-101 Georgia Tradition 102-103 Coaches Pledge 103 CHAMPS/Life Skills 104 Accent on Service 105-106 Bulldogs on the Field 107 Walk-ons 108 East Campus Village 109
GEORGIA FOOTBALL Georgia Football
GEORGIA FOOTBALL Georgia Football 76-77 Opportunity for Success 78 Preparations for Success 79 Rankin Smith Student Center 79 What Parents Say 80-81 Bowl Bound 82-83 Bulldogs in the NFL 84-89 What the Pros Say 90-91 Butts-Mehre Heritage Hall 92-93 Locker Room & Lounge 93 Sanford Stadium 94 Woodruff Practice Fields 95 Strength & Conditioning 96-97 Athletic Training 98-99 Bulldogs in Spotlight 100-101 Georgia Tradition 102-103 Coaches Pledge 103 CHAMPS/Life Skills 104 Accent on Service 105-106 Bulldogs on the Field 107 Walk-ons 108 East Campus Village 109 This is UGA/Athens 110-111 Famous Classmates/Celebrity 112
GEORGIA FOOTBALL Georgia Football

ONIENIS
Team Records127-129
Overtime/Notable Drives130
Opponent Records/Margin
of Victory/Defeat131
4th Quarter Comebacks132 Record vs. Ranked
Opponents/Streaks133-135
Annual Team Yardage136
Georgia's Longest137
Homecoming Games135
SEC Statistical Champs138
ACADEMICS
NCAA Honors Program
Accent on Academics140
Academic All-SEC141
HISTORY & TRADITION
Attendance Records143
Sanford Stadium144-145
Starting Lineups since
1957146-150
Lettermen151-159
All Star Games
Georgia vs. Competition160 Yearly Scores161-166
Series Records167-172
JV Bulldogs172
Captains173-174
All-Time Asst. Coaches174
Former Head Coaches175-177
Former AD's177
Faculty Reps178 All-Southern Conf178
All-SEC178-179
Freshman All-SEC179
All-Americans180-185
Freshman All-Americans185
Herschel Walker186
Sinkwich/Trippi/Sapp187 NFL Bulldogs188-191
College Hall of Fame192
National Champions193
Winningest 1-A Teams/
SEC Titles/Milestones194
Poll History195-196
TV Appearances197-198 Artificial Turf198
Bulldogs Spotlight199-202
BOWL HISTORY
Bowl Records/SEC Championships203-204
-
THE UNIVERSITY
Georgia Traditions
SEC/Band/Cheerleaders200-208
STAFF UGA Pros. Joro Morohand. 210.
UGA Pres. Jere Morehead210 UGA Athletic Board210
J. Reid Parker Dir. of Athletics211
Senior Staff211
Support Staff212

INDEX

Academics103, 139-142
Accent on Service 105-106
All-Americans 180-185
Freshman All-Americans185
All-Southern Conf178
All-SEC
All-Star Games
An-Star Games
Artificial Turf198
Athens110-111
Athletic Board210
Athletic Directors177, 211
Athletic Training 98-99
Attendance Records143
Band, Redcoat209
Bowl Tradition 82-83
Bowl Records82-83, 200-201
Brown, Thomas18
Bulldogs on the Field107
Bulldogs Spotlight 100, 199-201
Bullpups vs. Baby Jackets172
Butts-Mehre Heritage Hall 92-93
Contains 172 174
Captains173-174
Celebrities112
Champions, National193
SEC3, 200
Champ. History190, 200
Champs/Life Skills104
Cheerleaders209
Circle of Honor200
Coaches, Assistant18-26
All-Time Asst. Coaches174
II 1 C
Head. Current
Head, Current
Former Head Coaches 175-177
Former Head Coaches 175-177 Coaches Pledge103
Former Head Coaches 175-177 Coaches Pledge
Former Head Coaches 175-177 Coaches Pledge 103 Colors 182 Courson, Ron 33 Competition 160 Decade Records 129 Depth Chart 10 Dog Tracks (Notes) 11-13 Dooley, Vince 103, 177 Eason, John 27 East Campus Village 109 Ekeler, Mike 19
Former Head Coaches 175-177 Coaches Pledge 103 Colors 182 Courson, Ron 33 Competition 160 Decade Records 129 Depth Chart 10 Dog Tracks (Notes) 11-13 Dooley, Vince 103, 177 Eason, John 27 East Campus Village 109 Ekeler, Mike 19
Former Head Coaches 175-177 Coaches Pledge
Former Head Coaches 175-177 Coaches Pledge 103 Colors 182 Courson, Ron 33 Competition 160 Decade Records 129 Depth Chart 10 Dog Tracks (Notes) 11-13 Dooley, Vince 103, 177 Eason, John 27 East Campus Village 109 Ekeler, Mike 19 Facilities 92-99, 144-145 Faculty Reps 175, 207
Former Head Coaches 175-177 Coaches Pledge

MEI Dulldoge 94 01 195	211
NFL Bulldogs84-91, 185-	188
Notes11	-13
Opportunities for Success	
Opponents 60	
Outlook, 2015	6-7
What Parents Say 80	-81
Players Bios34	58
Poll History195-	
Practice Fields	95
Preparation for Success	
Pronunciation Guide	10
Preparation & Success	
Pruitt, Jeremy	22
Radio Network	4
Records	
Annual Team Yardage	136
4th Quarter Comebacks	120
Individual / Career 113-	
Individual Def. Record	126
Longest Plays	137
Margin of Victory/Defeat	131
Overtime/Notable Drives	
Overtime/Notable Drives	121
Opponent Records	131
Record by Decade	129
Special Teams	
Team Records 127-	129
Wins over Ranked Opponents	
/Streaks133-	125
/Sileaks155-	13.
Rocker, Tr <mark>a</mark> cy	2:
Rosters	8-9
Richt, Mar <mark>k</mark> 14-17	, 77
Sale, Rob . <mark>.</mark>	24
Sanford S <mark>ta</mark> dium94, 144-	145
Sapp, Theron	18
Schedu <mark>le</mark> , 2015	BC
Opponent	BC 59
Opponent	BC 59
OpponentSchottenheimer, Brian	BC 59 25
OpponentSchottenheimer, Brian161-	BC 59 25
OpponentSchottenheimer, Brian161- Scores161- SEC Stat Notes	BC 59 25 166 138
Opponent	BC 59 25 166 138 172
Opponent	BC 59 25 166 138 172 26
Opponent	BC 59 25 166 138 172 26
Opponent	BC 59 25 166 138 172 26 5-58
Opponent	BC 59 25 166 138 172 26 5-58
Opponent	BC 59 25 1166 138 172 26 5-58 187 209
Opponent	BC 59 25 166 138 172 26 5-58 187 209
Opponent	BC 59 25 1166 138 172 26 5-58 187 209 208
Opponent	BC 59 25 1166 138 172 26 5-58 187 209 208
Opponent	BC 59 25 1166 138 172 26 5-58 187 209 208
Opponent Schottenheimer, Brian Scores 161- SEC Stat Notes 167- Sherrer, Kevin Signees 56 Sinkwich, Frank 33, 98 Sports Medicine 33, 207- Senior Senior Support 27-32,	BC 59 25 166 138 172 26 5-58 187 208 208 211 212
Opponent Schottenheimer, Brian Scores 161- SEC Stat Notes 167- Sherrer, Kevin Signees 56 Sinkwich, Frank 33, 98 Sports Medicine 33, 207- Senior 27-32, Starting Lineups 146-	BC 59 25 138 172 26 26 26 29 208 211 212 150
Opponent Schottenheimer, Brian Scores 161- SEC Stat Notes 167- Sherrer, Kevin Signees 56 Sinkwich, Frank 33, 98 Sports Medicine 33, 207- Senior 27-32, Starting Lineups 146- Stats, 2014 stats 60	BC 59 25 138 172 26 5-58 187 209 2-99 211 212 150
Opponent Schottenheimer, Brian Scores 161- SEC Stat Notes 167- Sheries Records 167- Sherrer, Kevin 56 Signees 56 Sinkwich, Frank 33, 98 Sports Medicine 33, 207- Senior 15-33, 207- Senior 27-32, Starting Lineups 146- Stats, 2014 stats 60 Strength & Conditioning 30, 96	BC59252525262626262626262626262626262626262726
Opponent Schottenheimer, Brian Scores 161- SEC Stat Notes 167- Sheries Records 167- Sherrer, Kevin 56 Sinkwich, Frank 33, 98 Southeastern Conf 33, 98 Staff 15-33, 207- Senior 27-32, Starting Lineups 146- Stats, 2014 stats 60 Strength & Conditioning 30, 96 Traditions 102-103,	BC59252525252525252525262626262626262626262026
Opponent Schottenheimer, Brian Scores 161- SEC Stat Notes 167- Sheries Records 167- Sherrer, Kevin 56 Sinkwich, Frank 33, 98 Southeastern Conf 33, 98 Staff 15-33, 207- Senior 27-32, Starting Lineups 146- Stats, 2014 stats 60 Strength & Conditioning 30, 96 Traditions 102-103,	BC59252525252525252525262626262626262626262026
Opponent Schottenheimer, Brian Scores 161- SEC Stat Notes 167- Sheries Records 167- Sherrer, Kevin 56 Signees 56 Sinkwich, Frank 33, 98 Sports Medicine 33, 207- Senior 27-32, Starting Lineups 146- Stats, 2014 stats 60 Strength & Conditioning 30, 96 Traditions 102-103, Trippi, Charley 102-103,	BC592525262626262626262626262626262626262620262026202620
Opponent Schottenheimer, Brian Scores 161- SEC Stat Notes 167- Sheries Records 167- Sherrer, Kevin 56 Signees 56 Sinkwich, Frank 33, 98 Sports Medicine 33, 207- Senior 27-32, Starting Lineups 146- Stats, 2014 stats 60 Strength & Conditioning 30, 96 Traditions 102-103, Trippi, Charley TV TV Spotlight 100-	BC5925 166 138 172262626 209 208 201 150 0-67 205 187 101
Opponent Schottenheimer, Brian Scores 161- SEC Stat Notes 167- Sheries Records 167- Sherrer, Kevin 56 Sinkwich, Frank 33, 98 Southeastern Conf 33, 98 Staff 15-33, 207- Senior 27-32, Starting Lineups 146- Stats, 2014 stats 60 Strength & Conditioning 30, 96 Traditions 102-103, Trippi, Charley 17V TV Spotlight 100- TV Appearances 197-	BC59 25 1166 138 172 26 5-58 187 209 211 212 150 0-67 101 1198
Opponent Schottenheimer, Brian Scores 161- SEC Stat Notes 167- Sheries Records 167- Sherrer, Kevin 56 Sinkwich, Frank 33, 98 Sports Medicine 33, 207- Senior 27-32, Starting Lineups 146- Stats, 2014 stats 60 Strength & Conditioning 30, 96 Traditions 102-103, Trippi, Charley 17 TV Spotlight 100- TV Appearances 197- Uga Mascots 206-	BC59 25 1166 138 172 26 5-58 187 209 208 211 212 150 9-67 101 198 208
Opponent Schottenheimer, Brian Scores 161- SEC Stat Notes 167- Sheries Records 167- Sherrer, Kevin 56 Sinkwich, Frank 33, 98 Southeastern Conf 33, 98 Staff 15-33, 207- Senior 27-32, Starting Lineups 146- Stats, 2014 stats 60 Strength & Conditioning 30, 96 Traditions 102-103, Trippi, Charley 17 TV Spotlight 100- TV Appearances 197- Uga Mascots 206- University 110-	BC59 25 1166 138 172 26 5-58 187 208 211 212 205 5-97 205 187 101 198 208 111
Opponent Schottenheimer, Brian Scores 161- SEC Stat Notes 167- Sheries Records 167- Sherrer, Kevin 56 Sinkwich, Frank 33, 98 Southeastern Conf 33, 98 Staff 15-33, 207- Senior 27-32, Starting Lineups 146- Stats, 2014 stats 60 Strength & Conditioning 30, 96 Traditions 102-103, Trippi, Charley 17 Vy Spotlight 100- TV Appearances 197- Uga Mascots 206- University 110- Walker, Herschel 100-	BC5925 1166 138 17226 5-58 187 209 5-99 208 1111 198 208 111 183
Opponent Schottenheimer, Brian Scores 161- SEC Stat Notes 167- Sheries Records 167- Sherrer, Kevin 56 Sinkwich, Frank 33, 98 Southeastern Conf 33, 98 Staff 15-33, 207- Senior 27-32, Starting Lineups 146- Stats, 2014 stats 60 Strength & Conditioning 30, 96 Traditions 102-103, Trippi, Charley 17 Vy Spotlight 100- TV Appearances 197- Uga Mascots 206- University 110- Walker, Herschel 100-	BC5925 1166 138 17226 5-58 187 209 5-99 208 1111 198 208 111 183
Opponent Schottenheimer, Brian Scores 161- SEC Stat Notes 167- Sheries Records 167- Sherrer, Kevin 56 Sinkwich, Frank 33, 98 Southeastern Conf 33, 98 Staff 15-33, 207- Senior 27-32, Starting Lineups 146- Stats, 2014 stats 60 Strength & Conditioning 30, 96 Traditions 102-103, Trippi, Charley 17V TV Spotlight 100- TV Appearances 197- Uga Mascots 206- University 110- Walker, Herschel Walk-ons at UGA	BC59 25 166 138 172 26 5-58 187 208 211 212 150 9-67 110 1198 208 111 1198 208 111 1198
Opponent Schottenheimer, Brian Scores 161- SEC Stat Notes 167- Sheries Records 167- Sherrer, Kevin 56 Sinkwich, Frank 33, 98 Southeastern Conf 33, 98 Staff 15-33, 207- Senior 27-32, Starting Lineups 146- Stats, 2014 stats 60 Strength & Conditioning 30, 96 Traditions 102-103, Trippi, Charley 17 Vy Spotlight 100- TV Appearances 197- Uga Mascots 206- University 110- Walker, Herschel Weight Room Weight Room 96	BC59 25 166 138 172 26 5-58 187 208 211 212 150 9-67 110 1198 208 111 1198 208 111 1198
Opponent 35 Scores 161- SEC Stat Notes 167- Sheries Records 167- Sherrer, Kevin 35 Signees 56 Sinkwich, Frank 33, 98 Sports Medicine 33, 207- Senior 27-32, Starting Lineups 146- Stats, 2014 stats 60 Strength & Conditioning 30, 96 Traditions 102-103, Trippi, Charley 17 Uga Mascots 206- University 110- Walker, Herschel Walk-ons at UGA Weight Room 96 Winningest 1-A Teams	BC59252525252525252526262626262626262626262026
Opponent 35 Scores 161- SEC Stat Notes 167- Sheries Records 167- Sherrer, Kevin 35 Signees 56 Sinkwich, Frank 33, 98 Southeastern Conf 33, 98 Staff 15-33, 207- Senior 27-32, Starting Lineups 146- Stats, 2014 stats 60 Strength & Conditioning 30, 96 Traditions 102-103, Trippi, Charley 100- TV Appearances 197- Uga Mascots 206- University 110- Walker, Herschel Weight Room 96 Winningest 1-A Teams SEC titles	BC5925252525252525252526
Opponent Schottenheimer, Brian Scores 161- SEC Stat Notes 167- Sheries Records 167- Sherrer, Kevin 56 Sinkwich, Frank 33, 98 Southeastern Conf 33, 98 Staff 15-33, 207- Senior 27-32, Starting Lineups 146- Stats, 2014 stats 60 Strength & Conditioning 30, 96 Traditions 102-103, Trippi, Charley 17V TV Spotlight 100- TV Appearances 197- Uga Mascots 206- University 110- Walker, Herschel Walk-ons at UGA	BC5925252525252525252526

Individual Def. Record......126



Standings/191



GENERAL INFORMATION



THE UNIVERSITY OF GEORGIA

LOCATION	Athens, Ga.	
PRESIDENT	Jere W. Morehead (Georgia, JD, '80)	
J. REID PARKER DIRECTOR OF ATHLETICS		
	Greg McGarity (Georgia '76)	
FACULTY ATH. REP	Prof. David Shipley (Oberlin, '72;	
	University of Chicago, JD, '75)	
ENROLLMENT		
	Bulldogs	
COLORS	Red and Black	
STADIUMSanford	(92,746) (natural grass-Bermuda Tifway 419)	
CONFERENCE	Southeastern	
MASCOT	UGA IX	
BAND	Georgia Redcoat Band	

I OO I DALL OIAI I		
Mark Richt	Head Coach	
Brian Schottenheim	er Offensive Coordinator / Quarterbacks	
Jeremy Pruitt	Defensive Coordinator / Secondary	
Thomas Brown	Running Backs	
Mike Ekeler Insi	de Linebackers / Defensive Special Teams Coord.	
John Lilly	Tight Ends / Offensive Special Teams Coordinator	
Bryan McClendon	Asst. Head Coach/	
-	Passing Game Coordinator / Wide Receivers	
Tracy Rocker	Associate Head Coach / Defensive Line	
Rob Sale	Offensive Line	

FOOTBALL STAFF

Kevin Sherrer Outside Linebackers / Star Position SUPPORT STAFF

John Eason	Director of Player Development
Josh Lee	Director of Football Operations
Todd Hartley	Director of Recruiting
Mark Hocke	Director of Strength and Conditioning
John Thomas	Senior Associate Strength and Conditioning
Aaron Feld	Assistant Strength and Conditioning
Gus Felder	Assistant Strength and Conditioning
Kelin Johnson	Assoc. Strength and Conditioning Specialist
Bryant Gantt	Program Coordinator
Sam Petitto	Director of Player Personnel
Jonas Jennings	
Brian Williams	Player Relations Coordinator - Defense
Graduate Assistants	
Courtney Coard, Geor	rge Helow, Chris Kragthorpe, Steve Shimko

Quality Control

Carter Blount (Special Teams), Olten Downs (Defense), Aaron Hill (Offense), Blake Shrader (Defense)

(- //	
Ron Courson	Senior Associate AD / Director of Sports Medicine
David Jack	Assistant Athletic Trainer
Jon Hill	Assistant Athletic Trainer
	Assistant Athletic Trainer
	Director of Video Operations
	Assistant Video Coordinator
Ann Hunt	Administrative Associate to the Head Coach
Jenna Jackson	Recruiting Relations Coordinator
Mollie Moore	Asst. Recruiting Relations Coordinator
Ben Brandenburg	Assoc. Director, Digital Media/Recruiting
Lukman Abdulai .	Asst. Recruiting Relations Coordinator
Luke Moore	Asst. Player Personnel Coordinator
Vince Thomas	Football Operations Intern
Greg Bingham	Player Development Intern
	mas Settles Team Chaplains
John Meshad	Director of Equipment
Kevin Purvis	Associate Equipment Manager
Daniel Moore	Sports Turf & Grounds Supervisor
	Receptionist

ATHLETIC PHONE DIRECTORY

General Info	706-542-9036
Academics	706-542-1847
Business Office	706-542-1306
Compliance Office	706-542-9036
Development/Bulldog Club	706-542-9220
Event Management	706-542-7944
Facilities	706-542-9091
Football Office	706-542-1515
Human Resources Office	706-542-9259
J. Reid Parker Director of Athletics	706-542-9037
Marketing	706-542-9045
Promotions	
Sports Communications	706-542-1621
Ticket Office	706-542-1231

MAIL

Sports Communications Office P.O. Box 1472 Athens, Ga. 30603-1472

PHONES

Sports Communications (706) 542-1621 Sports Communications Fax (706) 542-9339

OVERNIGHT MAIL TO:

Sports Communications Office Butts-Mehre Building 1 Selig Circle, Room 201 Athens, Ga. 30602-4368

SPORTS COMMUNICATIONS STAFF

Claude Felton	Sr. Assoc. AD/Sports Communications Dir.
Tim Hix	Associate Sports Comm. Dir.
Christopher Lakos	Associate Sports Comm. Dir.
Mike Mobley	Associate Sports Comm. Dir.
Steven Colquitt	Associate Sports Comm. Dir.
Leland Barrow	Associate Sports Comm. Dir.
Ben Beaty	Assistant Sports Comm. Dir.
	Assistant Sports Comm. Dir.
Karen Huff	Media Operations Coordinator
Karra Logan	Graduate Assistant
Payton Arnold, Brandon	WeissSports Comm. Assistants
Student Assistants:	SK Bowen, Nicole Chrzanowski,
Luke Dixon, Ann Drinkard	l, Sam Hendricks, Molly King, Brooke McCoy,
Jack Ryan, Ashleigh Shay,	Preston Smith, Alec Tanenbaum.

The 2015 Football Media Guide was produced by the UGA Sports Communications Office.

Photo Credits: John Kelley, Sean Taylor, Dale Zanine, Philip Williams, Perry McIntyre Jr., Jimmy Cribb, Dan Evans, Jim Hipple, Phillip Faulkner, Randy Miller, Blane Marable, Rob Saye, Radi Nabulsi, Danny White, Andy Harrison, Richard Morand, UGA Photographic Services, Getty Images and The Associated Press. Special thanks to NFL teams for their contributions.

Cover Design: The AdSmith, Athens, Ga.

Lithography: Printed by Ebsco Printing Co., Birmingham, Ala.

FOLLOW THE BULLDOGS 24/7







@UGAAthletics @FootballUGA /georgiabulldogs /FootballUGA ugaathletics
 georgiafootball



MEDIA GUIDELINES



- CREDENTIALS Credentials for Georgia home games must be requested through an online procedure, are issued for working media only and should be requested as early as possible due to space limitations and significant demand. Requests are honored from sports editors of DAILY newspapers, network affiliate television station sports directors, and websites that have a corresponding publication and/or affiliation with a nationally recognized media entity/network. Requests from weekly newspapers and radio stations will be accepted only from those who will be attending games in a WORKING capacity and will be filled on a space available basis. Non-workers are not permitted in the press box. Credentials will be mailed if time permits; or left at the Press Will-Call booth at Gate 9A on the South side of the stadium or at the East End will call behind the East end zone. Online requesting information may be obtained by email: khuff@sports.uga.edu.
- FOOTBALL PRACTICE Georgia football practices are open to media and photographers/videographers for a designated period of time on designated days. The sports communications office can provide details (706-542-1621).
- INTERVIEWS
- SUNDAY TELECONFERENCE Coach Richt will be available to the media each Sunday afternoon following a Saturday game via telephone conference call. Media wishing to talk with Coach Richt should call the sports communications office for details.
- TUESDAY MEDIA CONFERENCE Coach Richt hosts a weekly media conference each Tuesday before a Saturday game. Several players are also available for interviews. Details may be obtained from the sports communications office. Press conference notes and quotes will be posted on our website -- georgiadogs.com.
- PLAYER INTERVIEWS Players are available for interviews in person and by telephone, if time permits, until after practice on Wednesdays. The best times to visit with players in person are at the Tuesday media conference, or Monday, Tuesday, or Wednesday, following practice. Interview requests should be made ahead of time to determine best day and time.
- POST-PRACTICE MEDIA SESSION Coach Richt hosts a media session on Wednesday following practice. Practice notes are posted on georgiadogs. com after every practice.
- POST-GAME INTERVIEWS Members of the media desiring to visit either locker room after the game will be escorted by Sports Communications representatives to the playing field with five minutes on the game clock.
- PLAYER ROOMS, LOCKER ROOM, WEIGHT ROOM AND TRAINING ROOMS -- Players' dorm rooms, locker room, weight room, and training room are only open to players, coaches, and staff.
- PHOTOGRAPHERS The University of Georgia follows guidelines established by the NCAA Rules Committee and the SEC regarding sideline control which ensures the sideline as a working area.
- 1. Each photographer is required to wear an armband at all times.
- 2. Armbands must be secured in the Photo Hospitality Area located in the

- Lumpkin Media Center behind the UGA dressing room in the southeast tunnel. 3. No photographers are permitted in the bench area, on the playing field, or in the 12-foot area between the limit line and sideline after kickoff.
- 4. Cutline writers, messengers, and equipment carriers are not permitted in the sideline armband area.
- 5. Tripods are not permitted on the sideline.
- PHOTOGRAPHERS' HOSPITALITY AREA A photographers' hospitality area is located in the Lumpkin Media Center on field level behind the Georgia dressing room in the southeast tunnel. A full pre-game meal will be served in this area to all photographers approximately 90 minutes prior to kickoff. Armbands must also be picked up at this location. Internet hookups, wireless internet and phones are available in this area.
- **PRESS BOX** The Georgia Press Box is located in the South Side Club level of Sanford Stadium. Best entrances to the press box are through Gates 6 or 9A.
- MEDIA SERVICES Complete individual and team statistics, running play-by-play and post-game coaches' quotes are provided all working media. A pre-game meal is available to working media in the press box approximately 90 minutes before kickoff.
- STADIUM PRESS BOX SMOKE/TOBACCO FREE POLICY In accordance with University of Georgia policy, the Georgia Athletic Association has declared all areas of Sanford Stadium as smoke/tobacco-free.
- TELEPHONES/INTERNET The Georgia Press Box and Photographers' Media Center are equipped with hard-wired internet hookups, wireless internet, and telephones for use by the media at no charge.

INTERNET/PHONE SERVICE AT GEORGIA-FLORIDA GAME

Wireless service will be provided free of charge in the press box. Please check your gameday information packets for access and technical information. A technical rep will be on hand during the game to trouble shoot any wireless problems you may have.

There will be five pool phones available in the press box. To order a line please call Jason Morrill at (904) 633-6125 (jmorrill@smgjax.com).

FTP FEEDS

All Georgia games are televised live by a national network. Post game soundbites from the Georgia locker room will be posted on our ftb site after every game as quickly as possible. The Tuesday FTP service will feature practice footage and interviews with Georgia coaches and players on the upcoming opponent. FTP information and schedules can be secured from Karen Huff in the sports communications office (khuff@sports.uga.edu).

collegepressbox.com is the official media website for Division I football. Access and download weekly game notes, quotes, statistics, media guides, headshots, logos and more for each conference and its member schools. Login information to accredited media can be applied for by sending an e-mail to: password@collegepressbox.com.

SOUTHEASTERN CONFERENCE

2201 Richard Arrington Blvd. N, Birmingham, AL 35203 Switchboard: (205) 458-3000 SEC Media Relations Dept.: (205) 458-3010; Fax 205-458-3030 www.secdigitalnetwork.com

SEC MEDIA RELATIONS STAFF

II. d. Xr	A C	
Herb vincent	Assoc. Commissioner for Communications	
Craig Pinkerton	Director of Communications	
Tammy Wilson	Director of Communications	
Chuck Dunlap	Director of Communications	
Sean Cartell	Assistant Director of Communications	
Jill Skotarczak	Assistant Director of Communications	
Courtney Fritts	Digital Media/Communications Assistant	
The Southeastern Conference provides a variety of media services during		
the Fall. Take advantage of	the following:	

• Weekly Coaches Teleconference - The SEC coaches are featured on a weekly teleconference every Wednesday during the regular season. Media representatives interested in participating in the teleconference should contact the SEC Media Relations office (205) 458-3000 for details.

- SEC online The SEC operates a media-only website at www.secsportsmedia.com, where all football information is available. Media members must register on the site to gain access.
- SEC Network The SEC and ESPN have signed a 20-year agreement through 2034 to op-
- erate the multiplatform SEC Network, which airs content 24/7 and includes more than 1,000 live events in its programming schedule. Now in its second year, the SEC Network will air approximately 45 football games, over 130 men's and women's basketball games, 75 baseball games and events from across the SEC's 21 sports in 2015-16.
- SEC Championship Game The 2015 SEC Champion will be crowned December 5 at the Georgia Dome in Atlanta. The contest will feature the Eastern and Western Division champions.
- College Football Playoff The 2015 season will mark the second College Football Playoff, which will determine the national champion for the NCAA Division I Football Bowl Subdivision (FBS). Under the playoff system, four teams -- selected by a 13-member committee -- will play in two semifinal games, with the winners advancing to the Championship Game, played this year at the University of Phoenix Stadium in Glendale, Ariz.





GEORGIA BULLDOG RADIO NETWORK



ulldog fans can follow their favorite team throughout the 2015 season on the Georgia Bulldog Radio Network from IMG Sports, which will feature one of the nation's best-known flagship stations, an affiliate list that ranks among the country's largest, and production supplied by the premier college sports marketing and radio production company in America.

IMG provides radio network production for more than 50 major college athletic programs in the SEC and other prominent conferences. Day-to-day management of the network will be overseen by the company's "Georgia Sports Properties" staff in Athens, which also handles the sales and marketing of Bulldog sports.

The network flagship is Atlanta's News/Talk 750 WSB and 95.5 FM. Additionally, every SEC football game will be carried live on Sirius XM Radio as part of a broadcast & marketing agreement between the SEC

Scott Howard

The voice of Scott Howard has become synonymous with Georgia athletics. He returns for his 22nd season behind the microphone at both Georgia football and basketball games. Howard began his association with Bulldog football as a color analyst alongside the late Larry Munson in the 1993 season. In 2007 he broadcasted play-by-play action in all of Georgia's road football games, and the next season he became the program's primary radio voice by the third game.

Howard has served as the Georgia basketball team's primary play-by-play reporter since the 1997 season. A 1984 UGA graduate, he also an-

nounced Georgia baseball games from 1990-96.



2015 Georgia Bulldog Radio Network by IMG Sports crew: (Left to Right): Scott Howard (play-by-play), Loran Smith (co-host, Tailgate Show), Neil Williamson (co-host, Tailgate Show, halftime features), Jay Black (statistician), Eric Zeier (color analyst), Tony Schiavone (engineer) and Chuck Dowdle (sideline reporter, Locker Room Show).

Eric Zeier

One of Georgia's greatest quarterbacks ever, Zeier begins his eighth season as a color analyst on the network. By the end of his senior season in 1994, he held 67 school passing records and 18 marks in the Southeastern Conference. Zeier played in the NFL from 1996 to 2001 with the Cleveland Browns, Baltimore Ravens, Tampa Bay Bucs, and Atlanta Falcons.

In addition to his broadcasting duties, Zeier is a Regional Vice President for Bank of America.

Loran Smith

A native of Wrightsville, Ga., Smith continues his long association with the Georgia Network as co-host of the popular pre-game "Tailgate Show."

A former Bulldog MVP and track captain, Smith has had varied responsibilities with the UGA Athletic Association over the years, including assistant sports information director, business manager of athletics and executive director of the Georgia Bulldog Clubs.

Neil Williamson

A UGA graduate and veteran of more than 35

All-Time Georgia Football Radio Announcers

Play-by-Play

Scott Howard Larry Munson Ed Thilenius Jim Wood George Therenger Stan Raymond Marcus Bartlett Bill Munday

Color Commentary

Eric Zeier Scott Howard Neil Williamson Dave O'Brien Phil Schaefer Loran Smith Howard Williamson

Bob Yongue Jim Koger Bill Munday Bill Simpson Marcus Bartlett years of sports broadcasting in Georgia, Williamson co-hosts the Network's "Tailgate Show" with Loran Smith and also hosts halftime and post-game programs. "Hondo" has been part of the Bulldogs broadcast team since 1993. In his everyday job, Williamson is Director of Marketing for Cox Media Group's Atlanta radio cluster.

Chuck Dowdle

Longtime TV sports anchor Chuck Dowdle serves not only as the in-game sideline reporter, but also as host of the post-game Locker Room Show with head coach Mark Richt. He is also host of the "Inside Georgia Football with Mark Richt" weekly television show. Dowdle retired in 2009 after 25 years as Sports Director/Anchor at WSB TV in Atlanta. Before returning to his hometown, he served in a similar capacity for WPLG TV in Miami, also announcing Dolphins and University of Miami football games, as well as Fort Lauderdale Strikers pro soccer games.

Tony Schiavone

Entering his 11th year as a member of the UGA Football radio crew, Tony Schiavone is the on-air engineer/producer. He is currently the sports director and midday web producer at WSB Radio in Atlanta, as well as the play-by-play announcer for the Atlanta Braves' AAA affiliate in Gwinnett County. Before joining WSB, Schiavone began his broadcasting career in minor league baseball in Greensboro, N.C., before serving as a TV host in professional wrestling for nearly 20 years. The Virginia native also serves as the on-air engineer for all of Bulldog basketball radio broadcasts.

2015 Georgia Bulldog **Radio Network**

Albany

WGPC AM

Aibany	WOICANI	1430
Albany	WJAD FM	103.5
Americus	WISK FM	98.7
Americus	WISK AM	1390
Athens	WNGC FM	106.1
Athens	WRFC AM	960
Atlanta	WSB AM	750
Atlanta	WSBB FM	95.5
Augusta	WGAC FM	95.1
Augusta	WGAC AM	580
Baxley	WBYZ FM	94.5
Blackshear/	WDIZIM	77.0
	WKUB FM	105.1
Waycross	WKUBFM	105.1
Blackshear/	******	07.7
Waycross	WWUF FM	97.7
Brunswick	WGIG AM	1440
Brunswick	WHFX FM	107.7
Calhoun	WJTH AM	900
Carrollton	WBTR FM	92.1
Chattanooga	WGOW FM	102.3
Clarkesville	WCHM AM	1490
Claxton	WCLAAM	1470
Claxton	WCLA FM	93.7
Cleveland	WRWH AM	1350
Columbus	WGSY FM	100.1
Dalton	WQMT FM	93.9
Donalsonville	WGMK FM	106.3
Douglas	WDMG FM	97.9
Dublin	WEDB FM	98.1
Eatonton	WMGZ FM	97.7
Gainesville	WXKT FM	103.7
Greensboro	WDDK FM	103.9
Hartwell	WKLYAM	980
Jacksonville, Fla.	WJXLAM	1010
Jacksonville, Fla.	WJXLFM	92.5
	WLJA FM	101.1
Jasper Louisville	WPEH FM	92.1
Macon	WQBZ FM	106.3
Macon / Perry	WPGA FM	100.9
Macon / Perry	WPGA AM	980
Moultrie	WMTM AM	1300
Newnan	WMGPFM	98.1
Rome	WRGA AM	1450
Rome	WRGA FM	97.7
Sandersville	WSNT AM	1490
Sandersville	WSNT FM	99.9
Savannah/		
Hilton Head Isl.	WSEG AM	1400
Savannah / HHI	WSEG FM	104.3
Statesboro	WHKN FM	94.9
Thomaston	WTGA AM	1590
Thomasville	WPAX AM	1240
Tifton	WTIF FM	107.5
Valdosta	WWRQ FM	107.9
Vidalia	WTCQ FM	97.7
Young Harris	WJRB FM	95.1

"Inside Georgia Football with Mark Richt"

- TV show hosted by Chuck Dowdle
- Weekly during football season beginning September 6, 2015

Atlanta - WSB - TV - 12 a.m. Sundays Macon- WPGA-TV - 12 p.m. Sundays Albany -WALB-TV - 12 p.m. Sundays Georgiadogs.com - Mondays **Comcast On Demand**

ATHENS AREA

Marc Weiszer, Sports
ATHENS BANNER HERALD P.O. Box 912, Athens, GA 30603-0912 706-208-2238 marc.weiszer@onlineathens.com @marcweiszer

Chip Towers, Sports
ATLANTA JOURNAL CONST. 1341 Arizona Bend

Bogart, Ga 30622 706-247-5590 ctowersajc@yahoo.com @ajcuga

Seth Emerson, Sports ATLANTA JOURNAL CONST.

166 Holly Hills Drive Athens, GA 30605 301-728-3806 sethemersonajc@gmail.com @SethEmerson

Sports Editor RED & BLACK

540 Baxter St. Athens, GA 30605 706-433-3040 sports@randb.com @redblacksports

Scott Howard, Dir. of Broadcast Op. **UGA IMG Sports Network**

575 Research Drive, Suite A Athens, GA 30605 706 549 6490, ext. 212 scott.howard@img.com @UGAVoice

David Johnston, Sports Director WRFC RADIO (960 the Ref)

1010 Tower Place Bogart, GA 30622 706-549-6222 david.johnston@coxradio.com @djohnstonuga

Sports Director WUOG (UGA) RADIO

Tate Student Center P.O. Box 2065 Athens, GA 30609 706-542-8481 sports@wuog.org @wuog

Anthony Dasher UGAsports.com 1650 Ĉherokee Road

Winterville, GA 30683 (706) 410-5944 rdasher746@msn.com @AnthonyDasher1

Dean Legge, Sports **DAWG POST**

126 Bordeaux Lane Athens, GA 30605 706-248-3576 dean@dawgpost.com @DAWG_POST

Jake Rowe

Dawgs247 1924 Paynes Point Winder, GA 30680 706-296-9912 jakemrowe@gmail.com @Rowe247

ATLANTA AREA

Paul Newberry/Charles Odum, Sports ASSOCIATED PRESS

Centennial Tower Suite 2420 101 Marietta St. Atlanta, GA 30303-2705 404-754-3562, pnewberry@ap.org 404 308-3714, codum@ap.org @pnewbery1963/ - @CharlesOdum

Chip Zeller, Sports

WAGA TV (Fox Ch. 5) 1551 Briarcliff Rd, NE Atlanta, GA 30306 404-898-0150; 404-213-7034 (cell) Chip.zeller@foxtv.com @Fox5Sports

Fred Kalil, Sports WGCL TV (CBS Ch. 46)

425 14th St. NW Atlanta, GA 30318 404-295-9117 fred.kalil@cbs46.com @cbsatlsports

Zach Klein, Sports

WSB TV (ABC Ch. 2) 1601 W. Peachtree St., NE Atlanta, GA 30309 404-870-3201 zach.klein@wsbtv.com @ZachKleinWSB

Thomas Goodhew, Sports WXIA TV (NBC Ch. 11)

One Monroe Place, NE Atlanta, GA 30324 404-873-9146 tgoodhew@wxia.gannett.com @11AliveSports

Neil Williamson, Sports

WSB RADIO (95.5FM and AM 750) 1601 W. Peachtree Street NE

Atlanta, GA 30309 404-897-7595 neil.williamson@coxinc.com

Tony Schiavone, Sports Director WSB RADIO (95.5FM and AM 750)

1601 W. Peachtree Street NE Atlanta, GA 30309 404-897-7500 tonv.schiavone@coxradio.com @TonySchiavone24

Scott McFarlane, Sports

WCNN RADIO (680 The Fan)

780 Johnson Ferry Rd. 5th Floor, Atlanta, GA 30342 404 -995.5575 scottmcfarlane@680thefan.com @SMcFarlane680

Jon Jeffries, Sports Director

WZGC-"92.9-The Game" 1201 Peachtree St. NE, Suite 800 Atlanta, GA, 30361 323-219-9671 jon.jeffries@cbsradio.com @JonJeffries

Jim Hutto, Exc. Producer WMSL RADIO (Athens)

2121 Ruth Jackson Rd. Bogart, GA 30622 770-725-8890 gmgr@wmsl.fm @WMSLFM

OTHER IN-STATE

Scott Michaux, Sports AUGUSTA CHRONICLE 1211 Station Dr. Watkinsville, GA 30677 706-769-2720 scott.michaux@augustachronicle.com @ScottMichaux

Dave Jordan, Sports Editor
THE BRUNSWICK NEWS

3011 Altama Avenue Brunswick, GA 31520 912-265-8320 Ext. 319 djordan@thebrunswicknews.com

Murray Poole, Sports **BULLDAWG ILLUSTRATED** 126 Wedgewood Court

Brunswick, GA 31525 912-222-5876 murraypoole082@gmail.com @BD_illustrated

Kevin Price, Sports Editor
COLUMBUS ENQUIRER P.O. Box 711

Columbus, GA 31902 706-324-5526 kprice@ledger-enquirer.com @lesports

Bill Murphy, Sports
GAINESVILLE TIMES

P.O. Box 838 Gainesville, GA 30503 770-718-3415 bmurphy@gainesvilletimes.com @gtimes

Will Hammock, Sports Editor
GWINNETT DAILY POST

725 Old Norcross Road Lawrenceville, GA 30046 770-339-5850 will.hammock@gwinnettdailypost.com @gdpsports

Daniel Shirley, Sports Editor MACON TELEGRAPH

487 Cherry Street Macon, GA 31201 478-744-4327 dshirley@macon.com @DM_Shirley

John Bednarowski, Sports Editor MARIETTA JOURNAL

580 South Fairground Street Marietta, GA 30060 770-428-9411 ext. 221 SportsEditor@mdjonline.com @jbednarowski

Anthony Stastny, Sports Editor SAVANNAH MORNING NEWS

P.O. Box 1088 Savannah, GA 31402 912-236-9511 anthony.stastny@savannahnow.com @tstastny

Brendan Robertson, Sports Director WAGT TV (NBC)

905 Broad Street Augusta, Ga. 30901 706-821 8869 brobertson@nbc26.tv @BrendanNBC26

Matt Zahn, Sports Director WJBF TV (ABC)

1336 Augusta West Parkway Augusta, GA 30909 706-828-7307 Mzahn@wjbf.com @mattzahnsports

Jake Wallace, Sports Anchor/Reporter WALB TV (NBC) P.O. Box 3130 Albany, GA 31706-3130 229-446-1010 Jake.Wallace@walb.com

Gavin Maliska, News Anchor WGXA-TV (FOX24)

@WALBIake

P.O. Box 340 Macon, GA 31202 (478) 745-2424 ext. 130 gmaliska@newscentralga.com @WGXAnews

Frank Malloy, News Anchor WMAZ TV (CBS)

P.O. Box 5008 Macon, GA 31208 478-752-1393

fmalloy@wmaz.gannett.com @Frank_Malloy

Jonathan Huskey, Sports Director WRBL TV (CBS)

1350 13th Avenue Columbus, GA 31901 706-580-3476 jhuskey@wrbl.com @jonathanhuskey

Kevin Faigle, Sports Director WRDW-TV (CBS)

1301 Georgia Ave. North Augusta, SC 29841 803-278-3111 Ext. 3334 kevin.faigle@wrdw.com @kevinfaiglewrdw

Dave Platta, Sports Director WTVM TV (ABC) 1909 Wynnton Rd. Columbus, GA 31906 706-315-0176 dplatta@wtvm.com @WTVMDavePlatta

Ken Slats, Sports Director WSAV TV (NBC) 1430 E. Victory Drive Savannah, GA 31404

912-644-6842 slats@wsav.com @kenslatsWSAV

Ken Griner, Sports Director WTOC TV (CBS)

P.O. Box 8086 Savannah, GA 31412 912-238-8468 kgriner@wtoc.com @WTOCsports

Frank Sulkowski, Sports Director WJCL (ABC) / WTGS (FOX)

1375 Chatham Parkway, Third Floor Savannah, Ga 31405 912-921-2222 fsulkowski@wjcl.com @FrankTheBigGuy

OUT OF STATE

Scott Adamson, Sports Editor INDEPENDENT MAIL P.O. Box 2507

Anderson, S.C. 29621 864-260-1237 sports@independentmail.com @adamsonsIAIM

David Paschall, Sports

CHATTANOOGA TIMES FREE PRESS P.O. Box 1447

Chattanooga,TN 37401 423-757-6524 dpaschall@timesfreepress.com @DavidSPaschall





GEORGIA

BULLDOGS

Entering his 15th season as Georgia's head coach, Mark Richt looks to build on a record-setting season in 2014 with veterans across the board and a new-look offensive coaching staff.

"The spring was good for us in that we established how we're going to go about our business this year," Richt said. "We hopefully learned how to block and tackle better, how to handle our fundamentals better, and how to have better decision-making throwing and catching. I think it was a good spring and a good start toward our fall camp. ... We've got to start playing football to see how things are going to go, but I know we're on the right track the way we're doing things."

The Bulldogs will be seeking a new offensive rhythm under first-year coordinator Brian Schottenheimer, who brings to Athens an extensive NFL background. Georgia also has new coaches in letterman Thomas Brown (running backs, with Bryan McClendon shifting to receivers) and Rob Sale (offensive line).

"I can assure you that Coach Schottenheimer is a great teacher and that he knows what he's doing," Richt said. "I'm real comfortable with what he and our offensive coaches are bringing to the

Defensive coordinator Jeremy Pruitt established an emerging defense in his first year and will look to continue to improve this season. Pruitt has a strong nucleus returning from last year and got a rare influx of talent for spring drills to begin building rotations and depth.

Here is a look at this year's Bulldogs (excluding the freshmen, who reported in the summer):

Richt and Schottenheimer will continue to

QUARTERBACKS

U

GEOR

2015

assess the options at the G-Day Game. signal-caller during the 2015 preseason camp. Two contriboptions. WIDE RECEIVERS Georgia must replace its leading receivers Michael Bennett. However, Malreceiv-Mitchell was Georgia's

from the previous season, **Brice Ramsey** (6-3, 213, RSo.) and **Faton Bauta** (6-3, 215, Jr.) battled for the starting spot during spring drills.

Ramsey was the first quarterback off the bench in 2014 - including the entire second half of the Belk Bowl - and finished 24-of-39 for 333 yards and three touchdowns in eight appearances. Bauta saw action in three games a year ago, tallying 48 passing yards on 4-of-5 attempts and adding 17 yards and two touchdowns on the ground. Georgia also has a third option in Sam Vaughn (6-3, 189, RFr.).

RUNNING BACKS

With tailback Todd Gurley - the 10th overall pick by the St. Louis Rams in the 2015 NFL Draft - missing seven games last season, rookie Nick Chubb (5-10, 220, So.) rose unexpectedly to a starring role. He played in all 13 games, starting in the final eight, and finished with 1,547 yards and 14 rushing touchdowns. By season's end, Chubb trailed only Herschel Walker for the most yards rushing by a freshman in UGA history.

Chubb will be joined by a healthy Keith Marshall (5-11, 212, Jr.), who played in just three games in 2014 due to leg injuries. Sony Michel (5-11, 212, So.) and Brendan Douglas (5-11, 215, Jr.) will provide additional depth at the position. Michel tallied 553 all-purpose yards and six touchdowns last season, while Douglas ran for 230 yards and two touchdowns. A.J. Turman (6-0, 204, RSo.) turned heads during spring drills and rushed for 106 yards and two touchdowns in

The Bulldogs also return two lettermen at the fullback position, Quayvon Hicks (6-2, 251, Sr.) and Christian Payne (6-1, 232, So.). In 2014, Hicks contributed in all 13 games, including 85 yards and two scores on nine attempts. Glenn Welch (6-3, 280, RSo.) and Cameron Faulkner (5-11, 231, RSo.) give the Bulldogs additional

from the past two seasons in Chris Conley (a third-round draft pick of the Chiefs) and

colm Mitchell (6-1, 195, Sr.) elected to stay

a final year and will be aided by a deep ing corps. third-leading

receiver with 31 catches for 248 yards and three scores last season. In his career, Mitchell has more

Sophomore tailback Nick Chubb

than 1,400 yards receiving and 11 touchdowns.

The Bulldogs also will have help from Justin Scott-Wesley (5-11, 201, Sr.), Reggie Davis (6-0, 170, Jr.), **Kenneth Towns** (6-3, 202, Jr.), Isaiah McKenzie (5-8, 170, So.), and Shakenneth Williams (6-1, 197, So.). Scott-Wesley has been a go-to target on key scoring plays and will look to continue a healthy comeback from his 2013 knee injury. On his career, he has 25 receptions for nearly 500 yards and four touchdowns.

Clay Johnson (6-1, 172, Jr.), Ben Souther (6-2, 207, Sr.), Steven Van Tiflin (6-1, 195, RFr.), Matt Price (6-0, 190, RFr.), Charlie Hegedus (6-2, 208, Jr.) and Colter Creswell (6-3, 190, Jr.) give Georgia more depth.

TIGHT ENDS

Jeb Blazevich (6-5, 248, So.) emerged as a strong contributor for the Bulldogs during his freshman campaign in 2014, tallying 18 catches for 269 yards and two scores, with an average of nearly 15 yards a reception. He will be joined by veteran Jay Rome (6-6, 250, Sr.), who has more than 300 receiving yards in his career.

In addition, Georgia will take a look at Jared Chapple (6-4, 232, Jr.), Jordan Davis (6-4, 235,RSo.), and Jackson Harris (6-5, 247, Fr.). Davis played in six games in 2014 and registered three catches for 66 yards. He also saw significant snaps in spring drills, along with Harris, who early enrolled in January.

OFFENSIVE LINEMEN

Sale inherited a solid group of veterans, as only one starter was lost from the 2014 squad. That lineman was center David Andrews, who was chosen as the Bulldogs' MVP.

The Bulldogs return both starting tackles in John Theus (6-6, 303, Sr.) and Kolton Houston (6-5, 285, Sr.) and both starting guards in Greg Pyke (6-6, 313, Jr.) and Brandon Kublanow (6-3, 282, Jr.), though Kublanow is also getting a







look at center. Hunter Long (6-4, 303, Sr.), Isaiah Wynn (6-2, 278, So.), Dyshon Sims (6-4, 293, So.), Lamont Gaillard (6-2, 305, RFr.) and **Kendall Baker** (6-6, 310, RFr.) also are vying for reps.

Georgia additionally returns Aulden Bynum (6-5, 276, RSo.), Jake Edwards (6-4, 273, RFr.), Michael Scullin (6-2, 285, RSo), Thomas Swilley (6-3, 301, RSo.), Billy Seward (6-3, 270, RSo.) and Alex Essex (6-5, 269, RFr.).

DEFENSIVE LINEMEN

The defensive line has some holes to fill with the departures of Ray Drew, Mike Thornton and Toby Johnson. However, several key playmakers will be back in action on the Bulldogs' defensive front this season.

Tackle Sterling Bailey (6-3, 282, Sr.) and end **Josh Dawson** (6-4, 273, Sr.) played in every game of 2014 and set themselves up for big senior campaigns. Bailey tallied 27 tackles last season. Dawson had 17 tackles, including a sack and four for loss. His finest moment came in the form of a fumble recovery for a touchdown in the Tennessee game.

The Bulldogs will see the return of nose Chris Mayes (6-4, 323, Sr.) and John Atkins (6-4, 300, RSo.). Atkins recorded nine tackles and a pass breakup in his 10 appearances last year, while Mayes added seven and one for a loss in his eight outings. James DeLoach (6-3, 284, Sr.) saw snaps throughout the spring at tackle, along with **Keyon Brown** (6-3, 247, RFr).

The line got an added boost with the addition of two early enrollees - Michael Barnett (6-4, 255, Fr.) and **Jonathan Ledbetter** (6-4, 265, Fr.). Barnett was sidelined due to shoulder surgery, but Ledbetter established himself as a threat during the spring. His brother, Joseph Ledbetter (6-4, 235, RSo.), moved to end in the spring.

OUTSIDE LINEBACKERS

The Bulldogs will enjoy a 100 percent rate of return of lettermen at the outside linebacker position. Jordan Jenkins (6-3, 253, Sr.) had 70 tackles, five sacks, two forced fumbles and two fumble recoveries in 2014 as a mainstay on the Bulldog defense. **Leonard Floyd** (6-4, 231, Jr.) proved himself a major pass-rushing threat with a team-best six sacks among his 55 stops. He

also had 17 quarterback hurries and three forced fumbles.

Lorenzo Carter (6-6, 242, So.) quickly emerged as a top player for the Bulldogs with his 41 tackles, including seven for a loss and 4.5 sacks. Davin Bellamy (6-5, 241, RSo.) also added strength to Georgia's defensive attack in their 2014 appearances.

Johnny O'Neal (6-2, 240, Jr.) and Shaun McGee (6-3, 235, RSo.) boast valuable experience, while Chuks Amaechi (6-3, 230, Jr.) transferred from Western Arizona Junior College and got a taste of the system during spring drills. **Tommy Long** (6-2, 228, Jr.) is also in the mix.

INSIDE LINEBACKERS

Georgia lost two of its defensive centerpieces in NFL draft picks Amarlo Herrera and Ramik Wilson, who led the team in tackles and received All-SEC honors, as well as special teams standout Kosta Vavlas.

Tim Kimbrough (6-0, 226, Jr.) is the only returner to have played in all 13 games last season. He led the backups with 32 tackles. Reggie Carter (6-1, 228, Jr.) and Ryne Rankin (6-1, 218, Jr.) each saw time in 12 games. Carter tallied 28 stops and Rankin, who was a mainstay on special teams for Georgia, had six. The Bulldogs could also look at Floyd on the inside.

Jake Ganus (6-2, 227, Sr.), a transfer from UAB, and Natrez Patrick (6-3, 248, Fr.), an early enrollee, impressed during spring drills. Detric Bing-Dukes (6-0, 230, RFr.), Ridge Underwood (6-2, 227, Jr.) and John Huff (6-1, 220, Sr.) provide additional options.

DEFENSIVE BACKS

Pruitt's secondary saw considerable improvement during his first season as defensive coordinator. The Bulldogs, who had just seven interceptions in 2013, surpassed that number by the sixth game of 2014 and tallied 16 by the end of the year.

Gone is Georgia's anchor in the backfield, All-SEC and NFL pick Damian Swann, which means there is an opportunity for young players to step up. Behind Swann, Quincy Mauger (6-0, 200, Jr.) had 51 tackles and co-led the team with four interceptions, fourth best in the conference. Also returning in the safety spot is **Dominick** Sanders (6-0, 189, So.), who had a breakout freshman season, playing in all 13 games and recording 34 stops, three interceptions and a 54yard fumble recovery.

Devin Bowman (6-0, 182, Sr.), Malkom Parrish (5-10, 188, So.) and Aaron Davis (6-1, 190, RSo.) all return for Georgia at the cornerback position. Davis had 40 tackles, an interception and a fumble recovery, and Parrish added another 17 stops. Bowman finished the year with 19 tackles and a 63-yard interception returned for a touchdown. Tramel Terry (6-0, 195, RSo.), who had six tackles and a pick last year, could see time at safety and corner.

The Bulldogs also have Reggie Wilkerson (5-11, 181, RSo.), Shattle Fenteng (6-2, 187, Jr.), Kennar Daniels-Johnson (6-2, 192, Sr.), Devin Gillespie (5-10, 182, Jr.), Javonte Nelson (5-11, 198, Sr.), **James Davis** (5-11, 199, Sr.), **Jesse** Jones (6-0, 191, Sr.) and Jonah Guinn (6-0, 196, Jr.) back in the mix.

Two early enrollees - Johnathan Abram (6-1, 200, Fr.) and **Jarvis Wilson** (6-2, 190, Fr.) – worked into the rotation in spring drills. Wilson, in fact, notched an interception in the G-Day Game.

SPECIALISTS

The Bulldogs return three key starters on special teams, all of whom have contributed previously.

Placekicker Marshall Morgan (6-3, 194, Sr.) finished the season hitting 16 of 21 field goals and 67 of 68 extra points. Morgan also handled kickoffs, with 31 of his kicks resulting in touchbacks. Backing up Morgan is Patrick Beless (5-9, 166, Sr.).

Thanks to the Bulldogs' high-octane fense, Collin Barber (6-2, 208, Sr.) was not called on to punt often. Barber accounted for 34 of Georgia's 43 punts in 2014 and averaged 39.3 yards per effort. Thirteen of his punts resulted in fair catches and five of them stretched beyond 50 yards.

Thomas Pritchard (5-10, 165, Jr.), Will Cowart (6-3, 197, RFr.) and Tanner Stumpe (5-8, 161, RFr.) also are vying for playing time. Pritchard and Bauta likely will handle the holder duties. Nathan Theus (6-3, 238, Sr.) controlled

the responsibilities at snapper in 2014. Trent Frix (6-0, 209, Jr.), Matt Herz-(6-0, 225, RSo.) and John Courson (5-11, 189, RFr.) give Georgia depth at the position.

Isaiah McKenzie became the first Bulldog in the modern era to return both a punt and a kickoff for touchdowns in the same game. On the year, he averaged 12.1 yards on 19 punt returns, including two touchdowns, and 28 yards a return on 11 kickoffs. Reggie Davis also took 12 punts for a nearly 8-yard return average and three kickoffs for 16.3 yards a return.







2

4

Numerical Roster Sony Michel, TB

Sam Vaughn, QB

Keith Marshall, TB Natrez Patrick, ILB

35 A.J. Turman, TB 35 Aaron Davis, CB 36 Devin Gillespie, CB 37 Devin Bowman, CB Ryne Rankin, ILB Clay Johnson, FLK Chuks Amaechi, OLB Jared Chapple, TE Christian Payne, FB 42 Tim Kimbrough, ILB 43 Tommy Long, OLB



7	Lorenzo Carter, OLB
8	Shaun McGee, OLB
9	Reggie Wilkerson, CB
9	Kenneth Towns, SE
10	Faton Bauta, QB
10	Kennar Daniels-Johnson, FS
11	Keyon Brown, DT
12	Brice Ramsey, QB
13	Marshall Morgan, PK
13	Jonathan Ledbetter, DE
14	Malkom Parrish, CB
16	Isaiah McKenzie, WR
16	James Davis, FS
17	Davin Bellamy, OLB
18	Jesse Jones, SS
19	Jarvis Wilson, SS
20	Quincy Mauger, FS
22	Brendan Douglas, TB
22	Javonte' Nelson, FS
23	Shakenneth Williams, WR
23	Jonah Guinn, SS
24	Dominick Sanders, SS
24	Colter Creswell, WR
25	Ben Souther, TB
25	Steven Van Tiflin, WR
26	Malcolm Mitchell, SE
27	Nick Chubb, TB
28	Tramel Terry, CB
29	Matt Price, WR
30	Johnathan Abram, FS
31	Shattle Fenteng, CB
32	Collin Barber, P
32	Ridge Underwood, ILE
33	Detric Bing-Dukes, ILB

ZO15 GEORGIA BULLDOGS

	No.	Name	Pos.	CI.	Ht.	Wt.	Ехр.	Birthdate	Hometown	Previous School
	30	Johnathan Abram	FS	Fr.	6-1	200	HS	10-25-96	Columbia, Miss.	East Marion
	41	Chuks Amaechi	OLB	Jr.	6-3	230	TR	06-19-94	Avondale, Ariz.	Arizona Western JC
	97	John Atkins	N	RSo.	6-4	300	1VL	12-21-92	Thomson, Ga.	Hargrave Military
	58	Sterling Bailey	DE	Sr.	6-3	282	2VL	09-13-92	Gainesville, Ga.	East Hall
	65	Kendall Baker	OT	RFr.	6-6	310	SQ	09-03-95	Atlanta, Ga.	Marist
	32	Collin Barber	P	Sr.	6-2	208	2VL	11-11-93	Cartersville, Ga.	Cartersville
	94	Michael Barnett Faton Bauta	DE	Fr.	6-4	276	HS	07-11-97	Dorchester, S.C.	Woodland
	10 93	Patrick Beless	QB PK	Jr. Sr.	6-3 5-9	215 166	1VL SQ	01-02-94 05-21-93	W. Palm Beach, Fla. Atlanta, Ga.	Dwyer Marist
3	93 17	Davin Bellamy	OLB	RSo.	5-9 6-5	241	3Q 1VL	12-27-94	Chamblee, Ga.	Chamblee
	33	Detric Bing-Dukes	ILB	RFr.	6-0	230	SQ	03-26-96	Atlanta, Ga.	Tucker
	83	Jeb Blazevich	TE	So.	6-5	248	1VL	08-18-95	Charlotte, N.C.	Charlotte Christian
~	37	Devin Bowman	CB	Sr.	6-0	182	3VL	01-26-92	Rossville, Ga.	Ridgeland
S	11	Keyon Brown	DT	RFr.	6-3	249	SQ	09-28-95	Wauchula, Fla.	Hardee County
	70	Aulden Bynum	OT	RSo.	6-5	268	SQ	09-14-94	Valdosta, Ga.	Valwood School
	7	Lorenzo Carter	OLB	So.	6-6	242	1VL	12-10-95	Norcross, Ga.	Norcross
	45	Reggie Carter	ILB	Jr.	6-1	228	2VL	09-20-94	Snellville, Ga.	South Gwinnett
E	41	Jared Chapple	TE	Jr.	6-4	232	SQ	11-23-93	Alpharetta, Ga.	Greater Atlanta Christian
E	27	Nick Chubb	TB	So.	5-10	220	1VL	12-27-95	Cedartown, Ga.	Cedartown
	56	John Courson	SN	RFr.	5-11	190	SQ	10-25-95	Athens, Ga.	North Oconee
₹	97	Will Cowart	P	RFr.	6-3	164	TR	05-19-95	Warner Robins, Ga.	LaGrange College
	24	Colter Creswell Kennar Daniels-Johnson	WR	Jr. Sr.	6-3 6-2	180 192	SQ	08-28-93	Varnell, Ga.	Northwest Whitfield Gulf Coast (Miss.) CC
	10 35	Aaron Davis	CB	RSo.	6-2 6-1	192	SQ 1VL	12-18-92 10-18-94	Miami, Fla. Locust Grove, Ga.	Luella
	16	James Davis	FS	Sr.	5-11	197	SQ	05-04-93	Baconton, Ga.	Baconton Charter
	85	Jordan Davis	TE	RSo.	6-4	235	1VL	03-10-95	Thomson, Ga.	Thomson
	81	Reggie Davis	FLK	Jr.	6-0	170	2VL	11-22-95	Tallahassee, Fla.	Lincoln
	91	Josh Dawson	DE	Sr.	6-4	273	3VL	01-10-94	Tucker, Ga.	Tucker
;	89	James DeLoach	DT	Sr.	6-3	284	1VL	02-13-94	Millen, Ga.	Jenkins County
	22	Brendan Douglas	TB	Jr.	5-11	215	2VL	07-14-94	Augusta, Ga.	Aquinas
R	64	Jake Edwards	OG	RFr.	6-4	284	SQ	11-08-95	Franklin, Ga.	Heard County
-	57	Alex Essex	OT	RFr.	6-5	276	SQ	04-05-96	Richmond, Va.	St. Christopher's
g	44	Cameron Faulkner	FB	Sr.	5-11	232	SQ	12-30-92	Snellville, Ga.	Bethel University
S	31	Shattle Fenteng	CB	Jr.	6-2	185	SQ		Loganville, Ga.	Grayson/Hutchinson (Kan) CC
	84 69	Leonard Floyd Trent Frix	OLB SN	Jr. Jr.	6-4 6-0	231 211	2VL		Eastman, Ga.	Hargrave Military
	53	Lamont Gaillard	OG	лг. RFr.	6-2	298	SQ SQ	03-08-93 02-08-96	Calhoun, Ga. Fayetteville, N.C.	Air Force Academy Pine Forest
2	51	Jake Ganus	ILB	Sr.	6-2	227	TR	03-22-94	Chelsea, Ala.	UAB
Ξ	36	Devin Gillespie	CB	Jr.	5-10	179	SQ	05-06-93	Grayson, Ga.	Grayson
	23	Jonah Guinn	SS	Jr.	6-0	191	SQ	12-31-93	Walnut Grove, Ga.	-
	88	Jackson Harris	TE	Fr.	6-6	247	HS	02-28-97	Columbia, Tenn.	Columbia Central
	80	Charlie Hegedus	WR	Jr.	6-2	202	SQ	05-05-93	Marietta, Ga.	Lassiter / N.C. State
	59	Matthew Herzwurm	SN	RSo.	6-0	233	SQ	02-16-95	Augusta, Ga.	Augusta Christian
	48	Quayvon Hicks	FB	Sr.	6-2	251	3VL	07-17-94	Blackshear, Ga.	Pierce County
	75	Kolton Houston	OT	Sr.	6-5	285	2VL	07-25-91	Buford, Ga.	Buford
	57	John Huff	ILB	Sr.	6-1	218	SQ	02-23-93	Watkinsville, Ga.	Oconee/Gainesville State
D	59	Jordan Jenkins	OLB	Sr.	6-3	253	3VL	07-01-94	Hamilton, Ga.	Harris County
B	38	Clay Johnson	FLK	Jr.	6-1	170	SQ	09-28-93	Calhoun, Ga.	Calhoun
В	18 42	Jesse Jones Tim Kimbrough	SS ILB	Sr. Jr.	6-0 6-0	191 226	SQ 2VL	06-16-93 10-29-94	Alto, Ga. Indianapolis, Ind.	Habersham Central Warren Central
	54	Brandon Kublanow	С	Jr. Jr.	6-3	282	2VL 2VL	04-05-95	Marietta, Ga.	Walton
	13	Jonathan Ledbetter	DE	Fr.	6-4	251	HS	09-12-97	Tucker, Ga.	Tucker
	88	Joseph Ledbetter	DE	RSo.	6-4	240	SQ	07-11-93	Tucker, Ga.	Tucker
	66	Hunter Long	C	Sr.	6-4	303	SQ	12-29-93	Memphis, Tenn.	Briarcrest Christian
	43	Tommy Long	OLB	Jr.	6-2	231	SQ	12-17-93	Marietta, Ga.	Wheeler
	4	Keith Marshall	TB	Jr.	5-11	212	3VL	02-16-94	Raleigh, N.C.	Millbrook
	20	Quincy Mauger	FS	Jr.	6-0	200	2VL	03-04-95	Marietta, Ga.	Kell
3	93	Chris Mayes	N	Sr.	6-4	323	2VL	09-27-91	Griffin, Ga.	Spalding
	8	Shaun McGee	OLB	RSo.	6-3	232	SQ	02-24-95	Snellville, Ga.	Brookwood
	16	Isaiah McKenzie	WR	So.	5-8	170	1VL	04-09-95	Miami, Fla.	American Heritage
	1	Sony Michel	TB	So.	5-11	212	1VL	02-17-95	Plantation, Fla.	American Heritage
	26	Malcolm Mitchell	SE	Sr.	6-1	195	3VL	07-20-92	Valdosta, Ga.	Valdosta
	13 22	Marshall Morgan Javonte' Nelson	PK CB	Sr. Sr.	6-3 5-11	194 196	3VL SQ	11-28-93 10-09-92	Ft. Lauderdale, Fla. Wrens, Ga.	Jefferson County
	22	Javoine Incisoii	CD	51.	J-11	130	SQ	10-09-92	wichs, Ga.	Jenerson County

Camilla, Ga.

Cumming, Ga.

Valdosta, Ga.

Albany, Ga.

Athens, Ga.

Albany, Ga.

Orlando, Fla.

Moultrie, Ga.

Jesup, Ga.

Citra, Fla.

Tupelo, Miss.

Macon, Ga.

Saginaw, Mich.

Fort Pierce, Fla.

Watkinsville, Ga.

Gainesville, Ga.

Goose Creek, S.C.

Jacksonville, Fla.

Jacksonville, Fla.



Previous School

Prince Avenue Christian

The Boys' Latin School

Brookwood

East River

Valdosta

Lowndes

Westover

Bolles

Bolles

Boone

Heritage

Tupelo

Rutland

Lakewood

East Marion

Franklin

Woodland

Tri-Cities

Callaway

Westlake

Barnegat

Randolph Clay

Macon County

The Ensworth School

N. Gwinnett/Hinds (Miss.) JC

Tucker

Mays

Lakeside

Creekside

Hallandale

Marist

Thomas Stone Holy Cross School

Harris County

Chelsea/UAB

Columbia Central

Westover

Regents University

Fort Pierce Central

High School/JC

Westview/Ariz. Western JC

Miami Northwestsern

GEORGIA

DOGS

Wayne County

North Marion

Cedar Shoals

Goose Creek

Tucker

Jefferson County

Camden County

Mitchell County

South Forsyth

Oconee County

Chestatee/Air Force Academy

Numerical Roster

- Cameron Faulkner, FB
- Reggie Carter, ILB
- Glenn Welch, FB
- Quayvon Hicks, FB
- Nathan Theus, SN
- 50 Johnny O'Neal, OLB
- 51 Jake Ganus, ILB
- 53 Lamont Gaillard, OG
- 54 Brandon Kublanow, C
- 55 Dyshon Sims, OG
- John Courson, SN 56
- John Huff, ILB 57
- 57 Alex Essex, OT
- Sterling Bailey, DE
- 58
- 59 Jordan Jenkins, OLB
- 59 Matthew Herzwurm, SN
- 65

- 73 Greg Pyke, OG
- 74
- Isaiah Wynn, OG 77
- 80
- Jeb Blazevich, TE

- 88
- 88

- 94 Thomas Pritchard, PK
- 97 John Atkins, N
- 97

Johnny O'Neal	OLB	Jr.	6-2	231	SQ	03-20-95	Dublin, Ga.	West Laurens	
Malkom Parrish	CB	So.	5-10	188	1VL	01-12-95	Quitman, Ga.	Brooks County	
Natrez Patrick	ILB	Fr.	6-3	248	HS	07-09-97	Atlanta, Ga.	Mays	

Ht. Wt. Exp. Birthdate Hometown

09-08-94

01-25-96

12-18-91

11-06-95

05-16-95

05-17-94

01-19-94

07-02-92

10-01-93

04-04-95

07-11-94

01-17-96

10-12-95

11-10-94

06-22-94

09-26-96

03-18-95

SQ

1VL

3VL

2VL

2VL

SO

SO

SO

SQ

SQ

SO

HS

1VL

6 02-26-96 41 Christian Payne FΒ So. 6-1 232 1VL Athens, Ga. 29 WR RFr. SQ Matt Price 6-0 197 10-22-95 Snellville, Ga.

CI.

Pos.

SQ 94 Jr. 5-10 163 01-06-94 Thomas Pritchard PK Louisville, Ga. 73 313 Baltimore, Md. Greg Pyke OG Jr. 6-6 1VL 06-04-93

6-3 RSo. 12 Brice Ramsey QB 213 1VL 04-11-95 Kingsland, Ga. 38 Jr. 6-1 218 2VL Ryne Rankin ILB 10-01-93 Orlando, Fla.

87 Jay Rome Sr. 6-6 250 3VL 12-12-92 TE Valdosta, Ga. 24 6-0 189 1VL 11-17-95 **Dominick Sanders** SS So. Tucker, Ga.

Sr.

Sr.

Jr.

RSo.

Jr.

RFr.

RFr.

RSo.

RSo.

Fr.

So.

So.

6-6

6-3

6-3

6-0

6-2

6-1

6-3

6-3

5-11

6-2

6-1

6-2

303

238

202

204

231

201

189

244

176

190

199

278

86 Justin Scott-Wesley SE Sr. 5-11 201 3VL 06-25-93 67 Michael Scullin OG RSo. 6-2 289 SO 01-31-95

SO 58 Billy Seward OT RSo. 6-3 260 55

Dyshon Sims OG So. 6-4 293 1VL 25 Ben Souther WR 201 Sr. 6 - 21VL SQ

SE

TΒ

ILB

WR

QB

FB

CB

SS

OG

90 Tanner Stumpe P RFr. 5-8 166 74 Thomas Swilley OG RSo. 6-3 295 28 Tramel Terry CB RSo. 6-0 195

71 John Theus OT Billy Seward, OT 49 Nathan Theus SN

Name

No.

50

14

9 Kenneth Towns 35 A.J. Turman

32 Ridge Underwood Jake Edwards, OG 25 Steven Van Tiflin

Kendall Baker, OT 2 Sam Vaughn

46 Glenn Welch Hunter Long, C 9 Reggie Wilkerson

Michael Scullin, OG 19 Jarvis Wilson Trent Frix, SN 23 Shakenneth Williams WR

77

30

41

94

51

6

Isaiah Wynn

Aulden Bynum, OT

71 John Theus, OT

Thomas Swilley, OG

75 Kolton Houston, OT

Charlie Hegedus, WR Reggie Davis, FLK

Leonard Floyd, OLB

Jordan Davis, TE 85

86 Justin Scott-Wesley, SE

Jay Rome, TE 87

Joseph Ledbetter, DE

Jackson Harris, TE

89 James DeLoach, DT

90 Tanner Stumpe, P

Josh Dawson, DE 93

Chris Mayes, N 93 Patrick Beless, PK

Michael Barnett, DE

Will Cowart, P

1VL 12-09-95 St. Petersburg, Fla. 2015 Signees

Name	Pos.	CI.	Ht.	Wt.	Exp.	Birthdate	Hometown
*Johnathan Abram	DB	Fr.	6-1	202	HS	10-25-96	Columbia, Miss.
Patrick Allen	OL	Fr.	6-4	285	HS	02-06-96	Reisterstown, Md.
*Chuks Amaechi	LB	Jr.	6-3	220	Tr.	06-19-94	Avondale, Ariz.
Deandre Baker	DB	Fr.	5-11	175	HS	09-04-97	Miami, Fla.
*Michael Barnett	DE	Fr.	6-4	255	HS	07-11-97	Dorchester, S.C.
Juwuan Briscoe	DB	Fr.	5-11	185	HS	08-03-97	Waldorf, Md.
Michael Chigbu	WR	Fr.	6-2	220	HS	05-08-97	New Orleans, La.
Kirby Choates	DB	Fr.	6-0	184	HS	03-01-97	East Point, Ga.

Tae Crowder RB Fr. 6-3 6-2 Tr. *Jake Ganus LB Sr. 215 03-22-93 WR 5-11 Terry Godwin Fr. 170 HS 10-23-96 Sage Hardin OL Fr. 6-6 270 HS 09-29-96 Atlanta, Ga. *Jackson Harris TE Fr. 6-5 250 HS 02-28-97

88 302 DaQuan Hawkins DT Fr. 6-4 HS 13 *Jonathan Ledbetter DT Fr. 6-4 265 HS Sam Madden OL Fr. 6-6 350 HS

220 Gary McCrae LB Fr. 6-4 6-0 Rico McGraw 190 DB Fr. *Natrez Patrick LB Fr. 6-3 255 HS

Chauncey Rivers DE Fr. 6-3 252 Rashad Roundtree DB Fr. 6-1 195

DeVondre Seymour OL Jr. 6-6 310 Roquan Smith LB Fr. 6-1 205 6-2 198

WR Jayson Stanley Fr. Juwan Taylor LB Fr. 6-1 Trenton Thompson DT Fr. 6-4

D'Andre Walker LB Fr. 6-3 *Jarvis Wilson DB Fr. 6-2 Shaquery Wilson ATH Fr. 6-1 Justin Young DE Fr. 6-4

03-01-97 East Point, Ga. 184 HS 220 HS 03-12-97 Hamilton, Ga. Chelsea, Ala. Hogansville, Ga. Columbia, Tenn. 06-01-97 Atlanta, Ga. 09-12-97 Tucker, Ga. 06-12-96 Barnegat, N.J. HS 06-20-96 Cuthbert, Ga. 01-24-97 HS Nashville, Tenn.

07-09-97 Atlanta, Ga. HS 06-12-97 Stone Mountain, Ga. Stephenson HS 12-09-96 Evans, Ga. Tr.

01-18-95 Suwanee, Ga. 04-08-97 Montezuma, Ga. 04-24-97 Fairburn, Ga. 08-13-96

Hollywood, Fla. 07-27-96 Albany, Ga. 01-23-97 Fairburn, Ga. 09-26-96 Tupelo, Miss. 07-03-96 Coral Gables, Fla.

06-12-97 Loganville, Ga.

Westover Langston Hughes Tupelo

Coral Gables Grayson

*Enrolled at UGA in January 2015



HS

HS

HS

HS

HS

HS

HS

HS

195

311

212

197

190

255



PRE-SEASON DEPTH CHART



OFFENSE

	X	26	Malcolm Mitchell (6-1, 195, Sr.)
		9	Kenneth Towns (6-3, 205, Jr.)
		86	Justin Scott-Wesley (5-11, 210, Sr.)
		23	Shakenneth Williams (6-1, 197, So.)
		38	Clay Johnson (6-1, 172, Jr.)
		25	Ben Souther (6-2, 207, Sr.)
		25	Steven Van Tiflin (6-1, 195, RFr.)
	LT	71	John Theus (6-6, 313, Sr.)
		70	Aulden Bynum (6-5, 276, RSo.)
	LG	77	Isaiah Wynn (6-2, 283, So.)
		53	Lamont Gaillard (6-2, 305, RFr.)
		55	Dyshon Sims (6-4, 302, So.)
		67	Michael Scullin (6-2, 285, RSo.)
	C	54	Brandon Kublanow (6-3, 294, Jr.)
		66	Hunter Long (6-4, 302, Sr.)
	RG	73	Greg Pyke (6-6, 321, Jr.)
		74	Thomas Swilley (6-3, 301, RSo.)
		64	Jake Edwards (6-4, 273, RFr.)
	RT	75	Kolton Houston (6-5, 287, Sr.)
		65	Kendall Baker (6-6, 310, RFr.)
,		58	Billy Seward (6-3, 270, RSo.)
M		57	Alex Essex (6-5, 269, RFr.)
GEORGIA BULLDOGS	TE	83	Jeb Blazevich (6-5, 232, So.)
		87	Jay Rome (6-6, 248, Sr.)
9		88	Jackson Harris (6-6, 250, Fr.)
		85	Jordan Davis (6-4, 230, RSo.)
		41	Jared Chapple (6-4, 227, Jr.)
	QB	12	Brice Ramsey (6-3, 216, RSo.)
		10	Faton Bauta (6-3, 218, Jr.)
8		2	Sam Vaughn (6-3, 188, RFr.)
_	TB	27	Nick Chubb (5-10, 228, So.)
4		1	Sony Michel (5-11, 208, So.)
		4	Keith Marshall (5-11, 215, Jr.)
Ų		22	Brendan Douglas (5-11, 213, Jr.)
		35	A.J. Turman (6-0, 212, RSo.)
	FB	41	Christian Payne (6-1, 222, So.)
Ш		48	Quayvon Hicks (6-2, 257, Sr.)
U		46	Glenn Welch (6-3, 280, RSo.)
		44	Cameron Faulkner (5-11, 231, Sr.)
D	Y	16	Isaiah McKenzie (5-8, 164, So.)
1		81	Reggie Davis (6-0, 170, Jr.)
20		29	Matt Price (6-0, 190, RFr.)
14		80	Charlie Hegedus (6-2, 208, Jr.)
		24	Colter Creswell (6-3, 190, Jr.)

		DEFENSE
DT	58	Sterling Bailey (6-3, 280, Sr.)
	89	James DeLoach (6-3, 276, Sr.)
	11	Keyon Brown (6-3, 247, RFr.)
	94	Michael Barnett (6-4, 255, Fr.)
N	97	John Atkins (6-4, 299, RSo.)
	93	Chris Mayes (6-4, 317, Sr.)
DE	91	Josh Dawson (6-4, 266, Sr.)
	13	Jonathan Ledbetter (6-4, 265, Fr.)
	88	Joseph Ledbetter (6-4, 235, RSo.)
SAM	84	Leonard Floyd (6-4, 230, Jr.) OR
	7	Lorenzo Carter (6-6, 237, So.)
	41	Chuks Amaechi (6-3, 220, Jr.)
	8	Shaun McGee (6-3, 235, RSo.)
JACK	59	Jordan Jenkins (6-3, 252, Sr.)
	17	Davin Bellamy (6-5, 240, RSo.)
	50	Johnny O'Neal (6-2, 240, Jr.)
	43	Tommy Long (6-2, 228, Jr.)
MIKE	45	Reggie Carter (6-1, 231, Jr.) OR
	84	Leonard Floyd (6-4, 230, Jr.)
	6	Natrez Patrick (6-3, 255, Fr.)
	33	Detric Bing-Dukes (6-0, 230, RFr.)
WILL	42	Tim Kimbrough (6-0, 230, Jr.)
	51	Jake Ganus (6-2, 215, Sr.) OR
	38	Ryne Rankin (6-1, 215, Jr.)
	32	Ridge Underwood (6-2, 227, Jr.)
	OR	
D.C.	57	John Huff (6-1, 220, Sr.)
BC	35	Aaron Davis (6-1, 189, RSo.)
	9	Reggie Wilkerson (5-11, 181, RSo.
	37	Devin Bowman (6-0, 179, Sr.)
	22	Javonte Nelson (5-11, 198, Sr.)
LC	14	Malkom Parrish (5-10, 194, So.)
	28	Tramel Terry (6-0, 197, RSo.)
	31	Shattle Fenteng (6-2, 187, Jr.)\
TC	36	Devin Gillespie (5-10, 182, Jr.)
LS	20	Quincy Mauger (6-0, 199, Jr.)
	30	Jonathan Abram (6-1, 202, Fr.)
	16	James Davis (5-11, 199, Sr.)
DC	10	Kennar Daniels-Johnson (6-2, 192, Sr.)
RS	24	Dominick Sanders (6-0, 187, So.)
	19	Jarvis Wilson (6-2, 197, Fr.)
	18	Jesse Jones (6-0, 191, Sr.)
	23	Jonah Guinn (6-0, 196, Jr.)
		SPECIALISTS
P	32	Collin Barber (6-2, 208, Sr.)
	94	Thomas Pritchard (5-10, 165, Jr.)
	97	Will Cowart (6-3, 197, RFr.)
	90	Tanner Stumpe (5-8, 161, RFr.)

Shaquery WilsonSHACK - ery

Returning Lettermen

BASIC OFFENSE	ro Style
BASIC DEFENSE	3-4
LETTERMEN RETURNING	42
Offense: 21Def	ense: 18
Specialists	3
LETTERMEN LOST	23
Offense: 13	efense: 9
Specialists	1

STARTERS RETURNING: 16 of 25 **OFFENSE** (7) – OT John Theus, OT Kolton Houston, OG Greg Pyke, OG Brandon Kublanow, TB Nick Chubb, FB Quayvon Hicks, TE Jeb Blazevich

DEFENSE (6) – OLB Jordan Jenkins, OLB Leonard Floyd, SS Quincy Mauger, FS Dominick Sanders, CB Devin Bowman, CB Aaron Davis

SPECIALISTS (3) – P Collin Barber, PK Marshall Morgan, SN Nathan Theus

		() /- /-
	97	Will Cowart (6-3, 197, RFr.)
	90	Tanner Stumpe (5-8, 161, RFr.)
PK/KO	13	Marshall Morgan (6-3, 200, Sr.)
	93	Patrick Beless (5-9, 162, Sr.)
SN	49	Nathan Theus (6-3, 236, Sr.)
	69	Trent Frix (6-0, 209, Jr.)
	59	Matt Herzwurm (6-0, 225, RSo.)
	56	John Courson (5-11, 189, RFr.)
H	94	Thomas Pritchard (5-10, 165, Jr.)
	OR	
	10	Faton Rauta (6-3 218 Ir)



Faton BautaFAH-tone BOUT-ah
Jeb BlazevichBLAY-zuh-vich
Keyon BrownKEY-ahn
Lamont GaillardGill-yard
Quayvon HicksKWAY-von
Brandon Kublanowkuh-BLAH-no
Sony Michel Michelle
Ben SoutherSOW-thur
John Theus THEE-us
Nathan Theus THEE-us
Signees
Chuks Amaechi Chooks uh - MEE - chee
Juwuan BriscoeJyoo - WAHN
Michael ChigbuCHIG - boo
Tae CrowderTAY
DaQuan Hawkinsday - QUAHN
Natrez PatrickNAY - trez
DeVondre Seymourde - VAHN - dray
Roquan SmithRO - quahn
Juwan TaylorJyoo - WAHN
CI WITH CIT



2015 Georgia Schedule

	zo io cocigia conoaaic							
Sept. 5	Louisiana-Monroe	12:00 (SECN)						
Sept. 12	at Vanderbilt	3:30 (CBS)						
Sept. 19	South Carolina	6:00 (ESPN						
Sept. 26	Southern University							
Oct. 3	Alabama							
Oct. 10	at Tennessee							
Oct. 17	Missouri							
Oct. 31	vs. ^Florida	3:30 (CBS)						
Nov. 7	Kentucky							
Nov. 14	at Auburn							
Nov. 21	Georgia Southern							
Nov. 28	at Georgia Tech							
^EverBank F	Gield (Jacksonville, Fla.)							

Five Bulldogs Selected In 2015 Draft

Georgia had five players selected in the 2015 NFL Draft, including Todd Gurley who went to the St. Louis Rams as the 10th overall pick. Chris Conley (3rd Rd., 76th, Chiefs), Ramik Wilson (4th Rd., 118th, Chiefs), Damian Swann (5th Rd., 167th, Saints) and Amarlo Herrera (6th Rd., 207th, Colts) were the other four Bulldogs taken.

First Up In The SEC

Vanderbilt served as Georgia's first SEC opponent five times in the 1950s, including the season-opening opponent in 1952 and 1956. This year, the Bulldogs open their SEC schedule at Vandy on Sept. 12.

Also, the Bulldogs will be facing Alabama for the first time in the regular season since 2008. Georgia last played the Crimson Tide for the 2012 SEC Championship in Atlanta.

Turnover Margin

In 2014, Georgia ranked fourth nationally in Turnover Margin at +16 or 1.23 per game. This was the fourth best in school history. Georgia's 1980 national championship team led the country. That team finished +23 during the regular season (2.09 per game) and that still ranks fifth best in NCAA history.

Georgia's Best Turnover Margin Since 1950

<i>Year</i>	Margin	<i>Per/G</i> 2.09	Record
1980	+23		12-0
1982	+22	2.00	11-1
1979	+17	1.55	6-5
2014	+16	1.23	10-3

2014 Georgia Results

4	2014 Georgia Resi	นแร			
Aug. 30	#16 Clemson (ESPN)	W, 45-21			
Sept. 13	@ #24 *South Carolina (Cl	BS) L, 38-35			
Sept. 20	Troy (SECN)	W, 66-0			
Sept. 27	*Tennessee (ESPN)	W, 35-32			
Oct. 4	*Vanderbilt (SECN)	W, 44-17			
Oct. 11	@ #23 *Missouri (CBS)	W, 34-0			
Oct. 18	vs. %*Arkansas (SECN)	W, 45-32			
Nov. 1	vs. ^*Florida (CBS)	L, 38-20			
Nov. 8	@ *Kentucky (ESPN)	W, 63-31			
Nov. 15	#9 *Auburn (ESPN)	W, 34-7			
Nov. 22	Charleston Southern (SE	CN) W, 55-9			
Nov. 29	#15 Georgia Tech (SECN)	L, 30-24 ot			
Dec. 30	vs. #20 \$Louisville (ESPN) W, 37-14			
*SEC gar	nes; %War Memorial Stadiu	m (Little Rock,			
Ark.); ^EverBank Field (Jacksonville, Fla.); \$Belk					
Bowl (Ba	nk of America Stadium, Char	rlotte, N.C.)			

2015 Bulldog Storylines

New Leader On Offense

Georgia led the SEC and was eighth nationally in Scoring at 41.3 points/game in 2014. With the departure of offensive coordinator Mike Bobo to become the head coach at Colorado State, the Bulldogs hired Brian Schottenheimer from the St. Louis Rams in January 2015 to lead the offense. Bobo took over the Bulldogs' play calling at the end of the 2006 season and was named the offensive coordinator before the 2007 season.

Veteran Offensive Line, New Coach

The Bulldogs return four starters on the offensive line from a squad that won 10 games and averaged 257.8 rushing yards per game, which led the SEC and ranked 11th nationally last year. LT John Theus, LG/C Brandon Kublanow, RG Greg Pyke and RT Kolton Houston are all expected in Georgia's lineup after only three-year starting C David Andrews graduated. Isaiah Wynn and Dyshon Sims will also provide depth after earning playing time last year as true freshmen. The unit will be led by new offensive line coach Rob Sale. Sale replaces Will Friend who joined Mike Bobo at Colorado State. Friend is now the offensive coordinator for the Rams.

Rushing Attack

The Bulldogs finished with 38 rushing touchdowns last season, which ranked second in school history. The 1971 team holds the mark with 39. Georgia returns four out of its top five rushers from 2014, including Nick Chubb. Chubb started the Bulldogs' last eight games and finished with 1,547 yards and 14 rushing touchdowns to help Georgia tally 70 touchdowns (10th nationally). Chubb was named a Freshman All-American and the consensus SEC Freshman of the Year. In addition, 2015 sophomore Sony Michel got his first career start alongside Chubb in the Belk Bowl win and completed the year with 410 yards and five scores.

Replacing Tackling Machines

There were two constants at the top of the defensive statistic pages over the last two seasons in ILBs Ramik Wilson and Amarlo Herrera. The 2014 seniors combined for 470 tackles over the last two years, including Wilson's SEC-leading 133 stops in 2013 and Herrera's team-leading 115 tackles last year. Wilson was selected by the Kansas City Chiefs in the fourth round of the 2015 draft while Herrera was taken by the Indianapolis Colts in the sixth round. Reggie Carter and Tim Kimbrough were backups at ILB last year. Starting OLBs Jordan Jenkins (70 tackles, 9.5 tackles for loss, five sacks) and Leonard Floyd (55 tackles, 8.5 tackles for loss, six sacks) ranked third and fifth in tackles last year and are also slated to return.

Year Two Under Pruitt

The 2015 season will mark the second year under defensive coordinator Jeremy Pruitt. The Bulldogs ranked fifth in the SEC in Scoring Defense at 20.7 points a game. Georgia finished with a +16 turnover margin and that ranked fourth nationally. Pruitt will have six starters back from a defense that posted two shutouts and held #23 Missouri and #9 Auburn to a combined seven points.

Non-Conference Success

Under the direction of Mark Richt, Georgia owns a 56-11 record against teams from outside the Southeastern Conference. They are 39-2 at home since 2001. The Bulldogs completed 2014 with a 4-1 non-conference mark, including their 37-14 win over #20 Louisville in the Belk Bowl.

In 2015, three of Georgia's four regular season non-conference foes will come to Sanford Stadium. The slate features Louisiana-Monroe at home for the season opener (Sept. 5), Southern University (Sept. 26) and Georgia Southern (Nov. 21) in Athens and a meeting with Georgia Tech in Atlanta in the regular season finale on Nov. 28.

The Bulldogs are 3-0 all-time versus Louisiana-Monroe (formerly Northeast Louisiana) but have never opened up against the Warhawks. Georgia has never faced Southern University out of Baton Rouge and has a 5-0 edge all-time against Georgia Southern, including a 45-14 win over the Eagles last time the teams met in 2012. The Bulldogs have won 12 out of the last 14 games over Georgia Tech and hold a 64-38-5 edge in the overall series.

Dogs In The Super Bowl

For the 14th consecutive year, Georgia had at least one former player in the Super Bowl. The Bulldogs and LSU have the SEC's longest streak of a former player being on a team that advanced to the Super Bowl. This year it was Demarcus Dobbs for the NFC champion Seattle Seahawks. Additionally, former Bulldog Travis Jones is on the Seahawks staff as an assistant coach. Dobbs has been in the league four years and been in two Super Bowls, including with the San Francisco 49ers in the 2014 Super Bowl. The last Bulldog to be on a Super Bowl championship team was Chris Clemons in 2014. Georgia is the only school to have produced three Super Bowl MVPs: S Jake Scott, Miami, SB VII; RB Terrell Davis, Denver, SB XXXII; WR Hines Ward, Pittsburgh, SB XL.







DOG TRACKS

Potential For High-Power Offense Again

Seven starters return from the record-setting offense of 2014. For the 10th time in school history and first time since 2002, Georgia led the SEC in Scoring Offense. The Bulldogs tallied 537 points last year and averaged 41.3 points per game, both school records, and finished eighth nationally in Scoring Offense. The Bulldogs return the SEC leader in scoring touchdowns in sophomore TB Nick Chubb along with the SEC leader in overall scoring in senior PK Marshall Morgan. This year, Georgia will debut a new offensive coordinator/quarterbacks coach in Brian Schottenheimer.

Loaded Backfield For Bulldogs

The Bulldogs led the SEC and ranked 11th nationally with an average of 257.8 rushing yards a game in 2014. Georgia established the highest average since the 1987 team (274.5). Also, the Bulldogs set a school record pace by averaging 6.04 yards a rush. The former record was 5.64 by the 1992 squad.

Georgia's current depth at tailback includes Nick Chubb, Sony Michel, Keith Marshall and Brendan Douglas.

Chubb started the final eight games for the Bulldogs and earned national awards after six of those games. He became the 12th Bulldog in school history to reach 1,000 yards rushing in a season and finished second in the SEC in both yards/game (119.0) and total rushing yards (1,547).

Chubb finished the season going for more than 100 yards in eight consecutive games. He is the first Bulldog to accomplish that feat since Herschel Walker in 1982. For the year, Chubb led the SEC in scoring lead (TDs) averaging 7.4 points a game (14 rushing, two receiving). At 1,547 rushing yards on the year, Chubb tied for fourth best in school history with Garrison Hearst (1992).

Michel contributed a 6.4 average totaling 410 yards and five touch-downs in eight games with one start. Douglas and FB **Quayvon Hicks** also finished with 315 yards and four touchdowns last year and will return. Marshall was limited to 12 carries in the first three games as he was recovering from a knee injury. He looks to return to the healthy form he displayed as a freshman in 2012 when he averaged 6.5 yards a carry, registering 759 yards and eight scores.

Here's a look at Chubb's production:

2014	G/GS	Att.	Yds	TD	LG	Rec	Yds	TD	LG
#16 CU (W)	1/0	4	70	1	47				
@ #24 SC (L)	2/0	4	34	0	23				
TU (W)	3/0	4	10	0	5				
UT (W)	4/0	11	32	0	9	1	20	1	20
VU (W)	5/0	8	78	1	33	2	11		7
@ #23 MIZZ (W)	6/1	38	143	1	18	4	31		12
@ ARK (W)	7/2	30	202	2	43	1	8		8
vs. UF (L)	8/3	21	156	1	39	5	59	1	18
@ UK (W)	9/4	13	170	1	55				
#9 AU (W)	10/5	19	144	2	20	2	48		27
CSU (W)	11/6	9	113	2	83				
#15 GT (L)	12/7	25	129	1	65	3	36		24
vs #20 UL	13/8	33	266	2	82				
Total	13/8	219	1,547	14	83	18	213	2	27
career highs in b	old								

Veteran Line Returns

For the first time since 2000, Georgia went an entire season with the same offensive line. Four of those five Bulldogs return in 2015. The unit featured sophomore **Brandon Kublanow** at LG, redshirt sophomore **Greg Pyke** at RG, junior **John Theus** at LT, senior David Andrews at C and senior **Kolton Houston** at RT. Andrews was the lone member of last year's line that graduated and signed a free agent contract with the New England Patriots.

Houston returns in 2015 after being granted a sixth year from the NCAA. He has been a member of the program since 2010 but saw his first action since 2013. Theus is the starting LT after starting 22 games at RT during his first two seasons.

The Bulldogs tallied an SEC-best 38 rushing touchdowns. That was one shy of the school record set by the 1971 Georgia team. UGA also led the SEC in Rushing Offense with 3,365 yards for an average of

258.8 yards per game. Also, Georgia's quarterbacks finished with a completion percentage of 67.4, which established a school record for a season.

Quarterback Battle To Watch

All eyes will be on the quarterbacks this fall after senior Hutson Mason graduated and offensive coordinator/ quarterbacks coach Mike Bobo left to be the head coach at Colorado State. Brian Schottenheimer was hired in January from the St. Louis Rams to take over Georgia's offense and coach the quarterbacks.

The quarterback corps include redshirt sophomore **Brice Ramsey** and junior **Faton Bauta**. Ramsey served as the primary backup last year, appearing in eight games and was 24-of-39 for 333 for three touchdowns and two interceptions. He played the entire second half in leading Georgia to a victory over #20 Louisville in the Belk Bowl after Mason was sidelined. Bauta has appeared in six career games over the last two seasons. He is 4-for-5 for 48 yards with no touchdowns or interceptions. Plus, Bauta has 10 rushes for 46 yards and two scores.

This will be the second straight year Georgia will have a new starting quarterback under center. Mason took over in 2014 following Aaron Murray, who became an SEC record holder as a starter from 2010-13. Murray had four straight seasons of 3,000 yards passing.


Brice Ramsey

Passin	g										
Year	G/GS	Cmp.	Att.	Pct.	Yds.	INT	TD	Eff.	LG		
2014	8/0	24	39	61.5	333	2	3	148.39	47 UK		
Total	8/0	24	39	61.5	333	2	3	148.39	47 UK		
Faton Bauta											
Passin	g										
Year	G/GS	Cmp.	Att.	Pct.	Yds.	INT	TD	Eff.	LG		
2013	3/0	0	0	0.0	0	0	0	-	-		
2014	3/0	4	5	80.0	48	0	0	160.64	18 CSU		
Total	6/0	4	5	80.0	48	0	0	160.64	18 CSU		
Rushin	g										
Year	G/GS	Att.	Yards	Per/Att.	Per/Gm.	TD	LG				
2013	3/0	4	30	7.5	10.0	0	14 UK				
2014	3/0	6	16	2.7	5.3	2	7 TRO	Y			
Total	6/0	10	46	4.6	7.7	2	14 UK				

Looking For Leaders At Receiver

Georgia's top returning options at receiver include senior **Malcolm Mitchell**, along with sophomore tight end **Jeb Blazevich**. The senior duo of Michael Bennett and Chris Conley combined for 73 catches, 1,061 yards and 12 touchdowns in 2014. Conley is now with the Kansas City Chiefs. Mitchell aims for a full season after appearing in nine games with three starts last year. He missed almost all of 2013 with a knee injury. Last season, Mitchell had 31 catches for 248 yards and three touchdowns.

The coming season will provide an opportunity for a bigger role for sophomore Isaiah McKenzie, junior Reggie Davis and junior Kenneth Towns, who all had six catches each last year. Senior Justin Scott-Wesley will also be in the mix at receiver this year. Along with Blazevich, Georgia is well-stocked at tight end with the return of senior Jay Rome and redshirt sophomore Jordan Davis, along with 2015 January enrollee Jackson Harris.





Year Two Of The Pruitt Era

Georgia enters its second season under the direction of defensive coordinator/secondary coach Jeremy Pruitt. In 2014, the Bulldogs led the SEC and finished fourth nationally with a +16 turnover margin. That figure was the fourth best in school history and best since 1982. This was a dramatic improvement from 2013 when the Bulldogs finished the year with a -7 turnover margin.

Overall, Georgia improved five spots to finish No. 5 in the SEC in Scoring Defense allowing 20.7 points per game. The Bulldogs scored 110 points off 29 turnovers in 2014. The defense scored four of those touchdowns and three of the four Georgia defenders who scored return (DE **Josh Dawson** - fumble recovery vs. Tennessee; DB **Devin Bowman** - 63-yard interception return vs. Vanderbilt; DB **Dominick Sanders** - 54-yard fumble return vs. Arkansas; 2014 senior STAR Damian Swann - 99-yard fumble return). Swann was a fifth round pick in the 2015 NFL Draft by the New Orleans Saints.

2014 Review Of The Defense

The Bulldogs allowed 20.7 points/game. Georgia posted a pair of shutouts (Troy, @ #23 Missouri), held Missouri out of the Red Zone and kept then #9 Auburn to seven points and one trip to the Red Zone (drive ended in an interception). Missouri, the SEC East champion, was shut out by the Bulldogs in Columbia. This was the first time the Tigers had been shut out since 2002.

Georgia's defensive staff underwent a complete overhaul after the 2013 season. This marked the first time since 1964 (*Vince Dooley's first year*) that the Bulldogs had an entirely new defensive staff.

Dog Duo Delays NFL Plans

OLBs **Jordan Jenkins** and **Leonard Floyd** made the decision to return to the Bulldogs instead of bolting for the NFL. These decisions immediately bolstered Georgia's backbone on the defense for the coming year. Both were considered early round picks, but will now serve as the Bulldogs leading linebackers. Jenkins is the top returning tackler with 70 tackles, including 9.5 tackles for loss and five sacks, and finished with a team-high 24 quarterback pressures. Jenkins also had two forced fumbles and two fumble recoveries in 2014. Floyd led the team with six sacks and finished fifth on the club with 55 stops, including 8.5 tackles for loss, and had 17 pressures and three caused fumble.

Lorenzo Carter is among the other linebackers to watch. Playing in 13 games and starting five, Carter had 41 tackles with seven tackles for loss and 4.5 sacks.

Secondary Creating Turnovers

Isaiah McKenzie

had three return

TDs as a fresh-

man in 2014.

Georgia's secondary accounted for 15 of the team's 16 interceptions, six forced fumbles and three fumble recoveries last year. The Bulldogs return a majority of their secondary, losing only Damian Swann and Corey Moore

(now with the Houston Texans).



Early Enrollees Add Depth

To Defense

facebook.com/georgiabulldogs

Seven of the eight early enrollees for the Bulldogs play defense. Jonathan Ledbetter (Tucker), Natrez Patrick (Mays), Michael Barnett (Woodland - S.C.), Chuks Amaechi (Arizona Western College), Jarvis Wilson (Tupelo - Miss.), Johnathan Abram (East Marion - Miss.) and Jake Ganus (UAB) make up the crew on defense. Ganus comes to the Bulldogs as a senior transfer after leading the Blazers with 70 tackles, including 16.5 tackles for loss and six sacks, in 2014. Ganus tallied 156 stops playing a prominent role on the UAB defense as a freshman and sophomore in 2012-13.

The Bulldogs' Front

A position to keep an eye on would be the defensive front. Georgia lost captain Mike Thornton (now with Pittsburgh Steelers) and Ray Drew (now with Miami Dolphins), along with Toby Johnson (now with Tennessee Titans), from last year's squad. Senior **Sterling Bailey** returns to the lineup after recording 27 tackles last year and is the only veteran with extensive experience. He has played in 29 games with 10 starts. In addition, senior **Josh Dawson** has appeared in 38 games with five starts and finished last year with 17 stops.

Morgan Moving Up Record Books

Senior PK **Marshall Morgan** along with senior P **Collin Barber** have served as the primary specialists since 2012. Morgan has a chance to end his career as Georgia's all-time scoring leader.

Currently, Morgan ranks fourth in school history with 315 points. The Georgia record is 412 set by Blair Walsh (seventh nationally all-time). Morgan (177) is closing in on the Bulldog career PAT mark held by Walsh (184).

Morgan led the SEC in 2014 for scoring with 115 points. He is the 11th Bulldog to claim an SEC scoring title (first since Brandon Coutu, 2005). Morgan set the SEC record at #24 South Carolina last year, hitting his 19th and 20th straight FGs. In the Georgia Tech game, he had an eventful performance featuring six points, a 28-yard run on a fake field goal attempt, a tackle on a kickoff and the first kick of his career blocked. Morgan also set school records in PATs and PATs attempted in 2014, going 67-for-68. He helped Georgia set a school record with 537 points last year. That mark, along with a 41.3 average for the Bulldogs, led the SEC.

In his career, Barber has punted 123 times for an average of 41.5. Twice in 2014, the Bulldogs did not have to punt in a game (@ UK, vs. Charleston Southern).

Morgan	FGM-FGA	18-19	20-29	30-39	40-49	50+	LG	Blk	PATs	PTS
2012	8-14	0-0	3-3	2-3	1-4	2-4	52 MU	0	63-67	87
2013	22-24	0-0	8-8	7-8	5-5	2-3	*56 UT	0	47-47	113
2014	16-21	1-1	7-8	4-5	3-6	1-1	53 CSU	1	67-68	102
Total	46-59	1-1	18-19	13-16	9-15	5-8	*56 UT	1	177-182	315
*tied for the longest in the nation that year										

Aiming For Better Returns

Georgia averaged 22.4 yards on kickoff returns and 10.5 on punt returns in 2014. Rising sophomore **Isaiah McKenzie** made history by becoming only the 12th player in NCAA FBS history to have a punt return and a kickoff return for a touchdown in the same game in the win at Kentucky. He finished tied for second nationally with three return touchdowns last season. McKenzie went 90 yards on the opening kickoff to give the Bulldogs an early 7-0 edge against Kentucky. He was the first Bulldog to start a game with a KOR TD since 1988 when Tim Worley raced 93 yards against Ole Miss. Then in the third quarter versus UK, he added a 59-yard punt return for a touchdown, marking his second of the year. In the win over Arkansas, McKenzie had three KOR for 93 yards, including a 48-yarder.

In the punt return game, sophomore **Reggie Davis** and McKenzie combined for 325 yards on 31 returns and two touchdowns last season. Also, McKenzie had a 52-yarder for a touchdown against Troy. In the SEC, McKenzie ranked among the top five for most of the season in both categories. He finished at a 28.1 average in kickoff returns and a 12.1 average in punt returns.

Did You Know?

Mark Richt stands at No. 11 on the all-time SEC winningest coaches list.

	Wins	Coach (School)	Wins	Coach (School)
I	292	Paul "Bear" Bryant (UK, BAMA)	173	Robert Neyland (UT)
I	206	Steve Spurrier (UF, SC)	152	Phillip Fulmer (UT)
I	201	Vince Dooley (UGA)	140	Wallace Butts (UGA)
I	197	Dan McGugin (VU)	137	Charlie McClendon (LSU)
	190	Jon Vaught (OM)	136	Mark Richt (UGA)
	176	Ralph "Shug" Jordan (AU)	134	Nick Saban (BAMA)





Mark Richt (Miami, Fla. '82) UGA/Overall: 136-48 (14 years)

- One of only seven men in NCAA Division I-A history to record 102 or more wins in his first 11 seasons
- Two SEC titles, five SEC Championship Game appearances (2002, '03, '05, '11, '12)
- Fourteen straight bowl games
- 56-11 non-conference record, including 38-2 at home
- Named the 2005 SEC Coach of the Year after a 10-3 season, SEC title and a No. 10 final Coaches poll ranking
- Named the 2002 SEC Coach of the Year after directing the Bulldogs to their first SEC title in 20 years
- Set a school record with a 13-win season in 2002
- Posted Sugar Bowl wins over Florida State and Hawaii
- In 2001, posted best record by a firstyear coach at Georgia since 1920 when Herman Stegeman went 8-0-1, Richt's team went 8-4
- Came to UGA from Florida State (1990-2000), including serving as Offensive Coordinator from 1994-2000.

Head Coach Mark Richt came to Georgia with the goal of taking the lid off a program that had not won an SEC title in 20 years. After 14 seasons between the hedges, he's demonstrated what that means by winning two SEC Championships (2002, '05), five SEC Eastern Division titles and tied for another, and his 136-48 record is fifth best in the country in winning percentage among active coaches (.739). And his emphasis on graduation has come to fruition as 292 Bulldog players have earned their degrees during his tenure.

Richt was named SEC Coach of the Year in both 2002 and 2005. His record against non-conference teams is 56-11 and his teams are 46-15 when playing in an opponent's home stadium.

Richt is also one of only seven coaches in history to win two SEC championships (2002, 2005) in his first five years, and one of only seven head coaches in SEC history to record four straight 10-win seasons (2002-05). The respect

he has nationally was demonstrated in 2010 when Richt was named to the American Football Coaches Association Board of Trustees. He is also the 2013 recipient of the Stallings Award, given for commitment to humanitarian and community service efforts.

The excitement produced by Richt's teams on the field has been matched by many other aspects surrounding the program. Richt has generated an atmosphere of excitement and unity among the Georgia people. Georgia supporters and fans became impressed with his sincerity, openness, family values, and the casual and genuine way

he carried himself. They liked his ideas on building a football program, his commitment to discipline, and the importance he placed on standards of excellence on and off the field.

And they liked the way he refused to set limitations on what would be a satisfactory season. "I like to set our goals high," he said. "I never want to put a ceiling on what we can accomplish."

Richt also had a reputation for developing quarterbacks at FSU and that has continued at UGA. David Greene was named SEC Freshman of the Year in 2001 and in '02, Greene led the SEC in passing efficiency and was the consensus choice for All-SEC first team. By the end of his career, Greene had become the SEC's all-time leading passer (11,528 yards) and set the NCAA Division 1-A record for career victories by a starting QB

with 42. D.J. Shockley followed Greene in 2005 and led the SEC in passing efficiency. Matthew Stafford came next (2006-08) and set the Georgia record for season total offense in 2008 (3,499 yards) and finished third in career passing yardage (7,731).

In 2010, Aaron Murray finished second nationally in passing efficiency among freshman quarterbacks and in 2012 set the school record for most TD passes in a single season with 36. In 2013, Murray set four SEC career records: Passing yards (13,166), Total Offense (13,562), TD passes (121), and completions (921). He is the only QB in SEC history to throw for more than 3,000 yards four consecutive years.

The NFL is also looking Georgia's way on a regular basis. Seventy-seven of Richt's players have been chosen in the NFL draft over the last 14 years including eight chosen in 2002 and 2013 --the most Georgia players ever selected in a single year.

Mark Richt Year by Year

2014: Nationally ranked in the top 15 for much of the year, the Bulldogs made their 18th consecutive appearance in a bowl game including all 14 seasons under Richt. Georgia led the SEC and ranked among the top 10 nationally in scoring at 41.3 points a game and finished third nationally in turnover margin at +16. The 'Dogs finished #9 in both polls.

2013: Besieged by injuries to numerous starters, the 'Dogs still managed to defeat two Top 10 teams (South Carolina and LSU) along with rivals Tennessee, Florida (for the third straight season), and Georgia Tech (for the 12th time in 13 years). Georgia also earned its 17th consecutive bowl invitation.
2012: In racing to the SEC Eastern Division title, Richt's teams defeated rivals Tennessee, Florida, Auburn, and Georgia Tech all in the same season for the second straight year. In the 32-28 loss to #2 Alabama in the SEC title game, the third-ranked 'Dogs came within a few yards and a few seconds of earning a trip to the BCS national title game. UGA defeated Nebraska, 45-31, in the Capital One Bowl. 2011: Georgia won ten or more games for the







and Georgia Tech to finish 11-2. The 'Dogs defeated 10th ranked Hawai'i in The Allstate Sugar Bowl and finished No. 2 in the final AP poll and No. 3 in the coaches poll.

2006: After starting out 5-0, his 2006 team struggled through the middle of the schedule, but rebounded to defeat three top 20 teams in a row: #5 Auburn, #16 Georgia Tech, and #14 Virginia Tech in the Chick-fil-A Bowl. He was chosen to coach the 2007 Hula Bowl game in Hawaii.

2005: Picked to finish third in the SEC East, his 2005 team exceeded all expectations with a 10-2 regular season finish and SEC championship defeating third-ranked LSU in the title game. He was elected 2005 SEC Coach of the Year by the

SEC Coaches.

2004: His 2004 team finished 10-2, won a third straight bowl game, and finished in the nation's top six in the final national rankings for the third consecutive season. Along the way in '04, the 'Dogs defeated defending national champion LSU, Georgia Tech for the fourth straight time and upended Florida for the first time since 1997. DE David Pollack became the most decorated defensive player in Georgia history with a third straight first-tean All-America selection and was recipient of the Lombardi, Bednarik, Lott, and Hendricks Trophies.

2003: Richt led the 'Dogs to the SEC title game for the second time in a row in '03, defeated Purdue in the Capital One Bowl, and had the 'Dogs in the top ten again with a final USA Today/ESPN Coaches ranking of 6th and a final AP ranking of 7th. Richt's team ranked 2nd nationally in Scoring Defense (14.5 ppg), 4th in Total Defense (276.86 ypg),

6th in Passing Defense (174.5 ypg), and 14th nationally in Turnover Margin (+.79). 2002: The Bulldogs went 13-1, won its first SEC title in 20 years, defeated Florida State in the Nokia Sugar Bowl, and finished the season with a No. 3 national ranking. Georgia's championship run was a complete team effort, with the Dogs winning five games by a touchdown or less. Among Richt's team were three first-team All-Americans and eight first-team All-SEC performers. Richt himself was a consensus choice as SEC Coach of the Year and was a finalist for the Bear Bryant National Coach of the Year Award. In addition, the '02 Bulldogs led the SEC in both scoring offense (32.2 ppg) and scoring defense (15.1 ppg).

2001: By the time his inaugural season in 2001 came to a close (8-4), he had become the first Georgia coach since H.J. Stegeman in 1920 to win eight games in his inaugural season. He had also handed Tennessee its only regular season defeat (in Knoxville on national television) and beaten arch rival Georgia Tech (for the first time since 1997).

46-15 In An Opponent's Stadium **Including 12-8 Against Ranked Foes**

including		
Year	Opponent	Result
2001	#6 Tennessee	W, 26-24
2001	Vanderbilt	W, 30-14
2001	Ole Miss	W, 35-15
2001	#21 Ga. Tech	W, 31-17
2002	South Carolina	W, 13-7
2002	#22 Alabama	W, 27-25
2002	Kentucky	W, 52-24
2002	#24 Auburn	W, 24-21
2003	Clemson	W, 30-0
2003	#11 LSU	L, 10-17
2003	#13 Tennessee	W, 41-14
2003	Vanderbilt	W, 27-8
2003	Ga. Tech	W, 34-17
2004	South Carolina	W, 20-16
2004	Arkansas	W, 20-14
2004	Kentucky	W, 62-17
2004	#3 Auburn	L, 6-24
2005	Miss. State	W, 23-10
2005	#8 Tennessee	W, 27-14
2005	Vanderbilt	W, 34-17
2005	#20 Ga. Tech	W, 14-7
2006	South Carolina	W, 18-0
2006	Ole Miss	W, 14-9
2006	Kentucky	L, 20-24
2006	#5 Auburn	W, 37-15
2007	#16 Alabama (ot)	W, 26-23
2007	Tennessee	L, 14-35
2007	Vanderbilt	W, 20-17
2007	Ga. Tech	W, 31-17
2008	South Carolina	W, 14-7
2008	Arizona State	W, 27-10
2008	#11 LSU	W, 52-38
2008	Kentucky	W, 42-38
2008	Auburn	W, 17-13
2009	#9 Oklahoma State	L, 10-24
2009	Arkansas	W, 52-41
2009	Tennessee	L, 19-45
2009	Vanderbilt	W, 34-10
2009	#7 Ga. Tech	W, 30-24
2010	#24 South Carolina	L, 6-17
2010	Mississippi State	L, 12-24
2010	Colorado	L, 27-29
2010	Kentucky	W, 44-31
2010	#2 Auburn	L, 49-31
2011	Ole Miss	W, 27-13
2011	Tennessee	W, 20-12
2011	Vanderbilt	W, 33-28
2011	#25 Georgia Tech	W, 31-17
2012	Missouri	W, 41-20
2012	#6 South Carolina	L, 7-35
2012	Kentucky	W, 29-24
2012	Auburn	W, 38-0
2013	#8 Clemson	L, 35-38
2013	Tennessee (ot)	W, 34-31
2013	Vanderbilt	L, 27-31
2013	#7 Auburn	L, 38-43
2013	Georgia Tech (ot)	W, 41-34
2014	#24 South Carolina	L, 35-38
2014	#23 Missouri	W, 34-0
2014	Kentucky	W, 63-31
2014	Arkansas	W, 45-32

The Mark Richt Record

.615

.714

.857

.615

L т Pct.

3

4 0

5 0

7 0 .462

4 0

2 0

13 1 0 .929

11 3 0 .786

10 2 0 .833

10

11 2 0 .846

10 3 0 769

10

12

10 3 0 .769

136 48 0 .739

0

0 .769

0

*Includes 2-3 in SEC Championship games

Year

2001

2002

2003

2004

2005

2006

2007

2008

2009

2010

2011

2012

2013

2014

Total

SEC Reg. Season

5-3 (T3rd/East)

6-2 (T1st/East)

6-2 (2nd/East)

6-2 (1st/Champs)

4-4 (T3rd/East)

6-2 (T1st/East)

6-2 (2nd/East)

3-5 (3rd/East)

7-1 (1st/East)

7-1 (T1st/East)

5-3 (3rd/East)

6-2 (2nd/East)

*80-36 (.690)

4-4 (T2nd/East)

7-1 (1st/Champs)

seventh time in Richt's 11 years. The 'Dogs defeated rivals Tennessee, Florida, Auburn, and Georgia Tech all in the same season for the first time since 1981.

2010: With the loss of several key players during the season, the Dogs had the first losing season in the Richt era but still managed victories over rivals Tennessee and Georgia Tech.

2009: Georgia upset #7 Georgia Tech in the regular season finale and then won its fourth straight bowl game to complete the season at 8-5.

2008: Georgia finished with a 10-3 mark and number ten final national ranking—the sixth time in seven years the Bulldogs won ten or more games and also finished among the nation's top ten teams in the final national polls.

2007: One of the youngest teams in the country, was 4-2 after six games but won the last seven in a row including victories over rivals Florida, Auburn,

Mark Richt Quick Facts

Personal:

Boca Raton, Fla. Hometown: University of Miami, '82 College:

Birthdate: Feb. 18, 1960 **Birthplace** Omaha, Nebraska

Wife: Katharyn Francis Children: Jon, 3/11/90; David, 12/1/94

Zach 5/15/96, Anya 2/13/97

Coaching Positions:

Years as college coach: 30th

Florida State - Graduate Assistant (1985-86);

Volunteer Assistant (1987-88)

East Carolina- Offensive Coordinator (1989)

Offensive Coord. (1994-2000)

Georgia - Head Coach (2001-current)

Florida State - Quarterbacks (1990-2000);

facebook.com/georgiabulldogs



The Road To Athens

Richt's career as a Bulldog began as a Christmas present that actually came the day after most gifts had been opened. On Dec. 26, 2000, he was named head coach at the University of Georgia after serving on the staff at Florida State for 15 years—the last seven as offensive coordinator.

Richt, a 1982 graduate of the University of Miami, coached the quarterbacks for 14 seasons at FSU. As offensive coordinator, he developed offenses that were among the most prolific in college football history while becoming one of country's most respected coaches.

Under Richt's direction, the FSU offense had been a national leader. In his seven years as offensive coordinator, the Seminoles finished in the nation's top five in scoring offense on five occasions, top 12 in total offense five times, and top 12 in passing offense five times. His 2000 offense finished the regular season ranked first nationally in total offense (549.0 ypg), first in passing offense (384.0 ypg), and third in scoring offense (42.4 ppg).

Richt sent six FSU quarterbacks into the NFL between 1987 and 2000. In addition to Weinke (Carolina Panthers), Washington Redskin Casey Weldon was the runner-up for the Heisman Trophy

Winningest Active Division I-A Coaches

By Winning % In FBS Games, Minimum 100

Coach, Current School	Yrs	\mathbf{W}	L	T Pct.	Bowls
 Urban Meyer, OSU 	13	142	26	0 .845	9-2
2. Bob Stoops, OU	16	168	44	0 .792	8-8
Nick Saban, UA	19	177	59	1 .749	8-8
4. Gary Patterson, TCU	14	132	45	0 .746	8-5
5. MARK RICHT, UGA	14	136	48	0 .739	9-5

in 1991. His teammate at FSU, Brad Johnson (now Richt's brother-in-law), was a Pro Bowl selection for Washington in 2000 and led the Tampa Bay Bucs to the Super Bowl title in 2003. Other Richt pro proteges include Danny Kanell (New York Giants), Danny McManus (Kansas City Chiefs) and Peter Tom Willis (Chicago Bears).

A native of Omaha, Nebraska, Richt played QB for the Miami Hurricanes under Howard Schnellenberger. He spent most of his career at Miami as a backup to former Buffalo Bills star Jim Kelly. In one of Richt's years at Miami, his QB teammates included Kelly, Vinny Testaverde, Bernie Kosar,

23 Victories When Tied Or Trailing Late

Year	Opponent	Start of 4th Qtr.	Final				
2001	@#6 Tennessee	17-17	26-24				
2001	Kentucky	29-29	43-29				
2002	Clemson	28-21	31-28				
2002	@ #22 Alabama	25-24	27-25				
2002	@ #24 Auburn	21-17	24-21				
2003	UAB	13-13	16-13				
2004	vs. ^Purdue	27-27 (end of 4th)	34-27 OT				
2004	@ S. Carolina	16-13	20-16				
2005	@ #20 Ga. Tech	7-7	14-7				
2006	Colorado	13-0	14-13				
2006	#16 Ga. Tech	12-7 (8:50 4th)	15-12				
2006	#14 *Va. Tech	21-13	31-24				
2007	@ #16 Alabama	20-20 (end of 4th)	26-23 OT				
2007	@ Vanderbilt	17-14	20-17				
2008	@ Kentucky	38-35 (12:09 4th)	42-38				
2008	@ Auburn	13-10 (11:05 4th)	17-13				
2009	Arizona State	17-14	20-17				
2009	#25 Auburn	24-24 (14:11 4th)	31-24				
2011	vs. Florida	20-17	24-20				
2012	vs. #23 ^Nebraska	31-31	45-31				
2013	vs. #6 LSU	34-27	44-41				
2013	@ Tennessee	17-17	34-31 OT				
2013	@ Ga. Tech	17-20	41-34 2OT				
^Capital One Bowl, Orlando, Fla.; *The largest comeback under							

Richt was 18 points against Va. Tech in the 2006 Chick-fil-A Bowl. Georgia trailed 21-3 at the half.



Katharyn and Mark Richt

and quarterbacks coach Earl Morral.

Richt is married to the former Katharyn Francis of Tallahassee. The couple have four children -Jonathan (3/11/90), a former quarterback at Mars Hill College, David (12/1/94), Zach (5/15/96), and Anya (2/13/97). Jon was married to the former Anna Cearley, in May 2010. They have a daughter, Jadyn Elise, born July 9, 2014.

Special Teams Under Richt

Georgia has blocked 21 Punts, 16 Field Goals and 6 PATs since 2001 and converted them in to 144 points.

2014 (3): 1 FG, 2 PATs = 7 points 2013 (2): 2 FGs = 7 points

2012 (5): 2 Punts, 1 PAT, 2 FGs = 16 points

2011 (3): 2 Punts, 1 PAT = 7 points

2010 (1): 1 Punt = 7 points. 2009 (5): 2 Punt, 1 PAT, 2 FG = 12 points.

2008 (2): 2 Punts = 7 points.

2007 (1): 1 Punt = 7 points.

2006 (2): 1 Punt, 1 FG = 7 points.

2005 (2): 2 Punts = 14 points.

2004 (2): 2 Punts = 7 points.

2003 (7): 4 FGs, 2 Punts, 1 PAT = 17 points.

2002 (9): 5 Punts, 4 FGs = 40 points.

(Set school record)

2001 (2): 1 Punt, 1 PAT = 3 points.

The Bulldogs have 21 Special Teams TDs plus four safeties in the last 14 seasons.

There is one current Bulldog who has scored two career Special Teams TDs:

Isaiah McKenzie: 52-yd. punt return vs. Troy; 59-yd. punt return vs. Ky.; 90-yard KO return vs. Ky.

Richt in Rare Company

Mark Richt is one of only five men in NCAA Division IA history to record 115 or more wins in his first 13 seasons as a head coach.

Coach (1st 13 Seasons) School, Record 1st 13 Seasons Bob Stoops (1999-2011)Oklahoma, 139-34 Tom Osborne (1973-85)......Nebraska, 127-30-2 Gary Patterson (*2001-2013)......TCU, 120-44 Mark Richt (2001-2013)Georgia, 126-45 Barry Switzer (1973-85)Oklahoma, 126-24-4 * - debuted as head coach in 2000 Mobile Ala-

bama Bowl loss

Building a Family

Richt married Katharyn in 1987. They have four children. Two came along the usual way — Jon and David. But two came in a very special way.

"We were in Sunday School class one day talking about the needs of society," said Richt. "We explored questions like 'who's in charge of taking care of the poor and the elderly.' We felt like the church should do its share."

Also, Katharyn's brother and sister-in-law had previously adopted children from the Ukraine.

Months later, Katharyn was in the Ukraine, a former republic of the Soviet Union, arranging the adoption of two children, classmates in the same orphanage. She spent 31 days there while Mark spent about eight days. When they returned in July, 1999, they had Zach and Anya, in tow.

"They have been a special blessing to all our family," said Katharyn.

✓ 2015 GEORGIA

2015

GEORGIA BULLDOGS

AP AII-SEC

LSU......97

GEORGIA88

Alabama 86

Total



In the Richt Era (2001-14)

Coaches All-SEC 1st Team

Alabama 58

GEORGIA45

1 1011da	
	69
Auburn	66
	63
	44
	44
South Carolina .	40
Miss. State	38
Vanderbilt	29
*Texas A&M	13
*Missouri	12
	1st Team
Alabama	49
CEODCIA	49
	44
	44
	34
	26
	24
	22
	21
	17
Vanderbilt	10
* Iexas A&M	8
*Missouri	7
Coaches All-	SEC Total
	102
LSU	98
	91
	89
	65
Tennessee	63
Arkansas	62
	44
South Carolina .	42
Vanderbilt	36
Ole Miss	35
Mr. Co.	
Miss. State	33
*Missouri	12
*Missouri	

1011da TT	
Auburn 37	
Arkansas30	
Tennessee	
Ole Miss 20	
South Carolina20	
Kentucky 18	
Miss. State11	
Vanderbilt11	
*Texas A&M9	
*Missouri5	
Freshman All-SEC Totals	
Arkansas40	
GEORGIA37	
Alabama 37	
Florida36	
Геnnessee	
Vanderbilt31	
LSU30	
Miss. State	
South Carolina28	
Auburn25	
Ole Miss23	
Kentucky	
*Texas A&M8	
Missouri2	
Wilssouli	
1st Team All-Amer. Totals	
Alabama 30	
LSU22	
Florida20	
GEORGIA16	
Auburn 13	
Fennessee	
Arkansas8	
*Texas A&M8	
South Carolina7	
Ole Miss6	
Kentucky2	
Miss. State	
*Missouri2	
Vanderbilt 1	
AP, FWAA, TSN, Walter Camp, AFCA)	

LSU	
GEORGIA	79
Florida	7 6
Alabama	73
Tennessee	
South Carolina	
Auburn	
Arkansas	
Miss. State	
Ole Miss	
Kentucky	
Vanderbilt	1
*Missouri	1
*Texas A&M	
NFL 1st Round Alabama	Totals
Alabama	101413
Florida	11 11
LSU	
GEORGIA	
Tennessee	
Auburn	
Arkansas	
South Carolina	
Ole Miss	
*Texas A&M	
Vanderbilt	
Miss. State	
Kentucky	
*Missouri	
National Assessa M	I
National Awards W	/OH 1/
LSU	
Florida Auburn	
GEORGIA	
Kentucky	4
Ole Miss	4
Arkansas	
*Texas A&M	
Miss. State	
Tennessee	
S. Carolina	
Vanderbilt	
*joined the SEC before the 2012	season

NFL Draftees Totals

Only Coaches To Win Two SEC Titles in First Five Years

Frank Thomas, Alabama (1933, '34) Bernie Moore, LSU (1935, '36) Vince Dooley, Georgia (1966, '68) Steve Spurrier, Florida (1991, '93) Nick Saban, LSU (2001, '03) MARK RICHT, GEORGIA (2002, '05) Urban Meyer, Florida (2006, '08)

Only SEC Coaches To Record Four Straight 10-Win Seasons

Paul "Bear" Bryant, Alabama (1971-74, 1977-80) Vince Dooley, Georgia (1980-83) Phillip Fulmer, Tennessee (1995-98) Les Miles, LSU (2010-13) MARK RICHT, GEORGIA (2002-05) Nick Saban, Alabama (2008-14) Steve Spurrier, Florida (1993-98)

Inside the Numbers Under Richt

Record (*SEC)	136-48 (80-37)
Home/Away/Neutral	74-15/46-15/16-18
Versus Ranked Teams (H/A/N)	. 14-12/13-9/12-13
Versus Top 10 Teams (H/A/N)	4-2/4-6/4-8
Day/Night	96-34/40-14
After Bye Week	16-6
SEC East/*West/Non-Conf	48-24/32-13/56-11
Conference Record (H/A/*N)	. 36-13/37-12/7-12
Score First/Opp. Scores First	101-20/33-30
Leading/Trailing/Tied at Half	108-11/21-32/7-5
Leading/Tr./Tied after 3rd Q	
Scoring < 18 Pts. / 18 + Pts	11-23/125-25
Allowing less than 20 Pts	89-9
Allowing 20+/30+ Pts	30-13/17-27
Rushing for less than 100 yards	15-18
Rushing for over 100 yards	122-29
Rushing for 200+ yards	42-4
Passing for 300+ yards	31-9
Totaling less than 300 yards	20-17
400+ yards of Total Offense	79-15
Allowing less than 100 yds. rushing	; 70-5
Allowing less than 300 yds. Total O	ff. 71-8
Allowing 400+ yds. total offense	20-17
Having 100-yard rusher	68-10
Opp. have 100-yard rusher	24-23
No turnovers / takeaways	35-2/12-15
Overtime Games	4-3
In August/September	4-1/42-11
In October	38-15
In November	40-13
In December	6-5
In January	6-3
* - includes SEC Championship Game	
2002 win over #22 Arkansas; 2003 los	
win over #3 LSU; 2011 loss to #1 LSU	; 2012 loss to #2
Alabama	







Birthdate: May 15, 1986

Birthplace: Atlanta, Ga.

Orlando and Tyson

High School: Tucker

College: Georgia '07

Family: Wife Jessica. Children

Thomas Brown

Running Backs

Thomas Brown, a former Georgia tailback who coached Heisman Trophy runnerup Melvin Gordon at Wisconsin in 2014, was named the new running backs coach at UGA on February 16, 2015.

At Wisconsin in 2014, Gordon posted the second-best season ever by a running back with 2,587 rushing yards and 32 total touchdowns. He and sophomore Corey Clement combined to run for 3,536 yards to break the single-season Football Bowl Subdivision record for rushing yards by teammates that had been set the year before by Gordon and James White (3,053 yards).

The Badgers posted the two most prolific rushing performances in the country in 2014 with a school-record 644 rushing yards vs. Bowling Green and 581 vs. Nebraska, and their average of 6.91 yards per rushing attempt ranks as the fourth-best mark in FBS history.

Prior to joining the Wisconsin staff, Brown served as the running backs coach at Marshall in 2013 and at UT Chattanooga in 2012. He spent the 2011 season as an assistant strength and conditioning coach at UGA.



Coaching Experience: 2011, Georgia (asst. strength and conditioning); 2012, UT Chattanooga (running backs) 2013, Marshall (running backs)

2013, **Marshall** (running backs) 2014, **Wisconsin** (running backs)

2015, Georgia (running backs)

Playing Experience: Georgia – (2004-07) Rushed for 2,646 career yards and scored 25 TD's... elected permanent offensive captain in 2007.

Tucker H.S.: Atlanta Journal-Constitution Super 11 in Georgia....rushed for 1,632 yards as a junior and despite injury-shortened season, added 941 yards and 17 TD's as a senior.

"Coach Brown is a great guy and coach. He has pushed us to do our best and we try to live up to his expectations. We look up to him because he played the position here and he has been through everything he asks of us."

- TB Keith Marshall

At Marshall, he helped direct Conference USA's second-ranked rushing offense which averaged 205.9 rushing yards per game (ranked 24th nationally). The Herd won the C-USA East Division title with a 7-1 record and defeated Maryland, 31-20, in the Military Bowl. Brown guided RB Essray Taliaferro to a 1,000-yard season that saw him average 5.2 yards per carry and score 10 touchdowns while amassing 1,140 rushing yards. Marshall was one of just seven FBS teams to boast three running backs that rushed for at least 500 yards in 2013 -- along with Wisconsin -- and was the lone program outside the Power Five conferences to accomplish

A native of Tucker, Ga., Brown starred at Tucker High School before enrolling at Georgia and helping the Bulldogs to the 2005 Southeastern Conference championship. He finished his career as the fifth-leading rushing in Georgia history with 2,646 career yards and led the Bulldogs in rushing in 2004 and 2005. For his career, Brown averaged 5.0 yards per carry and scored 25 touchdowns. He was elected by his teammates as the permanent offensive team captain in 2007.

the feat.

He was selected in the sixth round of the 2008 NFL Draft by the Atlanta Falcons and spent the 2009 season with the Cleveland Browns before retiring to pursue coaching opportunities.

Brown earned his bachelor's degree in speech communications from UGA. He and his wife, Jessica, have two children, Orlando and Tyson.







Mike Ekeler

Inside Linebackers / Defensive Special Teams Coordinator



Birthdate: Oct. 4, 1971 Birthplace: David City, Neb. Family: Wife Barbie and four children, J.J., Cameryn, Abigail, and Bella.

High School: Blair (Neb.) College: Kansas State '95

Coaching Experience: 1999-2001, Angela Skutt HS, Neb. (Assistant Coach) 2002, Manhattan (Kan.) HS (Assistant Coach) 2003-04, Oklahoma (Defensive Graduate Assistant) 2005-07, LSU (Defensive Graduate Assistant/Intern) 2008-10, Nebraska (Linebackers)

2001-12. Indiana (Co-Defensive Coord/Linebackers) 2013, Southern Cal (Linebackers)

2014-15, Georgia (Inside LBs / Defensive Spec. Teams Coord.)

Playing Experience: **Kansas State** – (1991-94), linebacker, named team captain. Blair HS (1988-90), linebacker/ wide receiver; state championship junior year.

"What makes Coach Ekeler a good coach is that he's always hard on you. He's always going to make sure you're using the right technique. He just makes sure everyone is doing the right thing."

- LB Tim Kimbrough

Mike Ekeler, linebackers coach at Southern Cal in 2013, was named Inside Linebackers Coach at Georgia on Feb. 6, 2014. He also coordinates the defensive special teams. In his first year, he was part of a

staff that led the 'Dogs to improvement in several categories from the year before including points per game (29.0 to 20.7), total defense (375.5 to 337.2 yards per game), passing yards allowed (227.4 to 170.4, second best in the SEC), average yards per catch (13.4 to 10.9), and was second in the SEC in passing efficiency defense (105.8). In 2015 he coached two NFL draft choices: Ramik Wilson (4th round, Chiefs) and Amarlo Herrera (6th round, Colts).

Ekeler had previously served as linebackers coach and co-defensive coordinator at Indiana (2011-12). A native of David City, Nebraska, he had served as linebackers coach at Nebraska for three seasons (2008-10) under head coach Bo Pelini. During his three years in Lincoln, the Cornhuskers won or shared the Big 12 Conference North Division title all three seasons.



As Nebraska's linebackers coach, he was involved with some of the nation's most successful defenses. In 2010, Nebraska was third nationally in pass efficiency defense, fifth in pass defense, ninth in scoring defense and 11th in total defense. In 2009, the Cornhuskers led the country in scoring defense and pass efficiency defense, were seventh in total defense and ninth in rushing defense. He coached NFL draft picks Lavonte David, a two-time All-American, Phillip Dillard and Cody Glenn.

Ekeler had worked as a graduate assistant at LSU (2005-07) and also at Oklahoma (2003-04). Oklahoma played for the BCS title in both of Ekeler's seasons at Oklahoma posting a two-year record of 24-3. While at LSU, the Tigers led the SEC in six defensive categories and ranked nationally in four in 2006. The 2007 LSU team finished 12-2 and won the BCS National Championship marking the third time in five years that Ekeler had been part of a team playing for the BCS title.

Ekeler graduated from Blair High School in Blair, Neb., where he played both wide receiver and

linebacker winning the state championship his junior year. He played linebacker for Bill Snyder at Kansas State from 1991-94 and was named team captain in 1994. He was the only player appointed captain by Snyder during the coach's initial 17-year head coaching career at Kansas State.

Ekeler earned his Bachelor's degree in social sciences from Kansas State in 1995. He and his wife, Barbie, have a son, J.J., 13, and daughters Cameryn, 12, Abigail, 10, and Bella, 6.







GEORGIA





Birthdate: June 21, 1968 Birthplace: Beckley, W.Va. Family: Wife Cheryl; children Allison Catherine, Caleb Jackson and Abigail Christine High School: Woodrow

Wilson

College: Guilford '90

Coaching Experience: 1991-94, Northwest Guilford **HS**, Greensboro, N.C. 1995, Florida State (videographer) 1996-97, Florida State (Grad. Asst.) 1998-2007, Florida State (Tight Ends, Recruiting Coor-

2008-13, Georgia (Tight Ends) 2014-15, Georgia (Tight Ends, Off. Special Teams Coordinator)

Playing Experience: **Guilford** (1986-89) – Quarterback, wide receiver...won Golden Helmet Award as the ideal Guilford player and chosen team captain as a senior... Deans List all four years.

Woodrow Wilson High School: Quarterback.

"Coach Lilly has always figured out a way to push every one of the players in the tight end room. He always knows what to say."

-- TE Jay Rome

John Lilly

Tight Ends / Offensive Special Teams Coordinator

John Lilly was named tight ends coach at UGA on Jan. 24, 2008, after serving as tight ends coach and recruiting coordinator at Florida State University from 1998-2007. He added the duty of Offensive Special Teams Coordinator in 2014. Lilly, a native of Beckley, West Virginia, is a 1990 graduate of Guilford College (N.C.).

During his seven seasons at UGA the Bulldogs have won 64 games, including four bowl victories and two SEC East titles. He's been part of an offensive staff that led Georgia to the 2014 SEC scoring offense title (41.3 ppg) and three straight record-setting seasons: Total Yards in a Season (6,547 in 2012, 6,294 in 2013, 5,964 in 2014); Average Yards / Game (467.64 in '12, 484.2 in '13, 458.8 in '14); and Most TDs in a Season (72 in 2012, 58 in '13, 70 in '14).

Lilly called the plays for Georgia during the team's 37-14 win over Louisville in the 2014 Belk Bowl. Under his direction, the Bulldogs tallied 492 total yards of offense,

kicker Marshall Morgan.



including over 300 yards rushing, on a Cardinal defense that was ranked 10th nationally (308.5 yds/game). At UGA, he's coached several star TE's including Arthur Lynch (2009-13), a first-team All-SEC performer and fifth-round draft pick of the Miami Dolphins; 2011 AFCA All-American, Mackey Award finalist, and fourth-round draft choice of the Cincinnati Bengals Orson Charles; and Aron White, named the Most Outstanding Offensive Player in the 2009 Advocare V100 Independence Bowl. Lilly has also headed up the Bulldogs' punt team since his arrival in Athens and in 2009 the unit, led by Consensus All-American and Ray Guy Award winning Punter Drew Butler, was first in the nation in Net Punting with an average of 41.95 yards per punt. In 2010 Georgia finished fourth nationally in Net Punting with a 40.6 yard average. He also works with the Bulldog kickers including current Vikings kicker Blair Walsh and UGA All-SEC first team

Lilly's tight ends at FSU were a productive part of the Seminole offense. In 2006, his charges recorded 38 catches, the most receptions as a group since 1990 and second-most receptions in FSU history by the tight end position. In 2006, he coached Brandon Warren, the first tight end in school history to receive freshman All-America honors and only the third tight end ever at FSU to receive All-America recognition. In 2005

> and '06 his tight ends registered back-to-back seasons with 30 or more catches for the first time since 1990-91.

Under Lilly's direction, four of FSU's recruiting classes between 2002 and 2007 were ranked in the top four in the nation. Prior to being named recruiting coordinator and tight ends coach, Lilly served as a graduate assistant (1996-97) and videographer (1995) at FSU. He was an assistant coach at Northwest Guilford High School in Greensboro, N.C., from 1991-94.

Lilly played quarterback, wide receiver and special teams for Guilford and was named recipient of the Golden Helmet Award as the ideal Guilford College player as a senior. He was a Dean's List student all four years at Guilford and was chosen team captain as a senior.

Lilly is married to the former Cheryl Brown of Tallahassee, Fla. They have one daughter, Allison Catherine, 6; one son, Caleb Jackson, 4; and Abigail Christine, born April 2, 2015.









Birthdate: Dec. 28, 1983 Birthplace: Chicago, Ill. **Family**: Wife Amber; children Bryan and Brooke **High School**: Mays

Coaching Experience 2007-08, Georgia (Grad. Asst., offense)

2009-14, Georgia (Running Backs)

College: Georgia '05

2015-, Georgia (Asst. Head Coach / Wide Receivers / Passing Game Coord.)

Playing Experience: **Georgia** (2002-05), Wide receiver ...member of senior class that won 44 games at UGA, 2 SEC titles, 3 SEC Eastern Division titles, played in four bowl games...caught 56 career passes for 830 yards and six TD's.

Mays H.S.

PrepStar All-American, Superprep All-Dixie Team...as a senior, rushed for 424 yards and four TD's on 62 carries...also caught 37 passes for 736 yards... played in Georgia-Florida All-Star game.

"B-mac is hard, but he is fair. He holds everybody accountable and there is no nonsense. He demands greatness and hard work every single day. There is never a day off with him."

-- SE Justin Scott-Wesley

Bryan McClendon

Assistant Head Coach Passing Game Coordinator / Wide Receivers

A former wide receiver for the Bulldogs, Bryan McClendon was named wide receivers coach, Assistant Head Coach and Passing Game Coordinator in 2015 after serving from 2009-2014 as running backs coach. He also served as Recruiting Coordinator in 2014-15.

Since joining the full time staff, Georgia teams have won 54 games and two SEC Eastern Division titles. He's been part of an offensive staff that led Georgia to the 2014 SEC scoring offense title (41.3 ppg) and three consecutive recordsetting seasons: Total Yards in a Season (6,547 in 2012, 6,294 in 2013, 5,964 in 2014); Average Yards Per Game (467.64 in '12, 484.2 in '13, 458.8 in '14); and Most TD's in a Season (72 in 2012, 58 in '13, 70 in '14).

He has coached some of the country's best tailbacks including Todd Gurley (2015 1st round draft choice of the St. Loukis Rams). 2015 Freshman All-American Nick Chubb, and 2011 SEC Freshman of the Year Isaiah Crowell.

He was a four-year letterman with the Bulldogs (2002-05) and his senior class won 44 games--most by any class in Georgia history. During his tenure, the Bulldogs won three Southeastern





Conference Eastern Division titles (2002, '03, '05), two SEC championships (2002, '05), and played in four bowl games (2003 Nokia Sugar, '04 Capital One, '05 Outback, '06 Nokia Sugar), winning three of them.

McClendon's career blossomed in 2005, when the Bulldogs won the SEC championship. The Atlanta, Ga., native caught 35 passes, six going for touchdowns. He caught the game-winning TD pass in the closing minutes against Georgia Tech, and then blocked a punt in the SEC Championship game, which led to the Bulldogs' third TD in the 34-14 victory over LSU.

Following his Georgia career, McClendon signed a free agent contract with the NFL's Chicago Bears.

He graduated in December, 2005, with a degree in Recreation and Leisure Studies. He is the son of former Georgia tailback Willie McClendon, 1978 SEC Player of the Year and running back for the Chicago Bears.

He is married to the former Amber Arnold of Atlanta, Ga. They have two children, Bryan, 8; and Brooke, 3.











Birthdate: May 28, 1974 Birthplace: Fort Payne, Ala. Family: Wife Casey; sons Jayse, 19, and Ridge, born June 1, 2015 High School: Plainview (Ala.) College: West Alabama '99

Coaching Experience:

1998, **Plainview HS** (Defensive Backs, Defensive Coordinator) 1999, **Univ. of West Alabama** (Defensive Backs)

2000, **Plainview HS** (Defensive Backs, Defensive Coordinator) 2001-03, **Fort Payne HS** (Assistant Coach)

2004-06, **Hoover (Ala.) HS** (Defensive Backs, Defensive Coordinator ('05-06)

2007-09, **Alabama** (Director of Player Development)

2010-12, **Alabama** (Defensive Backs)

2013, **Florida State** (Defensive Coordinator/Defensive Backs) 2014-15, **Georgia** (Defensive Coordinator/Defensive Backs).

Playing Experience: Middle Tennessee State (1993-

94) – Two-year starter at safety and cornerback...**Alabama** (1995-96) – Defensive back, 1996 SEC Western Division Champions... **Plainview (Ala.) H.S.** (1989-92), Two-time All-State defensive back

"He's a great coach. He coaches everyone up and teaches us to focus on the little things. He lets us know what our weaknesses are and teaches us how to work on those and turn them into strengths."

- SAF Quincy Mauger

Jeremy Pruitt

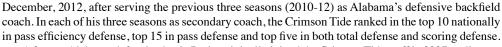
Defensive Coordinator / Secondary

Jeremy Pruitt, defensive coordinator at national champion Florida State in 2013, was named Defensive Coordinator at Georgia on January 14, 2014. He was greeted with the challenge of reconstructing the entire defensive staff, the first time the Georgia program had undergone such a change since 1964.

In his first year leading the defense, the Bull-dogs improved in several categories from the year before including points per game (29.0 to 20.7), total defense (375.5 to 337.2 yards per game), passing yards allowed (227.4 to 170.4, second best in the SEC), average yards per catch (13.4 to 10.9), and was second in the SEC in passing efficiency defense (105.8).

As defensive coordinator/defensive backs coach at FSU, Pruitt was part of a coaching staff that led the Seminoles to an undefeated season and 2013 BCS National Championship. The FSU defense ended the season ranked first nationally in scoring defense (12.1 ppg), second in team passing efficiency defense (93.77), third in total defense (281.4 ypg), and 18th in rushing defense (124.8 ypg). He was a finalist that year for the Broyles Award which goes annually to the nation's top assistant coach.

Pruitt was named FSU defensive coordinator in



A former Alabama defensive back, Pruitt originally joined the Crimson Tide staff in 2007 as director of player development. He had previously served as an assistant coach at Hoover (Ala.) High (2004-2006), as an assistant under his father, Dale Pruitt, at Fort Payne (Ala.) High and Plainview (Ala.) High, and as defensive backs coach at the University of West Alabama, (1999).

In 2012, Alabama ranked No. 7 nationally in pass defense (173.64 ypg) and No. 7 in pass efficiency defense (103.72) while also leading the nation in total defense (250.00 ypg), rushing defense (76.36 ypg) and scoring defense (10.93 ppg). In 2011, Alabama led the nation in pass defense (111.46 ypg) pass efficiency defense (83.69 ypg), rushing defense, total defense and scoring defense on its way to winning the BCS National Championship.

Pruitt's 2011 secondary at Alabama produced three first team All-Americans and NFL draft picks in Mark Barron (No. 7, Tampa Bay), CB Dre Kirkpatrick (No. 17, Cincinnati), and CB DeQuan Menzie (fiftth round, Kansas City).

In 2012, Pruitt's secondary overcame the loss of three NFL Draft picks to become one of the best in the nation, led by All-America cornerback Dee Milliner, who had 51 tackles and was a finalist for the Jim Thorpe Award and Bronko

Nagurski Trophy.

In 2013 at FSU, Pruitt coached two players who were taken in the first three rounds of the 2014 NFL Draft: safety Terrence Brooks (3rd round) and cornerback Lamarcus Joyner (2nd round), who was also a Jim Thorpe Award finalist.

Pruitt and his wife Casey have two sons: Jayse, 19, and Ridge, who was born June 1, 2015.











Birthdate: April 9, 1966 Birthplace: Atlanta, Ga. Family: Wife Lalitha; son Kumar High School: Fulton HS College: Auburn '93

Coaching Experience: 1994-96, West Alabama (Def. Line)

1997-2001, Troy State (Defensive Line)

2002, Cincinnati (Defensive Line)

2003-07, Arkansas (Defensive Line)

2008, **Ole Miss** (Defensive Line) 2009-10, Auburn (Defensive Line)

2011-13, Tennessee Titans (Defensive Line)

2014, Georgia (DefensiveLine) 2015, Georgia (Defensive Line / Associate Head Coach)

Playing Experience:

Auburn: (1984-88) – 1987, '88 All-American...1988 Lombardi Award and Outland Trophy winner...1988 SEC Player of the Year...inducted into College Football Hall of Fame in 2004 Fulton HS: (1980-84), Twotime All-State, Atlanta Journal-Constitution Defensive Player of the Year.

"We have have a good time, but as soon as we cross those lines on the field it is all about business. He teaches us that everyday we need to treat this like a job because you never know when this opportunity will end."

DE Josh Dawson

Tracy Rocker

Defensive Line / Associate Head Coach

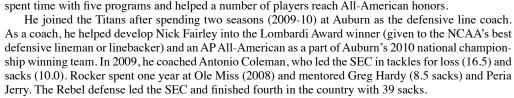
Tracy Rocker, one of the state of Georgia's greatest college football players of all time, was named defensive line coach at the University of Georgia on January 28, 2014, and added the title of Associate Head Coach in 2015.

In his first year, he was part of a staff that led the 'Dogs to improvement in several categories from the year before including points per game (29.0 to 20.7), total defense (375.5 to 337.2 yards per game), passing yards allowed (227.4 to 170.4, second best in the SEC), average yards per catch (13.4 to 10.9), and was second in the SEC in passing efficiency defense

Rocker came to UGA after three years as defensive line coach with the NFL's Tennessee Titans. He is a former Auburn All-America defensive tackle, 1988 Outland Trophy and Lombardi Award winner, and was inducted into the College Football Hall of

Rocker coached three years with the Titans (2011, '12, '13). In 2012, they ranked 10th in the NFL in sacks (39). In his first season with the Titans, DT Karl Klug led all NFL rookie tackles with seven sacks, ranking fourth among all NFL DT's.

An 18-year veteran of college coaching, Rocker



Rocker worked five seasons (2003-07) at Arkansas during which time Jamaal Anderson earned a firstround selection in the 2007 NFL Draft after a 14-sack season. The 2005 Razorback unit ranked second in the SEC in sacks with 29 and was fourth in rushing defense.

Rocker spent one season with Conference USA champion Cincinnati in 2002. He served as DL coach at Troy from 1997-2001 during which time he coached DeMarcus Ware and Osi Umenyiora. He spent



three years at West Alabama from 1994-96 as the defensive line coach and as the defensive coordinator at Auburn (Ala.) High School for one season.

As a player, Rocker was a two-time All American at Auburn and the 1988 Outland (best offensive or defensive lineman) and Lombardi Trophy winner. He was the first SEC player to earn both awards. He was named SEC Player of the Year following his senior season (1988). Rocker was inducted into the Alabama Sports Hall of Fame in 2005.

Rocker was a third-round pick by the Washington Redskins in the 1989 NFL Draft and played two seasons before suffering a knee injury. He concluded his career by playing one year for the Orlando Thunder of the World Football League. As a coach, Rocker spent two summers working with NFL teams (Indianapolis, 2001; Tampa Bay, 2006) as a part of the NFL's Minority Internship Program.

A native of Atlanta, Ga., Rocker and his wife Lalitha have a son, Kumar.





GEORGIA 2015







Birthdate: July 1, 1979 Birthplace: Monroe, La. Family: Wife Amanda and two children, Tripp and Briggs. High School: Neville College: LSU '03

Coaching Experience: 2006, Catholic High of Pointe Coupee, New Roads, La. 2007-2011, Alabama (strength and conditioning assistant and offensive analyst) 2002-13, McNeese State (offensive line)

2014. McNeese State (co-offensive coordinator/offensive line); 2015, **Georgia** (offensive line).

Playing Experience:

LSU – (1999-2002) – Played in 35 games with 25 starts as offensive guard...four-year letterman...won SEC title in 2001) Neville H.S. - Offensive lineman

"Coach Sale brings the best out in his players. I think one of the best qualities he brings to the table is that he really gets the players to play for him. When a coach has that, he can get all the guys to come to work every day with a common goal."

- OT Kolton Houston

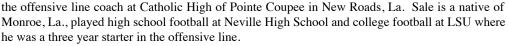
Rob Sale

Offensive Line

Rob Sale was named offensive line coach at the University of Georgia on January 10, 2015, after serving as the co-offensive coordinator and offensive line coach at McNeese State in 2014.

Sale joined the McNeese staff in February, 2012, as offensive line coach and was promoted to co-offensive coordinator in the summer of 2014. Prior to serving on the Mc-Neese staff, he held positions as strength and conditioning assistant coach and offensive analyst from 2007 to 2011 at the University of Alabama. While at Alabama, the Crimson Tide won two national titles in 2009 and 2011.

He had launched his coaching career in 2006 as



In 2014, the McNeese offense averaged 32.4 points per game, 396.5 total yards per game, 221.9 yards per game rushing and 174.6 yards per game passing.

Sale constructed an offensive line in 2013 into one of the best in the league despite having two players switch from the defensive side. Three of the five starting linemen earned All-Southland Conference honors - Arinze Agada (1st team), Quentin Marsh and Nick Gorman (honorable men-



tion). Agada was named the SLC's Offensive Lineman of the Year, earned SLC All-Academic honors, was named a FCS ADA Academic All-Star, earned first team All-Louisiana honors, and was named to four postseason All-America teams (Associated Press, Sports Network, College Sports Madness, Beyond Sports Network).

As a player at LSU, he played in 35 games with 25 starts, including all 13 games in his senior year of 2002 at right offensive guard. As a junior he saw starting action at both center and guard when the Tigers won the SEC title and he played left guard as a sophomore, starting the final five regular season games as well as the Peach Bowl. In high school he was an all-state selection as both a junior and a senior at Neville. Sale earned his degree from LSU in 2003.

He and his wife Amanda have two sons. Tripp and Briggs.





Brian Schottenheimer

Offensive Coordinator / Quarterbacks



Birthdate: Oct. 16, 1973 Birthplace: Denver, Colo. Family: Wife Gemmi and children Sutton and Savannah. High School: Blue Valley

(Stillwell, Kan.) College: Florida '97

Coaching Experience:

1997, St. Louis Rams (assistant) 1998, Kansas City Chiefs (assistant) 1999, Syracuse (wide receivers) 2000, Southern Cal (tight ends 2001, Washington Redskins (quarterbacks) 2002-2005, San Diego Chargers (quarterbacks)

2006-2011, New York Jets (offensive coordinator)

2012-2014, St. Louis Rams (offensive coordinator)

2015, Georgia (offensive coordinator/ quarterbacks)

Playing Experience:

Kansas — (1992), quarterback Florida — (1994-96), quarterback. Played on 1996 national championship team.

Blue Valley HS - (1989-91),quarterback. Led team to Kansas 5A state championship, earning 1st team All-State and Hon. Mention HS All-America honors.

"He's a very high energy kind of guy. He's had a very consistent attitude every day and he's an amazing teacher. I don't know if I've ever seen a quarterback coach be able to teach like he does. He's all about fundamentals and he's a very polished coach."

QB Faton Bauta

Veteran NFL coordinator and quarterbacks coach Brian Schottenheimer was named Offensive Coordinator and Quarterbacks Coach at the University of Georgia on January 7, 2015.

He brings an extensive football pedigree and NFL coaching experience as well as time at the college level.

Prior to joining the Georgia staff, Schottenheimer served as offensive coordinator with the St. Louis Rams from 2012-14 after holding the same position with the New York Jets from 2006-2011. He also held positions as quarterbacks coach with the San Diego Chargers (2002-05) and Washington Redskins (2001). Earlier in his career, he held assistant coaching positions with Southern California (2000, TE's), Syracuse (1999, WR's), Kansas City Chiefs (1998), and in his 1997 coaching debut with the Rams under head coach Dick Vermeil. He coached for his father, Marty, with the Redskins, Chiefs, and Chargers.

During his NFL career, he coached Drew Brees and Phillip Rivers in San Diego, Brett Favre and Mark Sanchez with the Jets, and Sam Bradford with the Rams.

"I'm excited to have Brian join our coaching staff," said UGA head coach Mark Richt in announcing his hire. "His NFL experience

will be a perfect fit for how we like to play offensive football here at Georgia. He'll be excellent in developing our players in both the running and passing games which will benefit them while they are at Georgia and for their future."

A native of Denver, Colorado, he attended Blue Valley High School in Stillwell, Kansas, where he quarterbacked his team to the Kansas Class 5A football championship as a senior in 1991. He earned first team all-state and honorable mention All-America honors throwing for 2,586 yards and 26 touchdowns in his career.

He attended the University of Kansas in 1992 before transferring to the University of Florida where he played for the Gators from 1994-96. He graduated from Florida in 1997 with a degree in exercise and sports science.

He and his wife, Gemmi have a son, Sutton, and a daughter, Savannah.















Birthdate: March 19, 1973
Birthplace: Oneonta, Ala.
Family: Wife Carrie and twin sons, Kaleb and Kyle.
High School: Cleveland HS

College: Alabama '96 Coaching Experience:

1996-97, **Tuscaloosa County** (**Ala.**) **HS** (Assistant Coach) 1998-2000, **Alabama** (Graduate Assistant, defense) 2001-04, **Spain Park** (**Ala.**) **HS** (defensive backs)

2005-09, **Hoover (Ala.) HS** (Assistant Coach, Defensive Coordinator (2007-09)

2010-12, **Alabama** (Director of Player Development)

2013, **South Alabama** (Defensive Coordinator, Defensive Backs) 2014-15, **Georgia** (Outside Linebackers)

Playing Experience:

Alabama (1993-95) – Tight end...won SEC Western Division title twice

Cleveland H.S. (1988-91) – All-State tight end and team captain

"Coach Sherrer is a great coach and a great person. He teaches us more than just football. If you have a B, he wants you to have an A, if you have a C, he wants you to have a B."

- OLB Lorenzo Carter

Kevin Sherrer

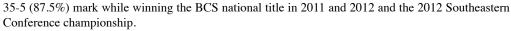
Outside Linebackers / Star Position

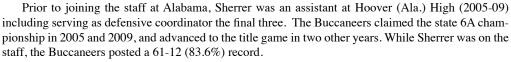
Kevin Sherrer, defensive coordinator at South Alabama in 2013, was named a defensive assistant at Georgia on January 24, 2014.

In his first year, he was part of a staff that led the 'Dogs to improvement in several categories from the year before including points per game (29.0 to 20.7), total defense (375.5 to 337.2 yards per game), passing yards allowed (227.4 to 170.4, second best in the SEC), average yards per catch (13.4 to 10.9), and was second in the SEC in passing efficiency defense (105.8).

Sherrer, who served as Director of Player Development at Alabama for three years prior to joining the South Alabama staff, coached defensive backs for the Jaguars. The 2013 South Alabama defense ranked second in the Sun Belt Conference in total defense (384.3 yards per game) and second in scoring defense (25.2 points per game).

At Alabama, Sherrer's responsibilities included assisting Crimson Tide student-athletes with academics, community outreach and their personal lives. During his tenure, UA posted a





Sherrer was also the DB coach at Spain Park (Ala.) High School (2001-04), where he helped the Jaguars win 16 games his last two seasons. He began his career as an assistant at Tuscaloosa County

(Ala.) High (1996-97). Sherrer helped lead the Wildcats to the state 6A championship in his second year on the staff and they would go 21-6 (77.8%) during his tenure with the program.

He was also a graduate assistant at Alabama from 1998-2000, assisting on defense while also helping to coordinate scout teams, video breakdown and on-campus recruiting. The Tide won the 1999 SEC title and played in the Orange Bowl that season, also participating in the Music City Bowl during that three-year span.

Sherrer was a tight end for the Crimson Tide from 1993-95, during which time Alabama recorded a 29-7-1 overall mark while winning the SEC West Division title twice. In 1994, the Tide put together a 12-1 record with a 24-17 victory over Ohio State in the Citrus Bowl to end the year.

He is a 1996 graduate of Alabama with a degree in physical education, and he earned his master's degree in higher education administration from the school in 2000. Sherrer and his wife Carrie have twin sons, Kaleb and Kyle.



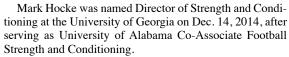






Mark Hocke

Director of Strength & Conditioning



Hocke has served the previous six years under Alabama Director of Strength and Conditioning Scott Cochran. During that time, he was part of a program that won three SEC championships, three national championships and 72 games in last six seasons. While serving at Alabama, he helped developed several NFL draft choices including first

rounders Dre Kirkpatrick, Julio Jones, and Mark Ingram.

Prior to joining the Alabama staff, Hocke served five seasons as assistant football and head strength coach at his alma mater, Jesuit High School in New Orleans. He earned his Bachelor's Degree in Business from the University of New Orleans.







Gus Felder **Assistant Director** Strength and Conditioning

Gus Felder, Director of Strength and Conditioning at Clark Atlanta in 2013, was named Assistant Director of Strength and Conditioning at Georgia on Feb. 20, 2014.

Felder, who was actually involved in boxing before playing football, will continue and further

develop the team's mixed martial arts program in additional to strength and conditioning duties. A former standout at Penn State University (1998-2002), Felder was named to the All Big Ten team in 2001 at the left tackle and guard

After a short stint in the National Football League (NFL) with the Cleveland Browns, he began his coaching career at the high school ranks where he gained four years of coaching experience including one year as head coach at Simon Gratz High School (Philadelphia, PA) in 2004. Felder also served two years as the strength and conditioning and assistant football coach at Cheyney University.

Felder recently obtained his Master of Education Degree in Educational Leadership with a concentration in Health Education from Penn State while serving as a graduate assistant football coach for two seasons (2010-2012). He earned his bachelor's degree in Kinesiology. He is a native of Philadelphia, Pa., and prepped at Berwick Area High School where he was a prominent lineman. Felder and his wife Kelly have five children Destiny, 17; Jazmine, 13; Alexa, 11, EJ, 6; and Faith, 4.



John Thomas

Sr. Associate Director Strength and Conditioning

John Thomas, head football strength and conditioning coach at Penn State for 20 years, was named Sr. Associate Director of Strength and Conditioning at Georgia in March, 2012. In his three years at UGA he has worked with 18 All-SEC players (seven first

team) and 15 players selected in the NFL draft. Penn State won seven games decided by 10 points or less in 2011 and won 22 such games between 2005-11. His efforts were recognized with his 2002 selection as Master of Strength and Conditioning Coach. He also was chosen the 1997 National Collegiate Strength and Conditioning Coach of the Year.

During his tenure at Penn State in the weight room, he coached 124 All-Big Ten players, 81 NFL draft picks including 17 first rounders. The Nittany Lions earned 16 post-season bowl invitations during that time.

Twenty-five of his former graduate assistants have become college or professional level strength coaches or personal trainers.

Thomas spent two seasons at the U.S. Military Academy, the second as the head of the strength and conditioning program in 1990-91. A Muskingum College graduate, he started at defensive tackle for two years and at offensive guard for two seasons and was an All-Ohio Valley Athletic Conference firstteam pick and a second-team Division II All-American. He was inducted into the Muskingum Athletic Hall of Fame in October 2008.

Thomas spent two years as a graduate assistant football and strength coach at Toledo. At the University of the South (1986-89), he coached football and served as a strength coach in football and baseball.

He is married to the former Kelly Sims of Huntland, Tenn. and they have three children: Jacob (1/5/94), Logan (3/16/96) and Grace (5/1/2000).





2015





John Eason Director of Player Development



Eason is an integral part of the staff that in the last 14 years has led Georgia to 136 victories, two SEC championships, five SEC Eastern Division titles, nine bowl victories, and seven top ten finishes in the final national polls including No. 4 in 2012, No. 2 in 2007 and No. 3 in 2002.

In 2002, the Bulldogs finished as the SEC's top scoring (32.14 ppg) and pass efficiency (138.91) offense and in 2005, led the SEC in passing efficiency (144.0) and was second in scoring offense (29.5 ppg). Eason also coached Georgia's all-time career pass receiving leader and first team All-SEC performer Terrence Edwards, along

with fellow All-SEC receivers Fred Gibson, Reggie Brown, Mohamed Massaquoi and NFL first-round draftee A.J. Green.

Eason, who has a Ph.D. degree (1987) in Educational Administration from FSU, also served as an assistant professor in the Department of Human Service and Wellness at Central Florida in 1999-2000. In addition, he was offensive coordinator and associate head coach of the Toronto Argonauts of the Canadian Football League during the 2000 season while on leave from UCF.

Eason served as offensive coordinator and wide receivers coach at South Carolina from 1995-98 following 12 years as wide receivers coach at FSU from 1981-94. During his tenure at FSU, the Seminoles won one national title (1993) and eight bowl games. In his 12 seasons, Eason coached seven wide receivers who received All-America recognition including three first-team selections.

With bachelor's and masters degrees from Florida A&M, Eason also served as an Assistant to the Athletic Director for Academic/Student Affairs during a tenure at FSU which actually began in 1981.

After graduating from Florida A&M, Eason played one season with the Oakland Raiders (1968) in which they won the AFL Western Division title. While at FAMU, Eason set the school record for most touchdowns receiving, highest punting average, and longest punt. He was named to the All-Southern Intercollegiate Athletic Conference team in 1966-67, was named the SIAC Player of the Year, and to the American Football Coaches Association Small College All-America Team.

He is married to the former Vanessa Long of Tallahassee, Fla. They have two children, Amanda and Michael.



Brett GreeneDirector of Video Operations

Brett Greene joined the Georgia Athletic Association as Director of Video Operations in January 2011, after serving nine years in the video department of the NFL's Jacksonville Jaguars. Greene oversees all video software and equipment in Georgia's state-of-the-art Butts-Mehre football facility.

Greene supervises all of the video and computer needs for the Georgia football program as well as the filming and editing of all practices and games with the XOS Thunder System. This technology allows the coaches to view any play or sequence at the click of a button. Video is merged with key data, such as down and distance, to provide

coaches with a complete analysis of every play. He is also responsible for online game exchange, all recruiting videos, and production of highlight videos

Under Greene's direction, the video department

has streamlined the network in order for coaches and players to have open access to watch video. Today, a Bulldog player can easily view all of his reps or study tendencies of an opponent, and coaches have instant access to recruiting film online in order to evaluate prospects.

Additionally, Greene has been a key developer of Georgia Football's first recruiting mobile app called, "The Georgia Way", where visitors can get an inside look at the program through content produced by the Football Staff. Another initiative under Greene's direction is the implementation of iPads for use by all coaches and players to view practice and game video. Georgia was also among the first programs to move to an all-digital playbook in the 2013 season.

Greene oversees a staff of six people, which includes one full-time assistant and five student workers. At the 2015 conference of the Collegiate Sports Video Association, Greene and his staff took home an Ultimate SAVVY Award, which goes to the best overall video from among three categories: motivational, highlight and recruiting.

A native of Jacksonville, Fla., Greene worked closely with NFL head coaches Tom Coughlin, Mike Smith, and Jack Del Rio while with the Jaguars.

Greene is the member of the College Sports Video Association. He and his wife Meghan have two sons, Connor 7, and Hudson, 3.



W



Josh Lee

Director of Football Operations

Josh Lee was named Director of Football Operations in December, 2014. As operations director, Lee is responsible for organizing all team-related activities, including travel, as well as implementing and monitoring the program budget.

This marks Lee's second stint with the Bulldogs, as he was a graduate assistant for two years (2005-06). Prior to returning Athens, Lee worked in the

technology industry in Birmingham, Alabama, for three years beginning in May

A graduate of Valdosta State, Lee began his athletic career at his alma mater, working with the quarterbacks over the course of two seasons (2003-04). From Valdosta State, Lee moved on to work as a graduate assistant with the UGA football program, working primarily with the wide receivers, from 2005-06.

From 2006-11, Lee spent five years on the University of Alabama-Birmingham football staff, including the final three as Director of Football Operations. He spent his first two years at UAB working as the Blazers' video coordinator for the football program.

As a coach, Lee was part of the Valdosta State program in 2004 that won the D-II national title. Georgia earned a trip to a BCS bowl -- Nokia Sugar -- in 2005 when Lee was a graduate assistant and in 2006 to the Chick-fil-A Bowl in Atlanta. Lee earned his undergraduate degree from Valdosta State in 2005.

Lee and his wife Heather have three children: Bryant (4), Taylor (2) and Thomas, born in February of 2015.





Aaron Feld

Assistant Director Strength and Conditioning

Aaron Feld joined the University of Georgia's Football Program as the Assistant Direc-

tor of Strength and Conditioning in January, 2015. He will be working alongside Director of Strength and Conditioning Mark Hocke planning and executing the team workout program.

Before coming to Georgia, Feld worked as a strength and conditioning volunteer at the University of Alabama in 2014 under Hocke. Prior to his Alabama tenure, Feld worked at the University of Alabama-Birmingham for two seasons.

Feld played football for Mississippi State and graduated with a Bachelor's Degree in Business Administration. While working at UAB, Feld received his Master's Degree in Clinical and Exercise Science.



Kelin Johnson

Associate Strength and Conditioning **Specialist**

Kelin Johnson, a native of Daytona Beach, Fla., was named Associate Strength

& Conditioning Specialist in 2015 after one season as a graduate assistant on defense for the Georgia coaching staff.

Johnson played safety for the Bulldogs from 2004-2007, playing in 48 games and starting 24 of those. As the defensive captain in 2007, Johnson led the Bulldog defense in interceptions with four.

At the conclusion of his freshman season, Johnson was named recipient of the Defensive Newcomer of the Year Award. In addition, he was given the Unknown Soldier Award (players who unselfishly sacrifice to prepare the team for each game).

During his career at Georgia, the Bulldogs compiled a record of 40-11, and earned berths in bowl games four times. Georgia was ranked in the top-10 at the conclusion of three of his four seasons in Athens.

Johnson graduated from the University of Georgia with a degree in speech communica-



Sam Petitto

Director of Player Personnel

Sam Petitto joined the University of Georgia staff as Associate Director of Player Personnel in 2014 and was named

the Director of Player Personnel in February, 2015. Petitto assists in the daily operations

Petitto joined the UGA staff after four years of coaching and training high school, college, and professional athletes. In 2008, he served as a defensive intern at the University of Alabama. He previously held staff positions at the University of North Carolina as the Director of Player Personnel from 2006-07 and as the Defensive Backs Coach at Grambling State University from 2004-05. From 2001-03, he coached safeties at Southeastern Louisiana University. Petitto got his start as a high school coach in the state of Louisiana in 1998.

Petitto is a native of Amite, Louisiana. He graduated from the University of Louisiana-Monroe in 1997 with a B.S. Degree in Health and Human Performance. Petitto has a daughter, Malia.



BULLDOGS EORGIA



Todd Hartley

Director of Recruiting

Todd Hartley was named Director of Recruiting in January, 2015, after serving as assistant coach and recruiting coordinator at Marshall University.

Hartley joined the Marshall staff in March, 2011, and served as the Herd's safeties coach for two seasons be-

fore being named tight ends coach and recruiting coordinator in March, 2013. A graduate assistant coach at Georgia in 2009, he was named "interim defensive backs coach" for the 2009 Independent Bowl. The Bulldogs won the game, 44-20, over Texas A&M--a team that entered the game with the nation's fifth ranked scoring offense.

Prior to his graduate assistantship at Georgia, Hartley served as an offensive quality control coach at West Virginia from May, 2008 to May, 2009, was an offensive/special teams undergraduate assistant at UGA from 2006-08 and began his athletic career at UGA as a student manager for the men's basketball team in the 2006 season.. He earned his B.S. in Health and Physical Education from UGA in 2008.

A native of Gray, Ga., Hartley is married to the former Jessica Spires and they have three children: son Tucker and daughters Tenley and Teagan.





Ben Brandenberg **Associate Director**

Digital Media / Recruiting

Ben Brandenburg was named Associate Director of Digital Media / Recruiting on July 1, 2015 after serving the previous four

years in Recruiting Operations for the football program. In his new capacity, he is responsible for the planning and implementing of Digital/ Social Media strategies for UGAA sport programs with a concentration on recruiting and team services.

A native of Augusta, Ga., Brandenburg began working for the UGA Athletic Association as a sports communications intern in 2007. He later served as an office assistant for the director of football operations during the 2009 season and was a defensive student assistant coach for the Georgia football team from January 2009 - March 2010. He was then hired as the recruiting graduate assistant before being promoted to the full-time assistant position in June 2011.

Brandenburg received a bachelor's degree in journalism and mass communication from UGA's Grady College in 2009 and also minored in history. He earned his master's degree in education from UGA in 2012.

A 2005 graduate of Lakeside High School in Evans, Ga, Brandenburg is married to the former Mobley Moss of Augusta, Ga. She teaches first grade at Rocky Branch Elementary School in Watkinsville, Ga.



Bryant Gantt Program

Coordinator

Georgia football letterman Bryant Gantt was named Program Coordinator in the football office in January, 2011,

after serving 19 years as a legal assistant at an Athens law firm.

Among his responsibilities are providing advice and counsel to student-athletes in areas related to life skills, personal accountability, and personal development; and coordinating and facilitating programming relative to student-athletes. Gantt was named the recipient of 2012 Liberty Bell Award from the Western Circuit Bar Association.

A graduate of Cedar Shoals High School in Athens, Gantt majored in Economics at UGA while playing for Vince Dooley and Ray Goff. He lettered in 1989 and '90.

From 1997-2010, Gantt also served part time as a recruiting assistant with the UGA Athletic Association. During his 19 years working for the law firm of Cook, Noell, Tolley & Bates he served as a legal assistant, investigator, and process server.



Jenna Jackson

Recruiting **Relations Coordinator**

Jenna Jackson was named Recruiting Relations Coordinator in February 2015 after serving as the Football Recruit-

ing Intern for the 2014 season.

Jackson served as a student recruiting assistant from 2012-2014 in the Football Department before being promoted to Football Recruiting Intern in the summer of 2014. As the Football Recruiting Intern. Jackson was responsible for coordinating all official and unofficial visits as well as managing all recruiting compliance documentation. As Recruiting Relations Coordinator she now adds managing over 100 recruiting hosts and workers to her responsibilities.

A native of Fayetteville, Ga., Jackson ran track and cross country for Mercer University in Macon, GA before graduating magna cum laude in 2011 with a B.A. in Communication Studies. In August of that year she enrolled in The University of Georgia School of Law and in her time as a student was the third minority in Georgia history to be crowned and serve as Miss University of Georgia. She graduated with her Juris Doctorate in May 2014 and was admitted to Georgia Bar later that year. In her free time Jenna is an active volunteer for Extra Special People, a non-profit organization benefiting special needs children.



SUPPORT STAFF





John Meshad

Director of Athletic Equipment

John Meshad began working for the Athletic Association in 2002 as an intern in the Athletic Director's office. In 2004 he was named Assistant Equipment Manager for the football team. He was a part of the 2005 SEC Championship team.

After the 2006 season he was promoted to the position of Head Equipment Manager for the Bulldogs. John and his staff have played an integral role in the various uniform changes in the past and have been instrumental in equipping the team with the most advanced football equipment on the market. John has served on several advisory boards with Nike and is currently an active member of the Athletic Equipment Managers Association. John was named the Director of Athletic Equipment for The University of Georgia in 2011.

Meshad attended The University of Georgia in 1995-96 where he first started working in the equipment room as a student manager under longtime Bulldog equipment manager Dave Allen. He finished his degree at The University of Montana where he majored in communications and earned a minor in history. While in Montana he also developed an interest in fly-fishing. He is now an avid fly fisherman who also enjoys playing golf in his free time.

A native of Mobile, Ala., Meshad attended McGill-Toolen High School where he lettered in football for three years. He is married to the former Nichole Lee Kendrick of Macon, Ga., and the couple have a son, Michael Clayton Meshad, born November, 2013.





Jonas Jennings

Player Relations Coordinator - Offense

Jonas Jennings, a native of College Park, Ga., and graduate of Tri Cities High School, was named the UGA Player Relations Co-

ordinator in February of 2015.

Jennings played offensive tackle for Georgia from 1997 to 2000 and was one of UGA's most versatile linemen, capable of playing tackle, guard or center. In 2000, he was named Honorable Mention All-America by Football News and was named to the All-SEC first team by Football News, The Sporting News, and the SEC Coaches. He was also named to the All-SEC second team by the Associated Press and to the SEC Academic Honor Roll.

After graduating from Georgia in 2000 with a degree in Sports Studies, Jennings was drafted in the third round of the 2001 NFL Draft by the Buffalo Bills, where he played from 2001 to 2004. He later played for the San Francisco 49ers from 2005 to 2008.

After his retirement, he returned to College Park to participate in philanthropic work for over 10 years. His work included holding football camps, feeding families during Thanksgiving, volunteering with his former high school and facilitating various Christmas projects centered on giving back to the community. Jennings was also a defensive coordinator for two years with his former high school's football team.

The son of Nettie Sumlin, Jennings received his MBA from George Washington in 2013.



Brian Williams

Player Relations Coordinator - Defense

Brian Williams joined the Bulldog staff in 2015 as the Defense Player Relations Coordinator. Prior to UGA, Williams

worked at Florida State University as the Defensive Quality Control Coordinator from 2013-2014.

In addition to Florida State, Williams has had the opportunity to gain several experience in the field. He was the Defensive Coordinator at Amos P. Godby High School in Tallahassee, Florida from 2010-2012, the Defensive Line Coach at Northeast High School in Macon, Georgia for the 2009 season, and served as a Defensive Coach and Coordinator at Miami Carol City Schools from 2002-2008.

Williams received his Bachelor's Degree in Health and Physical Education from Florida A&M University in Tallahassee and his Master's Degree in Special Education from Nova Southeastern University.

Williams is a native of Miami, Florida and is married to Diasha Williams.



Olten Downs

Quality Control Coordinator - Defense

Olten Downs, a native of Columbus, Georgia, and graduate of Shaw High School, was named the Quality Control Coordina-

tor (Offense) in 2015.

Prior to joining Georgia's staff, Downs was the head coach at Creekside High School from 2013 to 2014, where he led his team to a Class AAAAA state title in 2013 and two region championships. Downs also signed 11 players to collegiate teams during his time at Creekside.

In his two years as head coach at Riverdale High School from 2010 to 2012, Downs led the team to their first winning season in five years and their first playoff in 8 years.

From 2006 to 2010, Downs served as the defensive coordinator at Carver High School. While there, he led the team to the state semifinals every year and a state title in 2007.

Throughout his coaching career, Downs has coached several athletes who have had successful college and in some cases, professional, careers. The players include Jarvis Jones, Gabriel Wright, Corey Crawford, De-Quan Menzie, Elliot and Evan Berry as well as Isaiah Crowell.

Downs, who played football at Tennessee State, graduated in 2006 with a degree in Political Science. He is married to Sharee Downs and has one son named Cameron Bergeron.







Carter Blount

Quality Control Coordinator - Special Teams

Carter Blount, a native of Mobile, Alabama, joined the Bulldog staff in February, 2015, as Special Teams Quality Control Coordinator. His responsibilities include film breakdown and analyzing special teams.

Prior to joining the UGA staff, Blount served as the Corners Coach and Special Teams Coordinator at Birmingham Southern College in 2014. From 2011-2013, he held a graduate assistant position at University of South Alabama. In 2010, he was the Linebackers Coach at Tuscaloosa County High School and from 2008-2009 was a student assistant at the University of Alabama.

Blount received his Bachelors Degree in Exercise Science from the University of Alabama in 2010 and Masters Degree in Health Education from the University of South Alabama in 2013.



Aaron Hill

Quality Control Coordinator - Offense

Aaron Hill, a native of Gulf Breeze, Fla., was named a quality a control analyst for the UGA football team in February, 2015.

Prior to joining the Georgia staff, Hill was the Director of High School Relations and Assistant Strength Coach at

Marshall University. Over his four seasons at Marshall, the Herd won back-toback Conference USA titles in 2013 and 2014. Hill received a Master's Degree in Science in Adult Technical Education from Marshall in December of 2012.

In 2010, Hill spent one season at Greensboro College in North Carolina where he served multiple roles including offensive line coach and strength and conditioning coordinator.

A graduate of LaGrange College, he earned a Bachelor of Arts in History and worked as an intern on the strength and conditioning staff from 2007 until his graduation in 2010. Hill is married to the former Katie Greer.



Blake Shrader

Quality Control Coordinator - Defense

Blake Shrader was named the Defensive Quality Control Coordinator in 2015.

Prior to joining Georgia's staff, Shrader served for one year as Director of Player Personnel at the University of Alabama at Birmingham. While there, UAB upset Confer-

ence USA rival Southern Mississippi, making UAB bowl eligible for the first time since 2004.

In 2013, Shrader worked at Jacksonville State, serving as the cornerback and nickel back coach. In his one year at JSU, the Gamecocks earned the highest NCAA Division I final ranking in school history.

Prior to his year at JSU, Shrader worked as a defensive graduate assistant at South Alabama. In 2012, the Jaguars completed their first full season of competition in the Sun Belt Conference, ranking second in the league in total defense.

A native of Stevenson, Ala., Shrader began his coaching career at Auburn, where he served as the Defensive Quality Control coordinator from 2008-09. He earned three letters as a player for the Tigers from 2004-07 and made four straight bowl appearances. He graduated from Auburn in 2008 with a degree in Science in Education (Health Promotion). Shrader was an all-state selection at North Jackson High School in both his junior and senior years. He is married to the former Shanda Thomas.



Ann Hunt Adm. Assoc. to Head Coach



Kelly McDaniel Receptionist



Lukman Abdulai Asst. Recruiting Ops. Coordinator



Zach Barnett Football Ops Intern



Greg Bingham Player Development Intern



Courtney Coard Graduate Asst. -Defense



George Helow Graduate Asst. -Defense



Chris Kragthorpe Graduate Asst. Offense



Daniel Moore Sports Turf & Grounds Supervisor



Luke Moore Asst. Player Personnel Coord.



Mollie Moore Asst. Recruiting Relations Coord.



Kevin Purvis Assoc. Equipment Manager - Football



Steve Shimko Graduate Asst. -Offense



Vince Thomas Football **Operations Intern**



Clark Williams Asst. Video Coordinator



Kevin Hynes Team Chaplain



Thomas Settles Team Chaplain

Ron Courson Sr. Assoc. AD - Sports Medicine

Ron Courson has served as Director of Sports Medicine with the University of Georgia Athletic Association since 1995. He previously served as Director of Rehabilitation at the University of Alabama from 1991-1995 and Director of Rehabilitation with Samford University from 1989-1991. Courson received his undergraduate degree in education/physical education from Samford University, performed

two years of graduate work at the University of Tennessee-Chattanooga, and graduated with honors from the Medical College of Georgia with a degree in physical therapy. Courson is a national registered emergency medical technicianintermediate as well as a certified strength and conditioning specialist by the National Strength and Conditioning Association.

Courson has been involved in many athletic training activities including work as an athletic trainer with the U.S. Olympic Team at the 1988 Olympic Games in Seoul, South Korea; 1990 Goodwill Games; 1987 World University Games, 1987 Pan American Games and the 1992 Olympic Games in Barcelona. Spain. He served as the chief athletic trainer for the 1996 U.S. Olympic Track and Field Trials as well as the chief athletic trainer for track and field for the Atlanta Committee for the 1996 Olympic Games (ACOG).

Ron is active in his profession, having served as the president of the SEC Sports Medicine Committee, chairman of the College and University Athletic Trainers' Committee of the National Athletic Trainers' Association and as a member of the NCAA Competitive Safeguards and Medical Aspects of Sports committee. He is a past medical liaison to the American Football Coaches Association and serves currently on the NFL Health and Safety Committee and the USA Football Medical Advisory Board. During his tenure at Alabama, he served as president of the Alabama Athletic Trainers Association and chairman of the Alabama Board of Athletic Trainers. Ron received the Most Distinguished Athletic Trainer award in 2005 from the National Athletic Trainers' Association and was inducted into the Southeast Athletic Trainers' Association Hall of Fame in 2011 and the National Athletic Trainers' Association Hall of Fame in 2013.

Ron serves as an adjunct instructor in the department of kinesiology at the University of Georgia, teaching in the nationally accredited athletic training education program. He serves as a clinical instructor teaching student physical therapists from the Medical College of Georgia and other physical therapy schools. He is active in research and education in the field of sports medicine, having authored a number of professional papers and text chapters and produced a national educational series "Emergency Care in Sports". Ron presents frequently at regional and national sports medicine meetings.

Ron is married to the former Eileen O'Connell of Waycross, Georgia. Ron and Eileen have four children, John, Anna, Luke, and Will.



Dr. Fred Reifsteck, MD **Head Physician**

Dr. Fred Reifsteck serves as the head team physician for the UGA Athletic Association, and practices in the Sports Medicine Clinic at the University Health Center. Dr. Reifsteck is board certified in family medicine with a certificate of added qualification in sports medicine. Dr. Reifsteck has a BA in Biology from Knox College in Galesburg, Ill., a MS in Microbiology from Illinois State

University and a MD from the University of Illinois-Chicago. He completed a residency at the Methodist Medical Center of Illinois in Peoria. He has been at UGA since December 2003. He had been in private practice in the Atlanta area for the previous 13 years and was a team physician at Georgia State and Clayton State. Dr. Reifsteck resides in Athens with his wife Joyce and their son Fred IV.

David Jack **Assistant Athletic Trainer**

David Jack joined the UGA Athletic Training staff as an assistant athletic trainer in June of 2014.

A native of Riverton, Utah, Jack graduated with his bachelor's degree in Athletic Training from the University of Utah in May of 2011. He gained valuable experience serving as a summer intern with the San Diego Chargers in 2010. He accepted a graduate assis-

tant position at Fresno State University and spent the 2011 and 2012 seasons working with the Bulldogs' football team while earning a master's degree in Sport Administration. Upon completion of the degree, he was hired by the Indianapolis Colts to an athletic training position for the 2013 NFL season.



Ц

ORGIA



Jon Hill Assistant Athletic Trainer



Drew Willson Assistant Athletic Trainer



Glen Alex, DMD Dentist



Harry Brown, Jr. DC Chiropractor



Pat Brooks, MD Internal Medicine



Chris Morris, DC Chiropractor



Robert Hancock, MD Orthopedics



Glenn Henry, EMT-P **Emergency Medicine**



David Sailors, MD Vascular Surgery



Alonzo Sexton, MD Orthopedics



Sidney Smith Sports Nutrition



Stuart Thomas, OD Optometry



Kim Walpert, MD Neurosurgery



Kelly Ward, PA Primary Care



GEORGIA



30 Johnathan Abram



FS. Fr., 6-1, 200 Columbia, Miss. / East Marion HS

2015: Enrolled at UGA in January recorded five tackles in the G-Day Game.

High School: East Marion, coached by Kevin Jackson ... 2014 MAC Defensive Player of the Year ... named to the 2014 Mississippi-Alabama All-Star Football roster ... ESPN.com three-star prospect, #60 ranked athlete nationally, #14 overall prospect in the state of Mississippi ... Scout.com three-star

prospect, #44 ranked safety nationally, #18 ranked safety in the South region, #3 ranked safety in Mississippi ... 247sports.com three-star prospect, #35 overall prospect in the state of Mississippi in the composite rankings, #21 safety and #12 overall prospect in the state of Mississippi in 247sports. com specific rankings ... Rivals.com three-star prospect, #21 ranked overall player in the state of Mississippi ... enrolled early at UGA to participate in 2015 spring practice ... returned an interception for a touchdown in the Mississippi-Alabama All-Star game ... led East Marion to a 10-5 record and a birth in the 2014 2A Mississippi State Semifinal game ... played quarterback in addition to safety for East Marion ... finished his junior season with 88 total tackles, five interceptions, two forced fumbles and one fumble recovery as well as 1,288 rushing yards, 19 rushing yards, 1,737 passing yards and 21 passing touchdowns ... two-sport athlete at East Marion, three-time varsity player for the baseball team.

Personal: JOHNATHAN JAUQUEZ ABRAM ... born Oct. 25, 1996 ... Major: Mechanical Engineering.



Chuks Amaechi

OLB, Jr., 6-3, 230 Avondale, Ariz. / Westview HS

2015: Enrolled at UGA in January.

Junior College: Arizona Western College, coached by Tom Minnick ... named to 2014 First Team All-Western States Football League team ... 2014 Second Team All-NJCAA selection ... 247Sports.com three-star prospect, #62 overall JUCO prospect, #2 JUCO OLB in the nation, #2 JUCO player in Arizona ... Scout.com three-star prospect, #34 JUCO

player in the nation ... ESPN.com three-star prospect, #5 JUCO OLB in the country ... in 2014 he led the Western States Football League with 18.5 tackles for loss and ranked fourth with seven sacks, he also returned a fumble for a touchdown ... played a large role in Arizona Western College's 11-1 season, in which they finished #5 in the final NJCAA poll ... played as a redshirt freshman in 2013 at Phoenix College ... redshirted in 2012 at North Dakota State.

High School: Westview, coached by Jeff Bowen ... as a Junior he recorded 86 tackles, 15 sacks, four forced fumbles and two fumble recoveries ... helped lead Westview to a section championship during his senior season with 60 tackles, ten sacks, four forced fumbles, three fumble recoveries, an interception and a blocked punt.

Personal: CHUKWU-MA EDDIE AMAECHI ... born: June 19, 1994 ... Major: Communication Studies



97 John Atkins

N, RSo., 6-4, 300 Thomson, Ga. / Thomson HS / Hargrave

Career Highs: 3 tackles (2x), last at No. 24 South Carolina in 2014

2014: Played in 10 games ... nine total tackles ... tied career high with three tackles at No. 24 South Carolina ... career-high three tackles in his UGA debut vs. No. 16 Clemson ... recipient of the Brinson Family Football Scholarship.

2013: Redshirted ... enrolled at UGA in January ...

earned Athletic Director's Honor Roll distinction for spring semester ... re-

cipient of the Brinson Family Football Scholarship.

Prep School: Hargrave Military Academy, coached by Troy Davis ... finished the 2012 season with 42 total tackles, 2 sacks, 5 tackles for loss and one blocked kick.

High School: Thomson, coached by Milan Turner ... SuperPrep All-Dixie Team ... Scout.com three-star player, #23 DT nationally, #23 overall prospect in Georgia ... Rivals.com three-star player, #40 DT nationally, #52 overall prospect in Georgia ... ESPNU four-star player, #11 DT nationally, #119 overall prospect nationally, #55 overall prospect regionally, #12 overall prospect in Georgia ... 122 in the ESPNU Top 150 ... 247sports.com four-star player, #17 DT nationally, #16 overall prospect in Georgia ... participated in the 2012 Under Armour All-American game.

Personal: JOHNATHAN BANDAVIOUS ATKINS ... born Dec. 21, 1992 ... Major: Criminal Justice.

Defensive

Year	G/GS	Solo	Asst.	Total	Sacks	TFL	\mathbf{FF}	FR	PBU	Int.	QBP
2014	10/0	4	5	9	0.0/0	0.0/0	0	0	1	0	1
Total	10/0	4	5	9	0.0/0	0.0/0	0	0	1	0	1



58 Sterling Bailey

DT, Sr., 6-3, 282 Gainesville, Ga. / East Hall HS

Career Highs: 10 tackles vs. No. 6 South Carolina

*1 sack vs. No. 6 South Carolina in 2013

2014: Played in 13 games making one start ... 27 total tackles ... captain vs. No. 16 Clemson ... recipient of the Teka and John Adams Football Scholarship and the James G. Minter and Michael J. Faherty Football Scholarship.

2013: Played in 12 games, making nine starts ... 34 tackles, including one sack ... career-high 10 tackles, including one sack, vs. No. 6 South Carolina ... defensive recipient of the True Grit Award at the conclusion of spring practice ... earned Athletic Director's Honor Roll distinction for spring semester ... recipient of the James G. Minter & Michael J. Faherty Football Scholarship. 2012: Played in three games ... recipient of the James G. Minter and Michael J. Faherty Football Scholarship.

2011: Redshirted ... recipient of the James G. Minter and Michael J. Faherty Football Scholarship.

High School: East Hall, coached by Bryan Gray ... SuperPrep All-America and All-Dixie teams ... PrepStar Dream Team 150 ... Rivals.com four-star prospect, #8 DE nationally, #6 overall prospect in Georgia, #105 nationally ... Scout.com three-star prospect, #37 DE nationally ... ESPN.com four-star prospect, #16 DE nationally ... MaxPreps.com ranked #10 DE nationally ... 24/7sports.com three-star prospect ... played in U.S. Army All-American Bowl as a senior ... 2010 Atlanta Journal-Constitution Georgia Top 50 (#25 ... 2010 Georgia Sports Writers Association Class AA All-State Second Team ... elected to 2010-11 Greater Hall Chamber of Commerce Youth Leadership Hall Class ... 2009 Atlanta Journal-Constitution Class AAA All-State First Team, Georgia Sportswriters Association Class AAA All-State First Team, and ESPNU 150 watch list ... 2009 Region 7-AAA All-Region First Team ... as a junior registered 68 tackles, 22 tackles for loss, five sacks, 17 quarterback hurries and a blocked field goal ... 2008 Honorable Mention All-State, Region 7-AAA First Team and All Hall County Team ... 2007 Region 7-AAA All-Region Team Honorable Mention ... voted team captain as a junior and senior ... participated in 2010 Georgia Olympics for shot put ... played basketball, football and participated in track and field for East Hall.

Personal: STERLING BAILEY ... born Sept. 13, 1992 ... Major: History.

Defensive

Year	G/GS	Solo	Asst.	Total	Sacks	TFL	$\mathbf{F}\mathbf{F}$	FR	PBU	Int.	QBP
2012	3/0	0	1	1	0.0/0	0.0/0	0	0	0	0	1
2013	13/8	14	20	34	1.0/1	1.0/1	0	0	3	0	8
2014	13/1	8	19	27	0.5/3	0.5/3	0	0	2	0	6
Total	29/9	22	40	62	1.5/4	1.5/4	0	0	5	0	15







OT, RFr., 6-6, 310 Atlanta, Ga. / Marist

2014: Redshirted ... member of the scout team ... recipient of the Bill and Jane Young Football

High School: Marist, coached by Alan Chadwick ... member of the Atlanta Journal-Constitution 2013 Super 11 and Class AAAA All-State Team ... named to the Georgia Sports Writers Association Class AAAA All-State First Team Offense ... PrepStar

Magazine three-star prospect and All-Southeast Region ... Rivals.com four-star prospect, #177 player nationally, #10 DL nationally, #15 player in the state ... Scout.com four-star prospect, #26 DL nationally, #24 player in the state ... 247Sports.com three-star prospect, #37 DL nationally, #44 player in the state ... ESPN.com three-star player, #50 player nationally, #47 player in the state ... DawgPost #24 overall player in Georgia ...during his senior season, tallied 55 tackles in route to leading Marist to 11-3 season.

Personal: KENDALL JEVON BAKER ... born Sept. 3, 1995 ... Major: Athletic Training.



32 Collin Barber

P, Sr., 6-2, 208 Cartersville, Ga. / Cartersville HS

Career Highs: 7 punts (2x), last at No. 6 South Carolina in 2012

*Long punt of 61 yards vs. North Texas in 2013 2014: Played in 11 games ... averaged 39.3 yards per punt ... 11 punts inside the 20 ... three punts inside the 20 vs. No. 16 Clemson, and had a long punt of 60 yards ... Phil Steele's Preseason Third Team All-SEC ... recipient of the Aldredge-Kim-

berly Football Scholarship.

2013: Played in 10 games ... set school record for highest net punting average in a season at 42.6 ... punted 29 times for an average of 44.1 yards per punt ... four punts for an average of 46.2 yards per punt and three that were downed inside the 20 at Vanderbilt ... punted three times and left the game with a concussion at Tennessee ... successfully executed an onside kick vs. No. 6 South Carolina that led to a field goal in the first quarter ... punted five times, including one for 57 yards at No. 8 Clemson and kicked off five times, including two for touchbacks; also successfully executed a fake punt run for five yards ... recipient of the Aldredge-Kimberly Football Scholarship and the Durward and Betsy Pennington Family Scholarship.

2012: Played in 14 games, and punted 60 times for an average of 41.5 yards per punt ... recipient of team's Newcomer of the Year Award ... punted six times for an average of 44.8 yards with only one return vs. No. 2 Alabama ... punted four times for an average of 47.2 yards per punt at Auburn and was named the CFPA Honorable Mention Punter of the Week ... punted five times for an average of 48.2 yards per punt, including a career-long of 60 yards vs. Ole Miss and was named the CFPA Honorable Mention Punter of the Week ... seven punts at No. 6 South Carolina, including two that were downed inside the 20-yard line.

High School: Cartersville, coached by Frank Barden ... Scout.com threestar prospect ... Rivals.com two-star player ... ESPN.com three-star player ... 247sports.com two-star player, #6 punter in the country, #153 player in the state ... Atlanta Journal-Constitution Class AAA All-State team ... Georgia Sports Writers Association Class AAA First Team ... participated in the 2011 Georgia High School Association All-Star Game.

Personal: COLLIN ANDREW BARBER ... born Nov. 11, 1993 ... Major: Communication Studies.

	Punts									
Year	Punts	Yards	Avg.	In 20	BL	LG				
2012	60	2,488	41.5	19	0	60 OM				
2013	29	1,279	44.1	9	0	61 NT				
2014	34	1,336	39.3	11	0	60 CLEM				
Total	1123	5,103	41.5	39	0	61 NT				

Year	KO	Yards	Avg.	TB	OB
2012	0	0	-	0	0
2013	15	912	60.8	4	0
2014	0	0	-	0	0
Total	15	912	60.8	4	0



94 Michael Barnett

DE, Fr., 6-4, 276 Dorchester, S.C. / Woodland

2015: Enrolled at UGA in January.

High School: Woodland ... coached by Mathis Burnette ... selected to attend Nike's The Opening by Student Sports ... Prepstar 300 player ... ESPN.com four-star prospect, #22 ranked DE nationally, #6 overall prospect in the state of South Carolina, ESPN Top 300 recruit ... Scout.com four-star prospect, #27

ranked DE nationally, #13 ranked DE in the South region, #2 ranked DE in South Carolina ... 247sports.com four-star prospect, #203 ranked player in the country, #13 strong side DE, #3 overall prospect in the state of South Carolina ... Rivals.com four-star prospect, #16 ranked WDE nationally, #4 overall prospect in the state of South Carolina ... helped lead the Wolverines to a 9-5 record and a third-round playoff appearance in 2014 ... named to the South Carolina Football Coaches Association 2014 Palmetto Champions Lower State All-Star Team ... selected to the 2014 South Carolina Shrine Bowl ... tallied 89 tackles, 33 for loss and seven sacks in his junior year ... recorded 45 tackles, including 10 for loss and six sacks, as well as two forced 11 fumbles and two fumble recoveries in his sophomore campaign.

Personal: MICHAEL JERMAINE BARNETT ... born July 11, 1997.



10 Faton Bauta

QB, Jr., 6-3, 215 West Palm Beach, Fla. / Dwyer HS

Career-Highs: 3 passing attempts vs. Troy in 2014 *31 passing yards vs. Charleston Southern in 2014 *2 completions (2x), last vs. Charleston Southern in 2014

*Long completion of 18 yards vs. Charleston Southern in 2014

*2 rushing TDs vs. Troy in 2014

*Long rushing TD of 7 yards vs. Troy in 2014

*22 rushing yards vs. Kentucky in 2013

*Long rush of 14 yards vs. Kentucky in 2013

*4 rushing attempts vs. Troy in 2014

2015: 16-for-25 for 171 yards and a TD in the G-Day Game.

2014: Played in three games ... 4-for-5 passing for 48 yards ... 2-for-2 for 31 yards vs. Charleston Southern ... 2-of-3 for 17 yards and rushed four times for 14 yards and two touchdowns vs. Troy ... 16-for-28 for 232 yards and two touchdowns in the G-Day Game; also rushed for 35 yards ... recipient of the John A. Addison Jr. Family Football Scholarship and Carl E. Sanders Football Scholarship ... SEC Academic Honor Roll ... UGA J. Reid Parker Director of Athletics Honor Roll.

2013: Played in three games ... rushed four times for 30 yards ... saw action against Appalachian State, Kentucky and in the Gator Bowl ... rushed for 22 yards against Kentucky ... recipient of the John A. Addison Jr. Family Football Scholarship and the Carl E. Sanders Football Scholarship ... named to SEC Academic Honor Roll.

2012: Redshirted ... member of the scout team ... named to the SEC First Year Academic Honor Roll for 2012-13 ... recipient of one of the Outstanding Scout Team Awards ... recipient of the John A. Addison Jr. Family Football Scholarship ... enrolled at UGA in January and participated in spring practice.





High School: Dwyer, coached by Jack Daniels ... SuperPrep All-Dixie Team ... Scout.com three-star Player, #24 QB in the country ... Rivals.com three-star player, #15 dual QB in the country, #79 Player in Florida ... ESPN three-star player, #29 QB in the country, #170 player in the Region, #59 player in Florida ... 247sports.com three-star player, #7 Dual player in the country, #61 player in Florida ... member of the Orlando Sentinel Class 7A Second Team Offense. Personal: FATON BAUTA ... born Jan. 2, 1994 ... Major: Sport Management.

Passing											
Year	G/GS	Cmp.	Att.	Pct.	Yds.	INT	TD	Eff.	LG		
2013	3/0	0	0	0.0	0	0	0	-	-		
2014	3/0	4	5	0.08	48	0	0	160.64	18 CSU		
Total	6/0	4	5	80.0	48	0	0	160.64	18 CSU		

Rushing										
Year	G/GS	Att.	Yards	Per/Att.	Per/Gm.	TD	LG			
2013	3/0	4	30	7.5	10.0	0	14 UK			
2014	3/0	6	16	2.7	5.3	0	7 TROY			
Total	6/0	10	46	4.6	7.7	0	14 UK			



BULLDOGS

93 Patrick Beless

PK, Sr., 5-9, 166 Atlanta, Ga. / Marist

Career Highs: 2 field goals made vs. No. 6 South Carolina in 2013

*2 field goals attempted vs. No. 6 South Carolina in 2013

*11 points scored vs. No. 6 South Carolina in 2013 *Long FG of 37 yards vs. No. 6 South Carolina in 2013

*Long FG attempt of 37 yards vs. No. 6 South Carolina in 2013

2014: Did not see game action ... SEC Academic Honor Roll ... UGA J. Reid Parker Director of Athletics Honor Roll.

2013: Played in two games ... made all five extra points and both field goal attempts vs. No. 6 South Carolina ... perfect on all five extra point attempts at No. 8 Clemson ... successful on a 23-yard field goal in the G-Day Game ... earned Athletic Director's Honor Roll distinction for spring semester ... named to SEC Academic Honor Roll.

2012: Redshirted ... named to Dean's List and Athletic Director's Honor Roll for spring semester.

High School: Marist, coached by Alan Chadwick ... as a senior, winner of the Iron War Eagle Award ... earned Special Teams Player of the Week during his senior season ... competed on the 2009 AAAA GHSA state champion soccer team ... member of the National Honor Society and graduated as an AP Scholar and a National Merit Commended scholar at MariState.

Personal: PATRICK ALEXANDER BELESS ... born May 21, 1993 ... Major: Risk Management & Insurance ... brother, Chris, graduated from UGA in May 2012.

Place Kicking								
Year	PAT	FG	LG	TP				
2013	10/10	2/2	37 SC	16				
Total	10/10	2/2	37 SC	16				
		Field Goal	Breakdow	n				
Year	1-19	20-29	30-39	40-49	50-99			
2013	0-0	1-1	1-1	0-0	0-0			
Total	0-0	1-1	1-1	0-0	0-0			





OLB, RSo., 6-5, 241 Chamblee, Ga. / Chamblee HS

Career Highs: 6 tackles vs. Charleston Southern in 2014

*1 fumble recovery vs. No. 9 Auburn in 2014

*1 forced fumble vs. Charleston Southern in 2014 **2014:** Played in 10 games ... 17 total tackles, one forced fumble and one fumble recovery ... careerhigh six tackles vs. Charleston Southern ... first-

career fumble recovery vs. No. 9 Auburn ... tied career high with four tackles at Kentucky ... four tackles, including one tackle for loss in his UGA debut vs. Troy.

2013: Redshirted ... recipient of the William P. Bruckner Scholarship.

High School: Chamblee, coached by Allen Johnson ... PrepStar All-Southeast Region ... Fox Sports NEXT four-star prospect, #27 defensive end, #233 overall prospect nationally ... Dawg Post rates Bellamy the #4 DE and #20 overall prospect in Georgia ... Rivals.com three-star prospect, #25 defensive end in the country and #54 overall in Georgia ... ESPN.com four-star recruit, #25 defensive end, #30 overall in Georgia and #299 overall nationally ... 247Sports.com three-star recruit, #21 defensive end in the country, #31 overall player in Georgia ... as a junior Bellamy recorded 10 tackles for loss and five sacks ... played injured through much of his senior season but managed to post five sacks.

Personal: DAVIN JAMAURIE' BELLAMY ... born Dec. 27, 1994 ... Major: Public Relations & Communication Studies.

Defensive

Year	G/GS	Solo	Asst.	Total	Sacks	TFL	\mathbf{FF}	FR	PBU	Int.	QBP
2014	10/0	6	11	17	0.0/0	2.0/7	1	1	0	0	2
Total	10/0	6	11	17	0.0/0	2.0/7	1	1	0	0	2

33 Detric Bing-Dukes

ILB, RFr., 6-0, 230 Atlanta, Ga. / Tucker HS

2014: Redshirted ... member of the scout team ... recipient of the Col. Robert L. Jackson Family Scholarship.

High School: Tucker, coached by Bryan Lamar ... PrepStar Magazine three-star prospect and All-Southeast Region ... ESPN.com four-star prospect, #102 ranked OLB nationally, #102 overall prospect

in the state of Georgia ... Rivals.com four-star prospect, #19 ranked ILB nationally, #25 overall prospect in the state of Georgia ... Scout.com three-star prospect, #14 ranked MLB nationally, #30 overall prospect in the state of Georgia, #145 overall player in the Southeast region ... 247 sports.com three-star prospect, #21 ranked ILB nationally, #42 overall prospect in the state of Georgia ... DawgPost #30 overall player in Georgia ... Atlanta Journal-Constitution 2013 Class AAAAA First Team All-State Defense ... Georgia Sports Writers Association 2013 Class AAAAA First Team All-State Defense ... helped lead Tucker to a 14-1 record in 2013, finishing the regular season undefeated as Class AAAAA Region 6 Champs, ended the season as state runner-up, falling to State Champion Creekside 52-28 in the state Finals ... played a large roll in Tucker's 2012 season recording 80 total tackles and five sacks, helping the Tigers to advance to the quarterfinals of the state playoffs before falling to Northside Warner Robins 23-20.

Personal: DETRIC SOLOMON BING-DUKES ... born March 26, 1996 ... Major: Health Promotion







Jeb Blazevich 83

TE. So., 6-5, 248 Charlotte, N.C. / Charlotte Christian HS

2014: Freshman All-SEC Team ... UGA Newcomer of the Year Award ... played in 13 games making 10 starts ... 18 receptions, 269 yards, 2 TDs ... started in the last 10 regular season games ... had team's longest reception of the season (50 yards vs. Vanderbilt thrown by Todd Gurley) ... caught three passes - two for TDs - at Kentucky ... led team with

three catches for 86 yards vs. Vanderbilt ... caught two passes for 26 yards in his first career start vs. Troy ... recorded first career reception for nine yards vs. No. 16 Clemson ... recipient of the Roger F. and Michael A. Kahn Football Scholarship ... UGA J. Reid Parker Director of Athletics Honor Roll.

High School: Charlotte Christian, coached by Jason Este ... PrepStar Magazine four-star prospect, Top 300 All-American, #7 ranked TE and #151 overall player in the country ... ESPN.com four-star prospect, #2 TE nationally, #7 ranked player in North Carolina ... Rivals.com four-star prospect, #6 TE nationally, #6 ranked player in North Carolina, #181 overall prospect nationally ... 247sports.com four-star prospect, #11 TE nationally, #15 ranked player in North Carolina ... Scout.com four-star prospect and #4 TE in the country, #72 player in the southeast, #191 overall player in the country ... DawgPost #8 player in North Carolina ... 32 catches for 441 yards and five touchdowns during his senior season for Charlotte Christian ... finished his four-year varsity career with 104 receptions for 1,520 yards and 15 touchdowns ... 85 total tackles, including 20.5 TFL, and eight sacks as a senior ... helped lead Charlotte Christian to back-to-back NCISAA Division I State Championships as a junior and senior, including an undefeated record in 2013 ... participated in the 2014 Under Armour All-America game.

Personal: JOHN EDGAR BLAZEVICH ... born Aug. 18, 1995 ... Major: Risk Management and Insurance.

Receiving											
Year	G/GS	Rec.	Yards	Per/Rec.	Per/Gm.	TD	LG				
2014	13/10	18	269	14.9	20.7	2	50 VAN				
Total	13/10	18	269	14.9	20.7	2	50 VAN				

	Kick Returns										
Year	Ret.	Yards	Avg	TD	LG						
2014	1	5	5.0	0	5 GT						
Total	1	5	5.0	0	5 GT						



37 **Devin Bowman**

CB, Sr., 6-0, 182 Rossville, Ga. / Ridgeland HS

Career Highs: 4 tackles (2x), last at Arkansas in 2014

*1 interception vs. Vanderbilt in 2014

2014: Played in 12 games making eight starts ... 19 tackles, 12 solo tackles, one interception ... tied a career high with four tackles at Arkansas ... careerhigh four tackles vs. Vanderbilt, also recorded his first career interception and returned it 63 yards

for a touchdown ... recipient of the Irvin M. Wofford Football Scholarship. 2013: Played in nine games ... recipient of the Irvin M. Wofford Football Scholarship.

2012: Played in 13 games making one start ... two tackles in games against Buffalo and Georgia Southern ... earned the first start of his career against Buffalo ... recipient of the Irvin M. Wofford Football Scholarship ... earned Athletic Director's Honor Roll distinction for fall semester.

2011: Earned Athletic Director's Honor Roll distinction for fall semester ... redshirted ... recipient of the Irvin M. Wofford Football Scholarship.

High School: Ridgeland, coached by Mark Mariakis ... SuperPrep All-Dixie team ... Georgia State High School All-Star game North team ... Scout.com three-star prospect, #38 CB in the country ... Rivals.com three-star recruit, #42 athlete, #33 player in Georgia ... ESPN.com four-star recruit, #12 cornerback ... career statistics include 1,567 yards rushing, 503 yards receiving, 18 TDs five TDs on special teams returns, seven interceptions (two for TDs) ... led Ridgeland to three straight 6AAA region championships in 2008-09-10 and a 27-3 three-year record.

Personal: DEVIN R. BOWMAN ... Born Jan. 26, 1992 ... brother Adarius is a WR in the Canadian Football League ... brother Michael was a WR at the Univ. of Alabama ... Major: Housing.

-			
D	efei	nsiv	e

Year	G/GS	Solo	Asst.	Total	Sacks	TFL	$\mathbf{F}\mathbf{F}$	FR	PBU	Int.	QBP
2012	13/1	5	4	9	0.0/0	0.0/0	0	0	0	0	0
2013	9/0	0	0	0	0.0/0	0.0/0	0	0	0	0	0
2014	12/8	12	7	19	0.0/0	0.0/0	0	0	3	1	1
Total	34/9	17	11	28	0.0/0	0.0/0	0	0	3	1	1



11 Keyon Brown

DT, RFr., 6-3, 249 Wauchula, Fla. / Hardee County HS

2014: Redshirted ... member of the scout team ... recipient of the Drake Family Football Scholarship. **High School:** Hardee County, coached by Buddy Martin ... 2014 Semper Fidelis All-American ... PrepStar Magazine four-star prospect, Top 150 Dream Team, #9 ranked DE and #106 ranked player in the country ... ESPN.com four-star prospect, #19 ranked DE nationally, #33 overall prospect in

the state of Florida, #97 overall player in the Southeast region, ESPN Top 300 prospect, #185 overall prospect nationally ... Rivals.com four-star prospect, #91 overall prospect nationally, #14 overall prospect in the state of Florida ... 247sports.com four-star prospect, #7 ranked WDE nationally, #23 overall prospect in the state of Florida, #147 overall prospect nationally ... Scout.com four-star prospect, #19 ranked DE nationally, #22 overall prospect in Florida, #62 overall prospect in the southeast ... helped lead the Wildcats to an 11-2 record and a district championship in 2013 where they advanced to the quarterfinals of the state playoffs ... recorded 79 total tackles, 16 tackles for loss, and 6 sacks and also forced two fumbles and recovered one which he returned 56 yards for a touchdown in 2013 ... named to the MaxPreps 2013 Florida Preseason All-State Team ... two-sport athlete at Hardee County, three year contributor at PF for the varsity basketball team.

Personal: KALAEP KEYON BROWN ... born Sept. 28, 1995 ... Major: Business.



70 Aulden Bynum

OT, RSo., 6-5, 268 Valdosta, Ga. / Valwood HS

2014: Recipient of the Crosswy-Mackey Families Football Scholarship.

2013: Redshirted ... enrolled at UGA in January ... earned Athletic Director's Honor Roll distinction for spring semester ... recipient of the Crosswy-Mackey Families Football Scholarship.

High School: Valwood, coached by Ashley Henderson ... PrepStar All-Southeast Region ... Fox

Sports NEXT three-star prospect, #65 OT in the country ... Dawg Post #7 OT and #69 overall prospect in Georgia ... Rivals.com three-star player, #40 OT nationally, #38 overall prospect in Georgia ... ESPN.com three-star player, #47 OT nationally, #55 overall prospect in Georgia ... 247Sports three-star player, #39 OT nationally, #53 overall prospect in Georgia ... helped lead Valwood to a 14-0 record during his senior season.

Personal: AULDEN MITCHELL BYNUM ... born Sept. 14, 1994 ... Major: Agribusiness.





Lorenzo Carter

OLB, So., 6-6, 242 Norcross, Ga. / Norcross HS

Career Highs: 9 tackles at Kentucky in 2014 *2.5 sacks at Kentucky in 2014 *3.5 tackles for loss at Kentucky in 2014

2014: UGA Newcomer of the Year Award ... played in 13 games making five starts ... 41 total tackles, seven tackles for loss, four and a half sacks ... one

fumble recovery ... team-best eight tackles, including

a sack, against No. 21 Louisville in the Belk Bowl ... named SEC Defensive Lineman of the Week for his performance at Kentucky ... career-high nine tackles, 2.5 sacks, and 3.5 tackles for loss at Kentucky in his first collegiate start ... first career sack at No. 23 Missouri ... three tackles at No. 24 South Carolina, also recovered a fumble ... Recipient of the Don Leebern, Jr. & Don Leebern, III Scholarship.

High School: Norcross, coached by Keith Maloof ... American Family Insurance USA Today All-USA First Team ... Parade Magazine All-America first team ... member of the Atlanta Journal-Constitution 2013 Super 11 and Class AAAAAAAII State Team ... named to the Georgia Sports Writers Association All-State Class AAAAA First Team Offense ... PrepStar five-star prospect, Top 150 Dream Team, #1 ranked DE and #2 ranked overall player in the country ... Rivals.com four-star prospect, #36 player nationally, #3 DL nationally, #4 player in the state ... Scout.com five star prospect, #23 player nationally, #5 DE nationally, #1 player in the state ... 247Sports.com five-star prospect, #20 player nationally, #2 DE nationally, #2 player in the state ... ESPN.com fivestar prospect, #14 player nationally, #3 DE nationally, #2 player in the state ... played in the Under Armour All-American Game ... finished his senior season with 132 tackles, including 40 tackles for losses and six sacks ... led his team to a 13-2 record and a state championship.

Personal: LORENZO LEMUEL CARTER ... born Dec. 10, 1995 ... Major: Psychology.

Defensive

Year G/GS Solo Asst. Total Sacks TFL FF FR PBU Int. OBP 4.5/367.0/41 0 13/5 18 23 41 0 4.5/36 7.0/41 0 **Total** 13/5 0 18 18 23 41



45 Reggie Carter

ILB. Jr., 6-1, 228 Snellville, Ga. / South Gwinnett HS

Career Highs: 7 tackles vs. Charleston Southern in 2014

2014: Played in 12 games ... 28 total tackles ... career-high seven tackles vs. Charleston Southern ... five tackles vs. Florida ... four tackles vs. No. 16 Clemson ... recipient of the David C. Cooper Family Football Scholarship and the Harry Leroy

Dukes Football Scholarship ... SEC Academic Honor Roll.

2013: Played in eight games, making one start ... eight tackles ... four tackles, including a TFL, vs. North Texas ... enrolled at UGA in January ... seven tackles and an interception in the G-Day Game ... Athletic Director's Honor Roll ... recipient of the David C. Cooper Family Football Scholarship ... SEC Academic Honor Roll.

High School: South Gwinnett, coached by John Small ... PrepStar All-Southeast Region ... Rivals.com and Scout.com four-star recruit ... 2012 Georgia Sports Writers Association All-State Class AAAAAA first-team defense ... 2012 Atlanta Journal-Constitution Class AAAAAA All-State defense ... Fox Sports NEXT four-star prospect, #9 MLB and #195 overall prospect in the country ... Dawg Post #1 MLB and #16 overall prospect in Georgia ... ranked as #15 linebacker in the country and No. 22 overall prospect in the state of Georgia by Rivals.com ... 247sports.com three-star player, #23 ILB in the country, #33 player in Georgia ... ESPN three-star

player, #32 ILB in the country, #57 player in the state.

Personal: REGGIE WENDALL CARTER, JR. ... born Sept. 20, 1994 ... Major: Management.

Defensive

Year	G/GS	Solo	Asst.	Total	Sacks	TFL	\mathbf{FF}	FR	PBU	Int.	QBP
2013	8/1	2	6	8	0.0/0	0.5/1	0	0	0	0	0
2014	12/0	18	10	28	0.0/0	0.5/2	0	0	1	0	0
Total	20/1	20	16	36	0.0/0	1.0/3	0	0	1	0	0



27 Nick Chubb

TB, So., 5-10, 220 Cedartown, Ga. / Cedartown HS

Career Highs: 266 rushing yards vs. No. 20 Louisville in 2014

*Long rush of 83 yards vs. Charleston Southern in

*2 rushing TDs (4x), last vs. No. 20 Louisville in

*2 total TD (5x), last vs. No. 20 Louisville in 2014 *Long TD rush of 83 yards vs. Charleston Southern

in 2014

- *38 rushing attempts at No. 23 Missouri in 2014
- *5 receptions vs. Florida in 2014
- *59 receiving yards vs. Florida in 2014
- *Long reception of 27 yards vs. No. 9 Auburn in 2014
- *1 receiving TD (2x), last vs. Florida in 2014
- *Long receiving TD of 20 yards vs. Tennessee in 2014

Career: 8 - 100 yard rushing games

2 - 200 yard rushing games

2015: Recipient of Coffee County Hustle Award at the end of spring practice. 2014: SEC Freshman of the Year ... Coaches All-SEC First Team ... AP SEC Freshman of the Year ... AP First Team All-SEC ... Freshman All-SEC Team ... 247Sports True Freshman All-America Team ... FWAA Freshman All-America ... UGA Newcomer of the Year Award ... Phil Steele's First Team All-SEC ... Phil Steele's Freshman All-America ... played in 13 games making eight starts ... 1,547 rushing yards and 14 TDs ... his 1,547 rushing yards is tied for fourth most in a single season in school history ... second in the SEC with 119.0 rushing yards per game ... averaged 7.1 yards per carry, which ranks first among the SEC's top-10 rushers ... 18 receptions for 213 vards and 2 TDs ... named SEC Freshman of the Week five times and SEC Offensive Player of the Week once ... after moving in to a starting role, had eight straight games with at least 100 yards rushing - the first to do that since Herschel Walker in 1982 ... 12th Bulldog in school history to rush for 1,000 yards in a season ... tallied a career-high and bowl record and SEC bowl record 266 rushing yards on 33 carries vs. No. 20 Louisville in the Belk Bowl, the second best total in a game school history ... Belk Bowl MVP ... 129 yards rushing and a TD vs. No. 16 Georgia Tech ... SEC Freshman of the Week for the fifth time after he rushed for 113 yards and two touchdowns on nine carries vs. Charleston Southern, including an 83-yard TD run - the longest TD run by a UGA player since Tim Worley vs. Florida in 1985 ... named SEC Freshman of the Week for the fourth time after he rushed for 144 yards and two touchdowns on 19 carries and had two catches for 48 yards vs. No. 9 Auburn ... named SEC Freshman of the Week after he rushed for 170 yards, including a career-long 55 yard rush, and a touchdown on 13 carries at Kentucky ... finished with 215 total yards (156 rushing, 59 receiving) vs. Florida ... named Maxwell Award Player of the Week, SEC Offensive Player of the Week, Athlon Sports National Freshman of the Week and CFPA Hon. Mention RB of the Week after he rushed for 202 yards on 30 carries with 2 TDs at Arkansas ... in his first career start, rushed for 143 yards and a touchdown on 38 carries and caught four passes for 31 yards at No. 23 Missouri and was named SEC Co-Freshman of the Week for the second straight week ... named SEC Co-Freshman of the Week after he rushed for 78 yards and a touchdown, including a 33-yard TD run, on eight carries vs. Vanderbilt ... caught first career pass - a 20-yard TD catch - and also rushed for 32 yards vs. Tennessee ... rushed for 70 yards on four carries, including a 47-yard TD run vs. No. 16 Clemson ... recipient of the Rebecca and Leon Farmer,





III Scholarship ... added to the Maxwell Award Watch List at midseason ... UGA J. Reid Parker Director of Athletics Honor Roll.

High School: Cedartown, coached by Scott Hendrix ... American Family Insurance Pre-Season USA Today All-USA Team and All-USA Georgia Team ... Parade Magazine All-America honorable mention ... Atlanta Journal-Constitution 2013 Super 11 and Class AAAA All-State Team ... Georgia Sports Writers Association All-State Class AAAA First Team Offense ... PrepStar Magazine four-star prospect, Top 150 Dream Team, #11 ranked RB and #89 ranked player in the country ... Rivals.com four-star prospect, #43 player nationally, #6 RB nationally, #3 player in the state ... Scout. com four-star prospect, #53 player nationally, #9 RB nationally, #2 player in the state ... 247Sports.com five-star prospect, #17 player nationally, #4 RB nationally, #1 player in the state ... ESPN.com four-star prospect, #63 player nationally, #7 RB nationally, #4 player in the state ... DawgPost #2 overall player in Georgia ... played in the U.S. Army All-American Game ... led team to 9-2 record during senior year with 2,690 yards rushing and 41 touchdowns ... as a junior led state in rushing with 2,721 yards and 38 TDs. Personal: NICHOLAS JAMAAL CHUBB ... born Dec. 27, 1995 ... Major: Athletic Training.

Rushing											
Year	G/GS	Att.	Yards	Per/Att.	Per/Gm.	TD LG					
2014	13/8	219	1,547	7.1	119.0	14 83 CSU					
Total	13/8	219	1,547	7.1	119.0	14 83 CSU					
	Receiving										
Year	G/GS	Rec.	Yards	Per/Rec.	Per/Gm.	TD LG					
2014	13/8	18	213	11.8	16.4	2 27 AUB					
Total	13/8	18	213	11.8	16.4	2 27 AUB					

Nick Chu	bb Gam	e-By-Game
----------	--------	-----------

2014	G/GS	Att.	Yds	TD	Lg	Rec	Yds	TD	LG
Clemson	1/0	4	70	1	47	0	0	0	0
at S. Carolina	2/0	4	34	0	23	0	0	0	0
Troy	3/0	4	10	0	5	0	0	0	0
Tennessee	4/0	11	32	0	9	1	20	1	20
Vanderbilt	5/0	8	78	1	33	2	11	0	7
at Missouri	6/1	38	143	1	18	4	31	0	12
at Arkansas	7/2	30	202	2	43	1	8	0	8
vs. Florida	8/3	21	156	1	39	5	59	1	18
at Kentucky	9/4	13	170	1	55	0	0	0	0
Auburn	10/5	19	144	2	20	2	48	0	27
Charleston So.	11/6	9	113	2	83	0	0	0	0
Georgia Tech	12/7	25	129	1	65	3	36	0	24
vs. Louisville	13/8	33	266	2	82	0	0	0	0
Total	13/8	219	1,547	14	83	18	213	2	27



19 Kennar Daniels-Johnson

FS, Sr., 6-2, 192 Miami, Fla. / East Ridge HS / Gulf Coast (Miss.) C.C.

2014: Played in two games ... recipient of the Tommy Reeder Football Scholarship. 2013: Redshirted ... recipient of the Tommy Reeder Football Scholarship.

Prep School: Gulf Coast (Miss.) CC, coached by Steven Campbell ... Rivals.com three-star prospect, #94 among JUCO prospects nationally ... 247sports.com three-star recruit, #133 among

JUCO prospects, #10 ranked JUCO CB \dots Fox Sports NEXT three-star prospect ... in 2012 ad 34 tackles and three pass break-ups ... as a freshman he played for Reedley College in Reedley, Calif., he later transferred to Gulf Coast (Miss.) CC for the 2012 campaign.

High School: East Ridge, coached by Bud O'Hara ... Honorable Mention for Orlando Sentinel's Central Florida Super60 ... as a senior had 92 tackles, five interceptions, three forced fumbles, eight pass break-ups and a touchdown ... competed in long jump and 4x100 relay on track and field team. Personal: KENNAR DAVONN DANIELS-JOHNSON ... born Dec. 18, 1992 ... Major: Sociology.

Defensive

Year	G/GS	Solo	Asst.	Total	Sacks	TFL	FF	FК	PBU	Int.	QBP
2014	2/0	0	0	0	0.0/0	0.0/0	0	0	0	0	0
Total	2/0	0	0	0	0.0/0	0.0/0	0	0	0	0	0



35 Aaron Davis

CB, RSo., 6-1, 190 Locust Grove, Ga. / Luella HS

Career Highs: 7 tackles (2x), last vs. No. 21 Louisville in 2014

*1 interception vs. No. 16 Clemson in 2014

*1 fumble recovery vs. Troy in 2014

2015: Named Outstanding Walk-On at conclusion of spring practice.

2014: Played in 12 games making 10 starts ... 40 total tackles, 24 solo stops, one interception and

one fumble recovery ... tied career high with seven tackles vs. No. 21 Louisville in the Belk Bowl ... career-high seven tackles, all solo, vs. Tennessee ... recovered first career fumble vs. Troy and returned it 11 yards ... four tackles and an interception in UGA debut vs. No. 16 Clemson ... named Outstanding Defensive Walk-on at the conclusion of spring practice ... SEC Academic Honor Roll.

2013: Redshirted.

High School: Luella, coached by Nic Vasilchek ... set a team record for receptions (14) and receiving yards (151) in a game ... 2012 "Step-Up Player of the Year" ... GHSA Region 2-AAAAA Honorable Mention ... 2012 Coca-Cola Academic and Athletic Excellence Award ... 2012 state finalist in the 4x100-meter relay and 4x400 relay on the track ... graduated Summa Cum Laude and as an AP Scholar ... member of Beta Club and Student Council. Personal: AARON TREMAINE DAVIS ... born Oct. 18, 1994 ... Major: Finance ... brother Dewayne Davis Jr. also chose to attend UGA.

Defensive

Year	G/GS	Solo	Asst.	Total	Sacks	TFL	$\mathbf{F}\mathbf{F}$	FR	PBU	Int.	QBP
2014	12/10	27	13	40	0.0/0	1.0/1	0	1	5	1	1
Total	12/10	27	13	40	0.0/0	1.0/1	0	1	5	1	1



James Davis 16

FS, Sr., 5-11, 197 Baconton, Ga. / Baconton Charter

2014: Member of the scout team.

High School: Baconton Charter, coached by Glenn Palmer ... named team MVP ... his jersey has been retired ... named Region 1-A Academic Player of the Year ... father, James, played football at Fort Valley State University ... James Jr. also played baseball and ran track and cross country at Baconton Charter.

Personal: JAMES DAVIS ... born May 4, 1993 ... Major: Agricultural Engineering.



85 Jordan Davis

TE, RSo., 6-4, 235 Thomson, Ga. / Thomson HS

Career Highs: 2 receptions vs. Charleston Southern in 2014

*42 receiving yards vs. Charleston Southern in

*Long reception of 24 yards vs. Charleston Southern in 2014

2014: Played in six games ... three receptions for 66 yards ... two catches for 42 yards vs. Charleston

Southern ... 24-yard catch for first career reception vs. Florida ... recipient of the Dr. Archie Sime and Bettye Rushton Family Athletic Scholarship. 2013: Redshirted ... recipient of the Dr. Archie Sime and Bettye Rushton





Family Athletic Scholarship.

High School: Thomson, coached by Milan Turner ... PrepStar All-Southeast Region ... Rivals.com three-star prospect, #19 TE nationally, #33 ranked player in the state of Georgia ... Fox Sports NEXT three-star prospect, #15 TE in the country ... DawgPost #1 TE and #32 overall prospect in Georgia ... 247sports.com three-star prospect, #13 TE nationally, #30 ranked player in the state of Georgia ... ESPN.com three-star prospect, #15 TE nationally, #85 ranked player in the state of Georgia ... 2012 All-CSRA ... 2011 Augusta Chronicle Second Team All-Area ... helped Thomson to a 12-1 record in 2012 ... seven catches for 102 yards and a touchdown as a senior.

Personal: JORDAN MARCANTHONY DAVIS ... born March 10, 1995 ... Major: Sport Management.

	Receiving												
Year	G/GS	Rec.	Yards	Per/Rec.	Per/Gm.	TD	LG						
2014	6/0	3	66	22.0	11.0	0	24 UF						
Total	6/0	3	66	22.0	11.0	0	24 UF						



Reggie Davis 81

FLK, Jr., 6-0, 170 Tallahassee, Fla. / Lincoln HS

Career Highs: 3 receptions vs. Appalachian State

*134 receiving yards vs. North Texas in 2013 *Long reception of 98 yards vs. North Texas in

*1 receiving TD vs. North Texas in 2013

*Long TD reception of 98 yards vs. North Texas in 2013

*7 punt returns vs. No. 16 Clemson in 2014

*37 punt return yards vs. No. 16 Clemson in 2014

*Long punt return of 51 yards vs. Troy in 2014

*51 kickoff return yards vs. No. 6 LSU in 2013

*Long kickoff return of 29 yards vs. Florida in 2014

*Three kickoff returns vs. No. 6 LSU in 2013

2015: Named Offensive Most Improved Player at conclusion of spring practice. 2014: Played in 13 games making one start ... six receptions for 63 yards ... all six of his receptions were for first downs ... 12 punt returns for 95 yards ... three kickoff returns for 49 yards ... served as a team captain vs. Tennessee ... recipient of the Evans Family Football Scholarship.

2013: Played in 11 games ... 11 catches for 257 yards and a touchdown, led team in punt returns (14) and punt return yards (46); returned four kickoffs for 69 yards ... career-high three catches for 58 yards vs. App. State ... two catches for 134 yards vs. North Texas, including a 98-yard TD reception on first career catch, the longest offensive play in UGA history; was named SEC Freshman of the Week ... recipient of the Evans Family Football Scholarship. High School: Lincoln, coached by Yusuf Shakir ... Rivals.com four-star prospect, #27 WR nationally, #36 ranked player in Florida, #230 overall prospect nationally ... Fox Sports three-star prospect, #110 WR in country ... 247sports.com three-star prospect, #74 WR nationally, #85 ranked player in Florida ... ESPN.com four-star prospect, #45 WR nationally, #52 ranked player in Florida, #293 overall prospect nationally ... nominated for Army All-American game ... set Lincoln's record for most receiving touchdowns in a game (3) ... helped lead Lincoln to a 12-2 record and berth in Class 7A state championship as a senior ... 32 catches for 486 yards and four touchdowns as a senior, and 13 carries for 85 yards and a touchdown ... also ran track and helped lead the Trojans 4x100 relay team to a State Championship in 2012. Personal: REGINALD CAMERON DAVIS ... born Nov. 22, 1995 ... Major: Criminal Justice.

	Receiving													
Year	G/GS	Rec.	Yards	Per/Rec.	Per/Gm.	TD	LG							
2013	11/0	11	257	23.4	23.4	1	98 NT							
2014	13/1	6	63	10.5	4.8	0	18 UF							
Total	24/1	17	320	18.8	13.3	1	98 NT							
	Punt Returns													
Year	Ret.	Yards	Avg	TD L	G									
2013	14	46	3.3	0 17 M	ΙZ									
2014	12	95	8.6	0 51 TRO	Y									
Total	26	141	5.4	0 51 TRO	\mathbf{Y}									

	Kickoff Returns											
Year	Ret.	Yards	Avg	TD	LG							
2013	4	69	17.2	0	19 LSU							
2014	3	49	16.3	0	29 UF							
Total	7	118	16.9	0	29 UF							



Josh Dawson

DE, Sr., 6-4, 273 Tucker, Ga. / Tucker HS

Career Highs: 8 tackles vs. Charleston Southern

*1 sack vs. No. 16 Clemson in 2014

*2 fumble recoveries vs. Tennessee in 2014 2015: Recipient of Hugh Hendrix Memorial Award at conclusion of spring practice. 2014: Played in 13 games making four starts ...

17 total tackles ... tied for the team lead with two

fumble recoveries, including one for a touchdown ... registered a careerhigh eight tackles vs. Charleston Southern which led the team ... recovered two fumbles, including one for what proved to be the game-winning touchdown, vs. Tennessee ... posted a career-high three tackles and recorded his first career sack vs. No. 16 Clemson ... recipient of the Peter and Kay Amann Football Scholarship and the Charles G. Rood Football Scholarship. 2013: Played in 12 games, making one start ... registered eight tackles on the season, including one for a loss ... recipient of the Charles G. Rood Football Scholarship.

2012: Played in 13 games ... had two-tackle performances against Florida Atlantic and Vanderbilt ... recipient of the Col. Robert L. Jackson Family

High School: Tucker, coached by Franklin Stephens ... SuperPrep All-America and All-Dixie Teams ... 2011 Offense-Defense All-American Bowl Team ... Scout.com four-star prospect, #27 DE nationally, #19 prospect in the state ... Rivals.com four-star prospect, #20 DE nationally, #20 overall prospect in Georgia ... ESPN.com three-star prospect, #44 DE nationally 247Sports three-star prospect, #27 ranked DE nationally, #30 ranked overall player in the state of Georgia ... 2011 Atlanta Journal-Constitution Class AAAA All-State Team ... 2010 and 2011 Georgia Sports Writers Association Class AAAA All-State first team ... helped lead Tucker to 2011 GHSA State Championship ... as a junior recorded 45 tackles, including 16 sacks. Personal: JOSHUA FLOYD DAWSON ... Born Jan. 10, 1994 ... Major: Communication Studies.

	Defensive													
Year	G/GS	Solo	Asst.	Total	Sacks	TFL	$\mathbf{F}\mathbf{F}$	FR	PBU	Int.	QBP			
2012	13/0	2	3	5	0.0/0	1.5/2	0	0	0	0	3			
2013	12/1	3	5	8	0.0/0	1.0/2	0	0	1	0	0			
2014	13/4	9	8	17	1.0/7	4.0/11	0	2	0	0	2			
Total	38/5	14	16	30	1.0/7	6.5/15	0	2	1	0	5			



James DeLoach 89

DT, Sr., 6-3, 284 Millen, Ga. / Jenkins County HS

Career Highs: 3 tackles vs. Troy in 2014 **2014:** Played in seven games ... six total tackles ... set a career high with three tackles vs. Troy ... named Most Improved Defensive Player at the conclusion of spring practice. **2013:** Played in five games ... finished the season with four tackles ... had two tackles against Vanderbilt ... recipient of the Statesboro

Bulldog Club Football Scholarship.

2012: Played in 13 games ... had a pair of tackles against Georgia Tech ... recipient of the Statesboro Bulldog Club Football Scholarship. High School: Jenkins County, coached by Chuck Conley ... SuperPrep All-Dixie Team ... ESPN.com four-star prospect ... Rivals.com threestar prospect, ranked #50 overall in the state of Georgia ... Scout.com three-star prospect, ranked as #74 DE nationally ... 247Sports three-star



prospect, #37 ranked DE nationally, #46 ranked overall player in the state of Georgia ... teammate of DT Jonathan Taylor who also signed with Georgia ... recorded eight sacks while playing in just four games his junior season, missed most games due to a broken arm.

Personal: JAMES DeLOACH III ... born Feb. 13, 1994 ... Major: Criminal Justice & Sociology.

Defensive

Year	G/GS	Solo	Asst.	Total	Sacks	TFL	FF	FR	PBU	Int.	QBP
2012	13/0	0	4	4	0.0/0	0.0/0	0	0	0	0	2
2013	5/0	2	2	4	0.0/0	0.0/0	0	0	0	0	0
2014	7/0	2	4	6	0.0/0	0.5/1	0	0	0	0	0
Total	25/0	4	10	14	0.0/0	0.5/1	0	0	0	0	2



Brendan Douglas 22

TB, Jr., 5-11, 215 Augusta, Ga. / Aquinas HS

Career Highs: 17 carries at Vanderbilt in 2013 *84 rushing yards at Vanderbilt in 2013 *Long rush of 17 yards vs. No. 6 South Carolina

in 2013 *1 rushing TD (4x), last vs. Florida in 2014

*Long rushing TD of 15 yards at No. 23 Missouri in 2014

*6 receptions vs. No. 25 Missouri in 2013

*43 receiving yards vs. No. 25 Missouri in 2013

*Long reception of 37 yards vs. Nebraska in 2013

*1 TD reception vs. No. 25 Missouri in 2013

*Long TD reception of 7 yards vs. No. 25 Missouri in 2013

*2 kickoff returns at No. 24 South Carolina in 2014

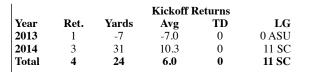
*Long kickoff return of 11 yards vs. No. 24 South Carolina in 2014 2015: Recipient of Hugh Hendrix Memorial Award at conclusion of spring practice.

2014: Played in 12 games ... 230 yards rushing and 2 TDs ... 66 yards on a team-high 12 carries vs. Charleston Southern ... 65 rushing vards and a TD at No. 23 Missouri ... 47 rushing yards vs. Troy ... recipient of the Griffin Athletic Scholarship and the Aubrey Cecil Rhodes Football Scholarship. **2013:** Played in 12 games and rushed for 345 yards and three touchdowns on 84 carries and caught 13 passes for 172 yards and a touchdown ... led the team with 12 rushing attempts vs. Kentucky for 59 yards ... had a teamhigh 84 rushing yards on 17 carries at Vanderbilt ... led the team with 14 carries for 70 yards rushing to go along with a team-best six receptions for 43 yards and a touchdown vs. No. 25 Missouri ... rushed for 25 yards and a touchdown on 10 carries, and had one reception for 32 yards at Tennessee ... rushed for 31 yards on five carries vs. No. 6 South Carolina, including a 17-yard run on his first career rushing attempt ... recipient of the Griffin Athletic Scholarship.

High School: Aquinas, coached by Matt LeZotte ... Scout.com two-star prospect ... Rivals.com three-star prospect, #5 FB nationally ... ESPN.com three-star prospect, #4 FB nationally, #148 overall prospect in Georgia ... 247Sports two-star prospect, #13 FB nationally, #174 overall prospect in Georgia ... 2011 and 2012 Atlanta Journal-Constitution Class A All-State, 2011 Offensive Player of the Year ... 2012 Georgia Sports Writers Association Class A First Team All-State ... rushed for 1,424 yards and 22 touchdowns as a senior, following a 1,569-yard, 27-touchdown junior campaign ... also played linebacker on defense.

Personal: MICHAEL BRENDAN DOUGLAS ... born July 14, 1994 ... Major: Management.

	Rushing											
Year	G/GS	Att.	Yards	Per/Att.	Per/Gm.	TD	LG					
2013	12/0	84	345	4.1	28.8	3	21 UF					
2014	12/0	55	230	4.2	19.2	2	15(3x)					
Total	24/0	139	575	4.1	24.0	5	21 UF					
			R	eceiving								
Year	G/GS	Rec.	Yards	Per/Rec.	Per/Gm.	TD	LG					
2013	12/0	13	172	13.2	14.3	1	37 NEB					
2014	12/0	1	-5	-5.0	-0.4	0	0 CSU					
Total	24/0	14	167	11.9	7.0	1	37 NEB					





65 Jake Edwards

OG, RFr., 6-4, 284 Franklin, Ga. / Heard County HS

2014: Redshirted ... recipient of the Heyward Allen Football Scholarship.

High School: Heard County, coached by Tim Barron ... PrepStar Magazine three-star prospect and All-Southeast Region ... ESPN.com three-star prospect, #46 ranked OT nationally, #54 overall prospect in the state of Georgia, #291 overall player in the Southeast region ... Rivals.com three-star

prospect, #46 overall prospect in the state of Georgia ... Scout.com threestar prospect, #41 ranked OG nationally, #52 overall prospect in the state of Georgia ... 247sports.com three-star prospect, #28 ranked OG nationally, #46 overall prospect in the state of Georgia ... DawgPost #52 overall player in Georgia ... Atlanta Journal- Constitution 2013 Class AA First Team All-State Offense ... Georgia Sports Writers Association 2013 Class AA First Team All-State Offense ... helped lead Heard County to a 10-2 record and a second consecutive Class AA Region 5 Championship his senior season, advanced to the second round of the State Playoffs before falling to Jefferson High School 61-57 ... played a large role in the 2012 season that saw the Braves win the first 11 games of the season, including a Region Championship, before falling in the second round of the state playoffs.

Personal: JAKE EDWARDS ... born Nov. 8, 1995 ... Major: Turfgrass Management.



44 Cameron Faulkner

FB, Sr., 5-11, 232 Snellville, Ga. / Brookwood HS

2014: Played in one game ... saw first career action vs. Troy.

College: Attended Bethel University (Tenn.) for two years ... helped lead the Wildcats to a pair of Western Division Mid-South Conference championships.

High School: Brookwood, coached by Mark Crews ... part of 2010 GHSA 5-A state champion-

ship team ... named Gwinnett County Player of the Month ... part of Leadership Council.

Personal: CAMERON DAVID FAULKNER ... mother, Mary Beth Faulkner. also chose UGA after high school ... born Dec. 30, 1992 ... Major: Manage-



31 Shattle Fenteng

CB, Sr., 6-2, 185 Loganville, Ga. / Grayson HS / Hutchinson (Kan.) CC

2014: Played in one game ... recipient of the David William Moorman Football Scholarship. Junior College: Hutchinson (Kan.) CC, coached by Rion Rhoades ... PrepStar Magazine 3-star prospect and JUCO All-American ... ESPN.com 4-star prospect, No. 1 ranked CB prospect ... Rivals.com 4-star prospect ... 247sports.com, Scout.com 3-star prospect, #43

JUCO prospect nationally, #3 ranked CB prospect, #9 overall prospect in Kansas ... recorded 27 tackles, eight passes defended, four INTs and two fumble recoveries in 2013 ... amassed 57 total tackles, 16 pass breakups, four INTS and two tackles for loss in his first season at Hutchinson in 2012.



High School: Grayson, coached by Mickey Conn ... helped lead the Rams to the Georgia 5A State Championship and an undefeated 15-0 season in 2011.

Personal: SHATTLE FENTENG ... born July 2, 1993 ... Major: Sociology.



84 Leonard Floyd

OLB, Jr., 6-4, 231 Eastman, Ga. / Dodge County / Hargrave Military

Career Highs: 10 tackles at Arkansas in 2014 *2 sacks (2x), last vs. No. 16 Clemson in 2014 *1 fumble recovery at Arkansas in 2014 2015: 2015 Lott IMPACT Trophy Watch List. 2014: AP Honorable Mention All-SEC ... voted team's defensive MVP ... played in 12 games making 11 starts ... 55 tackles, 8.5 tackles for loss, team-best six sacks ... captain vs. Arkansas ... set career high

with 10 tackles at Arkansas, also had a sack and a fumble recovery ... led team with four quarterback pressures at No. 23 Missouri, also had a sack and a forced fumble ... tied career high with two sacks vs. No. 16 Clemson and forced a fumble ... Phil Steele's Preseason Third Team All-America ... Phil Steele's Preseason First Team All-SEC ... Athlon Sports Preseason All-SEC Second Team ... recipient of the Hugh Hendrix Memorial Award for defense at the conclusion of spring practice, given annually to the player who most strains his potential ... recipient of the Milton "Red" Leathers Football Scholarship. 2013: Played in 13 games, making eight starts ... SEC All-Freshman Team ... Phil Steele's Freshman All-America First Team ... finished his freshman season with 55 tackles, 9.5 tackles for loss and a team-high 6.5 sacks ... tied his career-high with eight tackles vs. Nebraska in the TaxSlayer.com Gator Bowl ... four tackles, including a sack, and had a forced fumble vs. Kentucky ... seven tackles vs. Vanderbilt ... then-career-high eight tackles, including one sack, vs. No. 6 LSU ... recipient of the Milton "Red" Leathers Football Scholarship. Prep School: Hargrave Military Academy ... Rivals.com four-star prospect ... 247sports.com four-star prospect, #4 overall prep school prospect nationally, #4 ranked player in the state of Virginia ... Fox Sports NEXT four-star prospect, #18 DE and #142 overall prospect in the country ... Dawg Post #11 overall prospect in Georgia ... helped lead Hargrave to a 7-3 record in 2012. High School: Dodge County, coached by Rex Hodges ... SuperPrep All-Dixie Team ... Scout.com four-star prospect, #18 DE nationally, #142 overall prospect nationally, #11 player in the state ... Rivals.com four-star prospect, #13 DE nationally, #177 overall prospect nationally, #12 overall prospect in Georgia ... ESPN.com four-star prospect, #28 DE nationally ... 247Sports four-star prospect, #123 ranked overall player nationally, #10 ranked OLB nationally, #11 ranked overall player in Georgia ... Atlanta Journal-Constitution Class AA All-State Team ... Georgia Sports Writers Association Class AA All-State first team ... as a junior recorded 81 tackles, including 14 for a loss and six sacks, as well as 549 receiving yards and three touchdowns at tight end.

Personal: LEONARD CORNILUS FLOYD ... born Sept. 8, 1992 ... Major: Sociology.

Defensive													
Year	G/GS	Solo	Asst.	Total	Sacks	TFL	$\mathbf{F}\mathbf{F}$	FR	PBU	Int.	QBP		
2013	13/8	34	21	55	6.5/55	9.5/63	2	0	1	0	22		
2014	12/11	21	34	55	6.0/50	8.5/56	3	1	0	0	17		
Total	25/19	55	55	110	12.5/105	18.0/119	5	1	1	0	39		



69 Trent Frix

SN, Jr., 6-0, 211 Calhoun, Ga. / Calhoun HS / Air Force Academy

2014: Member of the scout team ... SEC Academic Honor Roll.

2013: Played in six games ... handled long snapping duties against Clemson, North Texas, LSU, Tennessee, Missouri and Vanderbilt.

College: Attended the Air Force Academy prep school for a year before transferring to UGA. High School: Calhoun, coached by Hal Lamb

... helped lead Calhoun to GHSA AA state titles in football and baseball ... named to the All-Area team as a senior ... part of Yellow Jacket football team that won region championships from 2008-11 ... posted a 4.0 GPA at Calhoun ... member of the National Honor Society and the Beta Club ... also played basketball and baseball.

Personal: TRENTON NATHANIEL FRIX ... brother of former Bulldog snapper (2009-12) and Academic All-American Ty Frix and son of Mitch Frix who lettered as Georgia's snapper in 1981-82 ... born March 8, 1993 ... Major: Risk Management and Insurance.



53 Lamont Gaillard

OG, RFr., 6-2, 298 Fayetteville, N.C. / Pine Forest HS

2014: Redshirted ... member of the scout team ... recipient of the Quinton Lumpkin Football Scholarship ... UGA J. Reid Parker Director of Athletics Honor Roll.

High School: Pine Forest, coached by Bill Sochovka ... 2014 Under Armour All-American ... PrepStar Magazine four-star prospect, Top 150 Dream Team, #5 ranked DT and #53 overall player

in the country ... ESPN.com four-star prospect, #4 ranked DT nationally, #3 overall prospect in the state of North Carolina, #32 overall prospect in the Southeast region, ESPN Top 300 prospect, #55 overall prospect nationally ... Scout.com four-star prospect, #13 ranked DT nationally, #4 overall player in North Carolina, #46 overall prospect in the Southeast region, #147 overall prospect nationally ... 247sports.com four-star prospect, #10 ranked OT nationally, #8 overall prospect in the state of North Carolina, #140 ranked overall prospect nationally ... Rivals.com three-star prospect, #14 ranked overall player in the state of North Carolina ... named to the 2013 Mid South All Conference First Team, recording 82 tackles in his senior season helping Pine Forest to a 10-2 record, finishing second in its division and earning a second consecutive playoff appearance ... was voted onto the 2013 NCPreps.com 4A Pre-Season All-State Team ... named to the 2012 Mid South All Conference First Team after recording 108 total tackles, seven tackles for loss, and four sacks in his junior campaign, helping to lead the Trojans to a 7-5 record and a playoff berth after a 1-10 2011 season. Personal: LAMONT ROCKARIUS GAILLARD ... born Feb. 8, 1996 ...

Major: Sport Management



51 Jake Ganus

ILB. Sr., 6-2, 227 Chelsea, Ala. / Chelsea HS / UAB

Career Highs: 13 tackles at East Carolina in 2013 2015: Transferred to UGA after elimination of the football program at UAB... registered four tackles, including one for a loss, in the G-Day Game. 2014 (UAB): Ranked first on team in tackles for second season in a row, totaling 70 stops, including 47 solo tackles ... was named second-team All-Conference USA by league's head coaches

after conclusion of regular season ... ranked No. 2 in C-USA in tackles for loss (16.5) and tackles for loss average (1.38) ... was No. 7 in Conference USA in sacks with 6.0 ... recorded season-high 11 tackles at SEC foe Arkansas and had 10 tackles against C-USA champion Marshall ... returned a fumble 56 yards for a touchdown against Louisiana Tech for first collegiate touchdown.

2013 (UAB): Was team leader in tackles with 93, including 58 solo hits ... also paced Blazers in tackles for loss with 8.0 (-21 yards) ... recorded one interception (vs. East Carolina) ... forced a fumble in season opener at Troy ... registered double-digit tackles in three games (Troy, Marshall and East Carolina) ... season-high 13 stops at ECU, with 12 against Marshall and 11 in season opener at Troy ... named to Conference USA Commissioner's Honor Roll.

2012 (UAB): Played in all 12 games as a freshman and started 10 of those ... ranked No. 4 on the team in tackles with 63 stops, including 36 solo hits ... recorded a season-high 10 tackles in home game vs. Tulsa ... also regis-



tered nine tackles in three different games (Ohio State, East Carolina and Tulane) ... finished season with 3.5 tackles for loss and one forced fumble (vs. Tulane) ... notched his first collegiate interception in road game at South Carolina ... named to Conference USA Commissioner's Honor Roll and also was a recipient of the C-USA Academic Medal (3.6 GPA or higher).

High School: Attended Chelsea High just south of Birmingham ... saw action on both sides of the ball for Chelsea but earned most of his notoriety as an outstanding quarterback for the Hornets ... passed for 1,058 yards and rushed for 1,491 yards as a senior ... passed for nine touchdowns and ran for 22 scores ... named the Shelby County Player of the Year by the Shelby County Reporter ... also contributed 44 tackles on the defensive side for Chelsea ... helped team reach Class 5A state playoffs ... earned spot on Birmingham News All-Metro Team as Athlete ... named to 2011 Birmingham News All-Shelby Team as an Athlete as a senior ... listed as No. 49 prospect in state by Scout.com and also was named honorable mention all-state by Scout.com ... as a junior, he was named honorable mention All-Shelby County by Shelby County Reporter ... passed for 1,673 yards and 16 touchdowns his junior year ... also a standout on Chelsea basketball team, eclipsing 1,000-point mark for career in January, 2012 ... member of National Honor Society in 2010 and 2011.

Personal: JACOB BEAU GANUS ... born March 22, 1993 ... Major: Management.

	Defensive												
Year	G/GS	Solo	Asst.	Total	Sacks	TFL	FF	FR	PBU	Int.	QBP		
2012	12/10	36	27	63	0.0/0	3.5/8	0	1	3	1	0		
2013	12/11	58	35	93	0.0/0	8.0/21	1	0	1	1	1		
2014	12/11	47	23	70	6.0/46	16.5/71	0	1	1	0	0		
Total	36/32	141	85	226	6/0/46	28/100	1	2	5	2	1		

Defensive



36 Devin Gillespie

CB, Jr., 5-10, 179 Grayson, Ga. / Grayson HS

Career Highs: 1 tackle (2x), last vs. Charleston Southern in 2014

2014: Played in five games ... two total tackles ... tied a career high with one tackle vs. Charleston Southern ... recorded his first career tackle vs. Troy ... SEC Academic Honor Roll ... UGA J. Reid Parker Director of Athletics Honor Roll.

2013: Member of the scout team ... earned Athletic

Director's Honor Roll distinction for spring semester ... named to SEC Academic Honor Roll.

2012: Redshirted ... member of the scout team.

High School: Grayson, coached by Mickey Conn ... set a school record for all-purpose yards (3,400 ... helped lead the Rams to the 2011 GHSA AAAAA state championship ... was named a team captain and the team's Top Scholar Athlete ... earned four varsity letters in football ...aAlso competed for Grayson's track team ... was an Honor's Graduate.

Personal: RICHARD DEVIN GILLESPIE ... born May 6, 1993 ... Major: Criminal Justice.

Defensive

Year	G/GS	Solo	Asst.	Total	Sacks	TFL	\mathbf{FF}	FR	PBU	Int.	QBP
2014	5/0	2	0	2	0.0/0	0.0/0	0	0	0	0	0
Total	5/0	2	0	2	0.0/0	0.0/0	0	0	0	0	0



88 Jackson Harris

TE, Fr., 6-6, 247 Columbia, Tenn. / Columbia Central HS

2015: Enrolled at UGA in January. High School: Columbia Central, coached by Howard Stone ... named PrepStar Magazine #225 ranked player nationally in the PrepStar Top 300 All-American ... Rivals.com four-star prospect, #9 TE nationally, #10 player in the state of Tennessee ... ESPN four-star prospect, #212 player nationally, #5 TE nationally, #8

player in the state of Tennessee ... 247Sports.com four-star prospect,

#192 player nationally, #5 TE nationally, #7 player in the state of Tennessee ... Scout.com four-star prospect, #170 ranked overall player in the country, #6 ranked TE nationally, #2 in the South, #5 ranked overall player in Tennessee ... named to the 2015 Tennessean All-Midstate team ... played in the 2015 Semper Fidelis All-American Game ... gained over 1200 yards receiving and nine touchdowns his senior season for Columbia.

Personal: JACKSON HARRIS ... born Feb. 28, 1997 ... Major: Mechanical Engineering



80 Charlie Hegedus

WR, Jr., 6-2, 202 Marietta, Ga. / Lassiter HS / NC State

Career Highs: 2 receptions at Maryland in 2012 *32 receiving yards at North Carolina in 2012

*1 receiving TD at North Carolina in 2012

*Long reception of 32 yards at North Carolina in

*Long TD reception of 32 yards at North Carolina in 2012

2014: Redshirted ... transferred from NC State ...

UGA J. Reid Parker Director of Athletics Honor Roll.

2013 (NC State): Played in seven games ... one reception at Boston Col-

2012 (NC State): Played in 13 games making one start ... Academic All-ACC ... Nine receptions ... one of two true freshmen to start a game for the NC State; started in the regular season finale ... caught his first career touchdown at North Carolina.

High School: Lassiter, coached by Jep Irwin ... totaled 69 catches for 1,156 yards and 12 touchdowns as a senior ... earned all-county honors ... team advanced to the state semifinals ... also ran the 100 and 200-meter dash for the track team, winning the Region 5-AAAAA 100 meters ... played in the Georgia North-South game.

Personal: CHARLES STEPHEN HEGEDUS ... born May 5, 1993 ... Major: Management

Receiving G/GS TD Year Rec. Yards Per/Rec. Per/Gm. 2012 13/1 9 116 12.9 8.9 1 32 UNC 2013 0 0 BC 7/0 1 -1 -1.0-0.1**Total** 20/1 10 115 11.5 **32 UNC**



Quayvon Hicks

FB, Sr., 6-2, 251 Blackshear, Ga. / Pierce County HS

Career Highs: 4 carries vs. No. 6 South Carolina in 2013

*38 rushing yards at No. 8 Clemson in 2013

*Long rush of 37 yards at No. 8 Clemson in 2013

*1 rushing TD (3x), last vs. Charleston Southern

*Long TD rush of 33 yards vs. Charleston Southern

in 2014

*2 receptions at Vanderbilt in 2013

*38 receiving yards at No. 8 Clemson in 2013

*Long reception of 38 yards at No. 8 Clemson in 2013

*Long kickoff return of 16 yards at Kentucky in 2014

*14 kickoff return yards at Kentucky in 2014

*Two kickoff returns at Kentucky in 2014

2014: Charlie Trippi Most Versatile Player Award ... played in 13 games making six starts ... 85 yards rushing and two TDs on nine carries ... four receptions for 31 yards ... three kickoff returns for 26 yards ... career-long TD rush of 33 yards vs. Charleston Southern ... rushed three times for 30 yards and a touchdown at No. 24 South Carolina ... recipient of the Brad K. and Anissa H. Johnson Family Trust Football Scholarship.

2013: Played in 13 games, making six starts ... rushed for 72 yards and had 67 receiving yards ... had a career-high two catches at Vanderbilt ... made







first career start vs. No. 6 South Carolina, and rushed for 28 yards on four carries and grabbed one catch for 23 yards ... rushed for 37 yards on his first career attempt, and also recorded first career reception for 38 yards at No. 8 Clemson ... named Most Improved Offensive Player at the conclusion of spring practice ... recipient of the Brad K. and Anissa H. Johnson Family Trust Football Scholarship.

2012: Played in 12 games, mostly on special teams ... recipient of the Richard Young Football Scholarship.

High School: Pierce County, coached by Sean Pender ... SuperPrep All-Dixie Team ... Scout.com three-star prospect, #3 FB nationally, #27 player in the state ... Rivals.com three-star prospect, #2 FB nationally, #45 overall prospect in Georgia ... ESPN.com three-star prospect, #64 ATH nationally ... 247sports.com #2 ranked FB nationally, #31 overall prospect in Georgia ... 2011 Georgia Athletic Coaches Association North-South All-Star Team ... participated in 2011 Under Armour All-American Football Combine ... saw playing time at defensive end, nose tackle, linebacker, tight end and fullback ... also competed on wrestling and track teams ... as defensive end, recorded 60 tackles, four sacks, and seven tackles for loss ... averaged four yards per carry and scored one TD as RB ... lead blocker for seven rushing TDs ... All-Region second team as DL.

Personal: QUAYVON DEONTE HICKS ... Born July 17, 1994 ... Major: Consumer Economics.

			R	ushing			
Year	G/GS	Att.	Yards	Per/Att.	Per/Gm.	TD	LG
2013	13/6	10	72	7.2	5.5	1	37 CLEM
2014	13/6	9	85	9.4	6.5	2	33 CSU
Total	26/12	19	157	8.3	4.1	3	37 CLEM
			Re	ceiving			
Year	G/GS	Rec.	Yards	Per/Rec.	Per/Gm.	TD	LG
2013	13/6	5	67	13.4	5.2	0	38 CLEM
2014	13/6	4	31	7.8	2.4	0	13 MIZ
Total	26/12	9	98	10.9	2.6	0	38 CLEM
			Kicko	off Returns			
Year	Ret.	Yards	Avg	g TD	LG	r	
2013	0	0	-	0	-	-	
2014	3	26	8.7	0	16 UK		
Total	3	26	8.7	0	16 UK		



GEORGIA

2015

75 Kolton Houston

OT, Sr., 6-5, 285 Buford, Ga. / Buford HS

2015: Offensive MVP at conclusion of spring practice

2014: Played in 13 games making 13 starts ... helped Georgia rush for 257.8 yards per game, which ranked first in the SEC ... served as a team captain in two games ... recipient of the Leon Farmer Athletic Scholarship ... granted a sixth year of eligibility by the NCAA.

2013: Played in 13 games, making six starts ... part of an offense that ranked No. 2 in passing in the SEC and generated at least 23 points in 12 games and 400 yards in 12 games ... granted reinstatement by the NCAA in July after three years under suspension following routine NCAA drug testing which detected a banned substance medically administered following shoulder surgery in high school ... recipient of the Leon Farmer Athletic Scholarship.

2012: Named offensive recipient of the Coffee County Hustle Award at the conclusion of spring practice.

2011: Earned team's Coffee County Hustle Award for Offense at the conclusion of spring practice ... recipient of the Roger F. and Michael A. Kahn Football Scholarship.

2010: Redshirted as a member of the scout team ... recipient of the Louis S. Sohn Jr., Football Scholarship ... earned Athletic Director's Honor Roll distinction for summer semester ... graduated early and enrolled at UGA in January, 2010.

High School: Buford, coached by Jess Simpson ... named to the 2010 Under Armour All-American game ... named a PrepStar All-American ...

SuperPrep All-Dixie Team ... selected for the Atlanta Journal Constitution 2009 Georgia's Super 11, Class AA All-State, and ranked 26th in the 2009 AJC Top 50 ... 2009 Georgia Sports Writers Association Class AA All-State first team ... ranked No. 3 offensive guard prospect by ESPN ... member of ESPNU150 ... ranked No. 21 offensive guard by Rivals.com ... Rivals.com Georgia Midseason Top 100 for 2010 ... Scout.com four-star player ranked #6 OG in the country, #73 overall players in the South, and #15 player in Georgia ... helped lead Buford High School to its third straight Class AA state championship in 2009 ... 2008 Georgia Sports Writers Association AA All-State ... 2008 First Team All-Area.

Personal: KOLTON MATTHEW HOUSTON ... born July 25, 1991 ... Major: Consumer Economics.



57 John Huff

ILB, Sr., 6-1, 218 Watkinsville, Ga. / Oconee County HS / Gainesville State

2014: Member of the scout team ... UGA J. Reid Parker Director of Athletics Honor Roll.

Gainesville State (Fall 2011-Spring 2013): Presidential Leadership Scholar ... Student Government Association ... member of the Renaming Committee for the consolidation of Gainesville State and North Georgia College and State University (now known as the University of North Georgia).

High School: Oconee, coached by Mitch Olson ... 2010 Special Teams Player of the Year ... "Warrior of the Week" twice ... helped lead the baseball team to the 2010 AAA Final Four after claiming the 8-AAA championship ... captain of 2011 8-AAA Traditional and Duals wrestling titles after he won the region meet and took seventh at state ... 2011 Individual Area Traditional Placer and Individual East Sectionals Placer in wrestling... 2010 All-County wrestler ... 2009-10 Wrestling Coaches Hustle Award ... graduated with College Prep and Technology/Career Prep Seals with Distinction ... participated in the Early Childhood Education Internship Program at Oconee ... has gone on four mission trips with the Watkinsville First United Methodist Church. Personal: JOHN WILLIAM HUFF ... born Feb. 23, 1993 ... Major: Agricultural Education ... father, Dr. Kelly Huff, was a part of Georgia's football team and played golf at Dalton Junior College ... mother, Rita Huff, played basketball and softball at Wesley College (Miss.).



59 Jordan Jenkins

OLB, Sr., 6-3, 253 Hamilton, Ga. / Harris County HS

Career Highs: 8 tackles (2x), last vs. Arkansas in 2014

*2 sacks (2x) last vs. Vanderbilt in 2013 **2014:** UGA Most Improved Player of the Year ...
Phil Steele's Third Team All-SEC ... played in 13
games making 13 starts ... 70 total tackles, nine
and a half tackles for loss, five sacks ... second on
team in both tackles for loss and sacks ... tied for

the team lead with two fumble recoveries ... named captain for two games ... tied a career high with eight tackles vs. Florida ... named one of 15 semi-finalists for the Butkus Award ... set a career high with eight tackles at Arkansas, he also recorded a sack and forced a fumble ... set a career high with seven tackles vs. Vanderbilt, led the team with five quarterback pressures ... tied for the team lead with two tackles for loss and one sack vs. Tennessee, also led the team with six pressures ... set a career high with six tackles vs. No. 16 Clemson ... Preseason Coaches' All-SEC Second Team ... Preseason Media Days All-SEC Second Team ... Phil Steele's Preseason Second Team All-SEC ... Athlon Sports Preseason All-SEC Second Team ... recipient of the Green-Sands Football Scholarship and the Ken & Jody Jackson Family Football Scholarship.

2013: Played in 13 games, making 13 starts ... had 45 tackles on the season, including a team-high 12 tackles for loss, two fumble recoveries and one forced fumble ... voted to the All-SEC Coaches' Second Team ... named to





Phil Steele's All-SEC Second Team ... named one of the team captains for the Auburn game ... had four tackles, including one sack, at No. 7 Auburn ... made five tackles, including two sacks vs. Vanderbilt ... had one sack vs. No. 6 LSU ... notched six tackles, including two TFLs, vs. North Texas ... had four tackles, including one TFL, vs. No. 6 South Carolina ... had a career-high five tackles, including one TFL, against No. 8 Clemson ... named to preseason watch list for the Butkus Award ... named to Preseason Media Days All-SEC Second Team, Athlon Preseason All-SEC Second Team and Phil Steele's Preseason All-SEC Third Team ... recipient of the Ken & Jody Jackson Family Football Scholarship and the Green-Sands Football Scholarship.

2012: Played in 14 games making six starts and had 31 tackles and was second on the team with five sacks ... recipient of team's Newcomer of the Year Award ... had two tackles and a sack at Auburn ... notched a sack and forced a fumble vs. Tennessee ... had two sacks vs. Vanderbilt ... had three tackles vs. Florida Atlantic ... had four tackles and a critical fumble recovery at Missouri ... recipient of the Vincent J. and Barbara Dooley Scholarship. High School: Harris County, coached by Tommy Parks ... SuperPrep Elite 50, All-America, and All-Dixie Teams ... ESPNU Top 150 ... PrepStar 150 ... Scout.com five-star player, #5 DE and #19 overall prospect in the country, #1 ranked prospect in the state ... Rivals.com four-star player, #6 DE and #56 prospect in the country, #3 player in the state ... ESPNU four-star player, #8 DE in the country, #32 player in the region, #7 player in the state ... 247sports.com four-star player, #5 DE and #28 overall prospect in the country, #1 player in Georgia ... named to the Atlanta Journal-Constitution Super 11 and Class AAAA All-State Team ... Georgia Sports Writers Association Class AAAA first-team ... participated in the Under Armor All-American game.

Personal: JORDAN MONTAE JENKINS ... born July 1, 1994 ... Major: Risk Management and Insurance.

Defensive

Year	G/GS	Solo	Asst.	Total	Sacks	\mathbf{TFL}	FF	FR	PBU	Int.	QBP
2012	14/6	18	13	31	5.0/25	8.0/30	1	1	2	0	23
2013	13/13	30	15	45	5.0/33	12.0/62	1	2	2	0	23
2014	13/13	32	38	70	5.0/44	9.5/57	2	2	1	0	24
Total	40/32	80	66	146	15.0/102	29.5/149	4	5	5	0	70



38 Clay Johnson

FLK, Jr., 6-1, 170 Calhoun, Ga. / Calhoun HS

2015: Named Outstanding Walk-On at conclusion of spring practice ... four receptions for 48 yards in the G-Day Game.

2014: Played in two games ... led the Black team with five catches for 75 yards in the G-Day Game ... SEC Academic Honor Roll.

2013: Member of the scout team ... named Outstanding Offensive Walk-On at the conclusion of

spring practice.

2012: Redshirted ... member of the scout team.

High School: Calhoun, coached by Hal Lamb ... captain for the Calhoun team that finished with a national No. 1 ranking in 2011 and the GHSA A state title ... named to the 2011 Ga. Sports Writers All Sports Team Defense and received the 2011 Tri-Sport Athlete Award ... earned the 2011-12 NW Ga. Tip-Off Club Athletic Award and the 2011 Golden Helmet Award ... won four region football titles with the Yellow Jackets as his team were the state runner-ups in 2008-10 ... named the Best Young Receiver at the 2008 Furman QB/WR Camp ... played basketball for four years, tennis three years, track two years and baseball for a year ... won the 2010 and 2011 region team titles in track and the 2010 region crown in tennis ... earned the 2010-11 Hustle Award in basketball ... qualified for the state track meet with his 4x400-meter relay partners in 2011 ... member of National Beta Club, Key Club, FCA and the National Honors Society ... named the 2009 Most Outstanding Math Student.

Personal: CLAYTON JAMES JOHNSON ... born Sept. 28, 1993 ... Major: Middle School Education.

18 Jesse Jones



SS. Sr., 6-0, 191 Alto, Ga. | Habersham Central HS

2014: Member of the scout team.

2013: Member of the scout team.

2012: Earned Athletic Director's Honor Roll distinction for fall semester.

2011: Redshirted ... earned Athletic Director's Honor Roll distinction for fall semester.

High School: Habersham Central, coached by Gene Cathcart/Stuart Cunningham ... All-Region selection

as a senior ... Best Defensive Lineman Award for 2010 season ... also competed on baseball and basketball teams ... member of Key Club, Chess Club, FCA and Community Bank and Trust Student Advisory Board ... recipient of Spanish Award, Leadership Award and on Honor Roll at Habersham Central. Personal: JESSE JONES ... born June 16, 1993 ... mother Andrea Jones played college basketball at Hartnell College (Ca.) ... grandfather Maxie Skinner was All-American basketball player at Piedmont College ... Major: International Affairs.



42 Tim Kimbrough

ILB, Jr., 6-0, 226 Indianapolis, Ind. / Warren Central HS

Career Highs: 5 tackles (2x), last vs. Charleston Southern in 2014

2015: Named defensive Most Improved Player at conclusion of spring practice.

2014: UGA Most Improved Player of the Year ... played in 13 games ... 32 total tackles and one tackle for loss ... tied a career high with five tackles vs. Charleston Southern ... tied for the

team-lead with four tackles at No. 23 Missouri ... set a career high with five tackles vs. Vanderbilt ... set a career high with four tackles vs. No. 16 Clemson ... recipient of the Paul & June Martin Football Scholarship.

2013: Played in 11 games ... registered five tackles, including one for a loss ... recipient of the Paul and June Martin Football Scholarship.

High School: Warren Central, coached by Steve Tutsie ... PrepStar All-America Team ... Fox Sports NEXT four-star player, #5 ILB and #93 overall prospect in the nation, #2 overall prospect in Indiana ... Rivals. com four-star player, #3 overall prospect in Indiana, #150 overall prospect nationally ... ESPN.com four-star player, #11 ILB nationally, #5 overall prospect in Indiana, #34 overall prospect regionally ... 247sports.com fourstar player, #10 ILB in the country, #4 player in Indiana, #217 in 247Sports Top247 ... selected to participate in the 2013 Army Bowl ... named to the 2012 MaxPreps All-American Football Team ... Indianapolis Star Indiana Mr. Football runner-up in 2012 ... named the Indianapolis Star Super Team Player of the Year ... had 90 solo tackles, 43 assisted tackles, 12 tackles for loss, four sacks, eight quarterback pressures, four forced fumbles and two fumble recoveries during his senior season in 2012.

Personal: TIMOTHY LAMONT KIMBROUGH, JR. ... born Oct. 29, 1994 ... Major: Criminal Justice.

Defensive

Detensive											
Year	G/GS	Solo	Asst.	Total	Sacks	TFL	FF	FR	PBU	Int.	QBP
2013	11/0	3	2	5	0.0/0	1.0/2	0	0	0	0	0
2014	13/0	17	15	32	0.0/0	1.0/3	0	0	0	0	0
Total	24/0	20	17	37	0.0/0	2.0/5	0	0	0	0	0



54 Brandon Kublanow

C, Jr., 6-3, 282 Marietta, Ga. / Walton HS

2015: Recipient of Hugh Hendrix Memorial Award at conclusion of spring practice. **2014:** Played in 13 games making 13 starts ... helped Georgia rush for 257.8 yards per game, which ranked first in the SEC ... made first career start in season-opener vs. No. 16 Clemson ... recipi-



2013: Played in nine games ... recipient of the William J. MacKenna Football

High School: Walton, coached by Rocky Hidalgo ... PrepStar All-America Team ... Fox Sports NEXT four-star prospect, 11 OG and #256 overall prospect in the country ... Dawg Post #1 OG and #21 overall prospect in Georgia ... Rivals.com four-star player, #2 center nationally, #15 overall prospect in Georgia, #155 overall prospect nationally ... ESPN.com four-star player, #2 center nationally, #15 overall prospect in Georgia, #69 overall prospect regionally ... 247sports.com four-star player, #5 center in the country, #21 player in Georgia ... Atlanta Journal-Constitution Super 11 and Class AAAAAA All-State first team ... Georgia Sports Writers Association All-State first team ... also played defensive tackle at Walton.

Personal: BRANDON HOWARD KUBLANOW ... born April 5, 1995 ... Major: Real Estate.



13 Jonathan Ledbetter

DE, Fr., 6-4, 251 Tucker, Ga. / Tucker HS

2015: Enrolled at UGA in January... had seven tackles for the Black Team in the G-Day Game. High School: Tucker, coached by Bryan Lamar ... Named to the PrepStar Magazine five star prospect, #56 ranked player in the country on its Top 150 Dream Team ... Rivals.com 4-star prospect, #48 player nationally, #6 player in the state ... ESPN four-star prospect, #62 player nationally, #10 DT

nationally, #9 player in the state ... 247Sports.com 4-star prospect, #113 player nationally, #9 DT nationally, #10 player in the state ... Scout.com #91 player nationally, #10 DT nationally, #3 ranked DT in the South, #11 player in the state ... DawgPost #11 ranked overall player in Georgia ... 2014 Ga. Sports Writers Association All-State Class AAAAA hon.mention ... participated in the 2015 Under Armour All-America Game ... helped lead Tucker to a 10-3 record during his senior season, including two wins in the 6A state playoffs. Personal: JONATHAN LEROY LEDBETTER ... born Sept. 12, 1997 ... Major: Biology ... brother of Bulldog tight end Joseph Ledbetter.



GEORGI,

88 Joseph Ledbetter

DE, Jr., 6-4, 240 Atlanta, Ga. / Tucker HS / Pfeiffer Univ.

2014: Member of the scout team recipient of the Jeff & Stacy Rothenberger Family Football Scholarship.

Pfeiffer Univ: Played basketball for two years, averaging five rebounds and four points each of those seasons.

High School: Tucker, coached by Franklin Stevens ... named to the DeKalb County All-Star

basketball team ... played one season of basketball for Oak Hill Academy's varsity team as a junior after playing his first two seasons at Tucker ... returned to play his senior season at Tucker.

Personal: JOSEPH LEROY LEDBETTER ... born July 11, 1993 ... Major: Sociology ... Father, Joseph, played football at Virginia Tech ... brother of Bulldog defensive lineman Jonathan Ledbetter.



Football Scholarship.

66 Hunter Long

C, Sr., 6-4, 303 Memphis, Tenn. / Briarcrest Christian

2014: Played in nine games ... helped Georgia rush for 257.8 yards per game, which ranked first in the SEC ... recipient of the Louis S. Sohn Jr. Football Scholarship.

2013: Played in two games ... recipient of the Louis S. Sohn Jr. Football Scholarship.

2012: Redshirted ... sustained a foot injury in preseason camp ... recipient of the Louis S. Sohn Jr. 2011: Played in three games ... recipient of the Louis S. Sohn Jr. Football Scholarship.

High School: Briarcrest Christian, coached by Major Wright ... PrepStar All-Southeast Region team ... SuperPrep All-Dixie team ... 2010 Tennessee Sports Writers Association Division II-AA All-State team ... Rivals.com three-star player, 18th ranked player in Tennessee ... Scout.com three-star prospect, #41 OG nationally ... ESPN.com #18 OG nationally.

Personal: HUNTER LONG ... his father, Tim Long, played offensive line at Memphis and for three NFL teams ... older brother Austin Long played for the Bulldogs from 2009-12 ... born Dec. 29, 1992 ... Major: Sociology.



43 Tommy Long

OLB, Jr., 6-2, 231 Marietta, Ga. / Wheeler HS

2014: Member of the scout team ... UGA J. Reid Parker Director of Athletics Honor Roll.

2013: Earned Athletic Director's Honor Roll distinction for spring semester ... Named to SEC Academic Honor Roll ... SEC Academic Honor Roll.

2012: Redshirted ... Member of the scout team.

High School: Wheeler, coached by Michael Collins ... Earned All-County honors as a junior ... Se-

lected to play in the Cobb County Senior Bowl ... Also played lacrosse and tennis and was on the wrestling team at Wheeler ... Finished fourth at the state wrestling tournament as a senior ... Member of National Honor Society and Beta Club.

Personal: TOMMY LONG ... Born Dec. 17, 1993 ... Major: Finance & Economics



4 Keith Marshall

TB, Jr., 5-11, 212 Raleigh, N.C. / Millbrook HS

Career Highs: 20 carries at No. 6 LSU in 2013

*164 rushing yards vs. Tennessee in 2012

*Long rush of 75 yards vs. Tennessee in 2012 *Long TD run of 75 yards vs. Tennessee in 2012.

*2 rushing TDs (2x), last vs. Georgia Tech in 2012

*3 receptions (2x), last vs. North Texas in 2013

*1 receiving touchdown (2x), last vs. No. 6 South Carolina in 2013

*Long touchdown reception of 24 yards vs. No. 16 Nebraska in 2012

*Long reception of 48 yards vs. No. 6 South Carolina in 2013

*54 receiving yards vs. No. 6 South Carolina in 2013

Career: Three 100-yard rushing games

2014: Played in three games ... 24 yards rushing on 12 carries ... five carries vs. Troy before leaving the game with an injury in the fourth quarter and has missed the last 10 games ... Preseason Coaches' All-SEC Third Team ... Preseason Media Days All-SEC Third Team ... Recipient of the Vickie and Leon Farmer Scholarship and the Michael A. Kahn Family Football Scholarship ... SEC Academic Honor Roll ... UGA J. Reid Parker Director of Athletics Honor Roll.

2013: Played in five games, making one start ... sustained a season-ending torn ACL at Tennessee on Oct. 5 ... finished the season with 246 yards rushing and six touchdowns on 56 carries, in addition to eight receptions for 111 yards and a receiving touchdown ... started at Tennessee, and rushed for 33 yards on five carries before he sustained a season-ending injury in the first quarter ... rushed for 96 yards on a career-high 20 carries vs. No. 6 LSU ... ran for 58 yards on seven carries and caught two passes for 54 yards, including his second career TD catch vs. No. 6 South Carolina ... rushed for 43 yards on a career-high 16 carries at No. 8 Clemson ... named to preseason watch list for the Doak Walker Award ... named to Preseason Media Days All-SEC Second Team, Athlon Preseason All-SEC Second Team, Lindy's Preseason All-SEC Third Team and Phil Steele's Preseason All-SEC Fourth Team ... football team representative on the UGA Student-Athlete Advisory Committee (SAAC) ... one of 11 UGA student-athletes inducted into the Student-Athlete Leadership Academy (L.E.A.D.) ... earned Athletic Director's Honor Roll distinction for spring semester ... recipient of the Vickie and Leon Farmer Scholarship ... named to SEC Academic Honor Roll.

2012: Played in 14 games, making one start, had 759 rushing yards on 117 carries and eight touchdowns ... recipient of team's Newcomer of the Year



Award ... in his first career start, had three catches for 39 yards, including a touchdown, and had 75 all-purpose yards vs. No. 16 Nebraska in the Capital One Bowl ... rushed for 105 yards on eight carries, including a 62-yard touchdown run, at Auburn ... led the team with 164 yards rushing (most by a UGA RB since 2009) on 10 carries, including a 75-yard touchdown run and a 72-yard touchdown run vs. Tennessee, and was named the SEC Tri-Freshman of the Week ... 82 yards rushing on 10 carries, including a season-long run of 52 yards, and added two receptions vs. Vanderbilt ... 104 rushing yards and a touchdown on 10 carries vs. Florida Atlantic ... named to the SEC First Year Academic Honor Roll for 2012-13 ... named to Phil Steele Midseason All-SEC Third Team ... enrolled at UGA in January and participated in spring practice ... recipient of the Vickie and Leon Farmer Scholarship.

High School: Millbrook ... SuperPrep Elite 50, All-America, and All-Mid-Atlantic Teams ... Rivals.com four-star prospect, #2 RB nationally, #4 player in North Carolina, #48 overall prospect nationally ... Scout.com five-star prospect, #1 RB and #12 overall player nationally, #2 player in the state ... ESPN.com five-star prospect, #2 RB nationally, #1 player in North Carolina, #1 player in Southeast Region, #5 overall prospect nationally ... 24/7sports. com five-star prospect, #1 RB nationally, #2 player in North Carolina, #21 overall prospect nationally ... ESPNU 150 ... PrepStar five-star prospect, #1 RB nationally and Dream Team 150 (#14) ... MaxPrep five-star prospect, #4 RB nationally and #26 overall prospect nationally ... Athlonsports.com consensus #6 prospect nationally ... The Sporting News #6 overall prospect nationally ... played in the 2012 Under Armour All-American Game ... North Carolina Gatorade Player of the Year ... Cap 8 Conference Offensive Player of the Year ... HighSchoolOT.com Preseason Player of the Year, 1st team All-State and All-Region ... owns Millbrook records for rushing yards in a season and points in a season ... Millbrook career-leader in rushing yards with 4,552 and points with 332 ... as a senior rushed for 1,891 yards and 25 touchdowns on 258 carries, leading Millbrook to a berth in the Class AAAA playoffs ... as a junior rushed for 1,539 yards and 17 rushing TDs leading Millbrook to the first round of the Class AAAA playoffs ... as a sophomore rushed for 1,165 yards and 11 rushing TDs leading Millbrook to the first round of the Class 4A playoffs ... NCHSAA AAAA state 100m champion ... High School Coach:

Personal: WARREN KEITH MARSHALL, JR. ... born Feb. 16, 1994... Major: Human Development and Family Science.

Rushing										
Year	G/GS	Att.	Yards	Per/Att.	Per/Gm.	TD	LG			
2012	14/1	117	759	6.5	54.2	8	75 UT			
2013	5/1	56	246	4.4	49.2	1	28 SC			
2014	3/0	12	24	2.0	8.0	0	5(2x)			
Total	22/2	185	1,029	5.6	46.8	9	75 UT			
			Re	eceiving						
Year	G/GS	Rec.	Ro Yards	eceiving Per/Rec.	Per/Gm.	TD	LG			
Year 2012	G/GS 14/1	Rec. 11		0	Per/Gm. 6.5		LG 24 NEB			
			Yards	Per/Rec.						
2012	14/1	11	Yards 91	Per/Rec. 8.3	6.5	1 2	24 NEB			
2012 2013	14/1 5/1	11	Yards 91 111	Per/Rec. 8.3 13.9	6.5 22.2	1 2	24 NEB 48 SC			



20 Quincy Mauger

FS, Jr., 6-0, 200 Marietta, Ga. / Kell HS

Career Highs: 8 tackles vs. Georgia Tech in 2013 *2 interceptions at No. 23 Missouri in 2014 2014: AP Honorable Mention All-SEC ... played in 13 games making seven starts ... 51 total tackles, 34 solo tackles ... tied for the team lead with four interceptions, tied for fourth-most in the SEC ... recorded his fourth interception of the season vs. Charleston Southern ... recorded his third inter-

ception of the season at Arkansas ... two interceptions at No. 23 Missouri ... recipient of the Richard Young Football Scholarship.

2013: Played in 13 games, making seven starts ... 57 tackles and one interception ... six tackles, including one for a loss, vs. Nebraska in the TaxSlayer.com Gator Bowl ... career-high eight tackles vs. Georgia Tech ... five tackles vs. Kentucky ... five tackles vs. Florida ... tied then-career-high with seven tackles vs. Vanderbilt ... six tackles vs. No. 25 Missouri ... thencareer-high seven tackles vs. Tennessee ... recipient of the Richard Young Football Scholarship ... enrolled at UGA in January.

High School: Kell, coached by Derek Cook ... PrepStar All-Southeast Region ... Rivals.com three-star prospect, #26 safety nationally, #27 ranked player in the state of Georgia ... Fox Sports NEXT three-star prospect, #75 S in the country ... Dawg Post #83 overall prospect in Georgia ... 247sports. com three-star player, #97 safety in the country, #98 player in Georgia ... ESPN.com three-star prospect, #42 safety nationally, #77 ranked player in the state of Georgia ... 2012 Georgia Sports Writers Association Class AAAAA Second Team All-State ... 2012 Atlanta Journal-Constitution Class AAAAA All-State ... Marietta Daily Journal First Team All-County ... GHSA Class AAAAA Region 7 First Team All-Region Defense ... selected for the Cobb County All-Star Senior Bowl ... Played both safety and WR during his senior season, recording 46 total tackles and one interception, and 18 catches for 325 yards and one touchdown ... Helped Kell to a 9-1 record and the Class AAAAA Region 7 Championship ... Recorded 13 solo tackles and two catches for 69 yards and a touchdown in the Region Championship game -- Kell's second Region Championship in three years ... Recorded 108 tackles 5 interceptions, and 5 pass break-ups during his junior season in 2011 ... Helped Kell win the Class AAAA Region 5 Championship in 2010, and go on to make the GHSA Elite Eight.

Personal: QUINCY MAUGER ... born March 4, 1995 ... Major: Risk Management and Insurance.

T 0	
Defei	nsive
Derei	IDI I C

Year	G/GS	Solo	Asst.	Total	Sacks	TFL	$\mathbf{F}\mathbf{F}$	FR	PBU	Int.	QBP
2013	13/7	42	15	57	0.0/0	1.0/6	1	0	0	1	2
2014	13/7	34	17	51	0.0/0	1.0/1	0	0	4	4	2
Total	26/14	76	32	108	0.0/0	2.0/7	1	0	4	5	4



93 Chris Mayes

N, Sr., 6-4, 323 Griffin, Ga. / Spalding HS / Mississippi Gulf Coast CC

Career Highs: 7 tackles vs. Georgia Tech in 2013 *1 sack vs. No. 6 LSU in 2013

2014: Played in eight games ... seven total tackles and one tackle for loss ... recipient of the Bill and Jane Young Football Scholarship.

2013: Played in 11 games, making eight starts ... 31 tackles, including one sack ... for the second consecutive game, tallied a career high in tackles

with seven vs. Georgia Tech ... then-career-high six tackles vs. Vanderbilt ... four tackles, including one sack, vs. No. 6 LSU ... enrolled at UGA in January ... recipient of the Bill and Jane Young Football Scholarship.

Prep School: Mississippi Gulf Coast CC, coached by Steve Campbell ... PrepStar All-Southeast Region Team ... Fox Sports NEXT three-star prospect, #50 DT in country ... 247sports.com three-star player, #111 in JUCO prospects nationally ... recorded 17 tackles, a forced fumble and a fumble recovery for Mississippi Gulf Coast CC in 2011 ... redshirted in 2012. High School: Spalding, coached by Clint Ashmore ... 2010 PrepStar All-Region Team ... SuperPrep All-Dixie team ... PrepStar All-Southeast Region team ... Rivals.com four-star prospect, #26 DT nationally, #22 overall prospect in Georgia ... Scout.com three-star prospect, #50 DT nationally ... ESPN.com four-star prospect, #23 DT nationally ... 2010 Griffin Daily News All-Area DL ... as a senior had 34 total tackles, nine tackles-for-loss, two QB sacks, and two blocked kicks ... as a junior had 32 total tackles, 18 tackles-for-loss, three QB sacks, 10 QB pressures, and 3 blocked kicks in his first year playing organized football ... also lettered in basketball. Personal: CHRISTOPHER BRYAN MAYES ... born Sept. 27, 1991 ... Major: Communication Studies.

Defensive

Year	G/GS	Solo	Asst.	Total	Sacks	TFL	$\mathbf{F}\mathbf{F}$	FR	PBU	Int.	QBP
2013	11/8	14	17	31	1.0/3	1.0/3	0	0	2	0	5
2014	8/0	2	5	7	0.0/0	1.0/1	0	0	0	0	1
Total	19/8	16	22	38	1.0/3	2.0/4	0	0	2	0	6





Shaun McGee

OLB, RSo., 6-3, 232 Snellville, Ga. / Brookwood HS

Career Highs: 1 tackle vs. Troy in 2014 2014: Played in two games ... one total tackle ... made his first career tackle vs. Troy ... recipient of the Bill & Susan Family Football Scholarship. 2013: Redshirted ... recipient of the Bill and Susan Robbins Family football Scholarship.

High School: Brookwood, coached by Mark Crews ... 247sports.com four-star player, #30 OLB in the

country, #25 player in Georgia ... Rivals.com three-star prospect, #26 OLB nationally, #25 prospect in state ... Fox Sports NEXT three-star prospect, #53 DE in country ... Dawg Post #8 DE and #56 overall prospect in Georgia ... ESPN.com three-star prospect, #43 DE nationally, #45 overall player in Georgia ... as a senior recorded 60 tackles and 4 sacks ... participated in Semper Fidelis All-American Bowl.

Personal: SHAUN CHRISTOPHER MCGEE ... born Feb. 24, 1995 ... Major: Criminal Justice.

Defensive

G/GS Solo Asst. Total TFL FF FR PBU Int. OBP Year Sacks 2014 2/0 0.0/00.0/00 2/0 0.0/0 0.0/0**Total**



Isaiah McKenzie

WR, So., 5-8, 170 Miami, Fla. / American Heritage

Career-Highs: 3 receptions vs. Vanderbilt in 2014 *36 receiving yards at No. 24 South Carolina in 2014

*Long reception of 36 yards at No. 24 South Carolina in 2014

*2 rushing attempts vs. Troy in 2014

*54 rushing yards vs. Troy in 2014

*Long rush of 54 yards vs. Troy in 2014

*3 punt returns vs. Tennessee in 2014

*Long punt return of 52 yards vs. Troy in 2014

*53 punt return yards vs. Troy in 2014

*1 punt return for a TD (2x), last at Kentucky in 2014

*Long punt return for a TD of 59 yards at Kentucky in 2014

*116 kickoff return yards at Kentucky in 2014

*Long kickoff return of 90 yards at Kentucky in 2014

*1 kickoff return for a TD at Kentucky in 2014

*Long kickoff return for a TD of 90 yards at Kentucky in 2014

2015: Recipient of Coffee County Hustle Award at conclusion of spring prac-

2014: Tied the school record for most punt returns for a TD (2) and the most TD returns in a season (3) ... UGA Newcomer of the Year Award ... Phil Steele's Third Team All-SEC as a punt returner ... played in 12 games making three starts ... two punts returned for a TD and one kickoff returned for a score ... seven rushes for 78 yards ... six receptions for 67 yards ... became the first player in Georgia history and the 12th in NCAA FBS history to return a kickoff and a punt for a touchdown in the same game against Kentucky; also became the first Bulldog since 1988 to start a game with a kickoff return for a TD; Named SEC Special Teams Player of the Week, CFPA National Punt Returner of the Week, National KR of the Week, National All-Purpose Performer of the Week ... named CFPA National Punt Returner of the Week after he rushed for 54 yards on two carries, and returned a punt 52 yards for a score vs. Troy ... caught one pass for 36 yards and rushed once for eight yards in his first career start at No. 24 South Carolina ... recipient of the Dan M. Post Football Scholarship.

High School: American Heritage, coached by Mike Rumph ... PrepStar All-Southeast Region ... named to the Orlando Sentinel Florida Top 100 ... played in Under Armour All-America Game ... Rivals.com four-star prospect, #35 WR nationally, #42 player in the state ... Scout.com three-star prospect, #37 RB in the country, #132 player in the Southeast, #42 overall player in Florida ... 247Sports.com four-star prospect, #151 player nationally, #23 WR nationally, #23 player in the state ... ESPN.com four-star prospect, #286 player nationally, #36 ATH nationally, #49 player in the state ... finished his senior

season with 41 receptions for 892 yards and seven touchdowns, and carried the ball 22 times for 251 yards and seven touchdowns ... led his team to a 15-1 record his senior season.

Personal: ISAIAH R. MCKENZIE ... born April 9, 1995.

]	Rushir	ıg			
Year	G/GS	Att.	Yards	Per	Ætt.	Per/Gm.	TD	LG
2014	12/3	7	78	1	1.1	6.5	0 -	49 TROY
Total	12/3 7		78	78 11.1		6.5	0	49 TROY
			R	eceivi	ng			
Year	G/GS	Rec.	Yards	Per	/Rec.	Per/Gm.	TD	$\mathbf{L}\mathbf{G}$
2014	12/3	6	67	1	1.2	5.6	0	36 SC
Total	12/3	6	67	1	1.2	5.6	0	36 SC
			Pu	nt Ret	urns			
Year	Ret.	Yards	Avg	TD	LC	T		
2014	19	230	12.1	2	59 UK			
Total	19	230	12.1	2	59 UK			
			Kick	off Re	turns			
Year	Ret.	Yards	Av	/g	TD	LG	r	
2014	11	309	28	.ĭ	1	90 UK		
Total	11	309	28	.1	1	90 UK		



Sony Michel

TB, So., 5-11, 212 Plantation, Fla. / American Heritage HS

Career-Highs: 155 rushing yards vs. No. Troy in

*Long rush of 75 yards vs. Troy in 2014

*10 rushing attempts vs. Troy in 2014

*3 rushing TDs vs. Troy in 2014

*Long rushing TD of 18 yards vs. Troy in 2014 *33 receiving yards at No. 24 South Carolina in 2014

*Three receptions vs. No. 16 Clemson in 2014

*Long reception of 33 yards at No. 24 South Carolina in 2014

*Long TD reception of 33 yards at No. 24 South Carolina in 2014

*1 TD reception of 33 yards at No. 24 South Carolina in 2014

2014: Played in eight games making one start ... made first career start vs. No. 20 Louisville in the Belk Bowl ... 410 rushing yards and 5 TDs on 64 carries ... seven receptions for 106 yards and a TD ... 9 carries for 49 yards vs. No. 16 Georgia Tech ... returned to action after missing time with an injury and rushed for 21 yards on eight carries vs. Charleston Southern ... rushed for 84 yards and a touchdown at Kentucky ... sustained an injury vs. Tennessee and missed the Vanderbilt, Missouri, Arkansas, Florida and Auburn games ... served as a team captain vs. Troy ... named SEC Freshman of the Week and CFPA Honorable Mention Running Back of the Week after he led the team with 155 rushing yards and three TDs on 10 carries vs. Troy ... had a 33-yard TD reception at No. 24 South Carolina ... rushed for 33 yards on six carries and caught three passes for 20 yards vs. No. 16 Clemson ... recipient of the Davis Family Foundation Football Scholarship.

High School: American Heritage, coached by Mike Rumph ... 2013 American Family Insurance USA Today All-USA first team and All-USA Florida Team ... USA Today Florida Football Player of the Year ... member of Florida's Class 5A All-State First Team ... member of the 2013 FHSF Class 5A Preseason All-State Elite Team ... PrepStar Magazine five-star prospect, Top 150 Dream Team, #3 ranked RB and #10 ranked player in the country ... Rivals.com five star prospect, #14 player nationally, #14 RB nationally, #2 player in the state ... Scout.com five-star prospect, #13 player nationally, #2 RB nationally, #2 player in the state ... 247Sports.com four-star prospect, #57 player nationally, #6 RB nationally, #8 player in the state ... ESPN.com four-star prospect, #19 player nationally, #2 RB nationally, #2 player in the state ... played in the U.S. Army All-American Game ... rushed for 1,833 yards and 24 touchdowns during his senior season.

Personal: SONY MICHEL ... born Feb. 17, 1995 ... Major: Sport Management

Rushing											
Year	G/GS	Att.	Yards	Per/Att.	Per/Gm.	TD	LG				
2014	8/1	64	410	6.4	51.2	5 7 5	TROY				
Total	8/1	64	410	6.4	51.2	5 75	TROY				



Receiving										
Year	G/GS	Rec.	Yards	Per/Rec.	Per/Gm.	TD	LG			
2014	8/1	7	106	0.9	13.2	1	33 SC			
Total	8/1	7	106	0.9	13.2	1	33 SC			



26 Malcolm Mitchell

SE, Sr., 6-1, 195 Valdosta, Ga. / Valdosta HS

Career Highs: 6 tackles at Missouri in 2012

- *9 receptions at Kentucky in 2012
- *126 receiving yards at Tennessee in 2011
- *Long reception of 71 yards at Tennessee in 2011 *1 receiving TD (11x), last vs. No. 16 Ga. Tech in 2014
- *Long TD reception of 51 yards vs. No. 5 Boise State in 2011
- *1 carry (7x), last at Kentucky in 2012
- *20 rushing yards at No. 21 Georgia Tech in 2011
- *Long rush of 20 yards at No. 21 Georgia Tech in 2011
- *3 punt returns vs. Vanderbilt in 2012
- *3 kickoff returns at Kentucky in 2012
- *Long kickoff return of 48 yards at No. 6 South Carolina in 2012

Career: 2 - 100 yard receiving games

2014: Played in eight games making three starts ... UGA Comeback Player of the Year ... third on the team with 31 catches ... 248 receiving yards and 3 TDs ... had a team-high six catches for 55 yards vs. Florida ... led the team with six receptions at No. 23 Missouri in his first significant action since the 2013 opener ... caught one pass for 11 yards vs. Vanderbilt in his first action since the 2013 season-opener ... Preseason Coaches' All-SEC Second Team ... Preseason Media Days All-SEC Second Team ... Phil Steele's Preseason Second Team All-SEC ... Athlon Sports Preseason All-SEC Second Team ... recipient of the Neel Family Scholarship.

2013: Played in one game, making one start ... sustained a torn ACL in the first quarter of the season-opener at No. 8 Clemson and missed the remainder of the season ... named to preseason watch lists for the Paul Hornung Award and Biletnikoff Award ... named to Phil Steele's Preseason All-SEC Second Team, Preseason Media Days All-SEC Third Team, Lindy's Preseason All-SEC Third Team and Athlon Preseason All-SEC Third Team ... recipient of the Neel Family Scholarship.

2012: Played in 13 games making nine starts, and was second on the team with 572 receiving yards on 40 catches and played on defense through the fourth game of the season ... recipient of the Charley Trippi Most Versatile Player award ... caught four passes for 40 yards vs. No. 2 Alabama ... led the team with 88 yards receiving on three catches vs. Georgia Tech ... caught two passes for 39 yards and a score vs. Georgia Southern; also returned two kickoffs for 49 yards ... had a team-high five catches for 47 yards and a touchdown at Auburn ... had three catches for 55 yards, including a 42-yard TD catch vs. Ole Miss ... led the team with five catches for 74 yards, including a 45-yard TD catch in the fourth quarter to extend Georgia's lead vs. No. 3 Florida ... tied career-high with nine catches for 103 yards at Kentucky ... grabbed three catches for 52 yards at No. 6 South Carolina and returned two kickoffs for a total of 71 yards, including a long of 48 yards ... four catches for 31 yards vs. Tennessee and had two kickoff returns, the first of his career ... five tackles vs. Vanderbilt ... had a fumble recovery vs. Florida Atlantic ... sat out the Buffalo game with an ankle injury ... named to SEC Coaches' Preseason All-SEC Third Team (WR) ... spent time at cornerback during spring practice ... Recipient of the Neel Family Scholarship.

2011: All-Freshman Third Team by Phil Steele ... Freshman All-SEC by SEC Coaches and All-SEC Third Team by Phil Steele ... one of team's Newcomer of the Year Award recipients (offense) ... played in 11 games making nine starts catching 45 passes for 665 yards and four TDs; missed Vanderbilt, Florida and New Mexico State games due to hamstring injury ... ranked fourth in the SEC in receiving (60.5 yards per game) and fifth receptions per game (4.1) ... had a team-best seven receptions for 51 yards and caught a two-point conversion vs. No. 12 Michigan State in the Outback Bowl ... led team with 85 receiving yards on three catches including a 25-yard TD vs. No. 24 Auburn ... named to Phil Steele's mid-season All-SEC Second Team ... led team with 126 receiving yards on three receptions including a 71-yard catch at Tennessee ... led team with five receptions for 60 yards and a TD vs. Mississippi State ... three receptions for 93 yards at Ole Miss ... in Bulldog debut vs. No. 5 Boise State,

caught three passes for 64 yards and a TD and rushed for 18 yards on one carry ... recipient of the Charles G. Rood Football Scholarship.

High School: Valdosta, coached by Rance Gillespie ... Under Armour All-American ... SuperPrep All-American and All-Dixie teams ... PrepStar All-America team ... 2010 Atlanta Journal-Constitution #6 on Top 50 and Class AAAAA All-State team on offense ... 2010 Georgia Sports Writers Association All-State team on offense ... ranked the 68th best prospect by Maxpreps.com ... four-Star prospect by ESPN.com ... #45 overall prospect and #7 WR on the ESPNU 150 ... Scout.com Four-Star player, #90 overall prospect, #7 CB in the country, #6 player in Georgia ... Rivals.com, Four-Star player, #1 CB, #30 overall in the country, 15th best player in Georgia ... Region 1-AAAAA Player of the Year ... set a Valdosta HS single season reception record in 2010 with 77 catches for 1,419 yards and 7 TDs.

Personal: MALCOLM JAROD MITCHELL ... born July 20, 1992 ... Major: Communication Studies.

Receiving										
Year	G/GS	Rec.	Yards	Per/Rec.	Per/Gm.	TD	LG			
2011	11/9	45	665	14.8	60.5	4	71 TENN			
2012	13/9	40	572	14.3	44.0	4	57 GT			
2013	1/1	0	0	0.0	0.0	0	-			
2014	9/3	31	248	8.0	3.4	3	23 UK			
Total	34/22	116	1,485	12.8	43.7	11	71 TENN			

	Rushing											
Year	G/GS	Att.	Yards	Per/Att.	Per/Gm.	TD	LG					
2011	11/9	4	38	9.5	3.5	0	20 GT					
2012	13/9	5	32	3.4	2.5	0	16 VU/AU					
2013	1/1	0	0	0.0	0.0	0	-					
2014	9/3	0	0	0.0	0.0	0	-					
Total	8/1	64	410	6.4	51.2	5	75 TROY					

Punt Roturns

			I uni Keturns						
Year	Ret.	Yards	Avg	TD	LG				
2011	1	-1	-1.0	0	-1 BSU				
2012	11	57	5.2	0	22 VU				
2013	0	0	0.0	0	-				
2014	0	0	0.0	0	-				
Total	19	230	12.1	2	59 UK				

	Kickoff Returns										
Year	Ret.	Yards	Avg	TD	LG						
2011	0	0	0.0	0	-						
2012	16	360	22.5	0	48 USC						
2013	0	0	0.0	0	-						
2014	0	0	0.0	0	-						
Total	16	360	22.5	0	48 USC						

T) 0	•
Defer	isive

Year	G/GS	Solo	Asst.	Total	Sacks	TFL	$\mathbf{F}\mathbf{F}$	FR	PBU	Int.	QBP
2011	11/9	0	0	0	0.0/0	0.0/0	0	0	0	0	0
2012	13/9	10	2	12	0.0/0	0.0/0	0	1	3	0	0
2013	1/1	0	0	0	0.0/0	0.0/0	0	0	0	0	0
2014	9/3	0	0	1	0.0/0	0.0/0	0	0	0	0	0
Total	34/22	10	2	13	0.0/0	0.0/0	0	1	3	0	0



13 Marshall Morgan

PK, Sr., 6-3, 194 Ft. Lauderdale, Fla. / American Heritage HS

Career Highs: 4 field goals made vs. Nebraska in 2013

- *4 field goals attempted vs. Nebraska in 2013
- *14 points scored vs. No. 6 LSU in 2013
- *Long FG of 56 yards at Tennessee in 2013
- *Long FG attempt of 56 yards at Tennessee in 2013 *Long rush of 28 yards vs. No. 16 Georgia Tech in 2014
- *28 rushing yards vs. No. 16 Georgia Tech in 2014

2014: AP Honorable Mention All-SEC ... played in 13 games ... 16-for-21



FGs, including a long of 53 yards against Charleston Southern ... led SEC in scoring with 115 points ... set school record with 67 PATs made ... ran for 28 yards on a fake FG against No. 16 Georgia Tech ... served as a team captain vs. Florida ... set the SEC record with his 20th consecutive field goal made at No. 24 South Carolina ... tied the SEC record with his 18th-consecutive field goal made vs. No. 16 Clemson ... Preseason Coaches' All-SEC First Team ... Preseason Media Days All-SEC First Team ... Phil Steele's Preseason First Team All-SEC ... Athlon Sports Preseason All-SEC First Team ... recipient of the William C. Hartman, Jr. Scholarship and the Touchdown Club of Athens Football Scholarship ... SEC Academic Honor Roll ... SEC Academic Honor Roll ... UGA J. Reid Parker Director of Athletics Honor Roll.

2013: Played in 10 games ... set SEC record for best field goal percentage with a minimum of 20 made at 91.67%, going 22-for-24 ... led the SEC in field goals made ... set school record for most consecutive field goals made in a season with 17 ... tied school record for PAT percentage in a season, going a perfect 47-for-47 ... voted to Associated Press All-SEC First Team and the All-SEC Coaches' First Team ... named to the Sporting News All-SEC Team and Athlon Sports All-SEC First Team ... named to Phil Steele's All-SEC First Team ... made all four field goal attempts vs. Nebraska in the TaxSlayer.com Gator Bowl to tie a UGA bowl record ... named one of 20 semifinalists for the Lou Groza Award ... named SEC Special Teams Player of the Week after he made all three field goal attempts vs. Florida ... named one of the team captains for the Missouri game ... named SEC Special Teams Player of the Week for the second straight week after he kicked the game-winning 42-yard field goal in overtime at Tennessee; also connected on a career-long 56-yarder in the first quarter, which is the longest on the road in school history ... SEC Special Teams Player of the Week and CFPA National Placekicker of the Week after he was successful on all three field goal attempts vs. No. 6 LSU, including a then-career-long of 55 yards in the third quarter ... Capital One Academic All-District Team ... earned Athletic Director's Honor Roll distinction for spring semester ... named to SEC Academic Honor Roll.

2012: Played in 14 games ... 8-for-14 on field goal attempts, and 63-for-67 on PATs ... set school record for most PATs made and attempted in a season (63-for-67) ... tied the school bowl record with five made PATs vs. No. 16 Nebraska in the Capital One Bowl ... made a 29-yard field goal attempt vs. No. 3 Florida ... booted a 50-yard field goal that tied the game at the end of the first half vs. Tennessee ... made two field goals, including a 52-yarder, at Missouri, and was named College Football Performance Awards Honorable Mention Placekicker of the Week ... made first field goal, a 35-yarder vs. Buffalo to go along with six PATs ... named to the SEC First Year Academic Honor Roll for 2012-13 ... recipient of the Aldredge-Kimberly Football Scholarship.

High School: American Heritage, coached by Jeff Dellenbach ... Rivals.com three-star prospect, #7 kicker nationally ... Scout.com three-star prospect, #7 kicker nationally ... ESPN.com three-star prospect, #5 kicker, #104 overall prospect in Florida ... 24/7sports.com three-star prospect, #6 kicker nationally, #154 overall prospect in Florida ... participated in inaugural Semper Fi Bowl where he hit game-winning 46-yard field goal for the West Team ... four-time All-State selection, including freshman year as a punter ... fourtime Sun Sentinel All-County First Team selection ... No. 31 on the 2012 Florida Top 100 by Orlando Sentinel ... Miami Herald's No. 25 top recruit from Broward County ... No. 10 ranked prospect in Broward County by Sun Sentinel ... holds record for longest field goal at Archbishop McCarthy of 53 yards among other multiple records ... tallied 10-of-12 field goals senior year ... kicked field goals of 44, 45 and school-record 59 yards to lead American Heritage to District 15-5A title ... 59-yard field goal ties record for longest field goal in the county and was longest in Florida for 2011 ... voted MVP junior and senior year.

Personal: MARSHALL TAYLOR MORGAN ... born Nov. 28, 1993 ... Major: Pre-Business.

		Place Ki	icking		
Year	PAT	FG	LG	TP	
2012	63/67	8/14	52 MIZ	87	
2013	47/47	22/24	56 UT	113	
2014	67/68	16/21	53 CSU	115	
Total	177/182	46/59	56 UT	317	
	F	ield Goal	Breakdown		
Year	1-19	20-29	30-39	40-49	50-99
2012	0-0	3-3	2-3	1-4	2-4

2013	3	0-0	8-8	7-8	5-5	2-3	
2014	1	1-1	7-8	4-5	3-6	1-1	
Tota	ıl	1-1	18-19	9 13-10	9-15	5-8	;
]	Kickoffs			
Year	r	KO	Yard	s Avg.	TB	OF	3
2012	2	38	2,403	63.2	14	0	
2013	3	72	4,333	60.2	17	0	
2014	1	98	5,981	61.0	31	0	
Tota	ıl	208	12,71	7 61.1	62	0	
			R	ushing			
Year	G/GS	Att.	Yards	Per/Att.	Per/Gm.	TD	LG
2012	14/0	0	0	0.0	0.0	0	-
2013	11/0	0	0	0.0	0.0	0	-
2014	13/0	1	28	28.0	2.2	0	28 GT
Total	38/0	1	28	28.0	0.7	0	28 GT



22 Javonte' Nelson

CB, Sr., 5-11, 196 Wrens, Ga. / Jefferson County

2014: Member of the scout team ... SEC Academic Honor Roll ... UGA J. Reid Parker Director of Athletics Honor Roll.

High School: Jefferson County, coached by J.B. Arnold ... named 2nd Team All Region for 3AA ... captained both football and soccer teams ... two-year varsity starter ... also played soccer and

participated in track and field at Jefferson County ... honors graduate with a 3.98 GPA...President of Student Leadership Council.

Personal: JAVONTE' LAQUEL NELSON ... born Oct. 9, 1992 ... Major: Sport Management.



50 Johnny O'Neal

OLB, Jr., 6-2, 231 Dublin, Ga. / West Laurens

Career Highs: 1 tackle (4x), last vs. Nebraska in 2013

2014: Played in one game ... recipient of the Porter Otis Payne Football Scholarship.

2013: Played in eight games and tallied a tackle in four games ... recipient of the Porter Otis Payne Football Scholarship.

High School: West Laurens, coached by Stacy Nables ... PrepStar Dream Team 150 ... Georgia Sports Writers Association Class AAAA All-State team ... Atlanta Journal-Constitution Class AAAA All-State team ... Fox Sports NEXT four-star prospect, 11 MLB and #249 overall prospect in the country ... Dawg Post #2 MLB and #20 overall prospect in Georgia ... Rivals.com four-star player, #16 ILB in the country, #12 player in Georgia ... ESPN. com four-star player, #5 ILB nationally, #17 overall prospect in Georgia, #72 overall prospect regionally ... 247Sports.com three-star player, #34 ILB in the country, #58 player in Georgia ... averaged 12.4 tackles a game and recorded three sacks during his senior season.

Personal: JOHNNY WILLIE O'NEAL III ... born March 20, 1995 ... Major: Unspecified.

				J	Detensiv	e					
Year	G/GS	Solo	Asst.	Total	Sacks	TFL	FF	FR	PBU	Int.	QBP
2013	8/0	2	2	4	0.0/0	0.0/0	0	0	0	0	0
2014	1/0	0	0	0	0.0/0	0.0/0	0	0	0	0	0
Total	9/0	2	2	4	0.0/0	0.0/0	0	0	0	0	0

U





14 Malkom Parrish

CB, So., 5-10, 188 Quitman, Ga. / Brooks County HS

Career Highs: 5 tackles vs. No. 9 Auburn in 2014 *1 forced fumble vs. No. 9 Auburn in 2014

2014: Played in 11 games ... 17 total tackles ... one forced fumble ... career-high five tackles and one forced fumble vs. No. 9 Auburn ... recipient of the Joseph S. Espy Football Scholarship.

High School: Brooks County, coached by Maurice Freeman ... selected to represent the East in the U.S.

Army All-American Bowl ... PrepStar Magazine four-star prospect, Top 150 Dream Team, #19 ranked DB and #129 ranked player in the country ... Rivals. com four-star prospect, #81 overall prospect nationally, #6 CB nationally, #6 overall prospect in the state of Georgia ... ESPN.com four-star prospect, #10 athlete nationally, #6 overall prospect in the state of Georgia, #45 overall prospect in the region ... 247 sports.com four-star prospect, #78 overall prospect nationally, #9 CB nationally, #5 overall prospect in the state of Georgia ... Scout.com four-star prospect, #119 overall prospect nationally, #11 DB nationally, #43 overall prospect in the Southeast ... DawgPost #3 overall prospect in Georgia ... Atlanta Journal Constitution All-State Class AA offense ... named to the Atlanta Journal Constitution's Super 11 ... Georgia Sports Writers Association All-State Class AA First Team offense, 2013 Offensive Player of the Year ... played quarterback on offense ... rushed for 1,300 yards and 24 TD's and passed for 2,600 yards and 18 TD's ... led Brooks County to Region I-AA titles in 2012 and 2013, and a Final Four appearance in the 2013.

Personal: MALKOM D. PARRISH ... born Jan. 12, 1995 ... Major: Business.

Defensive

Year G/GS Solo Asst. Total Sacks TFL FF FR PBU Int. QBP 17 0.0/01.0/1 1 2014 11/0 13 Total 11/0 **17** 0.0/01.0/113



6 Natrez Patrick

ILB, Fr., 6-3, 248 Atlanta, Ga. / Mays HS

2015: Enrolled at UGA in January ... led the Black Team with eight tackles, including a sack, in the G-Day Game.

High School: Mays, coached by Corey Jarvis ... USA Today All-USA second team ... PrepStar Magazine #81 in the PrepStar Top 300 All-American ... Rivals.com four-star prospect, #51 player nationally, #2 WDE nationally, #7 player in the

state ... ESPN four-star prospect, #117 player nationally, #11 DE nationally, #16 player in the state ... 247Sports.com four-star prospect, #137 overall player nationally, #9 WDE nationally, #14 player in the state in the state ... Scout.com four-star prospect, #134 ranked overall player in the country, #12 ranked DE in the country, # 7 in the South...DawgPost #13 ranked overall player in Georgia ...2014 Atlanta Journal-Constitution All-State Class AAAAA defense and 2014 Defensive Player of the Year ... 2014 Georgia Sports Writers Association All-State Class AAAAA first team and 2014 Defensive Player of the Year ... played in the 2015 U.S. Army All American Bowl ... 111 total tackles during his senior season, including 27 for loss. Personal: NATREZ DESHUN PATRICK ... born July 9, 1997.



41 Christian Payne

FB, So., 6-1, 232 Athens, Ga. / Prince Avenue Christian

2014: Played in seven games, making one start ... made first career start vs. No. 16 Georgia Tech ... saw first career action at Arkansas.

High School: Prince Avenue Christian, coached by Jeff Herron ... leading tackler during 2011-13

seasons ... helped lead the Wolverines to the 2011 and 2013 Region 8-A titles ... honored as the 2013 Region 8-A Player of the Year and was included on the All-State, All-Region and Northeast Georgia teams ... earned a spot on the 2012 All-State First Team, Northeast Georgia First Team, All Region team and the All-Academic team ... 2011 All-Region and All-Region Academic teams ... member of National Honor Society and Beta Club. Personal: CHRISTIAN PAYNE ... born Feb. 26, 1996 ... Major: Biology ... cousin, Stan Payne, pitched for the Bulldogs during their run to the 1990



national championship.

29 Matt Price

WR, RFr., 6-0, 197 Snellville, Ga. / Brookwood HS

2014: Redshirted ... member of the scout team. High School: Brookwood, coached by Mark Crews ... four-time Scholar Athlete and four-time academic letterman ... three-time track varsity letterman and two-time football varsity letterman ... member of Leadership Council for football last two years ... two-time Gwinnett Touchdown Club Player of the Month ... member of Brookwood's

2012 GHSA AAAAAA state track and field team ... AP Scholar, Honors graduate and Recipient of the Bit and Bridle Award ... one of four in his class to be recognized for being a leader among the student body. Personal: MATTHEW JAMES PRICE ... Born Oct. 22, 1995 ... Major: Mechanical Engineering.



73 Greg Pyke

OG, Jr., 6-6, 313 Baltimore, Md. / The Boys' Latin School

2014: AP Second Team All-SEC ... UGA Most Improved Player of the Year ... Phil Steele's Third Team All-SEC ... played in 13 games making 13 starts ... helped Georgia rush for 257.8 yards per game, which ranked first in the SEC ... made first career start at RG in season-opener vs. No. 16 Clemson ... named Most Improved Offensive Player at the conclusion of spring practice ...

recipient of the Robert P. "Yank" Ludwig Football Scholarship. 2013: Played in two games ... recipient of the Robert P. "Yank" Ludwig Football Scholarship.

2012: Redshirted ... recipient of the Robert P. "Yank" Ludwig Football Scholarship.

High School: The Boys' Latin School, coached by Ritchie Schell ... SuperPrep All-Mid-Atlantic Team ... 2011 Chesapeake Bowl South Roster ... 2011 Consensus All-State Football Team ... 2011 All-MIAA Football Team (B Conference) ... 2011 Maryland Crab Bowl All Star Game ... 2011 All-Metro First Team Offense ... Scout.com three-star prospect, #41 offensive line player nationally ... Rivals.com three-star recruit, #25 offensive guard nationally, #12 overall in Maryland ... ESPN.com three-star recruit, #90 offensive line, #16 overall in Maryland ... Maxpreps.com #79 overall in Maryland ... 247sports.com four-star recruit, #23 offensive tackle nationally, #8 overall prospect in Maryland ... highly touted recruit in lacrosse. Personal: GREGORY BREEDAN PYKE ... born June 4, 1993 ... Major: Human Development and Family Science.



12 Brice Ramsey

QB, RSo., 6-3, 213 Kingsland, Ga. / Camden County HS

Career Highs: 92 passing yards vs. Charleston Southern in 2014

- *1 passing TD (3x), last vs. Charleston Southern in
- *8 completions vs. Charleston Southern in 2014
- *12 passing attempts vs. Charleston Southern in 2014





*Long completion of 47 yards at Kentucky in 2014

*Long TD pass of 12 yards vs. Charleston Southern in 2014

2015: 5-for-9 for 174 yards in the G-Day Game.

2014: Played in eight games ... 24-for-39 passing for 333 yards and three TDs ... played the entire second half on the Belk Bowl vs. No. 20 Louisville in relief of injured QB Hutson Mason and completed 4-of-9 passes for 51 yards with an interception ... 10-for-12 for 92 yards and a touchdown vs. Charleston Southern ... 5-for-5 for 80 yards and a touchdown at Kentucky ... saw first career action vs. Troy, completing 4-of-8 passes for 66 yards and a touchdown ... recipient of the Gordon and Sharon Teel Football Scholarship and the Dr. & Mrs. Howard Williams III Football Scholarship.

2013: Redshirted ... enrolled at UGA in January ... went 1-for-3 for 22 yards passing in the G-Day Game ... recipient of the Gordon and Sharon Teel Football Scholarship.

High School: Camden County, coached by Jeff Herron ... PrepStar All-America ... Georgia Sports Writers Association Class AAAAA All-State Team Honorable Mention ... Atlanta Journal-Constitution Class AAAAAA All-State Team Honorable Mention ... Fox Sports NEXT four-star player, #7 QB in the country, #82 overall prospect in the country ... Dawg Post #1 QB and #5 overall prospect in Georgia ... Rivals.com four-star player #14 QB in the country, #18 player in Georgia ... ESPN four-star player, #115 on the ESPN150, #7 QB in the country, #53 player in the region, #11 player in Georgia ... 247sports.com four-star player, #3 QB in the country, #5 player in Georgia, #37 in 247Sports Top247 ... participated in the Under Armour All-American Game ... during his senior season, passed for 1,396 yards and 19 touchdowns while only throwing three interceptions ... also punted and kicked in high school.

Personal: BRICE ALEXANDER RAMSEY ... born April 11, 1995 ... Major: Communication Studies.

				Pas	ssing				
Year	G/GS	Cmp.	Att.	Pct.	Yds.	INT	TD	Eff.	LG
2014	8/0	24	39	61.5	333	2	3	148.40	47 UK
Total	8/0	24	39	61.5	333	2	3	148.40	47 UK



38 Ryne Rankin

ILB, Jr., 6-1, 218 Orlando, Fla. / East River HS

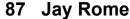
Career Highs: 4 tackles vs. Troy in 2014
2014: UGA Most Improved Player of the Year ... played in 12 games ... six total tackles ... downed a punt at the one-yard line late in the fourth quarter vs. Tennessee which led to a defensive touchdown ... registered a career-high four tackles vs. Troy ... recipient of the Mr. & Mrs. Jack Swan Football Scholarship Endowment and the Hugar and Eliza-

beth Wikes Football Scholarship.

2013: Played in seven games and tallied five tackles ... enrolled at UGA in January ... recipient of the Hugar and Elizabeth Wilkes Football Scholarship. **High School:** East River, coached by Marc Rankin ... PrepStar All-Southeast Region ... Ranked #10 overall player in the Orlando Sentinel's Central Florida Super60 and #56 in Florida Top 100 ... Fox Sports NEXT three-star prospect, #38 MLB in country ... Rivals.com three-star player #24 ILB in country, #57 player in Florida ... ESPN four-star player, #296 on ESPN300, #13 ILB in country, #140 player in region, #53 player in the state ... 247sports.com four-star, #16 ILB in country, #40 player in Florida ... Had 189 tackles in 2012 ... Also punted and kicked.

Personal: RYNE JOHN RANKIN ... born Oct. 1, 1993 ... Major: Agribusiness.

	Defensive										
Year	G/GS	Solo	Asst.	Total	Sacks	TFL	FF	FR	PBU	Int.	QBP
2013	7/0	3	2	5	0.0/0	0.0/0	0	0	0	0	0
2014	12/0	3	3	6	0.0/0	0.0/0	0	0	0	0	0
Total	19/0	6	5	11	0.0/0	0.0/0	0	0	0	0	0





TE, Sr., 6-6, 250 Valdosta, Ga. / Valdosta HS

Career Highs: 3 receptions (3x), last at No. 23 Missouri in 2014

*Long reception of 27 yards vs. North Texas in 2013

*1 TD reception (3x), last at No. 24 South Carolina in 2014

*Long TD reception of 24 yards vs. Georgia Tech in 2012.

*29 receiving yards vs. Georgia Southern in 2012

2015: Named Offensive Most Improved Player at conclusion of spring practice.

2014: Played in 12 games making two starts ... 10 receptions for 59 yards and a touchdown ... tied his career-high with three catches at No. 23 Missouri ... had a five-yard TD catch at No. 24 South Carolina ... tied his career-high with three receptions vs. No. 16 Clemson ... recipient of the Joseph S. Espy Football Scholarship.

2013: Played in eight games ... missed the final four games of the season with an injury ... finished the season with nine catches for 99 yards ... caught a career-high three passes for 24 yards vs. App. State ... tied his then-career-high with two catches for 24 yards vs. Florida ... caught a career-long pass of 27 yards vs. North Texas ... recipient of the Joseph S. Espy Football Scholarship.

2012: Played in 14 games making one start, and had 11 catches for 152 yards and two touchdowns ... had a 19-yard touchdown reception vs. No. 2 Alabama ... caught first career touchdown pass in first career start vs. Georgia Tech ... grabbed two catches for 29 yards vs. Georgia Southern ... caught a carer-high two passes for 17 yards at Auburn ... grabbed a 21-yard reception vs. Tennessee ... hauled in first career catch for 15 yards at Missouri ... caught two passes for 73 yards in the G-Day game ... recipient of the Joseph F. Espy Football Scholarship.

2011: Redshirted ... recipient of the Joseph F. Espy Football Scholarship. High School: Valdosta, coached by Rance Gillespie ... Under Armour All-American, voted captain of the Black squad ... Sporting News Top 100 ... SuperPrep All-America and All-Dixie teams ... PrepStar Dream Team 150 ... played in the Georgia State High School All-Star Game ... 2010 Atlanta Journal-Constitution Super 11, #3 in Top 50, Class AAAA All-State ... 2010 Georgia Sports Writers Association Class AAAA All-State team ... #26 in MaxPreps.com top 100, #1 TE ... ESPN.com Four-Star player, #18 overall prospect, #1 TE in the country ... Rivals.com Four-Star player #56 overall and #4 TE in the country, #4 overall in Georgia ... Scout.com Four-Star player, #68 overall prospect, #4 TE overall in the country, #4 player in Georgia ... during his senior season he caught 45 passes, 555 yards, and 7 TDs ... also started on Valdosta's basketball team.

Personal: JAY ROME ... born Dec. 12, 1992 ... Major: History.

	Receiving											
Year	G/GS	Rec.	Yards	Per/Rec.	Per/Gm.	TD	LG					
2012	14/1	11	152	13.8	10.9	2	24 GT					
2013	8/1	9	99	11.0	12.4	0	27 CLEM					
2014	12/2	10	59	5.9	4.9	1	18 GT					
Total	34/4	30	310	10.3	9.1	3	27 CLEM					



24 Dominick Sanders

SS, So., 6-0, 189 Tucker, Ga. / Tucker HS

Career Highs: 5 tackles vs. Florida in 2014 *2 interceptions vs. No. 21 Louisville in 2014 *22-yard interception return at No. 23 Missouri in 2014

*1 fumble recovery at Arkansas in 2014 *54-yard fumble return at Arkansas in 2014 **2014:** UGA Newcomer of the Year Award ... played in 13 games making 13 starts ... 34 total

tackles, 25 solo tackles ... three interceptions and one fumble return for 54 yards and a touchdown ... recorded two interceptions vs. No. 21 Louisville in the Belk Bowl and was named to the AP All-Bowl Team ... set a career high with five tackles vs. Florida ... tied a career high with four tackles at





Arkansas, recovered his first fumble and returned it 54 yards for a touchdown ... recorded his first career interception at No. 23 Missouri ... tied a career high with four tackles vs. Vanderbilt ... set a career high with four tackles vs. Tennessee ... recorded three tackles in his UGA debut vs. No. 16 Clemson ... recipient of the Teka and John Adams Football Scholarship. High School: Tucker, coached by Bryan Lamar ... PrepStar three-star prospect, All-Southeast Region ... ESPN.com three-star prospect, #126 ranked ATH nationally, #115 overall prospect in the state of Georgia ... Rivals.com three-star prospect #83 overall prospect in the state of Georgia ... Scout.com three-star prospect, #185 ranked WR nationally ... 247sports. com three-star prospect, #69 ranked CB nationally, #73 overall prospect in the state of Georgia ... Atlanta Journal Constitution 2013 Class AAAAA All-Metro Honorable Mention ... Georgia Sports Writers Association 2013 Class AAAAA First Team All-State Defense ... helped lead Tucker to a 14-1 record in 2013, finishing the regular season undefeated as Class AAAAA Region 6 Champs, ended the season as State Runner-Up, falling to State Champion Creekside 52-28 in the State Finals ... played a large role in Tucker's 2012 season in which the Tigers advanced to the Quarterfinals of the State Playoffs before falling to Northside Warner Robins 23-20. Personal: DOMINICK MARKEL SANDERS ... born Nov. 17, 1995 ... Major: Athletic Training.

Defensive

Year	G/GS	Solo	Asst.	Total	Sacks	TFL	FF	FR	PBU	Int.	QBP
2014	13/13	25	9	34	0.5/3	1.5/11	0	1	5	3	3
Total	13/13	25	9	34	0.5/3	1.5/11	0	1	5	3	3



86 Justin Scott-Wesley

SE, Sr., 5-11, 201 Camilla, Ga. / Mitchell County HS

Career Highs: 4 receptions (2x), last vs. No. 6 LSU in 2013

*Long reception of 85 yards vs. No. 6 South Carolina in 2013

*1 TD reception (4x), last vs. Charleston Southern in 2014

*Long TD reception of 85 yards vs. No. 6 South Carolina in 2013

*116 receiving yards vs. No. 6 South Carolina in 2013

Career: 1-100 yard receiving game.

2014: Played in six games ... three receptions for 52 yards and a touchdown ... two catches for 33 yards, including a TD catch on his first reception of the season vs. Charleston Southern ... saw first action at No. 23 Missouri ... recipient of the Loy D. Thompson, IV Football Scholarship.

2013: Played in five games, making four starts ... sustained a season-ending injury (torn ACL) in the third quarter at Tennessee ... finished the season with 16 receptions for 311 yards and two touchdowns ... named one of the team captains for the South Carolina game ... had four catches for 55 yards, including the game-winning 25-yard TD catch with 1:47 left vs. No. 6 LSU ... posted his first 100-yard receiving game vs No. 6 South Carolina after having three catches for 116 yards, including a career-long 85-yard TD catch that clinched the win ... had a then-career-high four catches for 55 yards at No. 8 Clemson ... had two catches for 53 yards, including a touchdown, in the G-Day Game ... named offensive recipient of the Coffee County Hustle Award at the conclusion of spring practice ... recipient of the Loy D. Thompson, IV Football Scholarship.

2012: Played in nine games, and had six receptions for 135 yards and a touchdown ... had three catches for 67 yards vs. No. 16 Nebraska in the Capital One Bowl ... caught a then-career-high two passes for 25 yards, including his first career TD catch, vs. Georgia Southern ... caught first career pass for 43 yards vs. Florida Atlantic ... hauled in three passes for 46 yards in the G-Day game ... recipient of the Loy D. Thompson, IV Football Scholarship. 2011: Redshirted ... recipient of the Loy D. Thompson, IV Football Scholar-

High School: Mitchell County, coached by Dondrial Pinkins ... Under Armour All-American ... PrepStar All-America ... SuperPrep All-Dixie Team ... Rivals.com Four-Star Player, #32 WR, #13 overall in Georgia ... ESPN.com Four-Star Player, #24 WR ... Scout.com Three-Star Player, #51 WR ... Maxpreps.com #27 Wide Receiver ... class AA 2009 and 2010 State Champion in 200 meter dash ... class AA 2010 State Champion in 100 meter dash.

Personal: JUSTIN SCOTT-WESLEY ... born June 25, 1993 ... Major: History.

Receiving G/GS Rec. Yards Per/Rec. Per/Gm. TD Year LG 2012 43 FAU 9/0 6 135 22.5 15.0 19.4 62.2 2013 5/4 16 311 85 SC 2014 6/0 3 52 17.3 8.7 19 CSU 25 **Total** 20/4 498 19.9 24.9 85 SC



55 Dyshon Sims

OG, So., 6-4, 293 Valdosta, Ga. / Lowndes HS

2014: Played in eight games ... helped Georgia rush for 257.8 yards per game, which ranked first in the SEC ... recipient of the Frank G. Lumpkin Football Scholarship.

High School: Lowndes, coached by Randy McPherson ... selected to represent the East in the U.S. Army All-American Bowl ... PrepStar Magazine three-star prospect and All-Southeast

Region ... Rivals.com four-star prospect, #209 overall prospect nationally, #20 OT nationally, #19 overall prospect in the state of Georgia ... ESPN. com four-star prospect, #20 OT nationally, #29 overall prospect in the state of Georgia, #155 overall prospect in the region ... 247sports.com four-star prospect, #185 overall prospect nationally, #17 OT nationally, #14 overall prospect in the state of Georgia ... Scout.com four-star prospect, #270 overall prospect nationally, #21 OT nationally, #104 overall prospect in the Southeast ... DawgPost #18 overall prospect in Georgia ... Atlanta Journal Constitution All-State Class AAAAA Honorable Mention ... Georgia Sports Writers Association All-State Class AAAAA Second Team offense . MaxPreps 2013 Georgia Preseason All-State Team.

Personal: DYSHON TRENTON SIMS ... born Jan. 25, 1996 ... Major: Exercise and Sport Science.



25 Ben Souther

WR, Sr., 6-2, 201 Gainesville, Ga. / Chestatee HS / Air Force

2014: Played in eight games on special teams ... saw first action vs. Vanderbilt.

Air Force Academy (2010-2012): Attended the Academy for two years.

High School: Chestatee, coached by Stan Luttrell ... earned All-State and All-Area honors during the 2008 and 2009 seasons ... set the following school records: single season rushing, single game

rushing, career rushing, career touchdowns, single game touchdowns and carries in a single game ... also played basketball and competed on Chestatee's track and field team ... graduated in the top 5 percent of his class. Personal: BENJAMIN ODUM SOUTHER ... born Dec. 18, 1991 ... Major: Management ... one of five siblings.



28 Tramel Terry

CB, RSo., 6-0, 195 Goose Creek, S.C. / Goose Creek HS

Career Highs: 3 tackles vs. Troy in 2014 *1 interception vs. Troy in 2014 2014: Played in 10 games ... six total tackles and one interception ... registered three tackles and an interception in his UGA debut vs. Troy. 2013: Redshirted ... enrolled at UGA in January ... recipient of the Joseph S. Espy Football Scholarship.

High School: Goose Creek, coached by Chuck Reedy ... PrepStar All-America Team ... 2012 Mr. Football- South Carolina ... 2012 USA Today All-USA second team ... 2012 HSSR SCHSL Statewide All-State Football Team ... 2012 Shrine Bowl selection ... Scout.com four-star recruit, #18 WR nationally ... Rivals.com four-star recruit, #20 WR nationally, #3 overall prospect in South Carolina ... ESPN.com four-star recruit, #9 overall wide





receiver, #2 overall prospect in South Carolina ... ESPNU 150 ... 247sports. com four-star recruit, #8 WR nationally, #101 overall prospect nationally, #1 overall prospect in South Carolina ... Maxpreps.com five-star recruit ... as a junior, caught 44 passes for 833 yards and six touchdowns while rushing for 847 yards on 117 carries and 10 touchdowns ... as a senior caught 48 passes for 792 yards and five touchdowns while rushing for 841 yards on 113 carries for 19 touchdowns ... helped lead Goose Creek HS to a 13-0 record in 2012.

Personal: TRAMEL TERRY ... born May 17, 1994 ... Major: Consumer Economics.

Defensive

 Year
 G/GS
 Solo
 Asst. Total
 Sacks
 TFL
 FF
 FR PBU
 Int. QBP

 2014
 10/0
 3
 3
 6
 0.0/0
 0.0/0
 0
 0
 1
 1
 0

 Total
 10/0
 3
 3
 6
 0.0/0
 0.0/0
 0
 0
 1
 1
 0



71 John Theus

OT, Sr., 6-6, 303 Jacksonville, Fla. / The Bolles School

2014: AP Honorable Mention All-SEC ... played in 13 games making 13 starts ... Helped Georgia rush for 257.8 yards per game, which ranked first in the SEC ... Preseason Coaches' All-SEC Second Team ... Preseason Media Days All-SEC Third Team ... Athlon Sports Preseason All-SEC Third Team ... recipient of the James E. & Peggy A. Hickey Memorial Scholarship and the John Till-

man Football Scholarship.

2013: Played in 13 games, making eight starts ... part of an offense that ranked No. 2 in passing in the SEC and generated at least 23 points in 12 games and 400 yards in 12 games ... named to Phil Steele's Preseason All-SEC Fourth Team ... recipient of the John Tillman Football Scholarship.
2012: Played in 14 games making 14 starts - all at right tackle ... named to Sporting News All-America Freshman Team and Phil Steele All-America Freshman Team ... became just the third true freshman to start at offensive tackle in a season opener for UGA since freshmen became eligible in 1973 ... named to the SEC First Year Academic Honor Roll ... recipient of the John Tillman Football Scholarship ... earned Athletic Director's Honor Roll distinction for fall semester.

High School: The Bolles School, coached by Corky Rogers ... 2011 USA Today All-America first-team offense ... Parade Magazine All-America team ... 2011 Army All-America Team ... 2011 MaxPreps Top 100 ... 2011 PrepStar Top 150 Dream Team ... ESPNU 150 ... Scout.com five-star prospect, #2 offensive lineman and #7 overall prospect nationally, #1 player in the state ... Rivals.com five-star prospect, #5 OT nationally, #3 overall prospect in Florida, #23 overall prospect nationally ... ESPNU four-star prospect, #5 OT and #28 overall prospect nationally, #7 ranked player in Florida ... 247Sports.com four-star prospect, #35 ranked overall player nationally, #3 ranked OT nationally, #5 ranked overall player in the state of Florida ... 2011 Florida Times-Union Super 11 and Class AAAA All-State first team ... helped lead Bolles to FHSAA state titles in 2009 and 2011, as well as an undefeated regular season and district title in 2010 ... competed in shot put and discus on track and field team.

Personal: JOHN BAILEY THEUS ... brother of Bulldog senior snapper Nathan Theus ... born Jan. 19, 1994 ... Major: Human Development & Family Science.



49 Nathan Theus

SN, Sr., 6-3, 238 Jacksonville, Fla. / The Bolles School

2014: Played in 13 games as the Bulldogs' primary long snapper ... recipient of the Durward and Betsy Pennington Family Scholarship.

2013: Played in all 13 games ... earned Athletic Director's Honor Roll distinction for spring semester ... recipient of the William C. Hartman, Jr. Scholarship.

2012: Played in 12 games and recorded one tackle ... recipient of the Durward and Betsy Pennington Family Scholarship.
2011: Earned Athletic Director's Honor Roll distinction for fall semester ...

redshirted ... recipient of the Durward & Betsy Pennington Family Scholarship. **High School:** The Bolles School, coached by Corky Rogers ... ranked No. 1 long snapper for 2010 by ProKicker.com ... PrepStar All-Southeast Region ... Scout.com two-star ... Rivals.com two-star ... Florida Times-Union All-First Coast First Team ... Florida Times-Union Super 24 ... helped lead Bolles to undefeated regular season and 2010 district title, a district title and FHSSA Class AA state title in 2009 and an undefeated season and FHSSA Class AA state crown in 2008.

Personal: NATHAN THEUS ... born July 2, 1992 ... Major: Human Development & Family Science ... brother of Bulldog senior John Theus.



9 Kenneth Towns

SE, Jr., 6-3, 202 Albany, Ga. / Westover HS

Career Highs: 1 reception (8x), last vs. No. 20 Louisville in 2014

*16 receiving yards vs. Kentucky in 2013

*Long reception of 16 yards vs. Kentucky in 2013

*1 TD reception (2x), last vs. Troy in 2014

*Long TD reception of 14 yards vs. No. 20 Louisville in 2014

2014: UGA Most Improved Player of the Year

... played in 12 games ... six receptions for 45 yards and a touchdown ... hauled in a nine-yard TD catch vs. Troy ... named Outstanding Offensive Walk-on at the conclusion of spring practice ... SEC Academic Honor Roll. 2013: Played in eight games ... had a 16-yard reception vs. Kentucky ... snagged first career reception, a three-yard TD catch vs. App. State. 2012: Member of the scout team.

High School: Westover, coached by Octavia Jones ... earned Second Team All-Region honors as a sophomore and junior ... was his school's All Sports 3.0 Scholar all four years ... also played basketball and baseball at Westover and ran track ... advanced to the GHSA Final Four in basketball as a sophomore ... won a team region championship in track as a senior ... finished 47th in his class with a 3.8 GPA and was a member of the National Honors Society.

Personal: KENNETH ANDERSON TOWNS ... born Oct. 1, 1993 ... Major: Management.

Receiving							
Year	G/GS	Rec.	Yards	Per/Rec.	Per/Gm.	TD	LG
2013	8/0	2	19	9.5	2.4	1	16 UK
2014	12/0	6	45	7.5	3.8	1	10 UF
Total	20/0	8	64	8.0	3.2	2	16 UK



35 A.J. Turman

TB, RSo., 6-0, 204 Orlando, Fla. / Boone HS

2015: Rushed for 126 yards and two touchdowns on 26 carries in the G-Day Game.

2014: Rushed for 32 yards and a touchdown and caught two passes for 20 yards and a score in the G-Day Game ... recipient of the Col. Robert L. Jackson Family Scholarship.

2013: Redshirted ... recipient of the Col Robert L. Jackson Family Scholarship.

High School: Boone, coached by Phil Ziglar ... PrepStar All-America team ... Fox Sports NEXT four-star prospect, #41 overall prospect in Florida, #37 RB in the country ... Rivals.com four-star player, #260 Player on the ESPN300, #22 RB in the country, #37 player in Florida ... ESPN four-star player, #22 RB in the country, #125 player in the region, #47 player in the state ... 247sports. com four-star player, #13 RB in the country, #26 player in Florida, #185 in 247Sports Top247 ... ranked 7th best "Big Back" by MaxPreps ... rushed for 1,245 yards and 15 touchdowns during his senior year.

Personal: AARON JAMES TURMAN ... born April 4, 1995 ... Major: Sport Management.





46 Glenn Welch

FB, RSo., 6-3, 244 Jesup, Ga. / Wayne County HS

2014: Member of the scout team ... SEC Academic Honor Roll.

High School: Wayne County, coached by Jody Grooms ... All-Region as a junior and senior and All-State First Team as a senior ... voted as a permanent captain as a senior ... helped lead Wayne County to first playoff win in 16 years in his final season ... won the Yellow Jacket

Award for three years and Academic Athlete Award as senior ... Jimmy Sullivan Award and Vince Dooley Award winner ... played in the GACA North/South All-Star game ... also two years lettering on varsity in track and one year in golf ... posted the highest GPA out of any senior football player ... A Wayne County Scholar and an honors graduate and member of the National Honor Society and the 1600 Club.

Personal: WILLIAM GLENN WELCH ... brother of former Bulldog quarterback Parker Welch ... born Nov. 10, 1994 ... Major: Business.



CB, RSo., 5-11, 176 Citra, Fla. / North Marion HS

Career Highs: 1 tackle vs. Troy in 2014 2014: Played in one game ... registered one tackle in his UGA debut vs. Troy.

2013: Redshirted ... enrolled at UGA in January ... earned Athletic Director's Honor Roll distinction for spring semester ... recipient of J.E. and W.S. Hickey Football Scholarship. **High School:** North Marion, coached by Craig

Damon ... PrepStar All-Southeast Region ... Orlando Sentinel Super60 ... participated in the Florida HS Football Nike 7 on 7 ... Fox Sports NEXT four-star prospect, #34 prospect in Florida, #27 CB in the country ... Rivals.com four-star, #26 CB nationally, #42 overall prospect in Florida ... ESPN.com four-star recruit, #15 CB nationally, #34 overall prospect in Florida ... 247sports.com four-star recruit, #25 CB nationally, #50 overall prospect in Florida ... had 28 tackles, one interception,

Personal: REGINALD D. WILKERSON ... born June 22, 1994 ... Major: Human Development and Fam Science.

and two fumble recoveries as a senior.

Defensive

Year G/GS Solo Asst. Total Sacks TFL FF FR PBU Int. QBP 2014 0.0/00.0/0 0 1/0 0.0/0 0.0/0 0 Total 1/0

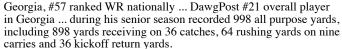
23 Shakenneth Williams

WR, So., 6-1, 199 Macon, Ga. / Rutland HS

Career-Highs: 2 receptions vs. Charleston Southern in 2014

*35 receiving yards vs. Troy in 2014 *Long reception of 35 yards vs. Troy in 2014 **2014:** Played in five games ... three receptions for 61 yards ... two catches for 26 yards vs. Charleston Southern ... hauled in a 35-yard reception in first career game vs. Troy ... UGA

J. Reid Parker Director of Athletics Honor Roll. High School: Rutland, coached by George Collins ... Georgia Sports Writers Association All-State Honorable Mention AAAA ... PrepStar Magazine three-star prospect and All-Southeast Region ... ESPN fourstar prospect, #27 ranked player in the state of Georgia, #45 ranked WR nationally, #144 ranked prospect in the region ... 247sports.com four-star prospect, #18 ranked prospect in Georgia, #44 WR ... Scout. com four-star prospect, #51 ranked WR nationally, #113 player in the Southeast ... Rivals.com three-star prospect, #36 ranked player in



Personal: SHAKENNETH S. WILLIAMS ... born March 18, 1995 ... Major: Early Childhood Education.

-	
– K∈	eceiving

Year	G/GS	Rec.	Yards	Per/Rec.	Per/Gm.	TD	LG
2014	5/0	3	61	20.3	12.2	0	35 TROY
Total	5/0	3	61	20.3	12.2	0	35 TROY

19 Jarvis Wilson

DB, Fr., 6-2, 190 Tupelo, Miss. / Tupelo HS

High School: Tupelo, coached by Trent Hammond ... named to the 201 MAC All-State firstteam defense ... named to the 2014 Mississippi-Alabama All-Star Football roster ... ESPN.com three-star prospect, #90 ranked athlete nationally, #23 overall prospect in the state of Mississippi ... Scout.com three-star prospect, #53 ranked safety nationally, #24 ranked safety in the South region,

#4 ranked safety in Mississippi ... 247sports.com three-star prospect, #21 overall prospect in the state of Mississippi and #61 ranked safety in the composite rankings, #41 safety and #16 overall prospect in the state of Mis sissippi in 247sports.com specific rankings ... Rivals.com three-star prospect, #19 ranked overall player in the state of Mississippi ... enrolled early at UGA to participate in 2015 spring practice ... two-way player at Tupelo, playing wide receiver in addition to safety ... helped lead the Golden Wave to an 8-4 record and a playoff appearance ... registered six total tackles as a senior and also rushed for 275 yards and four touchdowns, adding 118 yards receiving and two touchdowns ... led Tupelo to the Mississippi 6A State Finals where the Golden Wave were defeated 14-7 by Oak Grove ... recorded 359 receiving yards and 343 rushing yards with six rushing touchdowns in his junior season ... two-sport athlete at Tupelo, playing basketball as well during his sophomore season.

Personal: JARVIS WILSON ... born Sept. 26, 1996 ... Major: Engineering.

77 Isaiah Wynn

OG, So., 6-2, 278 St. Petersburg, Fla. / Lakewood HS

2014: Played in 11 games making one start ... helped Georgia rush for 257.8 yards per game, which ranked first in the SEC ... recipient of the Harriett Reppard Evans Football Scholarship Endowment.

High School: Lakewood, coached by Cory Moore ... U.S. Army All-American ... Class AAAAA All-State Team ... named one of Tampa Bay Times'

Top High School Athletes, Tampa Bay Times All-Sun Coast First Team ... PrepStar Magazine four-star prospect, Top 300 All-American, #22 ranked OG and #160 overall player in the country ... ESPN four-star prospect, #6 rated offensive guard nationally, #18 ranked played in the state of Florida, No. 106 on the ESPN 300 ... 247sports.com four-star prospect, 9 rated offensive guard nationally, #20 ranked player in Florida, #138 rated player nationally ... Scout.com four-star prospect, #11 ranked offensive guard nationally, #22 overall player in Florida, #75 player in the Southeast, #199 overall player in the country ... Rivals.com four-star prospect, #6 ranked offensive guard, #22 ranked player in Florida, #145 ranked player nationally ... helped pave the way for Lakewood to rush for 2,371 yards on the season. Personal: ISAIAH EMMANUEL WYNN ... born Dec. 9, 1995 ... Major: Exercise and Sport Science.

J

BULLDOGS

Name

Pos.

Ht.

	_
High School/JC	
East Marion	
Franklin	
Westview/Ariz. Western JC	
Miami Northwestsern	
Woodland	
Thomas Stone	
Holy Cross School	
Tri-Cities	
Harris County	
Chelsea/UAB	
Callaway	
Marist	
Columbia Central	

*Johnathan Abram	DB	6-1	202	Columbia, Miss.	East Marion
Patrick Allen	OL	6-4	285	Reisterstown, Md.	Franklin
*Chuks Amaechi	LB	6-3	220	Avondale, Ariz.	Westview/Ariz. Western JC
Deandre Baker	DB	5-11	175	Miami, Fla.	Miami Northwestsern
*Michael Barnett	DE	6-4	255	Dorchester, S.C.	Woodland
Juwuan Briscoe	DB	5-11	185	Waldorf, Md.	Thomas Stone
Michael Chigbu	WR	6-2	220	New Orleans, La.	Holy Cross School
Kirby Choates	DB	6-0	184	East Point, Ga.	Tri-Cities
Tae Crowder	RB	6-3	220	Hamilton, Ga.	Harris County
*Jake Ganus	LB	6-2	215	Chelsea, Ala.	Chelsea/UAB
Terry Godwin	WR	5-11	170	Hogansville, Ga.	Callaway
Sage Hardin	OL	6-6	270	Atlanta, Ga.	Marist
*Jackson Harris	TE	6-5	250	Columbia, Tenn.	Columbia Central
DaQuan Hawkins	DT	6-4	302	Atlanta, Ga.	Westlake
*Jonathan Ledbetter	DT	6-4	265	Tucker, Ga.	Tucker
Sam Madden	OL	6-6	350	Barnegat, N.J.	Barnegat
Gary McCrae	LB	6-4	220	Cuthbert, Ga.	Randolph Clay
Rico McGraw	DB	6-0	190	Nashville, Tenn.	The Ensworth School
*Natrez Patrick	LB	6-3	255	Atlanta, Ga.	Mays
Chauncey Rivers	DE	6-3	252	Stone Mountain, Ga.	Stephenson
Rashad Roundtree	DB	6-1	195	Evans, Ga.	Lakeside
DeVondre Seymour	OL	6-6	310	Suwanee, Ga.	North Gwinnett/Hinds (Miss.) JC
Roquan Smith	LB	6-1	205	Montezuma, Ga.	Macon County
Jayson Stanley	WR	6-2	198	Fairburn, Ga.	Creekside
Juwan Taylor	LB	6-1	195	Hollywood, Fla.	Hallandale
Trenton Thompson	DT	6-4	311	Albany, Ga.	Westover
D'Andre Walker	LB	6-3	212	Fairburn, Ga.	Langston Hughes
*Jarvis Wilson	DB	6-2	197	Tupelo, Miss.	Tupelo
Shaquery Wilson	ATH	6-1	190	Coral Gables, Fla.	Coral Gables
Justin Young	DE	6-4	255	Loganville, Ga.	Grayson

Wt.

Hometown

BULLDOGS

U

PATRICK ALLEN OL, 6-4, 285

Reisterstown, Md., Franklin HS

High School: Franklin, coached by Anthony Burgos ... 2015 Semper Fi All-American ... Rivals.com four-star prospect, #193 overall prospect in the country, #13 OT in the country, #3 prospect in Maryland ... ESPN.com four-star prospect, #210 overall prospect in the country, #19 OT in the country, #2 prospect in Maryland ... Scout.com four-star prospect, #217 prospect in the nation, #21 OT in the country ... PrepStar Magazine four-star prospect, #250 ranked player in the nation on Top 300 All-America Team ... 247sports.com three-star prospect #84 OT in the nation, #19 prospect in Maryland ... 2014 All-State Offensive Player of the Year ... 2014 Consensus All-State team ... Baltimore Sun All-Metro first team ... helped pave the way for an offense that rushed for 3,539 yards and averaged 7.3 yards per carry ... helped lead Franklin to a Class AAA state championship in both his junior and senior seasons. Personal: PATRICK MALONE ALLEN ... born Feb. 6, 1996.

DEANDRE BAKER DB, 5-11, 175

Miami, Fla., Miami Northwestern HS

High School: Miami Northwestern, coached by Eddie Brown ... 2015 U.S. Army All-American Bowl selection ... ESPN.com three-star prospect, #56 ranked CB nationally ... Scout.com three-star prospect, #59 ranked CB nationally, #7 ranked CB in Florida, #22 ranked CB in the South region ... 247 sports. com three-star prospect, #88 overall prospect in the state of Florida in the composite rankings, #45 CB and #55 overall prospect in the state of Florida in 247sports.com specific rankings ... Rivals.com three-star prospect, #71 ranked CB nationally ... recorded one tackle in the 2015 U.S. Army All-American Bowl ... helped lead the Bulls back to the playoffs in 2014 ... all-state track and field performer in the 200- and 400-meter dash during his junior year. Personal: DEANDRE BAKER ... born Sept. 4, 1997.

JUWUAN BRISCOE DB, 5-11, 185 Waldorf, Md., Thomas Stone HS

High School: Thomas Stone, coached by Paul Friel ... Washington Post Defensive Player of the Year ... Maryland Consensus All-State Team ... PrepStar 300 player ... ESPN.com four-star prospect, #26 ranked athlete nationally, #6 overall prospect in the state of Maryland, #32 overall prospect in the East region, ESPN Top 300 recruit ... Scout.com three-star prospect, #60 ranked CB nationally, #8 ranked CB in the East region, #2 ranked CB in Maryland ... 247sports.com three-star prospect, #9 overall prospect in the state of Maryland and #37 CB in the composite rankings, #43 CB and #10 overall prospect in the state of Maryland in 247sports.com specific rankings ... Rivals.com fourstar prospect, #31 ranked CB nationally, #6 overall prospect in the state of Maryland ... helped lead the Cougars to an 11-2 record, advancing to the state semifinals ... registered 27 total tackles and four interceptions, averaging 45 yards per return, his senior season ... played both defense and offense, rushing for 1,408 yards and 22 touchdowns his senior season ... led region in total points scored in 2014 with 146 ... second in region in rushing yeards ... rushed for more than 1,000 yards his junior season, averaging over 120 total yards per game and scoring 16 total touchdowns.

Personal: JUWUAN LAMAR BRISCOE ... born August 3, 1997.

MICHAEL CHIGBU WR, 6-2, 220 New Orleans, La., Holy Cross School

High School: Holy Cross (La.), coached by Eric Rebredo ... PrepStar Magazine three-star prospect and PrepStar All-Southeast Region Team ... ESPN. com four-star prospect, #39 ranked WR nationally, #15 overall prospect in Louisiana ... Scout.com, four-star prospect, #287 overall prospect in the country, #39 WR nationally, #17 WR in the South, #16 overall player in Louisiana ... Rivals.com three-star prospect, #21 overall prospect in Louisiana, #60 WR nationally ... 247Sports.com three-star prospect, #80 WR nationally, #32 overall prospect in Louisiana ... 45 receptions for 646 yards and 6 touchdowns in 2014 ... hauled in 48 passes for 785 yards and six touchdowns during his junior season in 2013 ... also played on the basketball team at Holy Cross.

Personal: MICHAEL CHIGOZIE CHIGBU ... born May 8, 1997.

KIRBY CHOATES DB, 6-0, 184 East Point, Ga., Tri-Cities HS

High School: Tri-Cities, coached by James Banks ... Scout.com three-star prospect, #60 ranked safety nationally, #27 ranked in the South ... DawgPost #76 ranked overall player in Georgia ... 247sports.com three-star prospect, #60 safety and #87 overall prospect in the state of Georgia in the composite rankings, and #53 safety nationally and #85 overall prospect in the state of Georgia in 247sports.com specific rankings ... two-way player for Tri-Cities, helping the Bulldogs to a 6-4 record ... nine carries for 222 yards and two touchdowns and also completed one pass for 12 yards his senior season.

Personal: KIRBY BERNARD CHOATES ... born March 1, 1997.

^{*}Enrolled at UGA in January 2015



2015 SIGNEES



TAE CROWDER RB, 6-3, 220 Hamilton, Ga., Harris County HS

High School: Harris County, coached by Dwight Jones ... Georgia Sports Writers Association Second Team All-State in Class AAAAA ... Atlanta Journal Constitution All-State Honorable Mention in Class AAAAA ... Scout. com three-star prospect ... 247sports.com two-star prospect, #269 WR and #214 overall prospect in the state of Georgia in the composite rankings, threestar prospect #221 WR and #181 overall prospect in the state of Georgia in 247sports.com specific rankings ... Rivals.com two-star prospect ... saw significant playing time at both WR and RB for the Tigers ... helped Harris County to a 9-4 record, going 6-0 in its region and advancing to the second round of the AAAAA State Playoffs ... rushed for 1,665 yards and 27 TDs as a senior, also recorded 204 yards and two touchdowns receiving ...three-year varsity player ... two-sport athlete while at Harris County as three-year letterman in basketball... averaged 15 points and six rebounds per game as a sophomore. Personal: DEQUARTAVIOUS "TAE" CROWDER ... born March 12, 1997.

TERRY GODWIN WR, 5-11, 170

Hogansville, Ga., Callaway HS

High School: Callaway, coached by Pete Wiggins ... 2014 American Family Insurance USA Today All-USA First Team defense ... PrepStar Magazine fivestar prospect, #14 ranked player nationally, Top 150 Dream Team ... Scout. com five-star prospect, #31 overall prospect, #6 WR overall, #4 ranked WR in the South ... DawgPost #4 ranked player in Georgia ... Rivals.com fivestar prospect, #1 overall athlete, #1 overall prospect in the state of Georgia, #10 overall prospect nationally ... 247Sports.com four-star prospect, #3 athlete prospect nationally, #7 prospect in Georgia, #48 overall prospect nationally ... ESPN.com four-star prospect, #5 ranked athlete in the nation and #7 overall prospect in Georgia ... Atlanta Journal-Const. 2014 Georgia Super 11... and Class AAA All-State defense ... 2014 Georgia Sports Writers Assn. All-State returner for Class AAA ... helped Callaway to a 7-5 overall record and a 3-1 record in Region 5-AAA in 2014 ... played basketball and baseball at Callaway. Personal: TERRY TYROME GODWIN ... born Oct. 23, 1996.

SAGE HARDIN OL, 6-6, 270 Atlanta Ga., Marist School

High School: Marist School, coached by Alan Chadwick ... PrepStar Magazine four-star prospect, #243 ranked overall player on top 300 All-America team...ESPN.com four-star prospect, #24 ranked OT in the nation, #27 overall prospect in Georgia ... Scout.com three-star prospect, #57 ranked OT nationally, #20 OT in the South ... DawgPost #56 ranked player in Georgia ... Rivals.com three-star prospect, #50 ranked OT in the nation, #49 overall prospect in the state of Georgia ... 247Sports.com three-star prospect, #57 OT nationally, #55 overall prospect in Georgia ... 2014 Atlanta Journal Constitution All-State Class AAAA offense ... 2014 DCFCA First Team All-Region ... Helped Marist finish runner-up in region and advance to third round of state playoffs. Personal: ALLEN SAGE HARDIN ... born Sept. 29, 1996.

DaQUAN HAWKINS DT, 6-4, 302 Atlanta, Ga., Westlake HS

High School: Westlake, coached by Bryan Love ... 247sports.com three-star prospect, #30 DT nationally, #56 prospect in Georgia ... ESPN.com three-star prospect, #31 DT in the country, #46 prospect in Georgia ... Rivals.com threestar prospect ... Scout.com three-star prospect, #45 ranked DT in the nation, #14 DT in the South ... DawgPost #53 overall player in Georgia ... selected to Region 3AAAAAA first team defense ... Atlanta Journal-Constitution Class AAAAAA All-State Honorable Mention ... two-way player for Westlake, playing both offensive and defensive line helping the Lions to a 10-2 record and a perfect 7-0 in their region ... In his senior season he recorded 65 tackles, 16 for loss, seven sacks, two forced fumbles and a blocked field goal ... as a junior he collected 33 tackles, six for loss, and five sacks.

Personal: DA'MAREA DAQUAN HAWKINS ... born June 1, 1997.

SAM MADDEN OL, 6-6, 350 Barnegat, N.J., Barnegat HS

High School: Barnegat, coached by Rob Davis ... PrepStar Magazine threestar prospect and All-East Region ... ESPN.com three-star prospect, #50 OT nationally, #8 player in the state of New Jersey ... 247Sports.com four-star prospect, #221 player nationally, #24 OT nationally, #5 player in the state of New Jersey ... Rivals.com three-star prospect, #53 OT nationally, #15 player in the state of New Jersey ... Scout.com three-star prospect, #81 OT nationally, #3 OT in the state of New Jersey ... also played on the defensive line in high school and recorded 15 tackles and six hurries his senior year ...team reached state playoffs all four years of his high school career.

Personal: SAMUEL JACOB MADDEN ... born June 12, 1996.

GARY McCRAE LB, 6-4, 220

Cuthbert, Ga., Randolph Clay HS

High School: Randolph Clay, coached by Daniel McFather ... Rivals.com three-star prospect, #42 OLB nationally, #53 player in the state ... ESPN fourstar prospect, #24 OLB nationally, #36 player in the state ... 247Sports.com four-star prospect, #24 OLB nationally, #35 player in the state ... Scout.com four-star prospect, #204 ranked player nationally, #17 ranked OLB in the country, #4 in the South ... DawgPost #18 ranked player in Georgia ... 2014 Atlanta Journal-Constitution All-State Class A honorable mention ... 2014 Georgia Sports Writers Association All-State Class A honorable mention ... also played basketball for Randolph Clay and was thrice named to the Albany Herald's Super 6 basketball team.

Personal: GARY MCCRAE ... born June 20, 1996.

RICO McGRAW DB, 6-0, 190 Nashville, Tenn., The Ensworth School

High School: Ensworth, coached by Ricky Bowers ... PrepStar four-star prospect, #181 ranked overall player in the country on its Top 300 All-America Team ... 2014 U.S. Army All-American ... Scout.com four-star prospect, #117 overall player in the nation, #17 CB in the country, #6 CB in the South, #4 overall player in Tennessee ... 247sports.com #145 overall player in the nation, #16 safety in the country, #6 prospect in Tennessee ... ESPN.com four-star prospect, #164 overall player in the country, #10 safety in the country, #81 player in the southeast, #4 prospect in Tennessee ... Rivals.com four-star prospect #242 player nationally, #17 safety in the country, #12 prospect in Tennessee ... 2013 and 2014 Tennessean first-team All-Midstate... Tennessee Sports Writers Assn. Division II-AA All-State Team ... as a junior led his team to a state title with 875 all-purpose yards, seven TDs, three INTs, five pass breakups, and 29 tackles ... helped lead Ensworth to a 10-2 record as a senior with 16.5 tackles, 2.5 for loss, three PBUs, a forced fumble and a fumble recovery. Personal: CEDRICO D'SHAD MCGRAW ... born Jan. 24, 1997.

CHAUNCEY RIVERS DE, 6-3, 252 Stone Mountain, Ga., Stephenson HS

High School: Stephenson, coached by Ron Gatrell ... Atlanta Journal-Const. 2014 Super 11 and Class 5-A All-State Team ... Georgia Sports Writers Association 2014 All-State Class 5-A First Team Defense and 2013 All-State Class 5-A Second Team Defense ... 2014 DeKalb defensive player of the year ... 2014 Georgia Region 6 5-A Defensive Player of the Year ... Rivals.com fourstar prospect, #74 player nationally, #5 SDE prospect, #10 overall prospect in the state of Georgia ... ESPN.com four-star prospect, #12 DE nationally, #17 ranked player in Georgia ... 247sports.com four-star prospect, #14 WDE nationally, #25 prospect in Georgia ... Scout.com four-star prospect, #283 ranked prospect and #26 DE nationally, #12 DE in the South ... DawgPost #22 ranked prospect in Georgia ... ranked #142 in PrepStar 300 ... during his senior season he accumulated 99 tackles, 19 tackles for loss, 10 sacks, five forced fumbles and an INT ... as a junior he had 108 tackles, 29 tackles for loss, and 15 sacks. Personal: CHAUNCEY RIVERS ... born June 12, 1997.

RASHAD ROUNDTREE DB, 6-1, 195 Evans, Ga., Lakeside HS

High School: Lakeside, coached by Steve Hibbitts ... Atlanta Journal-Constitution 2014 Super 11 ... 2013 and 2014 Class AAAAA All-State Teams ... 2013 Georgia Sports Writers Association All-State Class 5-A Second Team Defense ... 2015 Under Armour All-American ... 2013 Region 2 5-A Defensive Player of the Year ... 2013 All-County player of the year ... Rivals.com fivestar prospect, #33 overall player in the country, #3 ranked safety nationally, #5 ranked player in Georgia ... PrepStar Magazine four-star prospect, #53 overall player nationally ... ESPN.com four-star prospect, #78 prospect nationally, #4 safety in the country, #13 ranked player in Georgia ... 247sports.com four-star prospect, #239 overall player nationally, #11 ranked Safety in the country, #23 overall player in Georgia ... Scout.com four-star prospect, #239 player nationally, #18 safety in the country ... DawgPost #20 ranked player in Georgia ... finished senior season with 67 tackles and 3 interceptions, two he returned for TDs ... as a junior recorded 97 tackles and four interceptions.

Personal: RASHAD AMADEUS ROUNDTREE ... born Dec. 9, 1996.







DEVONDRE SEYMOUR OL, So., 6-6, 310

Suwanee, Ga., North Gwinnett HS, Hinds (Miss.) CC

Junior College: Hinds (Miss.) CC, coached by Gene Murphy ... 247sports. com four-star prospect, #19 JUCO prospect nationally, and #5 ranked JUCO OT ... ESPN.com four-star prospect, #31 JUCO prospect nationally, #4 JUCO OT prospect ... Rivals.com three-star prospect, #33 ranked JUCO player ... Scout.com three-star prospect, #40 JUCO prospect.

High School: North Gwinnett, coached by Bob Sphire ... ESPN.com fourstar prospect, #14 ranked OT nationally, #27 overall prospect in the state of Georgia, #124 overall player in the Southeast region ... ESPN Top 300 prospect, #259 overall prospect nationally ... Rivals.com three-star prospect, #42 ranked OT nationally, #45 overall prospect in the state of Georgia ... Fox Sports NEXT three-star prospect, #31 OT in the country ... Dawg Post #3 OT and #28 overall prospect in Georgia ... 247sports.com three-star prospect, #31 ranked OT nationally, #46 overall prospect in the state of Georgia ... helped lead North Gwinnett to an 11-2 record his senior season and the state quarterfinals...blocked for a rushing attack that totaled 1,862 yards and 17 TDs for the season, averaging 143 yards per game and 5.4 yards per carry in 2012 ... played a large role in North Gwinnett's 10-2 record and a Region 7 5-A Championship his junior season ... adopted son of former UGA All-American and NFL All-Pro Richard Seymour.

Personal: DEVONDRE ANTIONE SEYMOUR ... born Jan. 18, 1995.

ROQUAN SMITH LB, 6-1, 205 Montezuma, Ga., Macon County HS

High School: Macon County, coached by Larry Harold ... competed in the 2015 Under Armour All-America Game ... PrepStar Magazine five-star prospect, #61 nationally on its Top 150 Dream Team ... ESPN.com four-star prospect, #29 player nationally, #2 OLB nationally, #5 player in Georgia ... 247Sports.com four-star prospect, #71 ranked overall player nationally, #5 OLB nationally, #5 player in Georgia ... Rivals.com four-star prospect, #77 nationally, #6 OLB nationally, #9 player in Georgia ... Scout.com #62 ranked overall player nationally, #1 ranked MLB nationally, #1 ranked in the South ...DawgPost #6 ranked player in Georgia ... named the AJC 2014 Class AA Defensive Player of the Year ... named the Georgia Sports Writers Assn. 2014 Class AA Defensive Player of the Year ... led team to a 9-3 record and the Class AA playoffs.

Personal: ROQUAN DAEVON SMITH ... born April 8, 1997.

JAYSON STANLEY WR, 6-2, 198 Fairburn, Ga., Creekside HS

High School: Creekside, coached by Olten Downs ... Member of the Atlanta-Journal Const. 2014 Super 11 ... PrepStar Magazine four-star prospect, #164 player in the PrepStar Top 300 ... ESPN.com four-star prospect, #156 player nationally, #17 WR nationally, #20 player in the state ... 247Sports.com fourstar prospect, #234 player nationally, #27 WR nationally, #19 player in the state ... Rivals.com three-star prospect, #44 WR nationally, #38 player in the state... Scout.com four-star prospect, #42 WR in the country, #19 WR in the South ... DawgPost four-star prospect, #34 player in the state ... missed his senior season due to an ACL injury ... recorded 41 receptions for 817 yards and 16 TDs as a junior ... helped Creekside to the Georgia 5-A state playoffs his sophomore and junior years, including a state title in 2013 ... played in the 2013 Georgia Rising Seniors All-Star Game, was named game MVP and recorded two TDs for 70 and 47 yards ... also ran track, with a personal best 10.83 in the 100m, and won the Georgia AAAAA 4x100 meter relay in 2013 and 2014. Personal: JAYSON KYLE STANLEY ... born April 24, 1997.

JUWAN TAYLOR LB, 6-1, 195 Hollywood, Fla., Hallandale HS

High School: Hallandale, coached by Dameon Jones ... PrepStar three-star prospect, All-Southeast Region ... ESPN.com three-star prospect, #44 OLB nationally, #111 player in the state of Florida ... 247Sports.com three-star prospect, #37 ILB nationally, #136 player in the state of Florida ... Rivals.com three-star prospect, #32 OLB nationally, #69 player in the state of Florida ... Scout.com three-star prospect, #36 OLB nationally, #14 in the South, #4 in Florida ... led Hallandale to a 10-2 record, first-place finish in its district and the second round the state playoffs his senior year ... recorded 83 tackles and two interceptions his senior season ... named to the 2014 Broward County All-

Personal: JUWAN LEONARD TAYLOR ... born Aug. 13, 1996.

TRENTON THOMPSON DT, 6-4, 311 Albany, Ga., Westover HS

High School: Westover, coached by Octavia Jones ... named the 2014 Maxwell Football Club's National High School Player of the Year ... selected to represent the East in the U.S. Army All-American Bowl ... 2014 American Family Insurance USA Today ALL-USA First Team Defense ... 2014 USA Today All-USA Defensive Player of the Year ... Parade Magazine All-America Team ... PrepStar Magazine five-star prospect, #2 player in the PrepStar Top 300 ... ESPN.com five-star prospect, #3 player nationally, #2 DT nationally, #1 player in the state ... 247Sports.com five-star prospect, #1 player nationally, #1 DT nationally, #1 in the state ... Rivals.com five-star prospect, #7 player nationally, #2 DT nationally, #2 in the state ... Scout.com five-star prospect, #2 overall player nationally, #1 DT nationally, #1 DT in the South ... DawgPost #1 ranked player in Georgia Member of the Atlanta-Journal Constitution 2014 Super 11 ... 2014 Atlanta-Journal Constitution Class AAAA Defensive Player of the Year and member of the All-State Class AAAA First Team Defense ...tallied 84 tackles, including 36 tackles for loss and four sacks, one interception and one forced fumble in 2014... recorded 148 tackles, 12 tackles for loss, 17 sacks, one interception and one forced fumble his sophomore and junior seasons ... helped his team to the Georgia 4-A state playoffs his sophomore, junior and senior years.

Personal: TRENTON CHARLES THOMPSON ... born July 27, 1996.

D'ANDRE WALKER LB, 6-3, 212

Fairburn, Ga., Langston Hughes HS

High School: Langston Hughes, coached by Willie Cannon ... Parade Magazine All-America Honorable Mention ... 2014 U.S. Army All-American ... member of the Atlanta Journal-Constitution 2014 Class 6-A All-State Team ... named to the Georgia Sports Writers Association All-State Class 6-A First Team Defense ... PrepStar Magazine four-star prospect, #236 overall player in the PrepStar 300 All-American ... Rivals.com four-star prospect, #85 player nationally, #5 WDE nationally, #19 player in Georgia ... Scout.com four-star prospect, #79 player nationally, #7 OLB nationally, #1 in the South ... DawgPost #8 ranked player in Georgia ... 247sports.com four-star prospect, #165 overall player in the country, #10 WDE nationally, #13 player in Georgia ... finished his senior season with 102 tackles, including 29 tackles for loss and 23.5 sacks ... led team to a 9-2 record and the Class AAAAA playoffs.

Personal: D'ANDRE WALKER ... born Jan. 23, 1997.

SHAQUERY WILSON ATH. 6-1. 190 Coral Gables, Fla., Coral Gables HS

High School: Coral Gables, coached by Roger Pollard ... PrepStar three-star prospect and All-Southeast Region ... ESPN.com four-star prospect, #45 WR in the nation, #66 overall prospect in the state of Florida ... Scout.com three-star prospect, #62 WR nationally, #11 WR in Florida ... 247Sports.com three-star prospect, #58 S in the nation, #87 overall prospect in Florida ... Rivals.com three-star prospect, #22 ranked athlete prospect, #61 overall prospect in the state of Florida ... helped lead Coral Gables to a 9-4 record in 2014 season.

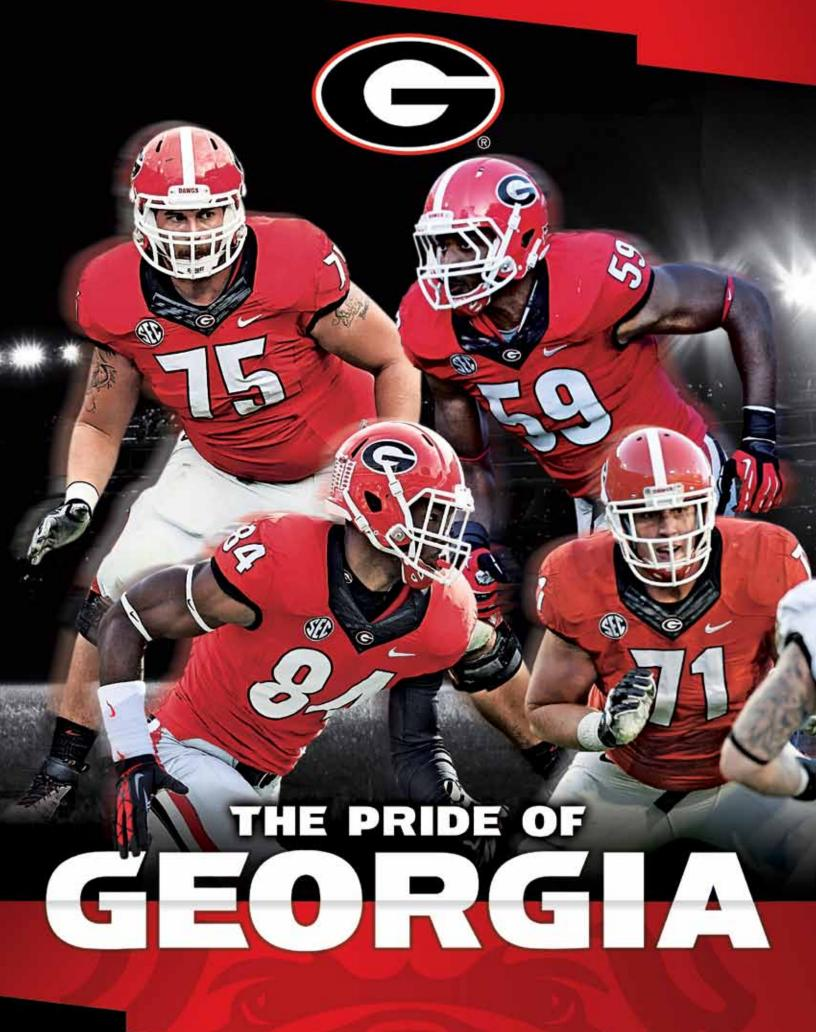
JUSTIN YOUNG DE, 6-4, 255

Personal: SHAQUERY LEE WILSON ... born July 3, 1996.

Loganville, Ga., Grayson HS

High School: Grayson, coached by Mickey Conn ... PrepStar three-star prospect and All-Southeast Region ... Rivals.com three-star prospect, #32 SDE nationally, #48 player in the state ... ESPN three-star prospect, #68 DT nationally, #112 player in the state ... 247Sports.com three-star prospect, #42 DT nationally, #87 player in the state ... Scout.com three-star prospect, #35 DT nationally, #9 ranked DT in the South ... DawgPost #41 ranked player in Georgia ... 2014 Atlanta Journal-Constitution All-State Class AAAAAA defense ... 2014 Georgia Sports Writers Association All-State Class AAAAAA first team ... helped lead Grayson to a 10-2 record during his senior season, including a win in the 5A state playoffs before a loss to Tucker in the second round.

Personal: JUSTIN YOUNG ... born June 12, 1997.





Did You Know?

- » Georgia has more combined recipients of the NCAA and National Football Foundation Post-Graduate Scholarship, NCAA Top Eight Award, and Academic All-America honors than any university in the South.
- SI.com ranked Athens, Ga., as the second-best sports town in the country and Athlon chose Athens as the No. 2 city in the SEC.
- » In the past 19 years, 99 Georgia players have been chosen in the NFL Draft, including No. 1 Matthew Stafford and No. 12 Knowshon Moreno in 2009, No. 4 A.J. Green in 2011, No. 17 Jarvis Jones and No. 30 Alec Ogletree in 2013 and No. 10 Todd Gurley in 2015.

Former Bulldog and current Carolina Panthers linebacker Thomas Davis was honored as the Walter Payton NFL Man of the Year before Super Bowl XLIX.

- » Georgia is the only school to have three different Super Bowl MVPs: Jake Scott of the Miami Dolphins, Terrell Davis of the Denver Broncos and Hines Ward of the Pittsburgh Steelers.
- » A total of six National Football Foundation National Scholar-Athletes played in Super Bowl XLIV, including the Saints' Jon Stinchcomb. Matt Stinchcomb, Jon's brother, won the Campbell Trophy in 1998 as college football's top scholarathlete, and he played in Super Bowl XXXVIII for the Oakland Raiders - the first overall and just the second Campbell Trophy honoree to play in the Super Bowl.
- » Georgia ranks fourth in the last decade and 14th all-time for number of players drafted by the NFL.



"Coach Richt's commitment to recruiting and then developing our student-athletes is based on his genuine desire to help his players achieve greatness on and off the field. Following Coach Richt's lead, we focus our recruiting efforts on the elite student-athletes who also desire to achieve greatness in the classroom, on the field and beyond."

> Bryan McClendon Recruiting Coordinator 2014 National Recruiter of the Year

GRADUATES 2 0 0 1



Johnny Brown Fall 2001



Randall Kendrick Fall 2001



Spring 2002



Spring 2002



Hap Hines Spring 2002



Spring 2002



LaBrone Mitchell Spring 2002



Justin Reynolds Spring 2002



Braxton Snyder Spring 2002

Ryan Fleming

GEORGIA FOOTBALL

"We take great pride in the quality of our intercollegiate athletic program at the University of Georgia. Our student-athletes perform at the highest levels on the field of competition and in the classroom. The vitality of UGA's athletic program plays an essential role in the total educational experience we offer as one of the nation's best public research institutions."

Jere W. Morehead President

Creating exceptional experiences for a lifetime

"Few universities in the country can match the history and tradition of the Georgia Bulldogs. We are committed to building on that foundation and providing our students all the resources they need to be successful in the classroom, on the playing field, and becoming productive citizens in our communities."

Greg McGarity J. Reid Parker Director of Athletics





The University of Georgia continues to provide the best for its students in all areas of the college experience.

We know students at the University have wonderful hopes and dreams of getting a degree, pursuing their career interests and becoming good citizens of communities in which they live. In athletics in general, and football in particular, we are proud to be a part of this mission to provide the foundation necessary for achieving these goals and dreams.

As stated in our coaches' mission statement, we are dedicated to assisting our student-athletes reach their full potential in the classroom, on the football field and in society.

Our coaching staff and support staff are dedicated to this mission and work tirelessly toward these objectives.

We are proud and excited to be part of the University of Georgia in preparing students for their future in every respect.

Sincerely,

Mark Richt

Mark Richt Head Football Coach



Corey Allen Summer 2002



Corrie Collier Summer 2002



Clint Larkin Summer 2002



Ben Lowe Summer 2002



Brent Rickman Summer 2002



Adrian Hollingshed Fall 2002



Brett Kirouac Fall 2002



Jon Stinchcomb Fall 2002



OPPORTUNITIES FOR SUCCESS

Billy Payne, an All-American for the Bulldogs, was the President and CEO for the 1996 Olympic Games (with three events taking place in Athens) and he is the current chairman of Augusta National Golf Club, home of The Masters.

"From the coaches, to the academic support staff, these student-athletes receive what I think is probably the best support and guidance to be found in the nation."

Dr. Audrey Haynes
Department of Political Science

"I hold the utmost respect and high regard for Coach Richt and his staff as they strive for each of their players to experience both academic and athletic excellence. Coach Richt and his staff set the bar high and give their studentathletes the support and tools needed to experience success. Their efforts have resulted in a well-respected and high-achieving team."

Kimberly D. Grantham Department of Marketing

Dr. Roosevelt Gilliam III, a former member of the Georgia football and track teams, serves with Cardiology Associates of Northeast Arkansas and is one of the nation's top cardiologists.

Former UGA tight end Scott Williams is a senior director of SEC Network sales.

"Coach Richt and his staff have done an excellent job of guiding student-athletes through their academic and athletic responsibilities. The Athletic Association seeks that elusive amalgam of high academic standards and a very successful athletic program. Consequently, we are just as committed to success 'between the hedges' as we are in

Dr. Gregory H. Robinson Department of Chemistry









"Opportunity: A good chance for self-advancement."

hatever the career goals of a student-athlete, becoming a Georgia Bulldog will provide the opportunity to achieve those objectives. All across the state of Georgia, the Southeast and in many of the 50 states, former Bulldogs are living lives of achievement, success, and self-fulfillment.

Creating exceptional experiences for a lifetime



Eric Zeier, record-setting quarterback at Georgia and a former NFL signal-caller, is now the color analyst for games on the Georgia Bulldogs Radio Network.



"The Athletic Association does a great job incorporating high academic standards into a very successful athletic program. There is a strong commitment to the success of student-athletes both on and off the playing field."

Michelle Garfield Cook Franklin College of Arts and Sciences



"As a member of the UGA faculty, and, as a UGA alumnus, I'm pleased that my alma mater is so committed to the lives of these young men; a commitment resulting from the integrity and vision of Coach Richt combined with the devoted academic staff."

Dr. David Gattie Biological & Agricultural Engineering



1980 team captain Frank Ros is the former Vice President for Hispanic Strategies for the Coca-Cola Company.



Former Bulldog All-SEC defensive end Mixon Robinson was a nationally renowned orthopedists, including a long stint as one of Georgia's team orthopedists.



"Coach Richt and his staff do a fantastic job of motivating our studentathletes to deliver their best, both on the field as well as in the classroom. As one of the most successful programs in the country, the UGA Athletic Association makes overall excellence a core value. UGA provides the best facilities, academic advisors, mentors and performance system resulting in an outstanding program."

Randy Groomes Terry College of Business



JT Wall Fall 2002



Josh Billue Spring 2003



Cap Burnett Spring 2003



Andy Hogan Spring 2003



Jared Noblet Spring 2003



Ben Watson Spring 2003



Robert Brannon Summer 2003



Ryan Davis Summer 2003

PREPARATION FOR SUCCESS




RANKIN M. SMITH SR. STUDENT-ATHLETE ACADEMIC CENTER / STUDENT SERVICES

he Rankin M. Smith Sr. Student-Athlete Academic Center, which opened in 2002, provides the cutting-edge resources Georgia's football players and other student-athletes need to achieve their academic goals.

Named for UGA alumnus and former Atlanta Falcons owner Rankin Smith Sr. (pictured above right) and built following a generous \$3.5 million contribution from the Smith family, the center features tutorial rooms, computer labs, counselors' offices and teaching space.





(()
Aaron Murray was named one of the recipients of the 2013 National Football Foundation Scholar-Athlete Awards.
Georgia has a national-best 13 NFF post-graduate scholars.

Tight end Aron White delivered the student graduation address at the Fall 2010 commencement exercises.





Brandon Sarver Summer 2003



Terin Smith Kirby Towns Summer 2003 Summer 2003



Kirby Towns Cory Phillips Summer 2003 Fall 2003



Jarrett Berry Spring 2004



Brandon Carley Spring 2004

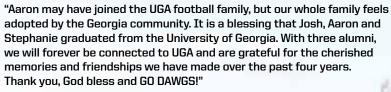


Patrick Croffie Spring 2004



Burt Jones Spring 2004

WHAT PARENTS SAY



Lauren Murray



"A.J. had a great time at UGA. He couldn't have made a better choice. The coaches, the administration, the staff and the players all had his best interest at heart. The coaches treat our sons like their own family. I didn't have to worry about my son because I know that he was well taken care of."

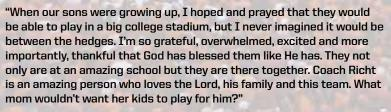
Dora and Woodrow Green

"I am very proud of Justin's decision to attend Georgia. The coaching staff at UGA did everything that they said they would and didn't make any promises that they did not keep. Justin was already a good kid, but UGA brought out the best in him. I have no complaints and know he made a wise choice."

Kimberly Houston

"UGA exceeded our expectations academically as well as athletically. As parents of a student-athlete, we were very pleased with the coaching staff and administration. Brandon enjoyed his experience in Athens. We look forward to his continued growth on and off the field now as he begins his NFL career."

Alfred, Lisa, & Alfred Boykin Jr.



Lori Theus







Jeff Lyons Spring 2004



Sean Rivas Spring 2004



Decory Bryant Summer 2004



Kevin Breedlove Summer 2004



Gabe Galt Fall 2004



David Greene Fall 2004



Arnold Harrison Fall 2004



Derrick Holloway Fall 2004

WHAT PARENTS SAY





"Academically, Matthew enjoyed that part of his experience at Georgia. Athletically, he loved the time he had on the team. He made great friends and was very happy with the whole coaching staff. He loved Athens, especially with his sister Page also attending UGA."

Margaret Stafford

"Georgia made David's dream come true. He had one aspiration growing up — to play football at UGA. Coach Richt saw something in a raw kid and as a result fulfilled that dream. Georgia's staff held him to high expectations both on and off the field. That is how he was raised and it was so reassuring knowing that our philosophies and beliefs regarding expectations were continued without fail or compromise. The coaches encouraged and rewarded his work ethic and leadership. David's experience at UGA was a blessing not only for him but our entire family."

James and Patricia Andrews






"The UGA Football program provided opportunities for Matt and Jon to develop spiritually, socially, academically and physically. Our eight-plus years as a part of the program were wonderful and positive for our family."

The Stinchcomb Family





"It was a wonderful experience to watch Ron, Champ and Boss represent the University of Georgia as student-athletes with dignity and pride and become positive men in today's society. I deemed it an honor to have worn the red and black among the fans, faculty and coaching staff."

Elaine Bailey



Jake Honeycutt Fall 2004



Jake Hooten Fall 2004



Jonathan Kilgo Fall 2004



Ronnie Powell Fall 2004



Chris Shaw Fall 2004



Jeremy Thomas Fall 2004



Will Thompson Fall 2004

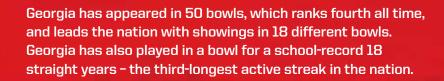


Evan Wells Fall 2004

81



BOWL BOUND



Nation's Top Bowl Teams (All-Time)

Team	# of Games	W - L - T
Alabama	61	34-24-3
Texas	53	27-24-2
Nebraska	51	25-26-0
GEORGIA	50	28-19-3
Southern Ca	l 50	33-17-0
Tennessee	50	26-24-0
Oklahoma	48	28-19-1
LSU	46	23-22-1
Ohio State	45	21-24-0
Michigan	43	20-23-0

Creating exceptional experiences for a lifetime





Tommy Wilson Fall 2004



Billy Bennett Spring 2005



Reggie Brown Jevaris J Spring 2005 Spring



Jevaris Johnson Spring 2005



Porter Lady Spring 2005



Philip Nix Spring 2005



Jeff Harris Summer 2005



Albert Hollis Summer 2005

BOWL BOUND





Georgia's Bowl Record

Team	# of Games	W - L - T
Belk	1	1-0-0
Bluebonnet	1	0-1-0
Capital One/Citrus/	6	4-1-1
Tangerine		
Chick-fil-A/Peach	5	3-2-0
Cotton	3	2-1-0
Gator	4	2-1-1
Hall of Fame	1	0-1-0
Independence	2	2-0-0
Liberty	3	1-2-0
Music City	1	0-1-0
O'ahu	1	1-0-0
Oil	1	1-0-0
Orange	3	2-1-0
Outback	4	3-1-0
Presidential Cup	1	0-1-0
Rose	1	1-0-0
Sugar	9	4-5-0
Sun	3	1-1-1

Creating exceptional experiences for a lifetime







Gerald Anderson Fall 2005



Greg Blue John DeGer Fall 2005 Fall 200



John DeGenova Damie Fall 2005 Fall 3



Damien Gary Fall 2005



Mike Gilliam Fall 2005



Orantes Grant Fall 2005



Lee Jackson Fall 2005




Brian Jordan Fall 2005

83



BULLDOGS IN THE NFL










he Georgia Bulldogs have always held a prominent place in the NFL. In the last 11 years alone, 29 former Bulldogs have helped their teams reach the Super Bowl, including Super Bowl XL MVP Hines Ward, XLIV winners Jon Stinchcomb and Charles Grant, XLV winner Jarius Wynn, XLVI winner D.J. Ware, XLVII winners Dannell Ellerbe and DeAngelo Tyson and XLVIII winner Chris Clemons.





A.J. Green, WR







GRADUAT SINCE 0 E S 0 1



Bryan McClendon Fall 2005



Dennis Roland Fall 2005



Ryan Schnetzer Fall 2005



D.J. Shockley Fall 2005



Jamario Smith Fall 2005



Russ Tanner Fall 2005



Josh Brock Spring 2006





Josh Herndon Spring 2006


BULLDOGS IN THE NFL



















Darrell Holmes Spring 2006



Marcus Jackson Da Spring 2006 S



David Jacobs Spring 2006



Bartley Miller Spring 2006



Martrez Milner Spring 2006



Ryan Sewell Spring 2006



Ken Veal Spring 2006



Matt Adcock Summer 2006




BULLDOGS IN THE NFL





Current NFL Bulldogs

- » David Andrews, C, New England Patriots
- » Geno Atkins, DT, Cincinnati Bengals
- » Clint Boling, G,Cincinnati Bengals
- » Brandon Boykin, CB, Philadelphia Eagles
- » Marlon Brown, WR, Baltimore Ravens
- » Drew Butler, P, Arizona Cardinals
- » Orson Charles, TE, New Orleans Saints
- » Chris Clemons, DE, Jacksonville Jaguars
- » Sanders Commings, CB, Kansas City Chiefs
- » Chris Conley, WR, Kansas City Chiefs
- » Thomas Davis, LB, Carolina Panthers
- » Akeem Dent, LB, Houston Texans

















Bruce Adrine Fall 2006



Dale Dixson
Fall 2006



Ray Gant Fall 2006



Alex Jackson Fall 2006



John LaValley Fall 2006



Tony Milton Fall 2006




Quentin Moses Fall 2006



Joseph O'Keefe Fall 2006

BULLDOGS IN THE NFL











Current NFL Bulldogs

- » Demarcus Dobbs, DT, Seattle Seahawks
- » Ray Drew, DE, Miami Dolphins
- » Kris Durham, WR, Tennessee Titans
- » Dannell Ellerbe, LB, New Orleans Saints
- » Kwame Geathers, DT, Cincinnati Bengals
- » Cordy Glenn, OT, Buffalo Bills
- » Kedric Golston, DE, Washington Redskins
- » A.J. Green, WR, Cincinnati Bengals
- » Todd Gurley, RB, St. Louis Rams
- » Amarlo Herrera, LB, Indianapolis Colts
- » Justin Houston, LB, Kansas City Chiefs
- » John Jenkins, DT, New Orleans Saints











Mario Raley Fall 2006



Tony Taylor Joe T Fall 2006 Fa



Joe Tereshinski Stephen Fall 2006 Fall 20



Stephen White Fall 2006



Kentrell Curry Spring 2007



Gordon Ely-Kelso Spring 2007



Trahern Holden Spring 2007



Nick Jones Spring 2007



BULLDOGS IN THE NFL



Current NFL Bulldogs

- » Tim Jennings, CB, Chicago Bears
- » Charles Johnson, DE, Carolina Panthers
- » Toby Johnson, DL, Tennessee Titans
- » Abry Jones, DT, Jacksonville Jaguars
- » Ben Jones, C, Houston Texans
- » Jarvis Jones, LB, Pittsburgh Steelers
- » Reshad Jones, S, Miami Dolphins
- » Tavarres King, WR, Tampa Bay Buccaneers
- » Arthur Lynch, TE, Miami Dolphins
- » Hutson Mason, QB, Washington Redskins
- » Aaron Murray, QB, Kansas City Chiefs
- » Alec Ogletree, LB, St. Louis Rams
- » Bacarri Rambo, S, Buffalo Bills















Kregg Lumpkin Spring 2007



Zeb McKinzey Spring 2007



Preston Pannell Des Williams Spring 2007 Spring 2007



Chris Burgett Summer 2007



Trey Chandler Summer 2007



Marquis Elmore Summer 2007



Daniel Inman Summer 2007

BULLDOGS IN THE NFL









Current NFL Bulldogs

- » Garrison Smith, DT, San Francisco 49ers
- » Matthew Stafford, QB, Detroit Lions
- » Damian Swann, DB, New Orleans Saints
- » Mike Thornton, DL, Pittsburgh Steelers
- » DeAngelo Tyson, DE, Baltimore Ravens
- » Fernando Velasco, C, Carolina Panthers
- » Blair Walsh, K, Minnesota Vikings
- » Cornelius Washington, OLB, Chicago Bears
- » Ben Watson, TE, New Orleans Saints
- » Shawn Williams, S, Cincinnati Bengals
- » Ramik Wilson, LB, Kansas City Chiefs
- » Jarius Wynn, DE, Buffalo Bills









Sean Bailey Summer 2007



Andy Bailey Thomas B Fall 2007 Fall 200



Thomas Brown Fall 2007



A.J. Bryant Fall 2007



Thomas Flowers Fall 2007



T.J. Gartrell Fall 2007



Chris Gaunder Fall 2007



Mikey Henderson Fall 2007





Marcus Howard Fall 2007



Jason Johnson Fall 2007



Justin Lyles Fall 2007



Andrew Williams Fall 2007



Ben Wilson Fall 2007



Eric Zeier Fall 2007



Percy Croffie Spring 2008



Jamie Henderson Spring 2008





Mitchell Pittman Spring 2008



Fernando Velasco Spring 2008



Patrick Williams Spring 2008



Jarvis Jackson Spring 2008



Spring 2008



Jeremy Lomax Danny Verdun-Wheeler Summer 2008



Ben Boyd Fall 2008



CJ Byrd Fall 2008



BUTTS-MEHRE HERITAGE HALL



historical displays for all UGA athletic teams and the administrative offices of the Athletic Association.

Additionally, the building displays exhibits and artifacts celebrating Georgia's academic and athletic excellence. The second floor includes the Larry Munson Trophy Room, named in honor of Georgia's legendary former radio broadcaster.

Creating exceptional experiences for a lifetime



🖒 eorgia's \$40 million expansion and renovation of







Dannell Ellerbe Fall 2008



Demiko Goodman Fall 2008



Kenneth Harris Fall 2008



Wes Jacobs Fall 2008



Mohamed Massaquoi Fall 2008



Brian Mimbs Fall 2008



Thad Parker Fall 2008



Brannan Southerland Fall 2008

BUTTS-MEHRE HERITAGE HALL









he Donald M. Leeburn Jr. Locker Room features a commons area, a lounge, televisions, message centers, computer stations and video game stations as well as displays celebrating team and individual accomplishments.

Adjacent to the locker room and lounge are the equipment room and the team meeting room, which can be utilized for watching films and motivational videos as well as press conferences.



Darrius Swain Fall 2008



Terreal Bierria Tr Spring 2009



Tripp Chandler And Spring 2009



Antavious Coates Spring 2009



Jonathan deLaureal Spring 2009



Bo Fowler Spring 2009



Drew Gully Spring 2009



Ian Smith Spring 2009

SANFORD STADIUM





Jason Aldean, left, and Ludacris performed at Sanford Stadium in April of 2013.

"Growing up, I was a big fan. For anybody from this state or a fan of this team, that [stadium] is like a church. It's like, 'Can you believe we went from playing these little hole-in-the-wall bars to playing the Georgia mecca?"

Jason Aldean, country music star & ACM Awards Male Vocalist of the Year



TOP FOOTBALL **STADIUMS**

Sanford Stadium was chosen by Reader's Digest as one of the Top 10 Football Stadiums collegiate or professional in the country.

2014 NCAA DIVISION I FBS HOME ATTENDANCE TEAM LEADERS

1. Ohio State 106,296 2. Texas A&M 105,123 3. Michigan 104,909 4. LSU 101,723 5. Penn State 101,623 6. Alabama 101,534 7. Tennessee 99,754 8. 94,103 Texas Georgia 92,746



91,249 10. Nebraska 11. Auburn 87,451 Florida 12. 85,834 Oklahoma 13. 85,162 14. Florida St. 82,211 Clemson 81,752 15. 16. South Carolina 81,381 17. Notre Dame 80,795 18. Wisconsin 79,520 19. **UCLA** 76,650 74,681 20. Michigan St.

SINCE GRADUATES



Michael Turner Spring 2009



Rod Battle Fall 2009



Stephen Braue Fall 2009



Joe Cox Fall 2009



Bryan Evans Fall 2009



Randall Godfrey Fall 2009



Andrew Jensen Fall 2009



Prince Miller Fall 2009

WOODRUFF PRACTICE FIELDS











amed for legendary coach George "Kid" Woodruff, the Woodruff Practice Fields Complex includes four practice fields – two with natural grass and two with newly installed FieldTurf. In May, Georgia announced the state-of-the-art Indoor Athletic Facility will be built on the northeast corner of the Butts-Mehre Heritage Hall and will extend northward parallel to Rutherford Drive to the end of the current grass field. The target date for construction to begin is January 2016.





Michael Moore Fall 2009



Jeff Owens E



Erik Robinson Fall 2009



Vince Vance Fall 2009



Marcus Washington Fall 2009



Kade Weston Fall 2009



Tony Wilson Fall 2009



Geno Atkins Spring 2010

95

STRENGTH + CONDITIONING






Pound the G

hat is the mantra emphasized by first-year Georgia strength coach Mark Hocke: "Whenever our guys get tired or they're thinking of giving in, we tell them, 'Pound the G' on their chest and remember why you do it. And if your brother needs a lift, tell him to 'Pound the G,' too. We're chasing greatness and setting a high standard on energy and enthusiasm."

Hocke and his staff members are headquartered in the stateof-the-art William K. Holmes Family Weight Room and employ a program with some of the most progressive equipment in the

country. The spacious weight room, in conjunction with the adjacent Woodruff Practice Fields and Nalley Multi-Purpose Room, allows for the most efficient workout sessions.

Another integral part of the program is the Leon Farmer Award (pictured below at left). Given in honor of Athens businessman Leon Farmer, who was a major contributor in the funding of the Butts-Mehre expansion, the award is presented annually to the player whose dedication to the strength and conditioning program results in a significant contribution to the football team.



GRADUATES SINCE 2001





Justin Fields Spring 2010



Spring 2010



Casey Nickels



Christian Norton Spring 2010



Kevin Perez Spring 2010



Marquise Brown Spring 2010

Shaun Chapas Spring 2010




Kris Durham

Spring 2010



Spring 2010







Vernon Spellman Spring 2010



Coleman Watson Bran Spring 2010 Sp



Brandon Wheeling Spring 2010



Quintin Banks Fall 2010



Brian Brewer Fall 2010



Chris Davis Fall 2010



Josh Davis Fall 2010



Akeem Dent Fall 2010



ATHLETIC TRAINING

The goal of the Georgia athletic training staff is two-fold: the prevention and care of injuries. Prevention is accomplished through pre-participation physical exams, preventative maintenance rehabilitation programs, taping, bracing, padding and education. When injuries do occur, the athletic training staff's responsibility is to evaluate, diagnose and provide proper care. Director of Sports Medicine Ron Courson and staff have a common goal of returning the athlete to his performance level as quickly and as safely as possible.









Demarcus Dobbs Fall 2010



Darryl Gamble Fall 2010



Akeem Hebron Fall 2010



Fred Munzenmaier Fall 2010



Derek Rich Fall 2010



Tanner Strickland Fall 2010



Kiante Tripp Fall 2010



Aron White Fall 2010

ATHLETIC TRAINING





Creating exceptional experiences for a lifetime

he Harold Harrison Athletic Training Room features top-of-the-line equipment in order to provide the highest quality of health care available. Team physicians in various specialties provide outstanding on-site care for the studentathletes. Another way Georgia keeps its studentathletes healthy is through proper diet. UGA has an outstanding sports nutrition staff whose charge is to determine the dietary needs of each individual player and to formulate a meal plan that will produce positive results on and off the field.





Charles White Fall 2010



Brandon Wood Fall 2010



Jonathan Batson Spring 2011



Drew Butler Spring 2011



Matt DeGenova Spring 2011



Darius Dewberry Spring 2011



Tony Gilbert Spring 2011



Logan Gray Spring 2011









In the spotlight...that's the Bulldogs.

epresentatives of newspapers, radio and TV stations, internet sites and magazines are regular visitors to Georgia's games and practices. Bulldog student-athletes are covered by daily newspapers throughout the Southeast, including all the major dailies in the state of Georgia and Chattanooga, Tenn.

Live television, sidelines packed with photographers and videographers and full press boxes are staples at Georgia. The Bulldogs' regular-season and bowl games in recent years have been broadcast by CBS, FOX, ESPN, ESPN2, ESPNU, ABC, SEC Network, CSS and FSN. Moreover, Georgia's G-Day Game in 2009 was shown nationally on ESPN and additional G-Day Games have been televised by the SEC Network. Georgia now averages all 12 regular-season games per year on TV, most of which are national broadcasts. ESPN's GameDay made stops in Athens in 2008 and 2013.

Georgia alums can be found in several electronic media outlets today, including David Greene, David Pollack, Matt Stinchcomb and Maria Taylor, who have duties for ESPN and the SEC Network, as well as D.J. Shockley with the Big 10 Network, Marcus Stroud with Fox Sports South, Hines Ward with NBC and Dominique Wilkins with the Atlanta Hawks.



Georgia was chosen as one of the Football Writers Association of America's "Super 11" sports communications departments five out of six years and is the only school to earn the distinction five straight seasons.







GRADUATES SINCE 2001



Josh Murray Spring 2011



Cortney Newmans Spring 2011



Ian Knight Summer 2011



Justin Anderson Fall 2011



Candler Cook Fall 2011



Thomas Davis Fall 2011



Demetric Evans Fall 2011



Eric Elliot Fall 2011

100

BULLDOGS IN THE SPOTLIGHT





Bruce Figgins Fall 2011



Ben Harden Fall 2011



Nic Clemons Fall 2011



Josh Sailors Fall 2011



Richard Samuel Fall 2011



Trinton Sturdivant Fall 2011



Israel Troupe Fall 2011



John Bodin Spring 2012

101

GEORGIA TRADITION

The 1892 Bulldogs and Coach Glenn "Pop" Warner, who guided the Bulldogs in 1895 and 1896.



Former Georgia safety Jake Scott was inducted into the College Football Hall of Fame in December 2011.





In April of 2015, former Georgia All-America football player and current Augusta National Golf Club Chairman Billy Payne welcomed six Bulldogs to the field for the Masters. (L to R): Erik Compton, Bubba Watson, Brendon Todd, Payne, Chris Kirk, Brian Harman and Russell Henley.



1982 Heisman Trophy winner Herschel Walker.



Center David Andrews (middle) was named the 2014 Vince Dooley Most Valuable Player for the Bulldogs. Andrews was presented the award by Dooley (left) and Coach Mark Richt (right).

Tradition:

"The handing down of beliefs, legends, and customs from generation to generation."

Georgia played its first football game in 1892. Since that time the Bulldogs have built the tradition that is the standard in college football. Through the years, hundreds of young men of great character have accepted the challenge and come to Athens to become part of that tradition. They have become a part of the legends of the past, and the legends that are molding the future.

10-Win Seasons (Total) by Division I-A Teams:

Alabama	34	GEORGIA	21	Florida	13
Oklahoma	32	Texas	21	Arkansas	12
USC	27	Tennessee	20	Auburn	13
Michigan	26	Penn State	19	Texas A&M	10
Nebraska	26	BYU	16	Washington	10
Ohio State	23	Notre Dame	16		

Sports Illustrated

All-Decade Teams (All sports, position by position, the best players since the turn of the century)

Miami (Fla.)

NFL: WR Hines Ward, Steelers | CB Champ Bailey, Redskins/Broncos COLLEGE FOOTBALL: DE David Pollack, Georgia

GRADUATES SINCE

Florida State 22



Brandon Bogotay Spring 2012



Clint Boling Spring 2012



Ty Frix Spring 2012



Billy Johnson Spring 2012



Tavarres King



Greg Lanier Spring 2012



Jeremy Longo Spring 2012



Aaron Murray Spring 2012

Spring 2012



GEORGIA TRADITION



Thomas Brown



rivals.com

College Football Team of the Decade (For the 2000s)

DEFENSE: E David Pollack (2001-04)

SPECIALIST: K Billy Bennett (2000-03)

UGA dedicated the Vince Dooley Athletic Complex in 2008.

Marked by a statue of Dooley being hoisted on the
shoulders of players, the Vince Dooley Athletic Complex
includes Butts-Mehre Heritage Hall, Spec Towns Track, the
Woodruff Practice Fields, Stegeman Coliseum, the Coliseum
Training Facility, the Rankin M. Smith Sr. Student-Athlete
Academic Center, Foley Field and the Dan Magill Tennis Complex.



These student-athletes are entrusted to my care. I will train them to the best of my ability. I will develop them into smartly disciplined, physically fit, highly trained athletes thoroughly indoctrinated in love for the Georgia Bulldogs who represent the University of Georgia and the athletic program in the highest possible manner. I will encourage our athletes and insist that they perform to the best of their ability in the classroom as well as in the arena of competitive athletics. I will require of them, and demonstrate by my own example, the highest standards of integrity, personal conduct, morality, sportsmanship and professional skill.

- » Mark Richt will enter the 2015 season as the nation's fourth-winningest active coach.
- » Mark Richt is one of only seven coaches to win two SEC titles in his first five seasons. That list also includes former Georgia coach Vince Dooley.
- Mark Richt is one of only five coaches to record 120 or more wins in his first 13 seasons as a head coach
- » Mark Richt is one of only six coaches to record four straight 10-win seasons, joining the likes of Bear Bryant and Vince Dooley.









Jermaine Smith Spring 2012



Jeremy Sulek Spring 2012



Wes Van Dyk Spring 2012



Jason Veal Spring 2012



Jarius Wynn Spring 2012



Luis Capella Fall 2012



Sanders Commings Fall 2012



Jonathan Owens Fall 2012



CHAMPS/LIFE SKILLS



The CHAMPS/Life Skills program focuses on commitments made by the University of Georgia to foster the growth and development of student-athletes.

Creating exceptional experiences for a lifetime



A Commitment to Academic Excellence

A Commitment to Athletic Excellence

A Commitment to Personal Development

A Commitment to Service

A Commitment to Career Development

A Commitment to Leadership Development





Terrance Edwards



Fall 2012



Fall 2012



Bacarri Rambo Christian Robinson Cornelius Washington Fall 2012



Tra Battle Spring 2013



Taylor Bradberry Spring 2013



Chris Burnette Spring 2013



Spring 2013



Matt Degenova Reuben Faloughi Spring 2013

ACCENT ON SERVICE









CHAMPS/Life Skills

he CHAMPS/Life Skills program was developed by the National Association of Collegiate Directors of Athletics (NACDA) to help student-athletes broaden their horizons beyond the classroom and field of competition.

This program at Georgia is defined as "BALANCE" -Bulldog Athletes for Lifeskill Awareness and the Necessary Choices for Excellence.

SEC Community Service

1998	Matt Stinchcomb	: 2004	David Pollack	2009	Jeff Owens
1999	Brett Millican	2005	D.J. Shockley	2010	Kris Durham
2000	LaBrone Mitchell	2006	Quentin Moses	2011	Drew Butler
2001	Jon Stinchcomb	2007	Kelin Johnson	2012	Aaron Murray
2002	Ben Watson	2008	Mohamed	2013	Chris Burnette
2003	David Greene		Massaquoi	2014	Chris Conley

National Good Works Team

The AFCA Good Works Team honors 22 men annually for community service, and Georgia has had 15 honorees since 1992 - the most of any school in the nation.

1992	Alec Millen	2000	Brett Millican	2007	Kelin Johnson
1993	Travis Jones	2001	Jon Stinchcomb	2009	Jeff Owens
1995	Brian Smith	2003	David Greene	2011	Aron White
1997	Matt Stinchcomb	2005	D.J. Shockley	2012	Aaron Murray
	Matt Stinchcomb			2014	Chris Conley





In 2015, several national media outlets aired a story on Malcolm Mitchell's involvement with a previously all-ladies book club in Athens. In the report, Mitchell talked at length about his early struggles with reading and how reading has dramatically changed his life. Mitchell's story has served as an inspiration to many and he has spoken to several school groups around the state about the importance of reading.

GRADUATES



Dallas Lee Spring 2013



Jamie Lindley Spring 2013



Arthur Lynch Spring 2013



Dustin Royston Spring 2013



Drew Wilson Spring 2013



Greg Bingham Fall 2013



Corev Campbell Fall 2013




Michael Erdman Fall 2013



Brandon Harton Fall 2013

ACCENT ON SERVICE



Austin Herod Fall 2013



Ethan Jackson Fall 2013



Clinton Kirk Fall 2013



Rhett McGowan Fall 2013



Connor Norman Fall 2013



Alex Parsons Fall 2013



Jamal Payette Fall 2013



Blake Sailors Fall 2013



Chase Vasser Fall 2013

BULLDOGS OFF THE FIELD







Creating exceptional experiences for a lifetime





eing a Georgia Bulldog means being successful on the field and having fun off the field. Georgia's players further strengthen their team bonds by enjoying nongridiron activities. During Coach Mark Richt's tenure, the Bulldogs have taken breaks from practice by cooling off in the pool at Gabrielsen Natatorium inside the Ramsey Center, riding horses at Georgia's equestrian complex, participating in a Richt-led bowling league, playing paintball at a nearby establishment and golfing for a breast cancer awareness charity. Said Richt, "We try to do things every year for camaraderie and fun, and I think the players always enjoy what we do." The Bulldogs also extended that enjoyment by taking money from a bowl gifts package and purchasing approximately \$3,000 worth of electronics for the Athens Boys and Girls Club.



Drew Wilson Fall 2013



Rantavious Wooten Curtis "C.J." Wyatt Fall 2013 Fall 2013



Chris Young Fall 2013



Brandon Burrows Spring 2014



Marc Deas Spring 2014



Rowdy Francis Spring 2014



Kenarious Gates Spring 2014



Wright Gazaway Spring 2014

WALK-ONS MAKE GOOD AT UGA

Verron Haynes Transferred to UGA as a walk-on in 1998. He rushed for 653 vards in his final four games and was drafted by Pittsburgh in 2002.

Dale Williams A transfer from The Citadel, Williams earned a scholarship and starting job on the 1980 national championship team.

Cory Phillips Phillips walked on at UGA and by his sophomore season started five games including a school record-tying fourtouchdown pass performance against Kentucky in 2000.

Jeremy Thomas Thomas transferred to Georgia in 2001 from the United States Air Force Academy, From 2002-04, the fullback appeared in 30 games, including 15 starts.

Rusty Russell Son of former UGA Defensive Coordinator Erk Russell, he was a three-year starter (1973-75) at three different positions.

Mike Fisher A transfer from Furman, Fisher earned a scholarship and starting role during the 1980 national championship season.



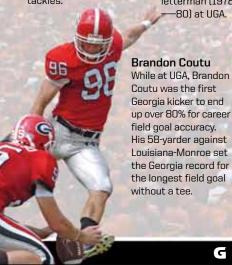









Nate Taylor Taylor is currently fifth on the all-time Georgia tackle list with 390 career tackles.



Jav Russell Son of former UGA **Defensive Coordinator** Erk Russell, Russell was a three-year letterman (1978-79--80) at UGA.

By his senior season in 2002, Wall was a starter on what became the team with the most victories in Georgia history (13). He was drafted by Pittsburgh in 2003.

J.T. Wall



Richard Tardits From France, Tardits showed up for spring practice in 1985. By the time his career had ended in 1988 he had become Georgia's all-time career quarterback sack leader with 29.



Billy Bennett Bennett became the NCAA's all-time leader in field goals, the SEC's top career scorer and UGA's all-time leader in extra points. All told, Bennett finished with 29 NCAA, SEC and UGA records.





IronE Singleton

IronE (formerly Ron) was an Atlanta native who walked on at Georgia in 1998. While at UGA, he majored in Speech Communication and Theater, leading to roles in such projects as "The Blind Side" and "The Walking Dead."

GRADUATES SINCE 2 0 0 1



T.J. Stripling Spring 2014



Mike Thornton Spring 2014



Kosta Vavlas Spring 2014



Seth Watts Spring 2014



Parker Welch Spring 2014



Shawn Williams Spring 2014



Hugh Williams Spring 2014




Mark Beard Fall 2014

EAST CAMPUS VILLAGE





Creating exceptional experiences for a lifetime



the University campus in recent years has been East
Campus. The Ramsey Center, named by Sports Illustrated as the nation's best college student activities center, anchors East
Campus. And since 2004,
East Campus Village has been the home of thousands of UGA students, including many student-athletes. East Campus Village includes modern, on-campus living facilities and provides the best in dining halls.



Michael Bennett Fall 2014



Chris Conley Fall 2014



Adam Erickson Fall 2014



Kolton Houston Fall 2014



Austin Long Fall 2014



Hutson Mason Fall 2014



Taylor Maxey Fall 2014



AJ McDonald Fall 2014



THIS IS UGA/THIS IS ATHENS

the academic, athletic and social experience at the University of Georgia. UGA is a leader among public universities nationally with a breadth and diversity of degree programs that rival any institution of higher learning. With its top-notch facilities campus-wide, the University of Georgia is an ideal setting for anyone to pursue a world-class education.

UGA by the Numbers...

Founded: January 27, 1785; UGA was the first state-chartered university in America.

Location: Athens, Ga. (Clarke County) located about 60 miles northeast of Atlanta

Schools and Colleges:

Franklin College of Arts and Sciences, College of Agricultural and Environmental Sciences, School of Law, College of Pharmacy, Daniel B. Warnell School of Forestry and Natural Resources, College of Education, Graduate School, C. Herman and Mary Virginia Terry College of Business, Henry W. Grady College of Journalism and Mass Communication, College of Family and Consumer Sciences, College of Veterinary Medicine, School of Social Work, College of Environment and Design, School of Public and International Affairs, College of Public Health, Eugene P. Odum School of Ecology, and College of Engineering. The university is also home to the Georgia Regents University/ University of Georgia Medical Partnership.

Academic Offerings:

- » 22 Baccalaureate degrees in more than 140 fields
- » 35 Master's degrees in 137 fields
- » Specialist in Education degree in 19 major fields
- » 5 Doctoral degrees in 96 areas
- » Professional degrees in law, pharmacy and veterinary medicine
- » More than 170 Study Abroad & exchange programs





Greg Mulkey Fall 2014



Sterling Bailey Spring 2015



Faton Bauta Spring 2015



Michael Gilliard Spring 2015



Jesse Jones Spring 2015



Jackson Loonam Spring 2015



Kareem Marshall Spring 2015

THIS IS UGA/THIS IS ATHENS







thens' Broad Street is all that separates the University of Georgia's historic North Campus and a vibrant downtown community filled with restaurants, eclectic shopping and the friendly charm of the South. Known as the "Classic City," Athens has carved its own international identity by mixing the best of on-campus academic and athletic opportunities with the individualistic pursuits of a music scene that has turned local artists into worldwide superstars.

HOT COLLEGE MUSIC SCENES

1 **ATHENS**

- 2 Austin, Texas
- 3 Cambridge, Massachusetts
- 4 Chapel Hill, North Carolina
- 5 Madison, Wisconsin

BEST COLLEGE SPORTS TOWNS

Madison, Wisconsin 1

ATHENS 2

- 3 Austin, Texas
- Gainesville, Florida
- Boulder, Colorado 5







GRADUATES SINCE 2 0 0 1



Leonard Pope Spring 2015



Lucas Redd Spring 2015



Jay Rome Spring 2015



Garrison Smith Spring 2015



Nathan Theus Spring 2015



Xzavier Ward Spring 2015



Justin Scott-Wesley Spring 2015



FAMOUS CLASSMATES/CELEBRITY FANS



ROBERT BENHAM Chief Justice, Georgia Supreme Court



ALTON BROWN Host, Food Network



KYLE CHANDLER Actor



JOSH HOLLAWAY Actor



WAYNE KNIGHT



CHARLAYNE **HUNTER-GAULT**









KEITH ROBINSON



RYAN SEACREST Host, American Idol

TO THE PROPERTY OF THE PARTY OF




AMY ROBACH Good Morning America





Journalist



ABC News correspondent

Jay North, who

played Dennis the Menace on

TV, gets a playful welcome from Uga VI.



Georgia graduate Alex Wood and current Atlanta Braves pitcher.





Georgia graduate Bubba Watson is a two-time winner of The Masters (2012 and 2014).



Former NFL superstar Hines Ward was the winner of Dancing with the Stars in 2011.



Two members of the Grammy &

CMA award-winning trio Lady Antebellum are graduates of UGA.

Gold Glove outfielder Josh Reddick of the Oakland A's visited a game in 2013. The Georgia native made headlines this year when he wore a UGA football helmet during batting practice.

Country music star and Georgia fan Luke Bryan performed in Athens at Sanford Stadium in April of 2013.

112





INDIVIDUAL RUSHING

MOST RUSHES - GAME:

- 1. 47 Herschel Walker vs. Florida, 1981 (47x192) (SEC Record)
- 43 Herschel Walker vs. South Carolina, 1980 (43x219)
- 3. 41 Herschel Walker vs. Ole Miss, 1981 (41x265)
- 39 Herschel Walker vs. Mississippi State, 1982 (39x215)
 - 39 Verron Haynes vs. Georgia Tech, 2001 (39x207)
- 6. 38 Herschel Walker vs. Vanderbilt, 1982 (38x172)
 - 38 Torin Kirtsey vs. Clemson, 1995 (38x195)
 - 38 Nick Chubb vs. Missouri, 2014 (38x143)
- 9. 37 Herschel Walker vs. Florida, 1980 (37x238)37 - Herschel Walker vs. Auburn, 1981
 - (37x165)37 - Robert Arnaud vs. Kentucky, 1995 (37x120)

MOST RUSHES - SEASON:

- 1. 385 Herschel Walker, 1981 (SEC Record)
- 2. 335 Herschel Walker, 1982
- 3. 287 Willie McClendon, 1978
- 4. 274 Herschel Walker, 1980
- 5. 260 Musa Smith, 2002
- 6. 250 Knowshon Moreno, 2008
- 7. 248 Knowshon Moreno, 2007
- 8. 228 Garrison Hearst, 1992
- 9. 222 Todd Gurley, 2012
- 10. 219 Nick Chubb, 2014

MOST RUSHES - CAREER:

- 1. 994 Herschel Walker, 1980-82 (SEC Record)
- 2. 615 Lars Tate, 1984-87
- 3. 562 Kevin McLee, 1975-77
- 4. 543 Garrison Hearst, 1990-92
- 5. 529 Thomas Brown, 2004-07
- 510 Todd Gurley, 2012-14
- 498 Knowshon Moreno, 2007-08
- 8. 472 Rodney Hampton, 1987-89
- 9. 454 Musa Smith, 2000-02
- 10.461 Jimmy Poulos, 1971-73
- 11. 447 Frank Sinkwich, 1940-42

MOST RUSHES PER GAME - SEASON:

- 1. 35.0 Herschel Walker, 1981 (SEC Record)
- 30.4 Herschel Walker, 1982
- 3. 24.9 Herschel Walker, 1980

MOST RUSHES PER GAME - CAREER:

- 1. 30.1 Herschel Walker, 1980-82 (SEC Rec.)
- 2. 19.2 Knowshon Moreno, 2007-08
- 3. 17.6 Kevin McLee, 1975-77
- 4. 17.1 Robert Edwards, 1995-97
- 5. 17.0 Todd Gurley, 2012-14

MOST RUSHES IN THREE SEASONS:

994 - Herschel Walker, 1980-82 (NCAA Record)

MOST RUSHING YARDS - GAME:

- 283 Herschel Walker vs. Vanderbilt, 1980
- 266 Nick Chubb vs. Louisville, 2014
- 265 Herschel Walker vs. Ole Miss, 1981
- 4. 246 Garrison Hearst vs. Vanderbilt, 1992
- 5. 239 Charley Trippi vs. Florida, 1945
- 6. 238 Herschel Walker vs. Florida, 1980
- 7. 227 Rodney Hampton vs. Ole Miss, 1987
- 8. 225 Herschel Walker vs. Ga. Tech, 1981
- 9. 219 Herschel Walker vs. S. Carolina, 1980 219 - Herschel Walker vs. Memphis. St., 1981
 - 219 Herschel Walker vs. Florida, 1982
- 12. 218 Lars Tate vs. Virginia, 1987
- 13. 215 Herschel Walker vs. Miss. State, 1982
- 14. 208 Todd Gurley vs. Tennessee, 2014
- 15. 207 Verron Haynes vs. Ga. Tech, 2001

MOST RUSHING YARDS - SEASON:

- 1. 1,891 Herschel Walker, 1981 (SEC Rec.)
- 2. 1,752 Herschel Walker, 1982
- 3. 1,616 Herschel Walker, 1980
- 4. 1.547 Garrison Hearst, 1992
- 1.547 Nick Chubb, 2014
- 6. 1,400 Knowshon Moreno, 2008
- 7. 1,385 Todd Gurley, 2012
- 8. 1,334 Knowshon Moreno, 2008
- 9. 1,324 Musa Smith, 2002
- 10. 1,312 Willie McClendon, 1978

MOST RUSHING YARDS - CAREER:

- 1. 5,259 Herschel Walker, 1980-82 (SEC Rec.)
- 2. 3,285 Todd Gurley, 2012-14
- 3. 3,232 Garrison Hearst, 1990-92
- 4. 3,017 Lars Tate, 1984-87
- 2,734 Knowshon Moreno, 2007-08
- 2,668 Rodney Hampton, 1987-89
- 2,646 Thomas Brown, 2004-07
- 8. 2.581 Kevin McLee, 1975-77
- 9. 2,271 Frank Sinkwich, 1940-42
- 10. 2,228 Willie McClendon, 1976-78
- 11. 2,202 Musa Smith, 2000-02
- 12. 2,038 Tim Worley, 1985-86, '88
- 13. 2,033 Robert Edwards, 1995-97
- 14. 2,031 Glynn Harrison, 1972-75
- 15. 1,991 Jimmy Poulos, 1971-73

AVERAGE YARDS PER GAME - SEASON:

- 1. 171.9 Herschel Walker, 1981 (1,891 in 11 games) (SEC Record)
- 2. 159.3 Herschel Walker, 1982 (1,752 in 11 games)
- 3. 151.8 Todd Gurley, 2014
- (911 yards in 6 games) 4. 146.9 - Herschel Walker, 1980
- (1,616 in 11 games) 5. 140.6 - Garrison Hearst, 1992

(1,547 in 11 games)

AVERAGE YARDS PER GAME - CAREER:

- 1. 159.4 Herschel Walker, 1980-82 (5,259 in 33 games) (SEC Record)
- 2. 109.5 Todd Gurley, 2012-14 (3,285 in 30 games)
- 3. 105.2 Knowshon Moreno, 2007-08 (2,734 in 26 games)
- 4. 97.9 Garrison Hearst, 1990-92 (3,232 in 33 games)
- 5. 88.4 Robert Edwards, 1995-97 (2,033 in 23 games)

MOST RUSHING TOUCHDOWNS - GAME:

- 5 Washaun Ealey vs. Kentucky, 2010
- 2. 4 Robert Edwards vs. S. Carolina, 1995

MOST RUSHING TOUCHDOWNS - SEASON:

- 1 19 Garrison Hearst, 1992
- 2. 18 Herschel Walker, 1981
- 3. 17 Tim Worley, 1988
 - 17 Todd Gurley, 2012
- 5. 16 Frank Sinkwich, 1942
 - 16 Herschel Walker, 1982
 - 16 Lars Tate, 1986
 - 16 Knowshon Moreno, 2008

MOST RUSHING TOUCHDOWNS - CAREER:

- 1. 49 Herschel Walker, 1980-82
- 2. 36 Lars Tate, 1984-87
 - 36 Todd Gurley, 2012-14
- 33 Garrison Hearst, 1990-92
- 32 Charley Trippi, 1942, '45-46
- 30 Knowshon Moreno, 2007-08
- 29 Frank Sinkwich, 1940-42
- 8. 27 Robert Edwards, 1995-97
 - 27 Tim Worley, 1985-86, '88

AVERAGE GAIN PER RUSH - SEASON:

- 1. 7.41 Todd Gurley, 2014
- 2. 7.06 Rodney Hampton, 1987
- 7.06 Nick Chubb, 2014
- 4. 6.85 Charley Trippi, 1942
- 5. 6.82 Glynn Harrison, 1975
- 6. 6.79 Garrison Hearst, 1992
- 7. 6.77 Keith Henderson, 1985 8. 6.60 - Anthony Arnold, 1979
- 9. 6.59 Fred Brown, 1958
- 10. 6.49 Keith Marshall, 2012

AVERAGE GAIN PER RUSH - CAREER:

- 1. 6.44 Todd Gurley, 2012-14
- 2. 6.42 Charley Trippi, 1942, 45-46
- 3. 6.37 Glynn Harrison, 1972-75
- 4. 6.04 Keith Henderson, 1985-86-88
- 5. 5.95 Garrison Hearst, 1990-92
- 5.80 Tim Worley, 1985-86-88 7. 5.70 - Rodney Hampton, 1987-89
- 8. 5.49 Knowshon Moreno, 2007-08
- 9. 5.29 Herschel Walker, 1980-82 10. 5.25 - Ray Goff, 1974-76

AVERAGE GAIN PER RUSH - GAME:

(Min. 40 rushes) 1. 6.46 - Herschel Walker vs. Ole Miss, 1981 (41x265)

AVERAGE GAIN PER RUSH - GAME:

(Min. 30 rushes) 1. 8.06 - Nick Chubb vs. Louisville, 2014 (33x266)

AVERAGE GAIN PER RUSH - SEASON: (Min. 200 rushes)

- 1. 7.06 Nick Chubb, 2014 (219x1,547)
- 2. 6.79 Garrison Hearst, 1992 (228x1,547)
- 3. 6.24 Todd Gurley, 2012 (222x1,385)
- 5.90 Herschel Walker, 1980 (274x1,616)
- 5. 5.60 Knowshon Moreno, 2008 (250x1400)
- 6. 5.38 Knowshon Moreno, 2007 (248x1,334) 7. 5.28 - Frank Sinkwich, 1941 (209x1,103)
- 8. 5.23 Herschel Walker, 1982 (335x1,752)
- 9. 5.09 Musa Smith, 2002 (260x1,324)
- 10. 4.91 Herschel Walker, 1981 (385x1,891)





BULLDOGS

GEORGIA RECORD BOOK

AVERAGE GAIN PER RUSH - CAREER: (Min. 800 rushes)

1. 5.29 - Herschel Walker, 1980-82 (994x5,259)

AVERAGE GAIN PER RUSH - CAREER: (Min. 500 rushes)

1. 6.44 - Todd Gurley, 2012-14 (510x3,285)

MOST YARDS RUSHING BY A FRESHMAN:

- 1. 1,616 Herschel Walker, 1980
- 2. 1,547 Nick Chubb, 2014
- 3. 1,385 Todd Gurley, 2012
- 4. 1,334 Knowshon Moreno, 2007
- 5. 890 Rodney Hampton, 1987

MOST YARDS RUSHING BY A SOPH.:

- 1. 1,891 Herschel Walker, 1981
- 2. 1,400 Knowshon Moreno, 2008
- 3. 989 Todd Gurley, 2013
- 968 Garrison Hearst, 1991
- 5. 896 Jasper Sanks, 1999

MOST YARDS RUSHING BY A JUNIOR:

- 1. 1,752 Herschel Walker, 1982
- 2. 1,547 Garrison Hearst, 1992
- 3. 1,324 Musa Smith, 2002
- 4. 1,216 Tim Worley, 1988

MOST YARDS RUSHING BY A SENIOR:

- 1. 1,312 Willie McClendon, 1978
- 2. 1,016 Lars Tate, 1987
- 3. 908 Robert Edwards, 1997
- 4. 795 Frank Sinkwich, 1942
- 5. 779 Thomas Brown, 2007

MOST YARDS RUSHING IN 3 SEASONS:

- 1. 5,259 Herschel Walker, 1980-82 (NCAA Record)
- 2. 3,285 Todd Gurley, 2012-14
- 3. 3,232 Garrison Hearst, 1990-92
- 4. 2,668 Rodney Hampton, 1987-89
- 5. 2,581 Kevin McLee, 1975-77
- 6. 2,271 Frank Sinkwich, 1940-42
- 2,228 Willie McClendon, 1976-78
- 8. 2,202 Musa Smith, 2000-02

MOST GAMES GAINING 200 YARDS OR MORE BY A FRESHMAN:

- 1. 4 Herschel Walker, 1980
- 2. 2 Nick Chubb, 2014
- 3. 1 Rodney Hampton, 1987

MOST GAMES GAINING 100 YARDS OR MORE IN ONE SEASON:

- 1. 11 Herschel Walker, 1981
- 2. 10 Herschel Walker, 1982
- 3. 9 Todd Gurley, 2012
 - 9 Musa Smith, 2002
 - 9 Garrison Hearst, 1992

MOST GAMES GAINING 200 YARDS OR MORE - CAREER:

- 1. 9 Herschel Walker, 1980-82
- 2. 2 Nick Chubb, 2014
- 1 Charley Trippi, 1942, 45-46
 Kevin McLee, 1975-77
 Lars Tate, 1984-87
 Rodney Hampton, 1987-89
 Garrison Hearst, 1990-92

Verron Haynes, 1999-2001

MOST GAMES GAINING 100 YARDS OR MORE - CAREER:

- 1. 28 Herschel Walker, 1980-82
- 2. 18 Todd Gurley, 2012-14
- 3. 16 Garrison Hearst, 1990-92
- 4. 13 Knowshon Moreno, 2007-08
- 5. 12 Rodney Hampton, 1987-89
- 6. 11 Musa Smith, 2000-2002
- 7. 10 Robert Edwards, 1995-97
 - 10 Willie McClendon, 1976-78

MOST SEASONS 1,500 YARDS OR MORE:

- 1. 3 Herschel Walker, 1980-82 (Tied NCAA Record)
- 2. 1 Garrison Hearst, 1992
 - 1 Nick Chubb, 2014

MOST SEASONS GAINING 1,000 YARDS OR MORE:

- 1. 3 Herschel Walker, 1980-82
- 2. 2 Knowshon Moreno, 2007-08

INDIVIDUAL PASSING

MOST PASS ATTEMPTS - GAME:

- 1. 65 Eric Zeier vs. Florida, 1993
- 2. 62 Cory Phillips vs. Georgia Tech, 2000
- 3. 55 Quincy Carter vs. Georgia Tech, 1999
- 4. 54 Eric Zeier vs. Vanderbilt, 1994
- 5. 53 Eric Zeier vs. Auburn, 1993
- 6. 51 Eric Zeier vs. South Carolina, 1994
 - 51 Eric Zeier vs. Kentucky, 1994
- 8. 49 Aaron Murray vs. Auburn, 2013
- 9. 47 Eric Zeier vs. Southern Miss, 1993
 - 47 Eric Zeier vs. Kentucky, 1993

MOST PASS ATTEMPTS - SEASON:

- 1. 438 David Geene, 2003
- 2. 433 Eric Zeier, 1994
- 3. 425 Eric Zeier, 1993
- 4. 403 Aaron Murray, 2011
- 5. 386 Aaron Murray, 2012
- 6. 383 Matthew Stafford, 2008
- 7. 380 Quincy Carter, 1999
- 8. 379 David Greene, 2002
- 9. 348 Matthew Stafford, 2007
- 10. 347 Aaron Murray, 2013

MOST PASS ATTEMPTS - CAREER:

- 1. 1478 Aaron Murray, 2010-13
- 2. 1440 David Geene, 2001-04
- 3. 1402 Eric Zeier, 1991-94
- 4. 987 Mathew Stafford, 2006-2008
- 5. 853 Quincy Carter, 1998-2000
- 6. 755 Mike Bobo, 1994-97
- 7. 734 Zeke Bratkowski, 1951-53
- 8. 514 Larry Rakestraw, 1961-63
- 9. 484 Buck Belue, 1978-81
- 10.483 Johnny Rauch, 1945-48

ANNUAL RUSHING LEADERS					
Year	Player	Att	Yds	TD	
2014	Nick Chubb	219	1,547	14	
2013 2012	Todd Gurley	165 222	989	10	
2012	Todd Gurley Isaiah Crowell	185	1,385 850	17 5	
2011	Washaun Ealev	157	811	11	
2009	Washaun Ealey	125	717	3	
2008	Knowshon Moreno	250	1,400	16	
2007	Knowshon Moreno	248	1334	14	
2006	Kregg Lumpkin	162	798	6	
2005	Thomas Brown	147	736	4	
2004	Thomas Brown	172	875	8	
2003 2002	Michael Cooper Musa Smith	156 260	673 1324	6 8	
2002	Verron Haynes	126	691	7	
2000	Brett Millican	67	375	2	
1999	Jasper Sanks	177	896	6	
1998	Olandis Gary	143	698	10	
1997	Robert Edwards	165	908	12	
1996	Robert Edwards	184	800	9	
1995	Torin Kirtsey	134	603	5	
1994	Terrell Davis	97	445	6	
1993	Terrell Davis	167	824	5	
1992 1991	Garrison Hearst Garrison Hearst	228 153	1594 968	19 9	
1991	Garrison Hearst	162	717	5	
1989	Rodney Hampton	218	1059	12	
1988	Tim Worley	191	1216	14	
1987	Lars Tate	208	1016	14	
1986	Lars Tate	188	954	16	
1985	Keith Henderson	108	731	3	
1984	Andre Smith	110	665	4	
1983	K. Montgomery	120	519	7	
1982 1981	Herschel Walker Herschel Walker	334 385	1752	16 18	
1980	Herschel Walker	274	1891 1616	15	
1979	Matt Simon	152	589	3	
1978	Willie McClendon	287	1312	13	
1977	Kevin McLee	178	717	5	
1976	Kevin McLee	218	1058	6	
1975	Glynn Harrison	131	894	5	
1974	Glynn Harrison	149	959	4	
1973	Jimmy Poulos	167	702	3	
1972	Jimmy Poulos	150	556	7	
1971 1970	Andy Johnson Ricky Lake	174 135	870 570	13 3	
1969	Julian Smiley	124	494	4	
1968	Bruce Kemp	140	553	4	
1967	Ronnie Jenkins	170	646	7	
1966	Ronnie Jenkins	171	669	5	
1965	P. Ridlehuber	142	401	2	
1964	P. Ridlehuber	110	368	6	
1963	Larry Rakestraw	102	170	4	
1962	Leon Armbrester	64	266	0	
1961 1960	Bill McKenny Fred Brown	81 78	328 355	1 2	
1959	Bill Godfrey	79	319	2	
1958	Theron Sapp	114	635	1	
1957	Theron Sapp	137	599	5	
1956	Carl Manning	83	348	0	
1955	Bobby Garrard	107	533	3	
1954	Bobby Garrard	93	442	1	
1953	Bob Clemens	120	586	6	
1952	Bob Clemens	106 89	460	5	
1951 1950	Lauren Hargrove Billy Mixon	134	422 705	4	
1/30	Day Mixon	157	700	3	



GEORGIA RECORD BOOK «



1A	NNUAL PASS	ING LEA	DER:	S
Year	Player	Comp-Att-Int		TD
2014	Hutson Mason	188-277-4	2,168	21
2013	Aaron Murray	225-347-9	3,075	26
2012	Aaron Murray	249-386-10	3,893	36
2011 2010	Aaron Murray Aaron Murray	238-403-14 209-342-8	3,149 3,049	35 24
2010	Joe Cox	185-331-15	2,584	24
2008	Matthew Stafford		3,459	25
2007	Matthew Stafford		2,523	19
2006	Matthew Stafford	135-256-13	1,749	7
2005	D.J. Shockley	173-310-5	2,588	24
2004	David Greene	175-299-4	2,508	20
2003	David Greene	264-438-11	3,307	13
2002	David Greene	218-379-8	2,924	22
2001	David Greene	192-324-9	2,789	17
2000	Quincy Carter	91-183-10	1,250	6
1999	Quincy Carter	216-380-6	2,713	17
1998	Quincy Carter	176-290-9	2,484	12
1997 1996	Mike Bobo	199-306-8 175-344-16	2,751	19 13
1996	Mike Bodo Hines Ward	69-112-3	2,440 872	2
1994	Eric Zeier	259-433-14	3396	24
1993	Eric Zeier	269-425-7	3525	24
1992	Eric Zeier	151-258-12	2248	12
1991	Eric Zeier	159-286-4	1984	7
1990	Greg Talley	72-123-5	871	4
1989	Greg Talley	92-174-9	1330	6
1988	Wayne Johnson	66-122-2	945	4
1987	James Jackson	67-132-4	1026	7
1986	James Jackson	100-181-6	1475	9
1985	James Jackson	51-112-6	759	2
1984	Todd Williams	64-130-10	620	4
1983	John Lastinger	68-137-5	796	6
1982	John Lastinger	62-148-9	907	8
1981 1980	Buck Belue Buck Belue	114-188-9	1603 1314	12 11
1980	Buck Belue	77-156-9 59-112-11	719	8
1978	Jeff Pyburn	72-133-5	878	6
1977	Jeff Pyburn	25-55-6	312	2
1976	Matt Robinson	36-81-6	609	7
1975	Matt Robinson	29-72-4	369	2
1974	Matt Robinson	60-121-10	1317	8
1973	Andy Johnson	43-120-9	506	6
1972	James Ray	55-121-11	756	3
1971	Andy Johnson	33-77-4	341	1
1970	Mike Cavan	42-79-7	651	4
1969	Mike Cavan	71-162-11	946	7
1968	Mike Cavan	116-207-12	1619	9
1967 1966	Kirby Moore Kirby Moore	46-116-7 36-80-7	699 524	3
1965	Kirby Moore	32-60-1	487	4
1964	Lynn Hughes	17-54-2	408	1
1963	L. Rakestraw	103-209-14	1297	7
1962	L. Rakestraw	78-196-16	1135	8
1961	L. Rakestraw	88-136-12	710	4
1960	F. Tarkenton	108-185-12	1189	7
1959	F. Tarkenton	62-102-6	736	6
1958	Charley Britt	31-75-8	535	3
1957	Charley Britt	31-77-13	415	4
1956	William Hearn	26-61-6	294	1
1955	Dick Young	48-97-8	875	8
1954	Jimmy Harper	29-71-8	407	2
1953 1952	Z. Bratkowski Z. Bratkowski	113-224-23	1461	6 12
1952	Z. Bratkowski	131-262-16 116-248-29	1824 1578	6
1951	Mal Cook	35-68-6	535	0 1
1750	Cook	22-00-0	203	1

MOST PASS COMPLETIONS - GAME:

- 1. 36 Cory Phillips vs. Ga. Tech (62 atts.); Eric Zeier vs. Florida, 1993 (65 atts.); Eric Zeier vs. Kentucky, 1994 (51 atts.)
- 4. 34 Eric Zeier vs. Auburn, 1993 (53 atts.)
- 5. 33 Aaron Murray vs. Auburn, 2013 (49 atts.) 33 - Quincy Carter vs. Florida, 1998 (49 atts.)
- 7. 31 Eric Zeier vs. Kentucky, 1993 (47 atts.) 31 - Eric Zeier vs. S. Carolina, 1994 (51 atts.)
- 9. 30 Eric Zeier vs. Sou. Miss, 1993 (47 atts.)
 - 30 Eric Zeier vs. Tennessee, 1994 (45 atts.)
 - 30 Mike Bobo vs. Ga. Tech, 1997 (39 atts.) 30 - Aaron Murray vs. Kentucky, 2012 (38 att.)

CONSECUTIVE COMPLETIONS TO START A GAME:

- 1. 15 Quincy Carter vs. LSU, 1998
 - 15 Eric Zeier vs. Georgia Tech, 1993
- 3. 12 Aaron Murray vs. Vanderbilt, 2012
- 4. 11 David Greene vs. Arkansas State, 2001

CONSECUTIVE COMPLETIONS DURING A GAME:

1. 19 – Mike Bobo vs. Wisconsin, 1998 Outback Bowl

MOST PASS COMPLETIONS - SEASON:

- 1. 269 Eric Zeier, 1993
- 2. 264 David Greene, 2003
- 3. 259 Eric Zeier, 1994
- 4. 249 Aaron Murray, 2012
- 5. 238 Aaron Murray, 2011 6. 235 - Matthew Stafford, 2008
- 7. 225 Aaron Murray, 2013
- 8. 218 David Greene, 2002 9. 216 - Quincy Carter, 1999
- 10. 209 Aaron Murray, 2010

MOST PASS COMPLETIONS - CAREER:

- 1. 921 Aaron Murray, 2010-13
- 2. 849 David Greene, 2001-04
- 3. 838 Eric Zeier, 1991-94
- 4. 564 Matthew Stafford, 2006-08
- 5. 483 Quincy Carter, 1998-2000
- 6. 445 Mike Bobo, 1994-97
- 7. 360 Zeke Bratkowski, 1951-53
- 8. 282 Hutson Mason, 2010-11, '13-14
- 9. 264 Buck Belue, 1978-81
- 10. 252 Johnny Rauch, 1945-48

MOST PASSING YARDS - GAME:

- 1. 544 Eric Zeier vs. Southern Miss, 1993 (30x47) (SEC Record)
- 2. 485 Eric Zeier vs. S. Carolina, 1994 (31x51)
- 3. 441 Eric Zeier vs. Vanderbilt, 1994 (23x54)
- 4. 427 Aaron Murray vs. Nebraska, 2013 (18x33)
- 427 Aaron Murray vs. Kentucky, 2012 (30x38) 6. 426 - Eric Zeier vs. Auburn, 1993 (34x53)
- 7. 425 Eric Zeier vs. Kentucky, 1993 (31x47)
- 8. 420 Eric Zeier vs. Kentucky, 1994 (36x51)
- 9. 415 Mike Bobo vs .Ga. Tech, 1997 (30x39) 425 - Aaron Murray vs. Auburn, 2013 (33x49)
- 11. 413 Cory Phillips vs. Ga. Tech, 2000 (36x62)
- 12. 408 Aaron Murray vs. N. Texas, 2013 (22x30)
- 13. 407 Larry Rakestraw vs. Miami, 1963 (25x38) 407 - Matthew Stafford vs. Ga. Tech, 2008 (24x39)

MOST PASSING YARDS - SEASON:

- 1. 3,893 Aaron Murray, 2012
- 2. 3,525 Eric Zeier, 1993
- 3. 3,459 Matthew Stafford, 2008
- 4. 3,396 Eric Zeier, 1994
- 5. 3,307 David Greene, 2003
- 6. 3,149 Aaron Murray, 2011
- 7. 3,075 Aaron Murray, 2013
- 8. 3,049 Aaron Murray, 2010
- 9. 2,924 David Greene, 2002
- 10. 2,789 David Greene, 2001

MOST PASSING YARDS - CAREER:

- 1. 13,166 Aaron Murray, 2010-13 (SEC Rec.)
- 2. 11,528 David Greene, 2001-04
- 3. 11.153 Eric Zeier, 1991-94
- 4. 7,731 Matthew Stafford, 2006-08
- 5. 6,447 Quincy Carter, 1998-2000
- 6. 6,334 Mike Bobo, 1994-97
- 7. 4,836 Zeke Bratkowski, 1951-53
- 8. 4,044 Johnny Rauch, 1945-48
- 9. 3,864 Buck Belue, 1978-81
- 10. 3,555 D.J. Shockley, 2002-05

BEST COMPLETION PERCENTAGE - GAME (Min. 20 completions):

1. 86.95% - David Greene vs. Vanderbilt (20x23), 2002

BEST COMPLETION PERCENTAGE - GAME (Min. 30 completions):

- 1. 78.95% Aaron Murray vs. Kentucky (30x38), 2012
- 2. 76.92% Mike Bobo vs. Ga. Tech (30x39), 1997

BEST COMPLETION PERCENTAGE - SEASON:

- 1. 67.87% Hutson Mason, 2014
- 2. 65.03% Mike Bobo, 1997
- 3. 64.84% Aaron Murray, 2013
- 4. 64.51% Aaron Murray, 2012
- 5. 63.29% Eric Zeier, 1993
- 6. 61.61% Hines Ward, 1995
- 7. 61.36% Matthew Stafford, 2008
- 8. 61.11% Aaron Murray, 2010
- 9. 60.78% Fran Tarkenton, 1959
- 10. 60.69% Quincy Carter, 1998

BEST COMPLETION PERCENTAGE - CAREER (Min. 1400 att.):

- 1. 62.31% Aaron Murray, 2010-13
- 2. 59.77% Eric Zeier, 1991-94
- 3. 59.17% Hines Ward, 1994-96
- 4. 58.96% David Greene, 2001-04
- 5. 58.68% Fran Tarkenton, 1958-60

BEST COMPLETION PERCENTAGE - CAREER (Min. 300 att.):

- 1. 67.87% Hutson Mason, 2010-11, '13-14
- 2. 58.68% Fran Tarkenton, 1958-60
- 3. 58.09% Mike Bobo, 1994-97
- 4. 57.14% Matthew Stafford, 2006-08
- 5. 56.60% Quincy Carter, 1998-2000



AVG. GAIN / PASS COMPLETION - SEASON:

- 1. 21.95 Matt Robinson, 1974
- 2. 18.41 Johnny Rauch, 1948
- 3. 18.23 Dick Young, 1955
- 4. 17.25 Charley Britt, 1958
- 5. 17.06 Buck Belue, 1980

AVG. GAIN / PASS COMPLETION - CAREER:

- 1. 18.36 Matt Robinson, 1974-76
- 2. 18.02 Dick Young, 1954-55
- 3. 16.05 Johnny Rauch, 1945-48
- 4. 15.62 Charley Britt, 1957-59

AVG GAIN / PASS ATTEMPT - SEASON:

- 1. 10.88 Matt Robinson, 1974
- 2. 10.09 Aaron Murray, 2012
- 3. 9.27 Johnny Rauch, 1948
- 4. 9.03 Matthew Stafford, 2008
- 5. 9.02 Dick Young, 1955

AVG. GAIN / PASS ATTEMPT - CAREER:

- 1. 8.91 Aaron Murray, 2010-13
- 2. 8.38 Matt Robinson, 1974-76
- 3. 8.37 Johnny Rauch, 1945-48
- 4. 8.27 Mike Bobo, 1994-97
- 5. 8.04 Dick Young, 1954-55

MOST TOUCHDOWN PASSES - GAME:

- 1. 5 David Greene vs. LSU, 2004
 - D.J. Shockley vs. Boise State, 2005
 - Matthew Stafford vs. Ga. Tech, 2008
 - Joe Cox vs. Arkansas, 2009
 - Aaron Murray vs. Nebraska, 2013
 - A. Murray vs. New Mexico St. (1st half), 2011
- 2. 4 by eight players 26 times

BUL

GEORGIA

(recent: Hutson Mason vs. Kentucky 2014)

MOST TOUCHDOWN PASSES - SEASON:

- 1. 36 Aaron Murray, 2012
- 2. 35 Aaron Murray, 2011
- 3. 26 Aaron Murray, 2013
- 4. 25 Matthew Stafford, 2008
- 5. 24 Aaron Murray, 2010
 - 24 Joe Cox, 2009
 - 24 D.J. Shockley, 2005
 - 24 Eric Zeier, 1993, 1994
- 10. 22 David Greene, 2002

MOST TOUCHDOWN PASSES - CAREER:

- 1. 121 Aaron Murray, 2010-13
- 2. 72 David Greene, 2001-04
- 3. 67 Eric Zeier, 1991-94

- 4. 51 Matthew Stafford, 2006-08
- 5. 38 Mike Bobo, 1994-97
- 6. 35 Quincy Carter, 1998-2000
- 7. 34 D.J. Shockley, 2002-05
- 8. 33 Johnny Rauch, 1945-48
- 9. 32 Buck Belue, 1978-81
- 10.30 Frank Sinkwich, 1940-42

MOST INTERCEPTIONS - GAME:

- 1. 8 Zeke Bratkowski vs. Georgia Tech, 1951 (35 atts.)
- 2. 6 Johnny Rauch vs. Chattanooga, 1948
 - 6 Zeke Bratkowski vs. Maryland, 1951

MOST INTERCEPTIONS - SEASON:

- 1. 29 Zeke Bratkowski, 1951 (248 atts.) (SEC Record)
- 2. 23 Zeke Bratkowski, 1953
- 3. 20 Johnny Cook, 1943
- 4. 16 Ray Prosperi, 1949
 - 16 Zeke Bratkowski, 1952
 - 16 Larry Rakestraw, 1962
 - 16 Mike Bobo, 1996

MOST INTERCEPTIONS - CAREER:

- 1. 68 Zeke Bratkowski, 1951-53 (734 atts.) (SEC Record)
- 2. 42 Larry Rakestraw, 1961-63
- 3. 41 Aaron Murray, 2010-13
- 4. 37 Eric Zeier, 1991-94
- 5. 33 Matthew Stafford, 2006-08

CONSECUTIVE ATTEMPTS WITHOUT AN INTERCEPTION:

- 1. 214 David Greene, 2004
- 2. 176 David Greene, 2002-03
 - 176 Eric Zeier, 1993-94
- 4. 170 Quincy Carter, 1999
- 5. 163 Hutson Mason, 2014

LOWEST INTERCEPTION % - SEASON: (Min. 200 attempts):

- 1. 1.33% David Greene, 2004 (4 in 299 atts.)
- 2. 1.39% Eric Zeier, 1991 (4 in 286)
- 3. 1.58% Quincy Carter, 1999 (6 in 380)
- 4. 1.61% D.J. Shockley, 2005 (5 in 310)
- 5. 1.65% Eric Zeier; 1993 (7 in 425)

LOWEST INTERCEPTION % - CAREER (Min. 600 attempts):

- 1. 2.22% David Greene (32 in 1440 atts.), 2001-04
- 2. 2.64% Eric Zeier (37 in 1,402), 1991-94
- 3. 2.77% Aaron Murray (41 in 1,478), 2010-13

- 4. 2.93% Quincy Carter (25 in 853)1997-00
- 5. 3.39% Mike Bobo (26 in 766), 1994-97

MOST YARDS PASSING BY A FRESHMAN:

- 1. 3,049 Aaron Murray, 2010
- 2. 2,789 David Greene, 2001
- 3. 2,484 Quincy Carter, 1998
- 4. 1.984 Eric Zeier, 1991
- 5. 1,749 Matthew Stafford, 2006

MOST YARDS PASSING BY A SOPHOMORE:

- 1. 3,149 Aaron Murray, 2011
- 2. 2,924 David Greene, 2002
- 3. 2,713 Quincy Carter, 1999
- 4. 2,523 Matthew Stafford, 2007
- 5. 2,248 Eric Zeier, 1992

MOST YARDS PASSING BY A JUNIOR:

- 1. 3,893 Aaron Murray, 2012
- 2. 3,525 Eric Zeier, 1993
- 3. 3,459 Matthew Stafford, 2008
- 4. 3,307 David Greene, 2003
- 5. 2.440 Mike Bobo, 1996

MOST YARDS PASSING BY A SENIOR:

- 1. 3,396 Eric Zeier, 1994
- 2. 3,075 Aaron Murray, 2013
- 3. 2,751 Mike Bobo, 1997

5. 2,584 - Joe Cox, 2009

4. 2,588 - D.J. Shockley, 2005

TOTAL OFFENSE

MOST OFFENSIVE PLAYS - GAME:

- 1. 73 Eric Zeier vs. Florida, 1993
- 65 Cory Phillips vs. Ga. Tech, 2000
- 3. 64 Eric Zeier vs. Auburn, 1993
- 4. 62 Quincy Carter vs. Georgia Tech, 1999
- 5. 59 Quincy Carter vs. Florida, 1998
- 6. 58 Aaron Murray vs. Auburn, 2013
- 7. 56 Eric Zeier vs. Vanderbilt, 1994
- 8. 54 Eric Zeier vs. South Carolina, 1994
- 9. 52 Frank Sinkwich vs. Alabama, 1942
 - 52 Eric Zeier vs. Kentucky, 1994

MOST OFFENSIVE PLAYS - SEASON:

- 1. 507 David Greene, 2003
- 2. 490 Aaron Murray, 2011
- 3. 484 Eric Zeier, 1993
- 4. 482 Quincy Carter, 1999 5. 454 - Eric Zeier, 1994
- 6. 445 Aaron Murray, 2012
- 7. 444 David Greene, 2002
- 8. 438 Matthew Stafford, 2008
- 9. 429 Aaron Murray, 2010
- 10. 400 Aaron Murray, 2013

PASSING EFFICIENCY RATING - SEASON							
Rating	Year	Player	Att/Comp/Int	Yards	TD	Pct.	
174.82	2012	Aaron Murray	386-249-10	3,893	36	64.5	
158.82	2013	Aaron Murray	347-225-9	3,075	26	64.8	
155.80	1997	Mike Bobo	306-199-8	2,751	19	65.0	
155.74	2014	Hutson Mason	277-188-4	2,168	21	67.9	
154.48	2010	Aaron Murray	342-209-8	3,049	24	61.1	
153.54	2008	Matthew Stafford	383-235-10	3,459	25	61.4	
150.07	1974	Matt Robinson	121-60-10	1,317	8	49.6	
148.39	2004	David Greene	299-175-4	2,508	20	58.5	
148.30	1993	Eric Zeier	425-269-7	3,525	24	63.3	
148.26	2005	D.J. Shockley	310-173-5	2,588	24	55.8	

PASSING EFFICIENCY RATING - CAREER							
Rating	Player (UGA Yrs.)	Att/Comp	Yards	TD	INT		
158.61	Aaron Murray (10-13)	1478/921	13,166	121	41		
151.39	Hutson Mason (10-11, 13-14)	434/282	3,492	29	7		
142.86	D.J. Shockley (02-05)	443/240	3,555	34	9		
138.30	David Greene (01-04)	1440/849	11,528	72	32		
137.54	Joe Cox (06-09)	389/218	3,016	29	16		
137.13	Mike Bobo (94-97)	766/445	6,334	38	26		
137.08	Eric Zeier (91-94)	1402/838	11,153	67	37		
133.30	Matthew Stafford (06-08)	987/564	7,731	51	33		
133.04	Johnny Rauch (45-48)	483/252	4,044	33	29		
130.21	Buck Belue (78-81)	484/264	3,864	32	32		



GEORGIA RECORD BOOK



MOST OFFENSIVE PLAYS: CAREER:

- 1. 1,764 Aaron Murray, 2010-13 (1,478 pass, 286 rush)
- 1,644 David Greene, 2001-04
- 3. 1,560 Eric Zeier, 1991-94
- 1,128 Matthew Stafford, 2006-08
- 5. 1,104 - Quincy Carter, 1998-2000
- 995 Herschel Walker, 1980-82 6.
- 7. 858 - Mike Bobo, 1994-1997
- 814 Larry Rakestraw, 1961-63 8.
- 799 Zeke Bratkowski, 1951-53
- 772 Frank Sinkwich, 1040-42

AVERAGE GAIN PER PLAY - GAME (Minimum 10 plays):

- 16.40 Eric Zeier vs. NE Louisiana, 1994 (8x10 for 164 [p])
- 16.30 Willie McClendon vs. Florida, 1977 (10x163 [r])
- 3. 15.72 Ray Goff vs. Ole Miss, 1976 (4x4) for 104 [p]; 7x69 [r])
- 13.77 Eric Zeier vs. Texas Tech, 1993 (13x19 for 317 [p]; 3x-14 [r])
- 5. 13.31 Dick Young vs. Auburn, 1955 (7x11 for 186 [p]; 2x-13 [r]}

AVERAGE GAIN PER PLAY - SEASON:

- 1. 8.60 Aaron Murray, 2012
- 2. 8.15 Aaron Murray, 2013
- 3. 7.99 Matthew Stafford, 2008
- 4. 7.94 Charley Trippi, 1942
- 7.75 Mike Bobo, 1997
- 7.75 Todd Gurley, 2014 7. 7.63 - David Greene, 2001
- 8. 7.61 Eric Zeier, 1994
- 9. 7.58 David Greene, 2004
- 10. 7.50 Aaron Murray, 2010
 - 7.50 D.J. Shockley, 2005

AVERAGE GAIN PER PLAY - CAREER:

- 1. 7.69 Aaron Murray, 2010-13
- 7.52 Charley Trippi, 1942, 1945-46*
- 3. 7.14 Mike Bobo, 1994-97
- 4. 7.38 Todd Gurley, 2012-14
- 5. 7.08 Joe Cox, 2006-09
- 7.04 Matthew Stafford, 2006-08 6.
- 7.03 D.J. Shockley, 2002-05
- 6.95 Eric Zeier, 1991-94
- 6.86 David Greene, 2001-04
- 10. 6.39 Quincy Carter, 1998-2000
- *Career stats for Charley Trippi include partial 1945 season in which Trippi joined the team in mid-season after being released from the armed forces.

TOTAL OFFENSE - GAME:

- 1. 527 Eric Zeier vs. Southern Miss, 1993 (544 passing, -17 rushing)
- 2. 494 Eric Zeier vs. South Carolina, 1994 (485 passing, 9 rushing)
- 3. 452 Aaron Murray vs. Auburn, 2013 (415 passing, 37 rushing)
- 4. 451 Eric Zeier vs. Vanderbilt, 1994 (441 passing, 10 rushing)
- 445 Aaron Murray vs. North Texas, 2013 (408 passing, 37 rushing)
- 432 Eric Zeier vs. Kentucky, 1994 (420 passing, 12 rushing)
- 430 Aaron Murray vs. Nebraska, 2013 (427 passing, 3 rushing)
- 8. 424 Eric Zeier vs. Tennessee, 1994 (401

- passing, 23 rushing)
- 423 Eric Zeier vs. Kentucky, 1993 (425 passing, -2 rushing)
- 10. 421 - Mike Bobo vs. Ga. Tech, 1997 (415 passing, 6 rushing)

TOTAL OFFENSE - SEASON:

- 1. 3,825 Aaron Murray, 2012
- 3,499 Matthew Stafford, 2008
- 3. 3,482 - Eric Zeier, 1993
- 3,457 Eric Zeier, 1994
- 3,261 Aaron Murray, 2013
- 3,260 Aaron Murray, 2011
- 3,216 Aaron Murray, 2010
- 3,127 David Greene, 2003
- 2,968 Quincy Carter, 1999
- 10. 2,910 D.J. Shockley, 2005

TOTAL OFFENSE - CAREER:

- 1. 13,562 Aaron Murray, 2010-13 (SEC Record)
- 11,270 David Greene, 2001-04
- 10,841- Eric Zeier, 1991-94
- 7,944 Matthew Stafford, 2006-08
- 7,053 Quincy Carter, 1998-200
- 6,054 Mike Bobo, 1994-97
- 5,259 Herschel Walker, 1980-82
- 4,824 Zeke Bratkowski, 1951-53
- 4.775 James Jackson, 1984-87
- 10. 4,602 Frank Sinkwich, 1940-42

TD RESPONSIBILITY - GAME:

- 1. 6 D.J. Shockley vs. Boise State, 2005 (5 passing, 1 rushing)
- 2. 5 Frank Sinkwich vs. Cincinnati, 1942 (3 rushing, 2 passing); Ray Goff vs. Florida, 1976 (3 rushing, 2 passing); Robert Edwards vs. South Carolina, 1995 (4 rushing, 1 receiving); **David Greene** vs. LSU, 2004 (5 pasing); Matthew Stafford vs. Ga. Tech, 2008 (5 passing); **Joe Cox** vs. Arkansas, 2009 (5 passing); **Washaun** Ealey vs. Kentucky, 2010 (5 rushing); Aaron Murray vs. New Mexico State. 2011 (5 passing); vs. Nebraska, 2013 (5 passing); LSU, 2013 (4 passing, 1 rushing)

TD RESPONSIBILITY - SEASON:

- 1. 39 Aaron Murray, 2012
- 37 Aaron Murray, 2011
- 33 Aaron Murray, 2013
- 28 Aaron Murray, 2010
 - 28 D.J. Shockley, 2005 27 - Frank Sinkwich, 1942
- 26 Matthew Stafford, 2008
- 25 Eric Zeier, 1993
 - 25 Eric Zeier, 1994
- 25 Hutson Mason, 2014 10. 24 - Joe Cox, 2009
 - 24 David Greene, 2002

TD RESPONSIBILITY - CAREER:

- 137 Aaron Murray, 2010-13 (SEC Record)
- 77 David Greene, 2001-04
- 71 Eric Zeier, 1991-94
- 60 Frank Sinkwich, 1940-42
- 57 Matthew Stafford, 2006-08
- 52 Herschel Walker, 1980-82
- 46 Quincy Carter, 1998-2000 46 - Charley Trippi, 1942, 45-46
- 45 Johnny Rauch, 1946-48
- 10.44 Todd Gurley, 2012-14

ANNUAL TOTAL OFFENSE LEADERS Year Player **Yards Plays** 2014 **Hutson Mason** 320 2,171 2013 **Aaron Murray** 400 3,261 2012 **Aaron Murray** 445 3,825 3,260 2011 **Aaron Murray** 490 2010 **Aaron Murray** 429 3,216 2009 Joe Cox 362 2,556 2008 **Matthew Stafford** 438 3,499 2007 **Matthew Stafford** 387 2.505 2006 **Matthew Stafford** 303 1,940 D.J. Shockley 2,910 2005 388 2004 **David Greene** 322 2,441 2003 **David Greene** 507 3,127 2002 **David Greene** 444 2,872 2001 371 2,830 **David Greene** 2000 233 **Quincy Carter** 1,317 **Quincy Carter** 1999 482 2,968 1998 **Quincy Carter** 389 2,768 1997 Mike Bobo 346 2,681 1996 Mike Bobo 387 2239 1995 **Hines Ward** 182 1120 1994 Eric Zeier 454 3457 1993 Eric Zeier 484 3482 1992 Eric Zeier 295 2117 1991 Eric Zeier 327 1785 1990 **Greg Talley** 159 844 1989 **Greg Talley** 247 1330 1988 **Tim Worley** 194 1252 1987 James Jackson 245 1545 1885 1986 **James Jackson** 289 1985 James Jackson 207 1148 1984 **Todd Williams** 188 783 1983 John Lastinger 220 1126 1982 **Herschel Walker** 335 1752 1981 Herschel Walker 399 1891 1980 Herschel Walker 1616 281 1979 **Buck Belue** 934 184 1978 W. McClendon 291 1339 Kevin McLee 1977 183 1047 1976 **Kevin McLee** 220 1074 894 1975 **Glynn Harrison** 131 1974 **Glynn Harrison** 159 1132 1973 **Andy Johnson** 178 1008 James Ray 1972 111 875 **Andy Johnson** 207 1971 1211 1970 **Paul Gilbert** 91 703 1969 148 999 Mike Cavan 1968 Mike Cavan 218 1710 1967 **Kirby Moore** 170 1206 1966 **Ronnie Jenkins** 174 704 106 1965 **Kirby Moore** 662 1964 Lynn Hughes 96 566 L. Rakestraw 1963 205 1467 1962 L. Rakestraw 193 1357 1961 L. Rakestraw 151 841 1960 **Fran Tarkenton** 184 1274 1959 **Fran Tarkenton** 114 797 1958 **Theron Sapp** 115 642 1957 **Theron Sapp** 137 599 **Carl Manning** 1956 91 403 1955 **Dick Young** 85 719 93 1954 **Bobby Garrard** 442 1953 138 1416 Z. Bratkowski 1952 Z. Bratkowski 281 1804 1951 Z. Bratkowski 137 1634 1950 **Billy Mixon** 138 744





PASS RECEIVING

MOST PASS RECEPTIONS - GAME:

- 1. 15 Shannon Mitchell vs. Florida 1993 (140 yds)
- 2. 13 Michael Johnson vs. Auburn 2002 (141 yds)
- 3. 12 Randy McMichael vs. Ga. Tech 2000 (156 yds)
- 11 Damien Gary vs. Ga. Tech 2000 (126 yds)
 11 Mohamed Massaquoi vs. UK 2008 (191 yds)
- 6. 10 Charley Whittemore vs. Kentucky 1970 (175 yds)
- 10 Brice Hunter vs. Sou. Miss 1993 (179 yds)
- 10 Brice Hunter vs. Auburn 1993 (84 yds)
- 10 Hason Graham vs. Auburn 1993 (175 yds)
- 10 Hason Graham vs. Kentucky 1994 (157 yds)
- 10 Terrence Edwards vs. Utah State 1999 (196 yds)
- 10 Todd Gurley vs. Auburn 2013 (77 yds)

MOST PASS RECEPTIONS - SEASON:

- 1. 76 Brice Hunter, 1993
- 2 59 Terrence Edwards, 2002
 - 59 Brice Hunter, 1994
- 4. 58 Mohamed Massaquoi, 2008
- 5. 57 A.J. Green, 2010
- 6. 56 A.J. Green, 2008
- 7. 55 Hines Ward, 1997
- 8. 53 Terrence Edwards, 1999
 - 53 Terrence Edwards, 2000
 - 53 Reggie Brown, 2004
 - 53 A.J. Green, 2009

MOST PASS RECEPTIONS - CAREER:

- 1. 204 Terrence Edwards, 1999-2002
- 2. 182 Brice Hunter, 1992-95
- 3. 166 A.J. Green, 2008-10
- 4. 161 Fred Gibson, 2001-04
- 5. 158 Mohamed Massaquoi, 2005-08
- 6. 144 Hines Ward, 1994-97
 - 144 Reggie Brown, 2000-04
- 8. 136 Tavarres King, 2008-12
- 9. 134 Michael Bennett, 2011-14
- 10. 131 Lindsay Scott, 1978-81
 - 131 Damien Gary, 2000-03

YARDS GAINED RECEIVING - GAME:

- 1. 205 Tavarres King vs. Mich. State 2012
- 2. 201 Fred Gibson vs. Kentucky 2001
- 3. 198 Lamar Davis vs. Cincinnati 1942
- 4. 196 Terrence Edwards vs. Utah State 1999
- 5. 192 Pat Hodgson vs. Miami 1963
- 6. 191 Mohamed Massaquoi vs. Kentucky 2008
- 7. 188 Hason Graham vs. S. Carolina 1994
 - 188 Tavarres King vs. Kentucky 2012
- 9. 184 Hines Ward vs. Miss. State 1996
- 10. 180 Mohamed Massaquoi vs. Ga. Tech 2008

YARDS GAINED RECEIVING - SEASON:

- 1. 1,004 Terrence Edwards, 2002
- 2. 970 Brice Hunter, 1993
- 3. 963 A.J. Green, 2008
- 4. 950 Tavarres King, 2012
- 5. 920 Mohamed Massaquoi, 2008
- 6. 900 Hines Ward, 1996
- 7. 881 Hason Graham, 1994
- 3. 860 Andre Hastings, 1992
- 860 Reggie Brown, 2004
- 10. 848 A.J. Green, 2010

YARDS GAINED RECEIVING - CAREER:

- 1. 3,093 Terrence Edwards, 1999-2002
- 2. 2,884 Fred Gibson, 2001-04
- 3. 2,619 A.J. Green, 2008-10
- 4. 2,602 Tavarres King, 2008-12
- 5. 2,373 Brice Hunter, 1992-95
- 6. 2,282 Mohamed Massaquoi, 2005-08
- 7. 2,098 Lindsay Scott, 1978-81
- 8. 2,008 Reggie Brown, 2000-04
- 9. 1,975 Juan Daniels, 1993-96
- 10. 1,938 Chris Conley, 2011-14

AVG. GAIN PER REC. - SEASON:

- 1. 28.5 Lamar Davis, 1942
- 2. 26.4 Rex Putnal, 1972
- 3. 23.5 Gene Washington, 1976
- 4. 23.4 Reggie Davis, 2013
 - 23.4 Fred Gibson, 2001

AVG. GAIN PER REC. - CAREER:

- 1. 24.6 Gene Washington, 1973-76
- 2. 20.7 Bobby Walston, 1947-50
- 3. 20.5 Rex Putnal, 1970-72
- 4. 19.9 Cassius Osborn, 1984-87
- 5. 19.3 Hason Graham, 1992-94

TOUCHDOWN RECEPTIONS - GAME:

 3 – Mohamed Massaquoi vs. Ga. Tech, 2008; Terrence Edwards vs. Kentucky, 2002; Don Potterfield vs. Auburn, 1962;

George Poschner vs. Florida, 1942

- **TOUCHDOWN RECEPTIONS SEASON:** 1. 11 Terrence Edwards, 2002
- 9 A.J. Green, 2010, Terrence Edwards, 1999; Brice Hunter, 1993; Hason Graham, 1994; Tavarres King, 2012

TOUCHDOWN RECEPTIONS - CAREER:

- 1. 30 Terrence Edwards, 1999-2002
- 2. 23 A.J. Green, 2008-10
- 3. 21 Tavarres King, 2008-12
- 4. 20 Fred Gibson, 2001-04
- 20 Chris Conley, 2011-14
- 6. 19 Brice Hunter, 1992-94
- 7. 17 Michael Bennett, 2011-14
- 16 Hason Graham, 1992-94
 16 Juan Daniels, 1993-96
 - 10 Juan Daniels, 1993-90
 - 16 Mohamed Massaquoi, 2005-08

MOST RECEPTIONS BY A FRESHMAN:

- 1. 56 A.J. Green, 2008
- 2. 53 Terrence Edwards, 1999
- 3. 45 Malcolm Mitchell, 2011
- 4. 38 Mohamed Massaquoi, 2005

MOST RECEPTIONS BY A SOPHOMORE:

- 1. 76 Brice Hunter, 1993
- 2. 53 Terrence Edwards, 2000
- 53 A.J. Green, 2009

MOST RECEPTIONS BY A JUNIOR:

- 1. 59 Brice Hunter, 1994
- 2. 57 A.J. Green, 2010
- 3. 52 Andre Hastings, 1992
 - 52 Hines Ward, 1996

MOST RECEPTIONS BY A SENIOR:

- 1. 59 Terrence Edwards, 2002
- 2. 58 Mohamed Massaquoi, 2008
- 3. 55 Hines Ward, 1997

AN	NUAL RECEIVING I			
Year		Rec		TD
2014	Michael Bennett	37	404	4
2013	- J	45	651	4
2012	Tavarres King	42	950	9
2011	Tavarres King	47	705	8
2010	A.J. Green	57	848	9
2009	A.J. Green	53	808	6
2008	Mohamed Massaquoi	58	920	8
2007	Sean Bailey	39	615	5
2006	Martrez Milner	30	425	3
2005	Leonard Pope	39	541	4
2004	Reggie Brown	53	860	6
2003	Reggie Brown	49	662	3
2002	Terrence Edwards	59	1004	11
2001 2000	Terrence Edwards Terrence Edwards	39 53	613 704	6 4
1999	Terrence Edwards	53	704	9
1998	Tony Small	48	675	3
1997	Hines Ward	55	715	6
1997	Hines Ward	52	900	4
1995	Juan Daniels	46	726	5
1994	Brice Hunter	59	799	7
1993	Brice Hunter	76	970	ģ
	Andre Hastings	52	860	5
	Andre Hastings Andre Hastings	48	683	5
1990	Sean Hummings	25	376	1
1989	Kirk Warner	30	404	1
1988	John Thomas	23	354	3
1987	John Thomas	25	391	1
1986	Lars Tate	22	214	1
1985	Herman Archie	10	116	0
1984	Scott Williams	19	204	1
1983	Herman Archie	31	355	2
1982	Clarence Kay	12	175	2
1981	Lindsay Scott	42	728	6
1980	Amp Arnold	20	357	4
1979	Lindsay Scott	34	512	1
1978	Lindsay Scott	36	484	2
1977	Jesse Murray	13	216	0
1976	Gene Washington	20	469	4
1975	Richard Appleby	13	221	1
1974	Richard Appleby	23	510	3
1973	Richard Appleby	12	171	2
1972	Bob Burns	23	389	0
1971	Lynn Hunnicutt	14	141	0
1970	C. Whittemore	46	620	5
1969	C. Whittemore	28	452	4
1968	C. Whittemore	40	608	2
1967	Dennis Hughes	18	356	3
1966	Billy Payne	12	144	1
1965	Pat Hodgson	26	312	3
1964 1963	Leon Armbrester Pat Hodgson	7	104	0 2
	0	24 20	375 354	
1962 1961	Mickey Babb Bill McKenny	20	354 202	1 1
1961	Fred Brown	31	202 275	3
1960	Bobby Towns	18	263	2
1959	Norman King	8	138	1
1957	James Orr	16	237	2
1956	Roy Wilkins	9	116	0
1955	James Orr	24	443	3
1954	Roy Wilkins	6	70	0
1953	Johnny Carson	45	663	4
1952	Johnny Carson	32	467	2
1951	Harry Babcock	41	666	2
1950	Zippy Morocco	13	206	1

ALL-PURPOSE RUNNING

MOST ALL-PURPOSE YARDS - GAME:

- 293 Todd Gurley vs. Clemson 2014 (198 rush, -5 rec., 100 KO ret.)
- 290 Rodney Hampton vs. Ole Miss 1987 (227 rush, 28 rec., 35 KO ret.)
- 285 Fred Gibson vs. Kentucky; 2001 (201 rec., 84 KO ret.) 285 - Todd Gurley vs. Tennessee 2014 (208 rush, 30 rec., 47 KO ret.)
- 5. 283 Herschel Walker vs. Vanderbilt 1980 (283 rush, 0 rec., 0 ret.)
- 279 Herschel Walker vs. Florida 1981 (192 rush, 55 rec., 32 KO ret.)
- 7. 270 Herschel Walker vs. Ga. Tech 1980 (212 rush, 31 rec., 27 KO ret.) 270 - Garrison Hearst vs. Vanderbilt 1992 (246 rush, 2 rec., 22 KO ret.)
- 270 Andre Hastings vs. Tennessee 1992 (150 rec., 85 PR, 34 KO ret.)
- 10. 266 Nick Chubb vs. Louisville 2014 (266 rush, 0 rec., 0 ret.)

MOST ALL-PURPOSE YARDS - SEASON:

- 2,067 Herschel Walker, 1981 (1,891 rush, 84 rec., 92 KO ret.)
- 1,910 Garrison Hearst, 1992 (1,547 rush, 324 rec., 39 KO ret.)
- 1,877 Herschel Walker, 1982 (1,752 rush, 89 rec., 36 KO ret.)
- 1,822 Knowshon Moreno, 2008 (1,400 rush, 393 rec., 30 PR ret.)
- 1,805 Herschel Walker, 1980 (1,616 rush 70 rec., 119 KO ret.)

MOST ALL-PURPOSE YARDS - CAREER:

- 1. 5,749 Herschel Walker, 1980-82 (5,259 rush, 243 rec., 247 KO ret.)
- 4,322 Todd Gurley, 2012-14 (3,285 rush, 615 rec., 422 KO ret.)
- 3,870 Hines Ward, 1994-97 (1,063 rush, 842 ret.)
- 4. 3,834 - Garrison Hearst, 1992 (3,232 rush, 546 rec., 39 KO ret.)
- 3,750 Thomas Brown, 2004-07 (2,646 rush, 373 rec., 731 ret.)
- 3,582 Rodney Hampton, 1987-89 (2,668 rush, 438 rec., 476 KO ret.)
- 3,536 Terrence Edwards, 1999-2002 (24 rush, 3,093 rec., 419 ret.)
- 3,409 Knowshon Moreno, 2007-08
- (2,743 rush, 645 rec., 30 PR)
- 3,393 Lars Tate, 1984-87 (3,017 rush, 376 rec., 0 ret.)
- 10. 3,282 Lindsay Scott, 1978-81 (33 rush, 2,098 rec., 1,151 KO ret.)

MOST ALL-PURPOSE YDS. (3 YEARS):

1. 5,749 - Herschel Walker, 1980-82 (5,259 rush, 243 rec., 247 KO ret.)

MOST ALL-PURPOSE PLAYS - GAME:

53 - Herschel Walker vs. Florida, 1981 (47 rush, 4 rec., 2 KO ret.)

MOST ALL-PURPOSE PLAYS - SEASON:

1. 405 - Herschel Walker, 1981 (385 rush, 14 rec., 6 KO ret.)

MOST ALL-PURPOSE PLAYS - CAREER:

1,034 - Herschel Walker, 1980-82 (994 rush, 26 rec., 14 KO ret.)

SCORING

MOST POINTS SCORED - GAME:

- 1. 30 Washaun Ealey vs UK, 2010 (5TDs) 30 - Robert Edwards vs. S.C, 1995 (5TDs)
- 24 10 times by 9 players, most recently Todd Gurley vs. Clemson 2014

MOST POINTS SCORED - SEASON:

- 1. 131 Billy Bennett, 2003 (SEC Record)
- 130 Billy Bennett, 2002
- 126 Garrison Hearst, 1992
- 120 Herschel Walker, 1981
- 115 Marshall Morgan, 2014 5.
- 114 Brandon Coutu, 2005 6.
- 113 Marshall Morgan, 2013 7.
- 8. 109 - Blair Walsh, 2011
- 108 Tim Worley, 1988
 - 108 Knowshon Moreno, 2008
 - 108 Todd Gurley, 2012

MOST POINTS SCORED - CAREER:

- 1. 412 Blair Walsh, 2008-11 (SEC Record)
- 409 Billy Bennett, 2000-03
- 353 Kevin Butler, 1981-84
- 4. 314 - Herschel Walker, 1980-82
- 282 Kanon Parkman, 1991, 93-95 5.
- 6. 273 - Brandon Coutu, 2004-07
- 7. 269 - Rex Robinson, 1977-80
- 222 Lars Tate, 1984-87 8.
- 212 Garrison Hearst, 1990-92
- 10. 209 Allan Leavitt, 1973-76

MOST TOUCHDOWNS SCORED - GAME:

- 1. 5 Washaun Ealey vs. UK, 2010
 - 5 Robert Edwards vs. South Carolina, 1995
- 2. 4 Johnny Cook vs. VMI 1943 Rabbit Smith vs. Kentucky, 1945 Herschel Walker vs. Temple, Fla, Ga Tech, 1981 Lars Tate vs. Richmond, 1986 & Ore. St., 1987 Tim Worley vs. Mississippi State, 1988 Garrison Hearst vs. CSU-Fullerton, 1992 Robert Edwards vs. Florida, 1997 Todd Gurley vs. Ga. Tech, 2013

MOST TOUCHDOWNS SCORED - SEASON:

- 1. 21 Garrison Hearst, 1992
- 20 Herschel Walker, 1981
- 3. 18 Todd Gurley, 2012
 - 18 Knowshon Moreno, 2008
 - 18 Tim Worley, 1988
- 17 Frank Sinkwich, 1942
 - 17 Herschel Walker, 1982
 - 17 Lars Tate, 1986
- 16 Todd Gurley, 2013
- 16 Nick Chubb, 2013

MOST TOUCHDOWNS SCORED - CAREER:

- 1. 52 Herschel Walker, 1980-82
- 2. 44 Todd Gurley, 2012-14
- 3. 37 Lars Tate, 1984-87
- 4. 35 Garrison Hearst, 1990-92
- 32 Charley Trippi, 1942, 45-46*
- 32 Knowshon Moreno, 2007-08
- 30 Frank Sinkwich, 1940-42
 - 30 Robert Edwards, 1994-97
 - 30 Terrence Edwards, 1999-2002

Α	NNUAL SCORIN			ERS	;
Year	Player		PAT	FG	TF
2014	Marshall Morgan	0	16	67	115
2013	Marshall Morgan	0	47	22	113
2012	Todd Gurley	18	0	0	108
2011	Blair Walsh	0	46	21	109
2010	Blair Walsh	0	46	20	100
2009	Blair Walsh	0	42	20	102
2008	Knowshon Moren		0	0	108
2007	Brandon Coutu	0	49	18	103
2006 2005	B. Southernland Brandon Coutu	10 0	0 45	0 23	60 114
2005	Andy Bailey	0	36	14	78
2004	Billy Bennett	0	38	31	131
2002	Billy Bennett	0	52	26	130
2001	Billy Bennett	0	34	17	85
2000	Billy Bennett	0	24	13	63
1999	Hap Hines	0	36	14	78
1998	Olandis Gary	10	0	0	60
1997	Robert Edwards	13	0	0	78
1996	Robert Edwards	10	0	0	60
1995	Kanon Parkman	0	23	13	62
1994	Kanon Parkman	0	40	17	91
1993	Kanon Parkman	0	35	19	92
1992	Garrison Hearst	21	0	0	126
1991	Garrison Hearst	9	1	0	56
1990	John Kasay	0	10	19	67
1989	John Kasay	0	22	24	79
1988	Tim Worley	18	0	0	108
1987	Lars Tate	14	1	*	86
1986	Lars Tate	17	0	0	75
1985	Steve Crumley	0	29	12	65
1984	Kevin Butler	0	23	23	92
1983	Kevin Butler	0	28	18	82
1982 1981	Herschel Walker Herschel Walker	17 20	1* 0	0	104 120
1980	Herschel Walker	15	0	0	9(
1979	Rex Robinson	0	21	15	66
1978	Willie McClendon		0	0	78
1977	Rex Robinson	0	15	10	45
1976	Allan Leavitt	0	37	11	70
1975	Kevin McLee	10	0	0	60
1974	Horace King	12	0	0	72
1973	Allan Leavitt	0	25	8	49
1972	Jimmy Poulos	7	0	0	42
1971	Andy Johnson	13	0	0	78
1970	Kim Braswell	0	22	13	61
1969	J. McCullough	0	22	8	46
1968	J. McCullough	0	31	7	52
1967	J. McCullough	0	31	7	52
1966	Bobby Etter	0	12	21	57
1965	Bobby Etter	0	16	10	46
1964	P. Ridlehuber	6	0	0	36
1963	B. McCullough	0	16	5	31
1962	D. Porterfeld	5	0 9	0 3	30
1961	D. Pennington	0	16	8	18
1960 1959	D. Pennington	0	26	2	40 32
1959	D. Pennington Fred Brown	4	0	0	24
1957	Theron Sapp	5	0	0	30
1956	G. Whitton	2	0	0	12
1955	Bobby Garrard	4	2	0	26
1954	Bob Clemens	4	0	0	24
1953	Bob Clemens	6	0	0	36
1952	B. Dellinger	6	0	0	36
1951	Zippy Morocco	6	0	0	36
1950	Mal Cook	6	0	0	36
* 2-pc	oint conversion				
		-			



GEORGIA RECORD BOOK

KICKING

MOST PATS MADE - GAME:

- 1. 10 George Jernigan vs. Furman, 1946
 - 10 Kanon Parkman vs. NE La., 1994

MOST PATS MADE - SEASON:

- 1. 67 Marshall Morgan, 2014
- 63 Marshall Morgan, 2012
- 52 Billy Bennett, 2002 3.
- 4. 50 - Blair Walsh, 2008
- 5. 49 - Brandon Coutu, 2007
- 47 George Jernigan, 1946
 - 47 Marshall Morgan, 2013
 - 46 Blair Walsh, 2011
 - 46 Blair Walsh, 2010
- 10. 45 Brandon Coutu, 2005

MOST PATS MADE - CAREER:

- 184 Blair Walsh, 2008-11
- 177 Marshall Morgan, 2012-Present
- 148 Billy Bennett, 2000-03
- 125 Allan Leavitt, 1973-76
- 122 Kevin Butler, 1981-84
- 117 Hap Hines, 1996-1999
- 6. 114 - Brandon Coutu, 2004-07
- 101 Rex Robinson, 1977-80
- 99 Leo Costa, 1940-42
 - 99 Kanon Parkman, 1991, 93-95
- 10. 84 Jim McCullough, 1967-69

MOST PATS ATTEMPTED - SEASON:

- 1. 68 - Marshall Morgan, 2014
- 67 Marshall Morgan, 2012
- 54 Leo Costa, 1942 3.

4

U

HOR

U

L

- 4. 52 - Billy Bennett, 2002
 - 52 George Jernigan, 1946

MOST PATS ATTEMPTED - CAREER:

- 1. 185 Blair Walsh, 2008-11
- 182 Marshall Morgan, 2012-Present
- 3. 151 - Billy Bennett, 2000-03
- 129 Allan Leavitt, 1973-76
- 125 Kevin Butler, 1981-84

PAT PERCENTAGE - SEASON:

1. 100% - 20 times, most recently Marshall Morgan, 2013 (47x47) Most Atts. Billy Bennett, 2002 (52x52)

PAT PERCENTAGE - CAREER:

- 100.0% Brandon Coutu, 2004-07 (114x114) 1.
- 99.5% Blair Walsh, 2008-11 (184x185)
- 99.0% Rex Robinson, 1977-80 (101x102)
- 98.0% Billy Bennett, 2000-03 (148x151)
- 97.6% Kevin Butler, 1981-84 (122x125)
- 6. 97.4% - Todd Peterson, 1991-92 (75x77)
- 7. 97.3% - Marshall Morgan, 2012- (177x182)
- 97.1% Kanon Parkman, 1991, 93-95 (99x102)
- 96.9% Allan Leavitt, 1973-76 (125x129)
- 10. 96.3% John Kasay, 1987-90 (79x82)

MOST CONSECUTIVE PATs: CAREER:

- 1. 119 Blair Walsh, 2008-10
- 114 Brandon Coutu, 2004-07
- 113 Billy Bennett, 2000-03 3.
- 101 Rex Robinson, 1977-80

FIELD GOALS MADE - GAME:

- 6 Billy Bennett vs. Georgia Tech, 2001 (Ties SEC Record)
- 4 15 times by 9 players, most recent by Marshall Morgan vs. Nebraska 2014

FIELD GOALS MADE - SEASON:

- 1. 31 Billy Bennett, 2003 (NCAA, SEC Record)
- 26 Billy Bennett, 2002
- 3. 23 Brandon Coutu, 2005 23 - Kevin Butler, 1984
- 5. 22 Marshall Morgan, 2013
- 6. 21 Blair Walsh, 2011
- 20 Blair Walsh, 2010
- 20 Blair Walsh, 2009
- 9. 19 Kevin Butler, 1981 (tied NCAA record for freshman)
 - 19 John Kasay, 1989
 - 19 John Kasay, 1990
 - 19 Kanon Parkman, 1993

FIELD GOALS MADE - CAREER:

- 1. 87 Billy Bennett, 2000-03 (NCAA, SEC Rec.)
- 77 Kevin Butler, 1981-84
- 3. 76 Blair Walsh, 2008-11
- 4. 61 Kanon Parkman, 1991, 93-95
- 5. 56 Rex Robinson, 1977-80
- 6. 49 Brandon Coutu, 2004-07
- 7. 46 Steve Crumley, 1985-88 46 - Marshall Morgan, 2012-Present
- 43 John Kasay, 1987-90
- 9. 35 Hap Hines, 1996-99
- 10. 28 Allan Leavitt, 1973-76

FIELD GOALS ATTEMPTED - GAME:

1. 6 - Rex Robinson vs. Ga. Tech, 1979 (3x6) Kanon Parkman vs. Florida, 1993 (4x6) Billy Bennett vs. Georgia Tech 2001 (6x6)

Blair Walsh vs. Vanderbilt, 2011 (4x6)

FIELD GOALS ATTEMPTED - SEASON:

- 1. 38 Billy Bennett, 2003 (NCAA, SEC Rec.)
- 35 Blair Walsh, 2011
- 33 Billy Bennett, 2002
- 30 Brandon Coutu, 2005
- 5. 28 Kevin Butler, 1984
- 6. 27 Kanon Parkman, 1993 7. 26 - Kevin Butler, 1981
- 25 Rex Robinson, 1979
 - 25 Billy Bennett, 2001
- 10. 24 Marshall Morgan, 2013

FIELD GOALS ATTEMPTED - CAREER:

- 110 Billy Bennett, 2000-03 (SEC Rec.)
- 105 Blair Walsh, 2008-11
- 98 Kevin Butler, 1981-84
- 4. 85 Kanon Parkman, 1991, 93-95
- 5. 84 Rex Robinson, 1977-80
- 66 Steve Crumley, 1985-88
 - 66 Brandon Coutu, 2004-07
- 8. 62 John Kasay, 1987-90
- 9. 59 Marshall Morgan, 2012-Present
- 10. 54 Allan Leavitt, 1973-76

FIELD GOAL PERCENTAGE - SEASON:

- 1. 92.86% Billy Bennett, 2000 (13x14)
- 2. 91.67% Marshall Morgan, 2013
- 3. 90.90% Blair Walsh, 2009
- 90.90% Brandon Coutu, 2006 5. 88.24% - Rex Robinson, 1978
- 6. 86.96% Blair Walsh, 2010
- 7. 82.35% Steve Crumley, 1987 8. 82.14% - Kevin Butler, 1984
- 81.60% Billy Bennett, 2003
- 10. 81.25% Todd Peterson, 1992

FIELD GOAL PERCENTAGE - CAREER:

- 1. 80.30% Brandon Coutu, 2004-07
- 79.10% Billy Bennett, 2000-03
- 78.50% Kevin Butler, 1981-84
- 77.97% Marshall Morgan, 2012-Present
- 5. 73.79% Blair Walsh, 2008-11
- 6. 71.76% Kanon Parkman, 1991, 93-95
- 71.43% Bobby Etter, 1964-66
- 70.00% Hap Hines, 1996-99
- 70.00% Steve Crumley, 1985-88 10. 69.40% - John Kasay, 1987-90

CONSECUTIVE FIELD GOALS MADE:

- 20 Marshall Morgan, 2013-2014 (SEC Record)
- 14 Billy Bennett, 2000-01
 - 14 Kevin Butler, 1983

MOST POINTS KICKING - GAME:

- 1. 19 Billy Bennett vs. Ga. Tech, 2001 (6 FGs, 1 PAT)
- 2. 16 Kanon Parkman vs. Clemson, 1994 (4 FGs, 4 PATs)
- 3. 15 Blair Walsh vs. Vanderbilt, 2011
- (4 FGs, 3 PATs) 15 - Billy Bennett vs. Ga. Tech, 2002
- (3 FGs, 6 PATs) 15 - Kevin Butler vs. Vanderbilt, 1981 (3 FGs, 6 PATs)

MOST POINTS KICKING - SEASON:

- 1. 131 Billy Bennett, 2003 (31 FGs, 38 PATs) 2. 130 - Billy Bennett, 2002 (26 FGs, 52 PATs)
- 115 Marshall Morgan, 2014 (16 FGs, 67 PATs)
- 114 Brandon Coutu, 2005 (23 FGs, 45 PATs) 113 - Marshall Morgan, 2013 (22 FGs, 47 PATs)
- 109 Blair Walsh, 2011 (21 FGs, 46 PATs)
- 106 Blair Walsh, 2010 (20 FGs, 46 PATs)
- 103 Brandon Coutu, 2007 (18 FGs, 49 PATs)
- 9. 102 Blair Walsh, 2009 (20 FGs, 42 PATs)
- 10. 95 Blair Walsh, 2008 (15 FGs, 50 PATs)

MOST POINTS KICKING - CAREER:

- 412 Blair Walsh, 2008-11
- (76 PATs, 184 PATs) (SEC Record) 409 - Billy Bennett, 2000-03
- (87 FGs, 148 PATs) 353 - Kevin Butler, 1981-84
- (77 FGs, 122 PATs) 315 - Marshall Morgan, 2012-Present
- (46 FGs, 177 PATs) 282 - Kanon Parkman, 1991, 93-95
- (59 FGs, 99 PATs) 273 - Brandon Coutu, 2004-07
- (53 FGs, 114 PATs) 269 - Rex Robinson, 1977-80 (56 FGs, 101 PATs)
- 223 Hap Hines, 1996-99 (35 FGs, 118 PATs)
- (46 FGs, 80 PATs) 10. 209 - Allan Leavitt, 1973-76 (28 FGs, 125 PATs)

MOST GAMES KICKING AT LEAST

218 - Steve Crumley, 1985-88

- **ONE FIELD GOAL CAREER:** 45 - Blair Walsh, 2008-11 (NCAA Record)
- 43 Billy Bennett, 2000-03
- 38 Kevin Butler, 1981-84



	ANNUAL PUNTIN		
Year		No./Yds	Avg.
2014	Collin Barber Collin Barber	34/1336	39.3
2013 2012	Collin Barber	29/1279 60/2488	44.1 41.5
2012	Drew Butler	58/2566	44.2
2011	Drew Butler	50/2225	44.5
2009	Drew Butler	56/2691	48.1
2008	Brian Mimbs	47/2068	44.0
2007	Brian Mimbs	57/2414	42.4
2006	Gordon Ely-Kelso	51/2007	39.4
2005	Gordon Ely-Kelso	57/2443	42.9
2004	Gordon Ely-Kelso	53/2119	39.9
2003	Gordon Ely-Kelso	66/2571	39.0
2002	Jonathan Kilgo	64/2708	42.3
2001	Jonathan Kilgo	42/1838	43.8
2000	Jonathan Kilgo	58/2450	42.2
1999	Jonathan Kilgo	17/688	40.5
1998	Wynn Kopp	45/1638	36.4
1997	Dax Langley Dax Langley	39/1514	38.8 39.7
1996 1995	Dax Langley Dax Langley	54/2141 45/1778	39.7
1994	Dax Langley Dax Langley	40/1561	39.0
1993	Scot Armstrong	37/1419	38.4
1992	Scot Armstrong	49/1897	38.7
1991	Scot Armstrong	40/1676	41.9
1990	Scot Armstrong	62/2381	38.4
1989	Joey Hester	65/2559	39.4
1988	Joey Hester	49/1922	39.2
1987	Joey Hester	31/1141	36.8
1986	Cris Carpenter	41/1808	44.1
1985	Cris Carpenter	53/2212	41.7
1984	Chip Andrews	63/2858	45.4
1983	Chip Andrews	46/1848	40.2
1982 1981	Jim Broadway Jim Broadway	57/2305 44/1810	40.4 41.1
1980	Mark Malkiewicz	26/979	37.7
1979	Mike Garrett	61/2467	40.4
1978	Mike Garrett	48/1878	39.1
1977	Mike Garrett	64/2402	37.5
1976	Bucky Dilts	49/1931	39.4
1975	Bucky Dilts	47/1820	38.7
1974	Bucky Dilts	36/1334	37.1
1973	Don Golden	71/2906	40.9
1972	Don Golden	80/3092	38.7
1971	Jimmy Shirer	55/2104	38.3
1970 1969	Jimmy Shirer	49/1915 71/3092	39.1
1968	Spike Jones Spike Jones	57/2351	43.5 41.2
1967	Spike Jones Spike Jones	66/2600	39.3
1966	Kirby Moore	27/1008	37.3
1965	Kirby Moore	45/1716	38.1
1964	Mack Faircloth	64/2513	39.3
1963	Mack Faircloth	51/1946	38.2
1962	Jake Saye	61/2382	39.0
1961	Jake Saye	59/2243	38.0
1960	Bobby Walden	38/1657	43.6
1959	Bobby Walden	55/2219	40.3
1958	Bobby Walden	44/1991	45.3
1957	Jimmy Orr	41/1531	37.3
1956	Jimmy Orr	19/779 1/45	41.0
1955 1954	Joe Comfort Knox Culpepper	1/45 2/84	45.0 42.0
1954	Zeke Bratkowski	50/2132	42.6
1952	Zeke Bratkowski	63/2412	38.3
1951	Zeke Bratkowski	57/2224	39.0
1950	Pat Field	63/2495	39.6

MOST GAMES KICKING TWO FIELD **GOALS - CAREER:**

- 27 Kevin Butler, 1981-84 (NCAA Rec.) 27 - Billy Bennett, 2000-03 (NCAA Rec.)
- 23 Blair Walsh, 2008-11

MOST FIELD GOALS OVER 50 YARDS - CAREER:

- 11 Kevin Butler, 1981-84
- 2.. 10 - Blair Walsh, 2008-11
- 6 Allan Leavitt, 1973-76
 - 6 Rex Robinson, 1977-80
 - 6 Brandon Coutu, 2004-07

HIGHEST PCT. OF FIELD GOALS MADE 50 YARDS OR MORE- CAREER (Min. 20 atts.):

52.4% - Kevin Butler, 1981-84 (11x21)

LONGEST FIELD GOAL:

- 60 yards Kevin Butler vs. Clemson, 1984 (Ties SEC Record)
- 59 yards Kevin Butler vs. Ole Miss, 1982
- 58 yards Brandon Coutu vs. La.-Monroe, 2005 (SEC Record without a tee) 58 yards - Allan Leavitt vs. Vanderbilt, 1976
- 57 yards Rex Robinson vs. S. Carolina, 1980 57 yards - Rex Robinson vs. Ga. Tech, 1980 57 yards - Kevin Butler vs. Ga. Tech, 1984

PUNTING

MOST PUNTS - GAME:

- 14 Bill Hartman vs. Auburn, 1937
- 12 Spike Jones vs. Auburn, 1969
- 11 Mack Faircloth vs. Vanderbilt 1963
 - 11 Spike Jones vs. Houston, 1967
 - 11 Bucky Dilts vs. Ole Miss, 1976

MOST PUNTS - SEASON:

- 80 Don Golden, 1972
- 78 Patrick Field, 1949 2..
- 3. 71 - Don Golden 1973
 - 71 Spike Jones, 1969
 - 66 Spike Jones, 1967 66 - Gordon Ely-Kelso, 2003
- 65 Joey Hester, 1989
- 64 Jonathan Kilgo, 2002
 - 64 Mike Garrett, 1977
 - 64 Mack Faircloth, 1964

MOST PUNTS - CAREER:

- 224 Gordon Ely-Kelso, 2003-06
- 2. 194 - Spike Jones, 1967-69
- 3. 188 - Scot Armstrong, 1990-93
- 4. 181 - Jonathan Kilgo, 1999-2002
- 5. 178 - Dax Langley, 1994-97
- 173 Mike Garrett, 1977-79
- 170 Zeke Bratkowski, 1951-53 7.
- 167 Drew Butler, 2008-11 8
- 153 Don Golden, 1971-73
- 145 Joey Hester, 1987-89

PUNTING AVERAGE - GAME:

- 63.0 Bobby Walden vs. Texas, 1958 (3 for 189 yards)
- 57.0 Drew Butler vs. Okla. State, 2009 (6 for 342 yards)
- 55.2 Drew Butler vs. Ole Miss, 2011 (4 for 221 yards)
 - 55.2 Drew Butler vs. Arkansas, 2009 (4 for 221 yards)
- 52.5 Drew Butler vs. Florida, 2009 (4 for 210 yards)
- 52.2 Brin Mimbs vs. S. Carolina, 2008 (5 for 261 yards)

- 51.6 Drew Butler vs. LSU, 2011 (8 for 413 yards)
- 51.5 Gordon Ely-Kelso vs. Florida, 2004 (4 for 206 yards)
- 50.4 Brian Mimbs vs. LSU, 2008 (5 for 252 yards)
- 10. 50.7 Drew Butler vs. Kentucky, 2010 (3 for 152 yards)

PUNTING AVERAGE - SEASON:

- 48.1 Drew Butler, 2009
- 45.4 Chip Andrews, 1984
- 45.3 Bobby Walden, 1958
- 4 44.5 - Drew Butler, 2010
- 5. 44.2 - Drew Butler, 2011
- 44.1 Cris Carpenter, 1986
 - 44.1 Collin Barber, 2013
- 44.0 Brian Mimbs, 2008
- 43.8 Jonathan Kilgo, 2001
- 10. 43.6 Bobby Walden, 1960

PUNTING AVERAGE - CAREER:

- 45.4 Drew Butler, 2008-11 (7,589/167)
- 43.2 Chip Andrews, 1983-84
- 3. 43.1 - Brian Mimbs, 2005-08
- 42.8 Bobby Walden, 1958-60
 - 42.8 Cris Carpenter, 1985-86 42.5 - Jonathan Kilgo, 1999-2002
- 41.5 Spike Jones, 1967-69
- 40.2 Gordon Ely-Kelso, 2003-06 9. 39.9 - Jim Broadway, 1980-81
- 10. 39.8 Zeke Bratkowski, 1951-53
- 39.8 Don Golden, 1971-73

NET PUNTING - SEASON:

- 42.6 Collin Barber, 2013
- 41.9 Drew Butler, 2009
- 41.6 Chip Andrews, 1984 4. 40.9 - Cris Carpenter, 1986
- 40.6 Drew Butler, 2010

NET PUNTING - CAREER:

- 40.2 Chip Andrews, 1983-84 1.
- 40.0 Cris Carpenter, 1985-86
- 39.3 Drew Butler, 2008-11

PUNTING YARDS - SEASON:

- 3,092 Spike Jones, 1968
- 3,092 Don Golden, 1972
- 2,906 Don Golden, 1973
- 2,893 Patrick Field, 1949
- 2,858 Chip Andrews, 1984

PUNTING YARDS - CAREER:

- 9,003 Gordon Ely-Kelso, 2003-06
- 8,043 Spike Jones, 1967-69
- 7,684 Jonathan Kilgo, 1999-2002 3.
- 7,589 Drew Butler, 2008-11
- 7,373 Scot Armstrong, 1990-93
- 6,993 Dax Langley, 1994-97
- 7. 6,768 - Zeke Bratkowski, 1951-53
- 6,747 Mike Garrett, 1977-79 6,085 - Don Golden, 1971-73
- 10. 5,867 Bobby Walden, 1958-60







INTERCEPTIONS

		NT		!C
ANN	UAL INTERCEPTIO	N LE	ADE	RS
Year	Player, (Pos)	No. `		TD
2014	Quincy Mauger, FS Damian Swann, CB	4	21 18	0
2013	Shaq Wiggins, CB	2	39	1
2012	Damian Swann, CB	4	61	0
2011	Bacarri Rambo, SS	8 3	157 64	1
2010	Bacarri Rambo, SS Brandon Boykin, CB	3	34	0
	Sanders Commings, CB	3	25	0
2009	Reshad Jones, S	4	89	0
2008 2007	Reshad Jones, S Kelin Johnson, FS	5 4	32 53	0
2006	Tony Taylor, MLB	7	97	1
2005	Tim Jennings, CB	4	79	1
2004 2003	Tim Jennings, CB Sean Jones, ROV	2 5	0 42	0
2002	Kentrell Curry, FS	4	145	1
2001	Jermaine Phillips, ROV	3	89	1
2000 1999	Tim Wansley, CB Jamie Henderson, CB	6 5	148 77	2
1998	Kirby Smart, FS	5	62	0
1997	Kirby Smart, FS	6	0	0
1996	Corey Johnson, FS	4	26 60	0
1995 1994	Corey Johnson, FS Carlos Yancy, CB	6	154	0 1
1993	Buster Owens, SS	3	23	0
	Greg Tremble, CB	3	20	1
1992	Chris Clemons, LB Greg Tremble, FS	3	14 19	0
1991	Chuck Carswell, CB	3	14	0
	David Hargett, SS	3	0	0
1990 1989	George Wynn, CB Ben Smith, FS	3 10	30 54	0
1988	Rusty Beasley, FS	3	36	0
1987	Vince Guthrie, LB	3	64	0
1986	Gary Moss, CB	5 4	42	0
1985 1984	Gary Moss, CB Jeff Sanchez, FS	4	67 68	0
1983	Andre Holmes, CB	3	2	0
1982	Terry Hoage, ROV	12	51	0
1981 1980	Ronnie Harris, CB Jeff Hipp, FS	4 8	60 104	0
1979	Jeff Hipp, FS	6	17	0
1978	Scott Woerner, CB	4	91	0
1977 1976	Jeff Lewis, LB J. Henderson, CB	2	28 61	0
1975	B. Thompson, CB	4	38	0
1974	Steve Taylor, CB	5	55	1
1973 1972	Keith Harris, LB Dick Conn, S	3 5	-5 25	0
1972	Don Golden, S	4	114	1
1970	B. Rosenberg, CB	6	73	0
1969	Buck Swindle, DB Jake Scott, S	7 10	32 175	0 2
1968 1967	Jake Scott, S	6	140	1
1966	Terry Sellers, RH	5	59	0
1965	L. Hughes, S-QB	6	105	0
1964 1963	Barry Wilson, RE Ken Davis, C	3 2	44 13	1 0
1962	Joseph Burson, LH	2	96	1
1961	Bobby Green, RT	1	10	0
1960 1959	F. Tarkenton, QB Charley Britt, QB	3	30 113	0 1
1958	Pat Dye, LG	2	33	1
1957	Charley Britt, QB	3	23	0
1956 1955	William Hearn, QB W. Tarleton, LH	2 3	37 57	0
1954	Jimmy Harper, QB	3	25	0
1953	J. Campagna, S	3	28	0
1952 1951	Art Decarlo, ILB-S Claude Hipps, LH	3 6	29 35	0
1950	A. Capnara, RH	3	41	0

INTERCEPTIONS - GAME:

- 1. 3 Joe Jackura vs. Alabama, 1948
 - 3 Jeff Hipp vs. Georgia Tech, 1979
 - 3 Terry Hoage vs. Vanderbilt, 1982 3 - Tra Battle vs. Auburn, 2006
- 5. 2 Jake Scott vs. Kentucky, 1968 (both for TDs, ties NCAA Record)
 - 2 Darryl Gamble vs. LSU, 2008 (both for TDs, tied NCAA Record for LB)
 - 2 Bacarri Rambo vs. Ole Miss, 2011
 - 2 Sanders Commings vs. Tennessee, 2012
 - 2 Damian Swann vs. Nebraska, 2013
 - 2 Quincy Mauger vs. Missouri, 2014
 - 2 Dominick Sanders vs. Louisville 2014

INTERCEPTIONS (RET. YDS) -SEASON:

- 1. 12 (51) Terry Hoage, 1982 (SEC Record)
- 2. 10 (175) Jake Scott, 1968 10 (54) - Ben Smith, 1989
- 4. 9 (49) Jeff Sanchez, 1982
- 5. 8 (189) Eli Maricich, 1948
 - 8 (104) Jeff Hipp, 1980
 - 8 (157) Bacarri Rambo, 2011

INTERCEPTION RET. YDS. - SEASON:

- 1. 189 Eli Maricich (8), 1948
- 2. 175 Jake Scott (10), 1968
- 3. 157 Bacarri Rambo (8), 2011
- 4. 154 Carlos Yancy (6), 1994
 - 154 Tra Battle (6), 2006

INTERCEPTIONS (RET. YDS) - CAREER:

- 1. 16 (315) Jake Scott, 1967-68
- 16 (293) Bacarri Rambo, 2009-12
- 14 (121) Jeff Hipp, 1979-80
- 14 (54) Terry Hoage, 1981-83
- 5. 13 (303) Scott Woerner, 1978-80
 - 13 (117) Jeff Sanchez, 1982, 1984
 - 13 (62) Ben Smith, 1987-89
 - 13 (74) Kirby Smart, 1995-98

INTERCEPTION RET. YDS. - CAREER:

- 1. 315 Jake Scott (16), 1967-68
- 2. 303 Scott Woerner (13), 1977-80
- 3. 293 Bacarri Rambo (16), 2009-12
- 234 Eli Maricich (12), 1947-49
- 5. 210 Lynn Hughes (10), 1964-66

LONGEST INT. RETURN - GAME:

- 1. 100 yards Charley Britt vs. Florida, 1959 (Ties SEC Record)
- 99 yards Odell Thurman vs. Auburn, 2003
- 98 yards Scott Woerner vs. Clemson, 1980
- 4. 89 yards Steve Hughes vs. The Citadel, 1939
- 5. 87 yards Joe Burson vs. Auburn, 1962

KICK RETURNS

MOST KICKOFF RETURNS - GAME:

1. 7 - Brandon Boykin vs. South Carolina, 2011 (184 yards)

MOST KICKOFF RETURNS - SEASON:

- 1. 38 Brandon Boykin, 2009
 - 38 Brandon Boykin, 2011
- 3. 34 Brandon Boykin, 2010
- 4. 28 Gene Washington, 1974
 - 28 Asher Allen, 2007

MOST KICKOFF RETURNS - CAREER:

- 1. 110 Brandon Boykin, 2008-11
- 2. 71 Gene Washington, 1973-76
- 3. 52 Lindsay Scott, 1978-81
- 4. 47 Asher Allen, 2006-08
- 5. 43 Andre Hastings, 1990-92

KICKOFF RETURN YARDAGE - GAME:

- 1. 190 Scott Woerner vs. Kentucky, 1977 (6 ret.)
- 2. 187 Brandon Boykin vs. S.C, 2009 (4 ret.)
- 3. 184 Brandon Boykin vs. S.C., 2011 (7 ret.)
- 4. 159 Andre Hastings vs. Kentucky, 1990 (3 ret.)
- 5. 149 Asher Allen vs. Florida, 2007 (6 ret.)

KICKOFF RETURN YARDAGE -SEASON:

- 1. 988 Brandon Boykin, 2009 (38 ret.)
- 2. 850 Brandon Boykin, 2011 (38 ret.)
- 3. 825 Brandon Boykin, 2010 (34 ret.)
- 4. 690 Asher Allen, 2007 (28 ret.)
- 5. 669 Gene Washington, 1974 (28 ret.)

KICKOFF RETURN YARDAGE -CAREER:

- 1. 2,663 Brandon Boykin, 2008-11 (110 ret.)
- 2. 1,637 Gene Washington, 1973-76
- 3. 1,152 Lindsay Scott, 1978-81 (52 ret.)
- 4. 1,110 Asher Allen, 2006-08 (47 ret.)
- 5. 1,096 Andre Hastings, 1990-92 (43 ret.)

AVG. KICKOFF RETURN - SEASON:

- 1. 36.0 Gene Washington, 1973 (8x288, inj.)
- 2. 34.3 Tim Worley, 1988
- 3. 29.3 Fred Lane, 1986
- 4. 28.1 Andre Hastings, 1990
 - 28.1 Isaiah McKenzie, 2014
- 6. 27.8 Arthur Marshall, 1989
 - 27.8 Wayne Swinford, 1962

AVG. KICKOFF RETURN - CAREER: (Min. 20)

- 1. 25.6 Ramarcus Brown, 2005-08 (818 on 32 ret.)
- 2. 25.5 Andre Hastings, 1990-92
- 3. 25.3 Arthur Marshall, 1988-91
- 4. 24.2 Brandon Boykin, 2008-11
- 5. 24.0 Scott Woerner, 1977-80

LONGEST KICKOFF RETURN:

- 1. 100 Brandon Boykin vs. S. Carolina 2009; vs. Tennessee 2009; vs. Kentucky 2010, 100 - Todd Gurley vs. Buffalo 2012; vs. Clemson 2014
- 5. 99 Lindsay Scott vs. LSU 1978
- 99 Thomas Brown vs. Tennessee 2006

KICKOFF RETURN TOUCHDOWNS -GAME

1. 1 - Several players, last by Isaiah McKenzie vs. Kentucky 2014

KICKOFF RETURN TOUCHDOWNS - SEASON

- 1. 3 Brandon Boykin, 2009
- 2. 2 Gene Washington, 1973
- 3. 1 several players

KICKOFF RETURN TOUCHDOWNS - CAREER

- 1. 4 Brandon Boykin, 2008-11 (SEC Record)
- 2. 2 Gene Washington, 1973-76
 - 2 Todd Gurley, 2012-14

9.1

5.7

8.9



GEORGIA RECORD BOOK



	ANNUAL
=	RETURN LEADERS
	No /Vde TD Av

ANNUAL					
	KICKOFF RETU				
Year	•	No./Yds	TD	9	
2014		11/309	1	28.1	
2013	J.J. Green Malcolm Mitchell	7/168 16/360	0	24.0 22.5	
2012 2011	Brandon Boykin	38/850	0	22.5	
2011	Brandon Boykin	34/825	1	24.3	
2009	Brandon Boykin	38/988	3	26.0	
2008	Ramarcus Brown	26/610	0	23.5	
2007	Asher Allen	28/690	0	24.6	
2006	Asher Allen	19/420	0	22.1	
2005	Tyson Browning	12/282	0	23.5	
2004	Tyson Browning	17/267	0	15.7	
2003	Tyson Browning	9/143	0	15.9	
2002	Fred Gibson	19/460	1	24.2	
2001 2000	Fred Gibson	14/375	0	26.8	
1999	Bruce Thornton Patrick Pass	22/404 10/217	0	18.4 21.7	
1998	Champ Bailey	12/261	0	21.8	
1997	Champ Bailey	11/250	0	22.7	
1996	Hines Ward	13/234	0	18.0	
1995	Kirby Smart	15/332	0	22.1	
1994	Hines Ward	18/353	0	19.6	
1993	Jerry Jerman	18/398	0	22.1	
1992	Andre Hastings	14/294	0	21.0	
1991	Andre Hastings	14/380	0	27.1	
1990	Chad Wilson	21/449	0	21.4	
1989	Arthur Marshall	16/445	0	27.8	
1988	Tim Worley	9/309	1	34.3	
1987	Cassius Osborn	14/338	0	24.1	
1986 1985	Fred Lane Tron Jackson	9/264 8/237	0	29.3 29.6	
1984	Fred Lane	9/173	0	29.0	
1983	Gary Moss	8/184	0	23.0	
1982	Carnie Norris	9/200	0	22.2	
1981	Herschel Walker	6/92	0	15.3	
1980	Scott Woerner	9/232	0	25.8	
1979	Lindsay Scott	27/532	0	19.7	
1978	Lindsay Scott	20/529	1	26.5	
1977	Scott Woerner	22/546	0	24.8	
1976	Gene Washington	15/257	0	17.1	
1975	Gene Washington	20/423	0	21.2	
1974 1973	Gene Washington Gene Washington	28/669 8/288	0 2	23.9 36.0	
1973	Dennis Whitt	15/351	0	20.6	
1972	Jimmy Poulos	7/133	0	19.0	
1970	J. Montgomery	13/308	0	23.7	
1969	Julian Smiley	16/383	0	23.9	
1968	Jake Scott	11/254	0	23.1	
1967	Kent Lawrence	12/243	0	20.2	
1966	Kent Lawrence	13/325	1	25.0	
1965	P. Ridlehuber	20/468	0	23.4	
1964	W. Swinford	16/367	0	22.9	
1963	Bob Taylor	8/166	0	20.8	
1962	Don Porterfield	11/266	0	24.2	
1961 1960	C. Guthrie Fred Brown	12/235 10/188	0	19.6 18.8	
1959	Bobby Walden	7/188	0	26.9	
1958	Fred Brown	7/144	0	20.6	
1957	Jimmy Orr	5/108	0	21.6	
1956	George Whitton	6/156	0	26.0	
1955	Jimmy Orr	6/136	0	22.7	
1954	Bobby Garrard	4/71	0	17.8	
1953	J. Campagna	11/160	0	14.5	
1952	J. Campagna	9/261	1	29.0	
1951	Zippy Morocco	12/206	0	17.2	
1950	Zippy Morocco	7/143	0	20.4	

MOST PUNT RETURNS - GAME:

7 - Ken McCall vs. Ga. Tech 1948 (75 yds.)
7 - Ken McCall vs. Alabama 1948 (58 yds.)
7 - Scott Woerner vs. TCU 1980 (89 yds.)
7 Andre Hestings vs. S.C. 1002 (52 vds.)

Andre Hastings vs. S.C. 1992 (52 yds.) 7 - Reggie Davis vs. Clemson 2014 (37 yds.)

MOST PUNT RETURNS - SEASON:

- 1. 36 Lamar Davis, 1946
 - 35 Jake Scott, 1968 35 - Andre Hastings, 1992
- 34 Damien Gary, 2002
- 34 Buzy Rosenberg, 1971
 - 34 Wayne Swinford, 1964

MOST PUNT RETURNS - CAREER:

- 1. 114 Damien Gary, 2000-03
- 89 Jimmy Harrell, 1981-84
- 88 Buzy Rosenberg, 1970-72 88 - Scott Woerner, 1977-80
 - 88 Chuck Carswell, 1988, 90-91
- 81 Chris McCranie, 1993-96
- 55 Thomas Flowers, 2004-07

PUNT RETURN YARDS - GAME:

1. 202 - Buzy Rosenberg vs. Oregon State, 1971 (5 returns)

PUNT RETURN YARDS - SEASON:

- 1. 488 Scott Woerner, 1980
- 464 Lamar Davis, 1941
- 458 Damien Gary, 2002 440 - Jake Scott, 1968
- 438 Thomas Flowers, 2005
- 436 Buzy Rosenberg, 1971
- 388 Chuck Carswell, 1988
- 367 Mikey Henderson, 2006

PUNT RETURN YARDS - CAREER:

- 1,253 Damien Gary, 2000-03
- 1,077 Scott Woerner, 1977-80
- 1,014 Chuck Carswell, 1988-90-91
- 946 Buzy Rosenberg, 1970-72 821 - Thomas Flowers, 2004-07
- 787 Jimmy Harrell, 1981-84
- 718 Chris McCranie, 1993-96
- 586 Jake Scott, 1967-68
- 581 Mikey Henderson, 2004-07
- 10. 549 Ken McCall, 1948-49

AVERAGE PUNT RETURN - GAME:

1. 40.4 - Buzy Rosenberg vs. Ore. State, 1971 (5 returns for 202 including 2 TDs)

AVERAGE PUNT RETURN - SEASON: (Min. 10 Ret. or 100 yards)

- 29.33 J.B. Davis, 1956 (6/176 yards)
- 21.88 Preston Ridlehuber, 1965
- 21.55 Jimmy Campagna, 1952
- 21.22 Billy Jackson, 1960 21.22 - Prince Miller, 2008
- 20.20 Thomas Flowers, 2007

AVG. PUNT RET. - SEASON: (Min. 15)

- 1. 15.7 -- Scott Woerner, 1980 (31/488 yards) 15.1 -- Thomas Flowers, 2004
- 3. 14.7 -- Mikey Henderson, 2006
- 14.4 -- Zippy Morocco, 1950
- 14.1 -- Zippy Morocco, 1951
- 13.7 -- Thomas Flowers, 2005 13.5 -- Damien Gary, 2002
- 13.5 -- Terry Sellers, 1967

AVG. PUNT RET. - CAREER: (Min. 25)

- 14.9 Thomas Flowers, 2004-07 (821/55)
- 14.9 Prince Miller, 2006-09 (417/28)
- 14.2 Zippy Morocco, 1949-51 13.3 - Kent Lawrence, 1966-68
- 13.2 Mikey Henderson, 2004-07

Player No./Yds TD Avg. Year 2014 Isaiah McKenzie 19/230 12.1 2 2013 Reggie Davis 14/46 3.3 2012 **Malcolm Mitchell** 11/57 5.2 **Brandon Boykin** 2011 14/180 1 12.9 2010 **Branden Smith** 10/143 14.3 2009 **Prince Miller** 19/226 11.9 2008 Prince Miller 9/191 21.2 2007 Mikey Henderson 19/214 11.3 2006 Mikey Henderson 25/367 14.7 2005 Thomas Flowers 32/438 1 13.7 2004 Thomas Flowers 16/242 15.1 Damien Gary 30/281 9.4 Damien Gary 34/458 13.5 **Damien Gary** 23/288 12.5

ANNUAL **PUNT RETURN LEADERS**

2003 2002 2001 2000 **Damien Gary** 27/226 8.4 1999 **Patrick Pass** 15/136 9.1 8.8 1998 Michael Greer 14/123 1997 Michael Greer 19/166 0 8.7 1996 Chris McCranie 20/73 0 3.7

1995 Chris McCranie 25/263 10.5 1994 Chris McCranie 20/180 0 8.2 1993 Chris McCranie 14/202 14.4 1992 Andre Hastings 35/298 8.5 1991 **Chuck Carswell** 33/345 1 10.5 Chuck Carswell 24/281 1 11.7

1990 1989 **Arthur Marshall** 25/173 6.9 1988 Chuck Carswell 31/388 0 12.5 1987 **Nate Lewis** 14/195 13.9 1986 Fred Lane 18/103 5.7 John Little 1985 21/169 8.0 1984 Jimmy Harrell 26/247 9.5 1983 7.9 Jimmy Harrell 20/158 0 1982 Jimmy Harrell 30/285 0 9.5 1981 Jimmy Harrell 13/97 7.5 **Scott Woerner** 1980 31/488 15.7

1979 **Scott Woerner** 22/200 **Scott Woerner** 23/277 12.0 1978 **Scott Woerner** 9.3 1977 12/112 A 1976 Mark Mitchell 20/233 0 11.7 Mark Mitchell 1975 5/63 12.6 1974 **Glynn Harrison** 19/110 1973 **Glynn Harrison** 23/256 11.1 1972 **Buzy Rosenberg** 28/205 7.3

1971 **Buzy Rosenberg** 34/436 12.8 26/305 1970 **Buzy Rosenberg** 2 11.7 1969 **Buck Swindle** 30/267 0 1968 Jake Scott 35/440 12.6 1967 Terry Sellers 15/203

13.5 Kent Lawrence 14/209 1966 14.9 1965 P. Ridlehuber 8/175 21.9 Wayne Swinford 34/343 1964 10.1 **B.** Woodward 1963 9/79 8.8 B. Woodward 13/83

1962 6.4 1961 **B.** Woodward 15/70 4.7 1960 **Billy Jackson** 9/191 21.2 1959 **Charley Britt** 18/208 11.5 1958 **Charley Britt** 9/110 12.2 1957 D. Soberdash 7/38 5.4

1956 Jefferson Davis 6/176 2 29.3 1955 W. Tarleton 7/62 0 8.8 1954 John Bell 8/37 4.6 1953 **Bobby Garrard** 7/118 0 16.9 21.6

1952 9/194 J. Campagna 2 1951 **Zippy Morocco** 20/281 17/244 Zippy Morocco





14.1

14.4

GEORGIA RECORD BOOK

LONG PUNT RETURN - GAME:

- 100 Jimmy Campagna vs. Vanderbilt, 1952 (Ties SEC Record)
- 2. 92 Prince Miller vs. Alabama, 2008
 - 92 Brandon Boykin vs. Mich. St., 2012
- 4. 90 Jake Scott vs. Tennessee, 1968 90 - Zippy Morocco vs. Furman, 1950

PUNT RETURN TOUCHDOWNS - GAME:

 2 - Buzy Rosenberg vs. Oregon State, 1971 (Tied NCAA, SEC Record)

PUNT RETURN TOUCHDOWNS - SEASON:

- 1. 2 Jim Campagna, 1952
 - 2 Jefferson Davis, 1956
 - 2 Buzy Rosenberg, 1970, 1971
 - 2 Mikey Henderson, 2006
 - 2 Isaiah McKenzie, 2014

PUNT RETURN TOUCHDOWNS - CAREER:

- 1. 4 Buzy Rosenberg, 1970-72
- 2. 2 several players

SPECIAL TEAMSBLOCKED KICKS SINCE 1985

MOST KICKS BLOCKED: GAME

- 1. 2 (1 FG, 1 Punt) vs. Tennessee, 2002
 - 2 (1 FG, 1 PAT) vs. LSU(2), 2003
 - 2 (1 FG, 1 Punt) vs. Texas A&M, 2009
 - 2 (1 FG, 1 PAT) vs. Ga. Tech, 2014

MOST KICKS BLOCKED: SEASON

- 1. 9 (4 FGs, 5 Punts), 2002
- 2. 7 (4 FGs, 2 Punts, 1 PAT), 2003
- 7 (3 FGs, 4 Punts), 1999
- . 6 (2 FGs, 3 Punts, 1 PAT), 2012

MOST FIELD GOALS BLOCKED: SEASON

- 1. 4, 2002; 2003
- 3. 3, 1999

BULLDOG

EORGIA

U

L

MOST PUNTS BLOCKED: SEASON

- 1. 5, 2002
- 2. 3, 2013; 1999
- 4. 2, several times

BLOCKED PUNTS: SEASON

- 1. 3 Kendrell Bell, 1999
- 2. 2 several players, Last by Zach Renner, 2008

BLOCKED PUNTS: CAREER

- 1. 3 Corrie Collier, 2000-2001
 - 3 Kendrell Bell, 1999-2000
 - 3 David Pollack, 2001-2004
 - 3 Zach Renner, 2008-09

BLOCKED FIELD GOALS: SEASON

- 1. 3 Terry Hoage, 1983
 - 3 Boss Bailey, 2002
 - 3 Sean Jones, 2003
- 3. 2 several players, Last by Kendrell Bell, 1999

BLOCKED FIELD GOALS: CAREER

- 1. 4 Terry Hoage, 1980-83
 - 3 Boss Bailey, 1998-99, 2001-02
 - 3 Sean Jones, 2001-03
- 3. 2 several players, Last by Kendrell Bell, 1999-2000

BLOCKED PUNTS BY THE BULLDOGS SINCE 1985 (Final Score)

Terrie Webster vs. Alabama, Sept. 2, 1985 (UA 20-16) Robert Edwards vs. Kentucky, Oct. 22, 1994 (UGA34-30) Trey Sipe vs. New Mex. St., Sept. 16, 1995 (UGA 40-13) Glenn Ford vs. Vanderbilt, Oct. 17, 1998 (UGA 31-6) Larry Mann vs. Va. in the '98 Peach Bowl, (UGA 35-33) Kendrell Bell vs. S. Carolina, Sept. 11, 1999 (UGA 24-9) Charles Grant vs. LSU, Oct. 2, 1999 (UGA 23-22) Kendrell Bell vs. Kentucky, Oct. 23, 1999 (UGA 49-34) Kendrell Bell vs. Ole Miss, Nov. 20, 1999 (UGA 20-17) Corrie Collier vs. Tennessee, Oct 7, 2000 (UGA 21-10) Corrie Collier vs. Auburn, Nov. 11, 2000 (AU 29-26 OT) Corrie Collier vs. Ga. Tech, Nov. 24, 2001 (UGA 31-17) Sean Jones vs. NW State, Sept. 21, 2002 (UGA 45-7) Thomas Davis vs. NMSU., Sept. 28, 2002 (UGA 41-10) Reggie Brown vs. Tennessee, Oct. 12, 2002 (UGA 18-13) David Pollack vs. Vanderbilt, Oct. 19, 2002 (UGA 48-17) Decory Bryant vs. Arkansas, Dec. 7, 2002 in SEC

Championship Game (UGA 30-3) Jarrett Berry vs. Alabama, Oct. 4, 2003 (UGA 37-23)

Bryan McClendon vs. Ga. Tech, Nov. 29, 2003 (UGA 37-23)
34-17)

David Pollack vs. Ga. Southern, Sept. 4, 2004 (UGA 48-26)

David Pollack vs. Auburn, Nov. 13, 2004 (AU 24-6) Tyson Browning vs. Vanderbilt, Oct. 15, 2005 (UGA 34-17)

Bryan McClendon vs. LSU, Dec. 3, 2005 SEC Championship Game (UGA 34-14)

Prince Miller vs. UAB, Sept. 16, 2006 (UGA 34-0) Kelin Johnson vs. Kentucky, Nov. 17, 2007 (UGA 24-13) Zach Renner vs. Arizona St., Sept. 20, 2008 (UGA 27-10)

Zach Renner vs. Alabama, Sept. 27, 2008 (UA 41-30) Zach Renner vs. Tennessee, Oct. 10, 2009 (UT 45-19)

Bacarri Rambo vs. Texas A&M, Dec. 28, 2009 (UGA 44-20)

Alec Ogletree vs. Idaho State, Nov. 6, 2010 (UGA 55-7) Corey Moore vs. Coastal Carolina, Sept. 17, 2011 (UGA 59-0)

Orson Charles vs. Vanderbilt, Oct. 15, 2011 (UGA 33-28) Chris Conley vs. Buffalo, Sept. 1, 2012 (UGA 45-23) Marc Deas vs. Tennesssee, Sept. 29, 2012 (UGA 51-44) Shawn Williams vs. Nebraska, Jan. 1, 2013 (UGA 45-31)

BLOCKED FIELD GOALS BY GEORGIA SINCE 1990 (Final Score)

*Bernard Williams vs. Vanderbilt, Oct. 20,1990, (UGA 39-28)

Bernard Williams vs. Ole Miss, Oct. 12, 1991 (UGA 37-17)

Jeff Harris vs. Utah State, Sept. 4, 1999 (UGA 38-7) Kendrell Bell vs. Central Florida, Sept. 25, 1999 (UGA 24-23)

Kendrell Bell vs. Ga. Tech, Nov. 27, 1999 (GT 51-48 OT) Jamie Henderson vs. Vandy, Oct. 14, 2000 (UGA 29-19) David Pollack vs. Alabama, Oct. 5, 2002 (UGA 27-25) Boss Bailey vs. Tennessee, Oct. 12, 2002 (UGA 18-13) Boss Bailey vs. Ole Miss, Nov. 9, 2002 (UGA 31-17) Boss Bailey vs. Ga. Tech, Nov. 30 (UGA 51-7)

Sean Jones vs. LSU, Sept. 20, 2003 (LSU 17-10) Sean Jones vs. Vanderbilt, Oct. 18, 2003 (UGA 27-8)

Thomas Davis vs. Kentucky, Nov. 22, 2003 (UGA 30-10) Sean Jones vs. LSU, Dec. 6, 2003 in the SEC

Championship Game (LSU 34-13)
A.J. Green vs. Arizona State, Sept. 26, 2009 (UGA 20-17)

Geno Atkins vs. Texas A&M, Dec. 28, 2009 (UGA 44-20) John Jenkins vs. South Carolina, Oct. 6, 2012 (USC 35-7) Cornelius Washington vs. Alabama, Dec. 1, 2012 in the

SEC Championship Game (UA 32-28) Jordan Jenkins vs. App. State, Nov. 9, 2013 (UGA 45-6) Leonard Floyd vs. Auburn, Nov. 16, 2013 (AU 43-38) Ray Drew vs. Ga. Tech, 2014 (L, OT, 24-30) * Bernard Williams also had three Block PATs in 1990 and one in 1991.

TOTAL KICK RETURNS

MOST RETURNS - SEASON:

- 1. 52 Brandon Boykin (14 PR, 38 KOR), 2011
- 2. 50 Wayne Swinford (34 PR, 16 KOR), 1964
- 3. 49 Andre Hastings (35 PR, 14 KOR), 1992
- 4. 46 Jake Scott (35 PR, 11 KOR), 1968
- 5. 41 Arthur Marshall(25 PR,16 KOR), 1989

MOST RETURNS - CAREER:

- 1. 124 Brandon Boykin (14 PR, 110 KOR), 2008-11
- 2. 123 Scott Woerner (88 PR, 35 KOR), 1977-80
- 3. 122 Damien Gary (114 PR, 8 KOR), 2000-03
- 4. 97 Buzy Rosenbert (99 PR, 9 KOR), 1970-72
- 96 Chris McCranie (81 PR, 15 KOR), 1993-96
 - 96 Chuck Carswell (88 PR, 8 KOR), 1988, 90-91

MOST RETURN YARDS - GAME:

1. 202 - Buzy Rosenberg (5/202 PR), 1972

MOST RETURN YARDS - SEASON:

- 1. 1,030 Brandon Boykin (14/180 PR, 38/850 KOR), 2011
- 2. 988 Brandon Boykin (0 PR, 38/988 KOR), 2009
- 3. 825 Brandon Boykin (0 PR, 34/825 KOR), 2010
- 720 Scott Woerner (31/488 PR, 9/232 KOR), 1989
- 5. 710 Wayne Swinford (34/343 PR, 16/367 KOR), 1964
- 6. 694 Jake Scott (35/440 PR, 11/254 KOR), 1968

MOST RETURN YARDS - CAREER:

- 1. 2,843 Brandon Boykin (14/180 PR, 110/2663 KOR), 2008-11
- 2. 1,916 Scott Woerner (88/1,077 PR, 35/839 KOR), 1977-80
- 1,637 Gene Washington (71/1,637 PR, 0/0 KOR), 1973-76
 1,396 Damien Gary (114/1253 PR, 8/
- 143 KOR), 2000-03
- 5. 1,256 Asher Allen (10.146 PR, 47.1,110 KOR), 2006-08
- 6. 1,212 Chuck Carswell (88/1,014 PR, 8/198 KOR), 1988, 90-91

RETURN TOUCHDOWNS - SEASON:

1. 3 by Jim Campagna, 1952 (2 PR, 1 KOR) 3 by Brandon Boykin, 2009 (3 KOR)

MOST 100- YARD KICK-OFF RETURNS

3 by Isaiah McKenzie, 2014 (2 PR, 1 KOR)

5 by Isalah Wekenzie, 2014 (2 l K, l KOK)

- *1. 3 Brandon Boykin vs. Kentucky, 2010; vs. S.C., 2009; vs. Tennessee, 2009
- * NCAA Record

CAREER



GEORGIA RECORD BOOK

Chambar Cham								DU	Al	L
Name	CHAN	IP BAII	FY. CE	1						
					tal Sa	cks TI	CF	RF	Int.	PRU
1998										
The color The										
Rushits Receiving Totals Four G/GS	1998	11/11	30	22 5	2 () 4/7	7 0	1	3	10
				43 14	1 7 (9/1	6 0	2	8	27
					TD I	C D	VJ		TD	LC
				_	,			_		
Vear PAT FG LG TP Vear PAT FG LG TP 2000 24x26 13x14 49 63 1981 37x38 19x26 52 94 52 94 52 94 53 94 53 37x38 19x26 52 94 52 94 53 37x38 19x26 52 94 52 94 53 34x36 17x21 59 85 5982 34x36 17x21 50 82 50 35 82 2002 32x32 23x28 60 93 23 23 23 23 23 23 23										
Vear PAT FG LG TP Vear PAT FG LG TP 2000 24x26 13x14 49 63 1981 37x38 19x26 52 94 52 94 52 94 53 94 53 37x38 19x26 52 94 52 94 53 37x38 19x26 52 94 52 94 53 34x36 17x21 59 85 5982 34x36 17x21 50 82 50 35 82 2002 32x32 23x28 60 93 23 23 23 23 23 23 23										_
2000 24x26 13x14 49 63 1981 37x38 19x26 52 94 2001 34x34 17x25 55 85 1982 34x36 17x21 59 85 2002 52x52 26x33 47 130 1983 28x28 18x23 53 82 2003 38x39 31x38 52 131 1984 23x23 23x28 60 92 Totals 148x151 87x110 55 409 Totals 122x125 77x98 60 353 MIKE BOBO, QB Year G/GS Att. Comp. Pct. Vards Int. TD LG 1994 4/0 27 17 630 325 0 1 50 (2) 1995 4/4 89 54 607 818 2 5 50 (2) 1996 11/10 344 175 509 2440 16 13 83 OM 1997 11/11 306 199 650 2751 8 19 72 NLU TOTAL 30/25 766 445 581 6334 26 38 83 OM TERRENCE EDWARDS, FLK Year G/GS Rec. Yards Per/Rec. Per/Gm TD Long 1999 11/11 53 772 14.6 70.2 9 53 USU 2000 11/19 53 704 13.3 64.0 4 67 VU 2001 11/12 39 613 15.7 55.7 6 56 AU 2002 13/11 59 1004 17.0 77.2 11 65 VU Totals 46/43 204 3093 15.2 67.2 30 67 VU A. J. GREEN, FLK Receiving Year G/GS Rec. Yards Per/Rec. Per/Gm. TD LG 2008 13/11 56 963 17.2 74.1 8 54 UF 2009 10/8 53 808 15.2 80.8 6 65 VU Rushing: 7 att., 105 yards, 0 TD, LG: 40 CU Punt Returns: 2 ret., 25 yards, 0 TD, LG: 40 CU Punt Returns: 2 ret., 25 yards, 0 TD, LG: 40 CU 2001 11/11 324 192 593 2789 9 17 68 UK 2002 14/14 379 218 575 2924 8 22 65 VU 2003 14/14 379 218 575 2924 8 22 65 VU 2004 12/12 299 175 585 2508 4 20 79 ARK Total 51/51 1440 849 590 11528 32 72 93 LSU1 TODD GURLEY, TB - RUshing Year G/GS Att. Yards Per/Att Per/Gm TD LG Color LG/S Att. Yards Per/Att Per/Gm TD LG Color LG/S Att. Yards Per/Att Per/Gm TD LG Color 14/12 222 1385 6.2 98.9 17 55 UB 2013 10/10 165 989 6.0 98.9			,		TOTO					
Description										
2002 52x52 26x33 47 130 1983 28x28 18x23 53 82 2003 38x39 31x38 52 131 1984 23x23 23x28 60 92 70tals 148x151 87x110 55 409 70tals 122x125 77x98 60 353					~ I **					
Name										
MIKE BOBO, QB					1.					
Vear G/GS	Totals	148x151	87x11	0 55	400					
Vear G/GS	MII/F	BOBO	OB							_
1994				Comp	Pot	Varde	Int	TD	1	ıc
1995										
11/10									50	
TOTAL 30/25 766 445 581 6334 26 38 83 OM									83 (
TERRENCE EDWARDS, FLK Year G/GS Rec. Yards Per/Rec. Per/Gm TD Long 1999 11/11 53 772 14.6 70.2 9 53 USU 2000 11/9 53 704 13.3 64.0 4 67 VU 2001 11/12 39 613 15.7 55.7 6 6 56 AU 2002 13/11 59 1004 17.0 77.2 11 65 VU Totals 46/43 204 3093 15.2 67.2 30 67 VU A. J. GREEN, FLK Receiving Year G/GS Rec. Yards Per/Rec. Per/Gm. TD LG 2009 10/8 53 808 15.2 80.8 6 65 VU 2010 9/8 57 848 14.9 94.2 9 50 CU Totals 22/27 166 2,619 15.8 81.8 23 65 VU Rushing: 7 att., 105 yards, 0 TD, LG; 40 CU Punt Returns: 2 ret., 25 yards, 12.5 avg., 0 TD, Long: 18 UCF DAVID GREENE, QB - Passing Year G/GS Att Comp. Pet. Yds INT TD LG 2001 11/11 324 192 .593 2789 9 17 68 UK 2002 14/14 379 218 575 2924 8 22 65 VU 2003 14/14 438 264 603 3307 11 13 93 LSU1 2004 12/12 299 175 .585 2508 4 20 79 ARK Total 51/51 1440 849 590 11528 32 72 93 LSU1 TODD GURLEY, TB - Rushing Year G/GS Att. Yards Per/Att Per/Gm TD LG 2012 14/12 222 1385 6.2 98.9 17 55 UB 2013 10/10 165 989 6.0 98.9 10 75 CU 2014 6/5 123 911 7.4 151.8 9 51 CU,UT Totals 30/27 510 3285 6.4 109.5 36 75 CU Receiving: 65 rec., 615 yards, 6 TD, Long: 73 UF KO Returns: 11 ret., 422 yards, 38.4 avg., 2 TD, Long: 100 UB/CU Passing: 1 att., 1 comp., 50 yards, 6 TD, Long: 73 UF KO Returns: 11 ret., 422 yards, 38.4 avg., 2 TD, Long: 100 UB/CU Passing: 1 att., 1 comp., 50 yards, 6 TD, Long: 50 VU CA. J. G/GS Att. Yards Per/Att Per/Gm TD LG 1987 11 126 890 7.1 80.9 4 50 KY 1988 10 128 719 5.6 71.9 6 50 KY 1988 10 128 719 5.6 71.9 6 50 KY 1988 10 128 719 5.6 71.9 6 50 KY 1988 10 128 1059 4.9 105.9 12 36 GT Totals 31 472 2668 5.7 86.1 22 56 UT	1997	11/11	306	199	.650	2751	8	19	72 N	LU
Year G/GS Rec. Yards Per/Rec. Per/Gm TD Long 1999 11/11 53 772 14.6 70.2 9 53 USU 2000 11/12 39 613 15.7 55.7 6 56 AU 2001 11/12 39 613 15.7 55.7 6 56 AU 2002 13/11 59 1004 17.0 77.2 11 65 VU Totals 46/43 204 3093 15.2 67.2 30 67 VU A. J. GREEN, FLK Receiving Year G/GS Rec. Yards Per/Rec. Per/Gm TD LG 2008 13/11 56 963 17.2 74.1 8 54 UF 2009 10/8 53 808 15.2 80.8 6 65 VU 2010 9/8 57 848 14.9 94.2 9 50 CU Total 32/27 166 2,619 15.8 81.8 23 65 VU Rushing: 7 att., 105 yards, 0 TD, LG: 40 CU Punt Returns: 2 ret., 25 yards, 12.5 avg., 0 TD, Long: 18 UCF DAVID GREENE, QB - Passing Year G/GS Att Comp. Pet. Yds INT TD LG 2001 11/11 324 192 593 2789 9 17 68 UK 2002 14/14 379 218 575 2924 8 22 65 VU 2003 14/14 438 264 603 3307 11 13 93 LSU1 2004 12/12 299 175 585 2508 4 20 79 ARK Total 51/51 1440 849 590 11528 32 72 93 LSU1 TODD GURLEY, TB - Rushing Year G/GS Att. Yards Per/Att Per/Gm TD LG 2012 14/12 222 1385 6.2 98.9 17 55 UB 2013 10/10 165 989 6.0 98.9 10 75 CU 2014 6/5 123 911 7.4 151.8 9 51 CU,UT Totals 30/27 510 3285 6.4 109.5 36 75 CU RODNEY HAMPTON, TB - Rushing Year G/GS Att. Yards Per/Att Per/Gm TD LG 1987 11 126 890 7.1 80.9 4 50 KU GARRISON HEARST, TB - Rushing Year G/GS Att. Yards Per/Att Per/Gm TD LG 204 205 34 472 2668 5.7 86.1 22 56 UT 205 34 472 2668 5.7 86.1 22 56 UT 206 34 472 2668 5.7 86.1 22 56 UT 30 34 472 2668 5.7 86.1 22 56 UT 30 47 47 47 47 47 47 47 4	TOTAL	30/25	766	445	.581	6334	26	38	83 C)M
Year G/GS Rec. Yards Per/Rec. Per/Gm TD Long 1999 11/11 53 772 14.6 70.2 9 53 USU 2000 11/12 39 613 15.7 55.7 6 56 AU 2001 11/12 39 613 15.7 55.7 6 56 AU 2002 13/11 59 1004 17.0 77.2 11 65 VU Totals 46/43 204 3093 15.2 67.2 30 67 VU A. J. GREEN, FLK Receiving Year G/GS Rec. Yards Per/Rec. Per/Gm TD LG 2008 13/11 56 963 17.2 74.1 8 54 UF 2009 10/8 53 808 15.2 80.8 6 65 VU 2010 9/8 57 848 14.9 94.2 9 50 CU Total 32/27 166 2,619 15.8 81.8 23 65 VU Rushing: 7 att., 105 yards, 0 TD, LG: 40 CU Punt Returns: 2 ret., 25 yards, 12.5 avg., 0 TD, Long: 18 UCF DAVID GREENE, QB - Passing Year G/GS Att Comp. Pet. Yds INT TD LG 2001 11/11 324 192 593 2789 9 17 68 UK 2002 14/14 379 218 575 2924 8 22 65 VU 2003 14/14 438 264 603 3307 11 13 93 LSU1 2004 12/12 299 175 585 2508 4 20 79 ARK Total 51/51 1440 849 590 11528 32 72 93 LSU1 TODD GURLEY, TB - Rushing Year G/GS Att. Yards Per/Att Per/Gm TD LG 2012 14/12 222 1385 6.2 98.9 17 55 UB 2013 10/10 165 989 6.0 98.9 10 75 CU 2014 6/5 123 911 7.4 151.8 9 51 CU,UT Totals 30/27 510 3285 6.4 109.5 36 75 CU RODNEY HAMPTON, TB - Rushing Year G/GS Att. Yards Per/Att Per/Gm TD LG 1987 11 126 890 7.1 80.9 4 50 KU GARRISON HEARST, TB - Rushing Year G/GS Att. Yards Per/Att Per/Gm TD LG 204 205 34 472 2668 5.7 86.1 22 56 UT 205 34 472 2668 5.7 86.1 22 56 UT 206 34 472 2668 5.7 86.1 22 56 UT 30 34 472 2668 5.7 86.1 22 56 UT 30 47 47 47 47 47 47 47 4	TEDD	ENCE		DS EI	ĸ					_
1999						. Per/G	m	TD	Lo	nσ
2000										
Totals										
Totals 46/43 204 3093 15.2 67.2 30 67 VU	2001	11/12	39	613	15.7	55.7		6	56 A	U
A. J. GREEN, FLK Receiving Year G/GS Rec. Yards Per/Rec. Per/Gm. TD LG 2008 13/11 56 963 17.2 74.1 8 54 UF 2009 10/8 53 808 15.2 80.8 6 65 VU 2010 9/8 57 848 14.9 94.2 9 50 CU Total 32/27 166 2,619 15.8 81.8 23 65 VU Rushing: 7 att., 105 yards, 0 TD, LG: 40 CU Punt Returns: 2 ret., 25 yards, 12.5 avg., 0 TD, Long: 18 UCF DAVID GREENE, QB - Passing Year G/GS Att Comp. Pet. Yds INT TD LG 2001 11/11 324 192 593 2789 9 17 68 UK 2002 14/14 379 218 575 2924 8 22 65 VU 2003 14/14 438 264 603 3307 11 13 39 LSU1 2004 12/12 299 175 585 2508 4 20 79 ARK Total 51/51 1440 849 .590 11528 32 72 93 LSU1 2004 12/12 229 175 585 2508 4 20 79 ARK Total 51/51 1440 849 .590 11528 32 72 93 LSU1 2012 14/12 222 1385 6.2 98.9 17 55 UB 2013 10/10 165 989 6.0 98.9 10 75 CU 2014 6/5 123 911 7.4 151.8 9 51 CU,UT Totals 30/27 510 3285 6.4 109.5 36 75 CU Receiving: 65 rec., 615 yards, 6 TD, Long: 73 UF KO Returns: 11 ret., 422 yards, 38.4 avg., 2 TD, Long: 100 UB/CU Passing: 1 att., 1 comp., 50 yards, 0 TD, Long: 50 VU RODNEY HAMPTON, TB - Rushing Year G/GS Att. Yards Per/Att Per/Gm TD LG 1987 11 126 890 7.1 80.9 4 50 KY 1988 10 128 719 5.6 71.9 6 56 UT 1989 10 218 1059 4.9 105.9 12 36 GT Totals 31 472 2668 5.7 86.1 22 56 UT GARRISON EARST, TB - Rushing Year G/GS Att. Yards Per/Att Per/Gm TD LG 24 Color 24 Color 25 C	2002	13/11	59	1004	17.0	77.2		11	65 V	'U
Receiving Year G/GS Rec. Yards Per/Rec. Per/Gm. TD LG 2008 13/11 56 963 17.2 74.1 8 54 UF 2009 10/8 53 808 15.2 80.8 6 65 VU 2010 9/8 57 848 14.9 94.2 9 50 CU Total 32/27 166 2,619 15.8 81.8 23 65 VU Rushing: 7 att., 105 yards, 0 TD, LG: 40 CU Punt Returns: 2 ret., 25 yards, 12.5 avg., 0 TD, Long: 18 UCF DAVID GREENE, QB - Passing Year G/GS Att Comp. Pct. Yds INT TD LG 2001 11/11 324 192 593 2789 9 17 68 UK 2002 14/14 379 218 .575 2924 8 22 65 VU 2004 12/12 299 175	Totals	46/43	204	3093	15.2	67.2		30	67 V	'U
Receiving Year G/GS Rec. Yards Per/Rec. Per/Gm. TD LG 2008 13/11 56 963 17.2 74.1 8 54 UF 2009 10/8 53 808 15.2 80.8 6 65 VU 2010 9/8 57 848 14.9 94.2 9 50 CU Total 32/27 166 2,619 15.8 81.8 23 65 VU Rushing: 7 att., 105 yards, 0 TD, LG: 40 CU Punt Returns: 2 ret., 25 yards, 12.5 avg., 0 TD, Long: 18 UCF DAVID GREENE, QB - Passing Year G/GS Att Comp. Pct. Yds INT TD LG 2001 11/11 324 192 593 2789 9 17 68 UK 2002 14/14 379 218 .575 2924 8 22 65 VU 2004 12/12 299 175	A I (2DEEN	EI K							•
Year G/GS Rec. Yards Per/Rec. Per/Gm. TD LG 2008 13/11 56 963 17.2 74.1 8 54 UF 2009 10/8 53 808 15.2 80.8 6 65 VU 2010 9/8 57 848 14.9 94.2 9 50 CU Total 32/27 166 2,619 15.8 81.8 23 65 VU Rushing: 7 att., 105 yards, 0 TD, LG: 40 CU Punt Returns: 2 ret., 25 yards, 12.5 avg., 0 TD, Long: 18 UCF DAVID GREENE, QB - Passing Year G/GS Att Comp. Pct. Yds INT TD LG 2001 11/11 324 192 .593 2789 9 17 68 UK 2002 14/14 438 264 .603 3307 11 13 93 LSU1 TODD GURLEY, TB - Rushing Year G/GS Att. Yards Per/Att <td></td> <td></td> <td>, FLK</td> <td></td> <td></td> <td></td> <td></td> <td></td> <td></td> <td></td>			, FLK							
2009		-	Rec.	Yards	Per/Rec	. Per/Gi	n. TD	$\mathbf{L}\mathbf{G}$		
Total 32/27 166 2,619 15.8 81.8 23 65 VU	2008	13/11	56	963	17.2	74.1	8	54 U	F	
Total 32/27 166 2,619 15.8 81.8 23 65 VU Rushing: 7 att., 105 yards, 0 TD, LG: 40 CU Punt Returns: 2 ret., 25 yards, 12.5 avg., 0 TD, Long: 18 UCF DAVID GREENE, QB - Passing Year G/GS Att Comp. Pct. Yds INT TD LG 2001 11/11 324 192 .593 2789 9 17 68 UK 2002 14/14 379 218 .575 2924 8 22 65 VU 2003 14/14 438 264 .603 3307 11 13 93 LSU1 2004 12/12 299 175 .585 2508 4 20 79 ARK Total 51/51 1440 849 .590 11528 32 72 93 LSU1 TODD GURLEY, TB - Rushing Year G/GS Att. Yards Per/Att Per/Gm TD LG	2009	10/8		808				65 V	U	
Rushing: 7 att., 105 yards, 0 TD, LG: 40 CU Punt Returns: 2 ret., 25 yards, 12.5 avg., 0 TD, Long: 18 UCF Year G/GS Att Comp. Pct. Yds INT TD LG 2001 11/11 324 192 .593 2789 9 17 68 UK 2002 14/14 379 218 .575 2924 8 22 65 VU 2003 14/14 438 264 .603 3307 11 13 93 LSU1 2004 12/12 299 175 .585 2508 4 20 79 ARK Total 51/51 1440 849 .590 11528 32 72 93 LSU1 TODD GURLEY, TB - Rushing Year G/GS Att. Yards Per/Att Per/Gm TD LG 2012 14/12 222 1385 6.2 98.9 17 55 UB 2013 10/10 165 989 6.0 98.9 10 75 CU 2014 6/5 123 911 7.4 151.8 9 51 CU,UT Totals 30/27 510 3285 6.4 109.5 36 75 CU Receiving: 65 rec., 615 yards, 6 TD, Long: 73 UF KO Returns: 11 ret., 422 yards, 38.4 avg., 2 TD, Long: 100 UB/CU Passing: 1 att., 1 comp., 50 yards, 0 TD, Long: 50 VU RODNEY HAMPTON, TB - RUshing Year G/GS Att. Yards Per/Att Per/Gm TD LG 1987 11 126 890 7.1 80.9 4 50 KY 1988 10 128 719 5.6 71.9 6 56 UT 1989 10 218 1059 4.9 105.9 12 36 GT Totals 31 472 2668 5.7 86.1 22 56 UT GARRISON HEARST, TB - RUshing Year G/GS Att. Yards Per/Att Per/Gm TD LG										
Punt Returns: 2 ret., 25 yards, 12.5 avg., 0 TD, Long: 18 UCF DAVID GREENE, QB - Passing Year G/GS Att Comp. Pct. Yds INT TD LG 2001 11/11 324 192 .593 2789 9 17 68 UK 2002 14/14 379 218 .575 2924 8 22 65 VU 2003 14/14 438 264 .603 3307 11 13 93 LSU1 2004 12/12 299 175 .585 2508 4 20 79 ARK Total 51/51 1440 849 .590 11528 32 72 93 LSU1 TODD GURLEY, TB - Rushing Year G/GS Att. Yards Per/Att Per/Gm TD LG 2012 14/12 222 1385 6.2 98.9 17 55 UB 2013 10/10 165 989 6.0							23	65 V	U	
DAVID GREENE, QB - Passing Year G/GS Att Comp. Pct. Yds INT TD LG 2001 11/11 324 192 .593 2789 9 17 68 UK 2002 14/14 379 218 .575 2924 8 22 65 VU 2003 14/14 438 264 .603 3307 11 13 93 LSU1 2004 12/12 299 175 .585 2508 4 20 79 ARK Total 51/51 1440 849 .590 11528 32 72 93 LSU1 TODD GURLEY, TB - Rushing Year G/GS Att. Yards Per/Att Per/Gm TD LG 2012 14/12 222 1385 6.2 98.9 17 55 UB 2013 10/10 165 989 6.0 98.9 10 75 CU 2014	Punt Re	g: / au., i eturns: 2	ret 25 v	ards, 12.5	э: 40 СО avg., 0 Т	D. Long:	18 UCF	,		
Year G/GS Att Comp. Pct. Yds INT TD LG 2001 11/11 324 192 .593 2789 9 17 68 UK 2002 14/14 379 218 .575 2924 8 22 65 VU 2003 14/14 438 264 .603 3307 11 13 93 LSU1 Total 51/51 1440 849 .590 11528 32 72 93 LSU1 TODD GURLEY, TB - Rushing Year G/GS Att. Yards Per/Att Per/Gm TD LG 2012 14/12 222 1385 6.2 98.9 10 75 CU 2014 6/5 123 911 7.4 151.8 9 51 CU,UT Totals 30/27 510 3285 6.4 109.5 36 75 CU Receiving: 65 rec., 615 yards, 6 TD, Long: 73 UF			, ,			-, 8 -				•
2001 11/11 324 192 .593 2789 9 17 68 UK 2002 14/14 379 218 .575 2924 8 22 65 VU 2003 14/14 438 264 .603 3307 11 13 93 LSU1 2004 12/12 299 175 .585 2508 4 20 79 ARK Total 51/51 1440 849 .590 11528 32 72 93 LSU1 TODD GURLEY, TB - Rushing Year G/GS Att. Yards Per/Att Per/Gm TD LG 2012 14/12 222 1385 6.2 98.9 17 55 UB 2013 10/10 165 989 6.0 98.9 10 75 CU 2014 6/5 123 911 7.4 151.8 9 51 CU,UT Totals 30/27 510 3285 6.4 109.5 36 75 CU Receiving: 65 rec., 615 yards, 6 TD, Long: 73 UF KO Returns: 11 ret., 422 yards, 38.4 avg., 2 TD, Long: 100 UB/CU Passing: 1 att., 1 comp., 50 yards, 0 TD, Long: 50 VU RODNEY HAMPTON, TB - Rushing Year G/GS Att. Yards Per/Att Per/Gm TD LG 1987 11 126 890 7.1 80.9 4 50 KY 1988 10 128 719 5.6 71.9 6 56 UT 1989 10 218 1059 4.9 105.9 12 36 GT Totals 31 472 2668 5.7 86.1 22 56 UT GARRISON HEARST, TB - Rushing Year G/GS Att. Yards Per/Att Per/Gm TD LG			,		•					
2002 14/14 379 218 .575 2924 8 22 655 VU 2003 14/14 438 264 .603 3307 11 13 93 LSU1 2004 12/12 299 175 585 2508 4 20 79 ARK Total 51/51 1440 849 .590 11528 32 72 93 LSU1 TODD GURLEY, TB - Rushing Year G/GS Att. Yards Per/Att Per/Gm TD LG 2012 14/12 222 1385 6.2 98.9 17 55 UB 2013 10/10 165 989 6.0 98.9 10 75 CU 2014 6/5 123 911 7.4 151.8 9 51 CU,UT Totals 30/27 510 3285 6.4 109.5 36 75 CU Receiving: 65 rec., 615 yards, 6 TD, Long: 73 UF KO Returns: 11 ret., 422 yards, 38.4 avg., 2 TD, Long: 100 UB/CU Passing: 1 att., 1 comp., 50 yards, 0 TD, Long: 50 VU RODNEY HAMPTON, TB - RUSHING Year G/GS Att. Yards Per/Att Per/Gm TD LG 1987 11 126 890 7.1 80.9 4 50 KY 1988 10 128 719 5.6 71.9 6 56 UT 1989 10 218 1059 4.9 105.9 12 36 GT Totals 31 472 2668 5.7 86.1 22 56 UT GARRISON HEARST, TB - RUSHING Year G/GS Att. Yards Per/Att Per/Gm TD LG										
2003 14/14 438 264 .603 3307 11 13 93 LSUI 2004 12/12 299 175 .585 2508 4 20 79 ARK Total 51/51 1440 849 .590 11528 32 72 93 LSUI TODD GURLEY, TB - Rushing Year G/GS Att. Yards Per/Att Per/Gm TD LG 2012 14/12 222 1385 6.2 98.9 17 55 UB 2013 10/10 165 989 6.0 98.9 10 75 CU 2014 6/5 123 911 7.4 151.8 9 51 CU,UT Totals 30/27 510 3285 6.4 109.5 36 75 CU Receiving: 65 rec., 615 yards, 6 TD, Long: 73 UF KO Returns: 11 ret., 422 yards, 38.4 avg., 2 TD, Long: 100 UB/CU Passing: 1 att., 1 comp., 50 yards, 0 TD, Long: 50 VU RODNEY HAMPTON, TB - RUSHING Year G/GS Att. Yards Per/Att Per/Gm TD LG 1987 11 126 890 7.1 80.9 4 50 KY 1988 10 128 719 5.6 71.9 6 56 UT 1989 10 218 1059 4.9 105.9 12 36 GT Totals 31 472 2668 5.7 86.1 22 56 UT GARRISON HEARST, TB - RUSHING Year G/GS Att. Yards Per/Att Per/Gm TD LG										
Todal 12/12 299 175 .585 2508 4 20 79 ARK										
Total 51/51 1440 849 .590 11528 32 72 93 LSU1 TODD GURLEY, TB - Rushing Year G/GS Att. Yards Per/Att Per/Gm TD LG 2012 14/12 222 1385 6.2 98.9 17 55 UB 2013 10/10 165 989 6.0 98.9 10 75 CU 2014 6/5 123 911 7.4 151.8 9 51 CU,UT Totals 30/27 510 3285 6.4 109.5 36 75 CU Receiving: 65 rec., 615 yards, 6 TD, Long: 73 UF KO Returns: 11 ret., 422 yards, 38.4 avg., 2 TD, Long: 100 UB/CU Passing: 1 att., 1 comp., 50 yards, 0 TD, Long: 50 VU RODNEY HAMPTON, TB - Rushing Year G/GS Att. Yards Per/Att Per/Gm TD LG 1987 11 126 890 7.1 80.9 4 50 KY 1988 10										
TODD GURLEY, TB - Rushing Year G/GS Att. Yards Per/Att Per/Gm TD LG 2012 14/12 222 1385 6.2 98.9 17 55 UB 2013 10/10 165 989 6.0 98.9 10 75 CU 2014 6/5 123 911 7.4 151.8 9 51 CU UT Totals 30/27 510 3285 6.4 109.5 36 75 CU Receiving: 65 rec., 615 yards, 6 TD, Long: 73 UF KO Returns: 11 ret., 422 yards, 38.4 avg., 2 TD, Long: 100 UB/CU Passing: 1 att., 1 comp., 50 yards, 0 TD, Long: 50 VU RODNEY HAMPTON, TB - Rushing Year G/GS Att. Yards Per/Att Per/Gm TD LG 1987 11 126 890 7.1 80.9 4 50 KY 1988 10 128 719 5.6 71.9 6 56 UT 1989										
Year G/GS Att. Yards Per/Att Per/Gm TD LG 2012 14/12 222 1385 6.2 98.9 17 55 UB 2013 10/10 165 989 6.0 98.9 10 75 CU 2014 6/5 123 911 7.4 151.8 9 51 CU,UT Totals 30/27 510 3285 6.4 109.5 36 75 CU Receiving: 65 rec., 615 yards, 6 TD, Long: 73 UF KO Returns: 11 ret., 422 yards, 38.4 avg., 2 TD, Long: 100 UB/CU Passing: 1 att., 1 comp., 50 yards, 0 TD, Long: 50 VU RODNEY HAMPTON, TB - Rushing Year G/GS Att. Yards Per/Att Per/Gm TD LG 1987 11 126 890 7.1 80.9 4 50 KY 1988 10 128 719 5.6 71.9 6 56 UT Totals 31 472 2668 5.7 86.1 22 56	_									_
2012 14/12 222 1385 6.2 98.9 17 55 UB 2013 10/10 165 989 6.0 98.9 10 75 CU 2014 6/5 123 911 7.4 151.8 9 51 CU,UT Totals 30/27 510 3285 6.4 109.5 36 75 CU Receiving: 65 rec., 615 yards, 6 TD, Long: 73 UF KO Returns: 11 ret., 422 yards, 38.4 avg., 2 TD, Long: 100 UB/CU Passing: 1 att., 1 comp., 50 yards, 0 TD, Long: 50 VU RODNEY HAMPTON, TB - Rushing Year G/GS Att. Yards Per/Att Per/Gm TD LG 1987 11 126 890 7.1 80.9 4 50 KY 1988 10 128 719 5.6 71.9 6 56 UT 1989 10 218 1059 4.9 105.9 12 36 GT Totals 31 472 2668 5.7 86.1 22 56 UT GARRISON HEARST, TB - Rushing Year G/GS Att. Yards Per/Att Per/Gm TD LG								mv-	_	
2013 10/10 165 989 6.0 98.9 10 75 CU 2014 6/5 123 911 7.4 151.8 9 51 CU,UT Totals 30/27 510 3285 6.4 109.5 36 75 CU Receiving: 65 rec., 615 yards, 6 TD, Long: 73 UF KO Returns: 11 ret., 422 yards, 38.4 avg., 2 TD, Long: 100 UB/CU Passing: 1 att., 1 comp., 50 yards, 0 TD, Long: 50 VU RODNEY HAMPTON, TB - Rushing Year G/GS Att. Yards Per/Att Per/Gm TD LG 1987 11 126 890 7.1 80.9 4 50 KY 1988 10 128 719 5.6 71.9 6 56 UT 1989 10 218 1059 4.9 105.9 12 36 GT Totals 31 472 2668 5.7 86.1 22 56 UT GARRISON HEARST, TB - Rushing Year G/GS Att. Yards Per/Att Per/Gm TD LG										
2014 6/5 123 911 7.4 151.8 9 51 CU,UT Totals 30/27 510 3285 6.4 109.5 36 75 CU Receiving: 65 rec., 615 yards, 6 TD, Long: 73 UF KO Returns: 11 ret., 422 yards, 38.4 avg., 2 TD, Long: 100 UB/CU Passing: 1 att., 1 comp., 50 yards, 0 TD, Long: 50 VU RODNEY HAMPTON, TB - Rushing Year G/GS Att. Yards Per/Att Per/Gm TD LG 1987 11 126 890 7.1 80.9 4 50 KY 1988 10 128 719 5.6 71.9 6 56 UT 1989 10 218 1059 4.9 105.9 12 36 GT Totals 31 472 2668 5.7 86.1 22 56 UT GARRISON HEARST, TB - Rushing Year G/GS Att. Yards Per/Att Per/Gm TD LG										
Totals 30/27 510 3285 6.4 109.5 36 75 CU Receiving: 65 rec., 615 yards, 6 TD, Long: 73 UF KO Returns: 11 ret., 422 yards, 38.4 avg., 2 TD, Long: 100 UB/CU Passing: 1 att., 1 comp., 50 yards, 0 TD, Long: 50 VU RODNEY HAMPTON, TB - Rushing Year G/GS Att. Yards Per/Att Per/Gm TD LG 1987 11 126 890 7.1 80.9 4 50 KY 1988 10 128 719 5.6 71.9 6 56 UT 1989 10 218 1059 4.9 105.9 12 36 GT Totals 31 472 2668 5.7 86.1 22 56 UT GARRISON HEARST, TB - Rushing Year G/GS Att. Yards Per/Att Per/Gm TD LG										
Receiving: 65 rec., 615 yards, 6 TD, Long: 73 UF KO Returns: 11 ret., 422 yards, 38.4 avg., 2 TD, Long: 100 UB/CU Passing: 1 att., 1 comp., 50 yards, 0 TD, Long: 50 VU RODNEY HAMPTON, TB - Rushing Year G/GS Att. Yards Per/Att Per/Gm TD LG 1987 11 126 890 7.1 80.9 4 50 KY 1988 10 128 719 5.6 71.9 6 56 UT 1989 10 218 1059 4.9 105.9 12 36 GT Totals 31 472 2668 5.7 86.1 22 56 UT GARRISON HEARST, TB - Rushing Year G/GS Att. Yards Per/Att Per/Gm TD LG										
KO Returns: 11 ret., 422 yards, 38.4 avg., 2 TD, Long: 100 UB/CU Passing: 1 att., 1 comp., 50 yards, 0 TD, Long: 50 VU RODNEY HAMPTON, TB - Rushing Year G/GS Att. Yards Per/Att Per/Gm TD LG 1987 11 126 890 7.1 80.9 4 50 KY 1988 10 128 719 5.6 71.9 6 56 UT 1989 10 218 1059 4.9 105.9 12 36 GT Totals 31 472 2668 5.7 86.1 22 56 UT GARRISON HEARST, TB - Rushing Year G/GS Att. Yards Per/Att Per/Gm TD LG									,,,,	
Passing: 1 att., 1 comp., 50 yards, 0 TD, Long: 50 VU RODNEY HAMPTON, TB - Rushing Year G/GS Att. Yards Per/Att Per/Gm TD LG 1987 11 126 890 7.1 80.9 4 50 KY 1988 10 128 719 5.6 71.9 6 56 UT 1989 10 218 1059 4.9 105.9 12 36 GT Totals 31 472 2668 5.7 86.1 22 56 UT GARRISON HEARST, TB - Rushing Year G/GS Att. Yards Per/Att Per/Gm TD LG		ng: 65 rec	015 var					~		
Year G/GS Att. Yards Per/Att Per/Gm TD LG 1987 11 126 890 7.1 80.9 4 50 KY 1988 10 128 719 5.6 71.9 6 56 UT 1989 10 218 1059 4.9 105.9 12 36 GT Totals 31 472 2668 5.7 86.1 22 56 UT GARRISON HEARST, TB - Rushing Year G/GS Att. Yards Per/Att Per/Gm TD LG						TD, Long:	100 U	B/CU		
Year G/GS Att. Yards Per/Att Per/Gm TD LG 1987 11 126 890 7.1 80.9 4 50 KY 1988 10 128 719 5.6 71.9 6 56 UT 1989 10 218 1059 4.9 105.9 12 36 GT Totals 31 472 2668 5.7 86.1 22 56 UT GARRISON HEARST, TB - Rushing Year G/GS Att. Yards Per/Att Per/Gm TD LG	1 assing	urns: 11	ret., 422	yards, 38.4	4 avg., 2		100 U	B/CU		
1987 11 126 890 7.1 80.9 4 50 KY 1988 10 128 719 5.6 71.9 6 56 UT 1989 10 218 1059 4.9 105.9 12 36 GT Totals 31 472 2668 5.7 86.1 22 56 UT GARRISON HEARST, TB - Rushing Year G/GS Att. Yards Per/Att Per/Gm TD LG	_	urns: 11 : : 1 att., 1	ret., 422 y comp., 5	yards, 38.4 0 yards, 0	4 avg., 2 TD, Lon	g: 50 VU	100 U	B/CU		_
1988 10 128 719 5.6 71.9 6 56 UT 1989 10 218 1059 4.9 105.9 12 36 GT Totals 31 472 2668 5.7 86.1 22 56 UT GARRISON HEARST, TB - Rushing Year G/GS Att. Yards Per/Att Per/Gm TD LG	RODN	urns: 11: : 1 att., 1	ret., 422 y comp., 5	yards, 38.4 0 yards, 0 I, TB - F	4 avg., 2 TD, Lon	g: 50 VU				- LG
1989 10 218 1059 4.9 105.9 12 36 GT Totals 31 472 2668 5.7 86.1 22 56 UT GARRISON HEARST, TB - Rushing Year G/GS Att. Yards Per/Att Per/Gm TD LG	RODN Year	Eurns: 11: : 1 att., 1 IEY HAI G/GS	met., 422 y comp., 5	yards, 38.4 0 yards, 0 I, TB - F Yards	4 avg., 2 TD, Lon Rushing Per/At	g: 50 VU	/Gm	TD		
Totals 31 472 2668 5.7 86.1 22 56 UT GARRISON HEARST, TB - Rushing Year G/GS Att. Yards Per/Att Per/Gm TD LG	RODN Year 1987	iurns: 11: : 1 att., 1: IEY HAI G/GS	met., 422 y comp., 50 MPTON Att. 126	yards, 38.0 0 yards, 0 1, TB - F Yards 890	4 avg., 2 7 TD, Lon Rushing Per/At	g: 50 VU G t Per,	/ Gm).9	TD 4	50 I	ΚY
Year G/GS Att. Yards Per/Att Per/Gm TD LG	RODN Year 1987 1988	Eurns: 11: : 1 att., 1 IEY HAI G/GS 11 10	MPTON Att. 126 128	yards, 38.4 0 yards, 0 1, TB - F Yards 890 719	4 avg., 2 7 TD, Lon Rushing Per/At 7.1 5.6	g: 50 VU f Per 80 7	/Gm).9 1.9	TD 4 6	50 I 56 I	KY UT
Year G/GS Att. Yards Per/Att Per/Gm TD LG	RODN Year 1987 1988 1989	EURNS: 11: : 1 att., 1 IEY HAI G/GS 11 10 10	MPTON Att. 126 128 218	yards, 38.4 0 yards, 0 1, TB - F Yards 890 719 1059	4 avg., 2 7 TD, Long Rushing Per/At 7.1 5.6 4.9	g: 50 VU G t Per. 80 7 10	/ Gm).9 1.9 5.9	TD 4 6 12	50 I 56 I 36 G	KY UT GT
	RODN Year 1987 1988 1989 Totals	EURIS: 11: 1 att., 1 EY HA G/GS 11 10 10 31	MPTON Att. 126 128 218 472	yards, 38.40 yards, 0 I, TB - F Yards 890 719 1059 2668	4 avg., 2 7 TD, Lon, Rushin, Per/At 7.1 5.6 4.9 5.7	g: 50 VU g t Per. 80 7 10 80	/ Gm).9 1.9 5.9	TD 4 6 12	50 I 56 I 36 G	KY UT GT
	RODN Year 1987 1988 1989 Totals	EURNS: 11: 1 att., 1 IEY HAI G/GS 11 10 10 31	MPTON Att. 126 128 218 472	yards, 38.4 0 yards, 0 1, TB - F Yards 890 719 1059 2668 T, TB - F	4 avg., 2 7 TD, Lon; Rushing Per/At 7.1 5.6 4.9 5.7	g: 50 VU g t Per. 80 7 10 80	/ Gm).9 1.9 5.9 6.1	TD 4 6 12 22	50 I 56 I 36 C 56 I	KY UT GT U T

AF	₹E	E	T =	T	1 2						
					assing						
Year			Att. Co				TD		ff.		LG
2010					1.1 3,04		24	154			66GT
2011					9.1 3,14		35	146			MSU
2012 2013					4.5 3,89 4.8 3,07		36 26	174 158			NEB 98NT
Total			1,478 9		2.3 13,10		121	158			8 NT
							121	130	.01	,	0111
_			CK, D		Ds, LG: 5	,,,,,				_	
Year	G/G				al Sack	s TL	Int.	CF	RF P	BU	QBP
2001	10/4	4 1	8 19	37	2/12	2 4/21	0	1	0	0	9
2002	14/1							2	1	7	35
2003	14/1							1	0	9	32
2004 Totals	12/1 50/4							3 7	2 3	2 18	41 117
_			/MOUI							_	
Year	G/G	S So	lo Asst	. Total	s Sacks		CF				. QBP
1997	9/0			2	0	0	0	0	1	0	4
1998	11/4			69	4/38	5/11	1	1	3	0	14
1999	11/1			74	4/22	10/31	0	0	0	1	7
2000 Totals	10/1			78 223	1.5/6.5			0	0 4	0	13
10tais	41/25	10	0 117	223	9.5/66.	5 25.5/6/	.5 1	1	4	1	14
					B - Pas		TDD.		C		
Year 2006	G /		Att. Co 256 1		ct. Yds 27 1,74		TD 7	53 A	.G		
2006					57 2,52		19	84			
2007					14 3,45		25	78 I			
Total					71 7,73		51	84			
					s, LG: 39				-		
HINE	S W	ARD.	QB/W	/R	<u> </u>						•
	F	Rushin	g	Receivi	ng	Pass				Retu	rns
	A 44	/X7.J.									
Year		/Yds./		ec./Yds.		t./Comp./I		s./TD			ls./TD
1994	7	7-423-	3	19-101	-1	0-0-0	-0-0			18-35	53-0
1994 1995	7 7	7-423- 0-247-	3 2	19-101- 18-249-	-1 -0	0-0-0 112-68-3	-0-0 3-872-2			18-35 0-0	53-0 -0
1994 1995 1996	7 7 2	7-423- 0-247- 6/170-	3 2 0	19-101- 18-249- 52-900-	-1 -0 -5	0-0-0 112-68-3 3-1-0-	-0-0 3-872-2 19-1			18-35 0-0 18-28	53-0 -0 31-0
1994 1995	7 7 2 3	7-423- 0-247-	3 2 0 0	19-101- 18-249-	-1 -0 -5 -6	0-0-0 112-68-3	-0-0 3-872-2 19-1 27-0			18-35 0-0	53-0 -0 81-0 08-0
1994 1995 1996 1997 Total	7 7 2 3 s 20	7-423- 0-247- 6/170- 0-223- 3-106 3	3 2 0 0 8-5	19-101- 18-249- 52-900- 55-715- 44-1965	-1 -0 -5 -6 3-12	0-0-0 112-68-3 3-1-0- 5-2-0-	-0-0 3-872-2 19-1 27-0 3-918-3			18-35 0-0- 18-28 12-20 48-8 4	53-0 -0 81-0 98-0 12-0
1994 1995 1996 1997 Total * Tota	7 7 2 3 s 20 al All F	7-423- 0-247- 6/170- 0-223- 3-1063 Purpos	3 2 0 0 8-5	19-101- 18-249- 52-900- 55-715- 44-1965 — 4,78	-1 -0 -5 -6 3-12 8 (1,063 r	0-0-0 112-68-3 3-1-0- 5-2-0- 120-71-3	-0-0 3-872-2 19-1 27-0 3-918-3			18-35 0-0- 18-28 12-20 48-8 4	53-0 -0 81-0 98-0 12-0
1994 1995 1996 1997 Total *Tota ERIC Year	7 7 2 3 s 20 al All F	7-423- 0-247- 6/170- 0-223- 3-1063 Purpos ER, C	3 2 0 0 3-5 1 e Yards QB - Pa	19-101- 18-249- 52-900- 55-715- 44-1965 — 4,78 assing Comp	-1 -0 -5 -6 -12 8 (1,063 r	0-0-0 112-68-3 3-1-0- 5-2-0- 120-71-3 rush, 1,965	-0-0 3-872-2 19-1 27-0 3-918-3 rec., 9 1	18 pa	ss., 84	18-35 0-0- 18-28 12-20 48-8 4	53-0 -0 31-0)8-0 12-0 .)
1994 1995 1996 1997 Total * Tota ERIC Year 1991	7 7 2 3 3 5 20 6 ZEII G.	7-423- 0-247- 6/170- 0-223- 3-1063 Purpos ER, C // GS	3 2 0 0 0 3-5 1 e Yards QB - Pa	19-101- 18-249- 52-900- 55-715- 44-1965 — 4,78 assing Comp 159	-1 -0 -5 -6 -6 -12 8 (1,063 r 	0-0-0 112-68-3 3-1-0- 5-2-0- 120-71-3 rush, 1,965 Yards 1984	-0-0 3-872-2 19-1 27-0 3-918-3 rec., 91	18 pa	TD 7	18-35 0-0- 18-28 12-20 48-8 4	53-0 -0 -0 -0 -0 -0 -0 -0 -0 -0 -0 -0 -0 -
1994 1995 1996 1997 Total * Tota ERIC Year 1991 1992	77 77 22 33 85 20 85 20 85 ZEII 61 11	7-423- 0-247- 6/170- 0-223- 3-1063 Purpos ER, 0 / GS	3 2 0 0 8-5 1 ee Yards QB - Pa Att. 286 258	19-101- 18-249- 52-900- 55-715- 44-1965 — 4,78 Comp 159 151	-1 -0 -5 -6 -12 8 (1,063 r 	0-0-0 112-68-3 3-1-0- 5-2-0- 120-71-3 rush, 1,965 Yards 1984 2248	-0-0 3-872-2 19-1 27-0 3-918-3 rec., 91	18 pa t.	ss., 84.	18-35 0-0- 18-28 12-20 48-8 4	53-0 -0 -0 31-0 08-0 12-0 .)
1994 1995 1996 1997 Total * Tota ERIC Year 1991 1992 1993	7777223385 2061 All F	7-423- 0-247- 6/170- 0-223- 3-1063 Purpos ER, C / GS 1/6	3 2 0 0 0 8-5 1 ee Yards QB - Pa Att. 286 258 425	19-101- 18-249- 52-900- 55-715- 44-1965 — 4,78 Comp 159 151 269	-1 -0 -5 -6 -12 8 (1,063 r 	0-0-0 112-68-3 3-1-0-5-2-0- 120-71-3 rush, 1,965 Yards 1984 2248 3,525	-0-0 3-872-2 19-1 27-0 3-918-3 rec., 91 In 4	18 pa	TD 7 12 24	18-35 0-0- 18-28 12-20 48-8 4	53-0 -0 81-0 98-0 12-0 .)
1994 1995 1996 1997 Total * Tota CRIC Year 1991 1992 1993 1994	77722338s 2061 All F	7-423- 0-247- 6/170- 0-223- 3-1063 Purpos ER, 0 //GS 1/6 //11	3 2 0 0 0 3-5 1 e Yards 286 258 425 433	19-101- 18-249- 52-900- 55-715- 44-1965 — 4,78 Comp 159 151 269 259	-1 -0 -5 -6 -6 -7 -8 (1,063 r -5 -5 -5 -6 -5 -6 -6 -5 -6 -7 -7 -7 -7 -7 -7 -7 -7 -7 -7	0-0-0 112-68-3 3-1-0-5-2-0- 120-71-3 rush, 1,965 Yards 1984 2248 3,525 3,396	-0-0 3-872-2 19-1 27-0 3-918-3 rec., 91 In 4 12	18 pa	TD 7 12 24 24	18-35 0-0- 18-28 12-20 48-8 4	53-0 -0 31-0 98-0 12-0 .)
1994 1995 1996 1997 Total * Tota ERIC Year 1991 1992 1993 1994 Totals	7 7 7 2 3 3 20 hl All F G. 1 11 11 44	7-423- 0-247- 6/170- 0-223- 3-1063 Purpos ER, 0 // GS 1/6 1/11 1/11 1/139	3 2 0 0 0 3-5 1:e Yards QB - Pa Att. 286 258 425 433 1402	19-101- 18-249- 52-900- 55-715- 44-1965 — 4,78 Comp 159 151 269	-1 -0 -5 -6 -12 8 (1,063 r 	0-0-0 112-68-3 3-1-0-5-2-0- 120-71-3 rush, 1,965 Yards 1984 2248 3,525	-0-0 3-872-2 19-1 27-0 3-918-3 rec., 91 In 4	18 pa	TD 7 12 24	18-35 0-0- 18-28 12-20 48-8 4	53-0 -0 31-0 98-0 12-0 .)
1994 1995 1996 1997 Total *Tota CERIC Year 1991 1992 1993 1994 Totals TERIC	7 7 7 2 3 3 20 8 20 All FI 11 11 44 RY He	7-423- 0-247- 6/170- 0-223- 3-1063 Purpos ER, C /GS 1/6 1/11 1/11 1/39 OAG	3 2 0 0 0 3-5 1 se Yards QB - Pa Att. 286 258 425 433 1402 E, S	19-101- 18-249- 52-900- 55-715- 44-1965 — 4,78 assing Comp 159 151 269 259 838	-1 -0 -0 -5 -6 -6 -6 -6 -12 -8 (1,063 r -5 -5 -6 -5 -5 -5 -5 -5 -5 -5 -5 -5 -5 -5 -5 -5	0-0-0 112-68-3 3-1-0-5-2-0- 120-71-3 rush, 1,965 Yards 1984 2248 3,525 3,396 11,153	-0-0 3-872-2 19-1 27-0 3-918-3 rec., 91 In 4 12 7 14 33	18 pa t.	TD 7 12 24 24 67	18-35 0-0 0-0 118-28 112-20 48-84 2 ret.	53-0 -0 -0 -0 -0 -0 -0 -0 -1 -0 -1 -0 -1 -1 -1 -1 -1 -1 -1 -1 -1 -1 -1 -1 -1
1994 1995 1996 1997 Total *Total *Total 1991 1992 1993 1994 Totals — TERF Year	7 7 7 2 3 3 s 20 al All F G 1 1 1 1 1 4 4 RY He Solo	7-423- 0-247- 6/170- 0-223- 3-1063 Purpos ER, 0 /GS 1/6 //11 //11 //39 OAG Asst.	3 2 0 0 0 3-5 1 1 se Yards QB - Pa Att. 286 258 425 433 1402 E, S	19-101- 18-249- 52-900- 55-715- 44-1965- — 4,78 assing Comp 159 151 269 259 838	-1 -0 -5 -6 -6 -6 -6 -7 -12 -8 (1,063 r -5 -5 -6 -5 -5 -5 -6 -5 -5 -6 -5 -5 -6 -5 -5 -6 -5 -5 -6 -5 -5 -6 -5 -5 -5 -6 -5 -5 -5 -5 -5 -5 -5 -5 -5 -5 -5 -5 -5	0-0-0 112-68-3 3-1-0-5-2-0- 120-71-3 rush, 1,965 Yards 1984 2248 3,525 3,396 11,153	-0-0 3-872-2 19-1 27-0 3-918-3 rec., 91 In 4 12 7 14 33	18 pa t.	TD 7 12 24 24 67	18-35 0-0 0-0 118-28 112-20 48-84 2 ret.	53-0 -0 81-0 08-0 12-0 .) LG 62AU 64AU 80(2) 79AU 80 (2)
1994 1995 1996 1997 Total *Total *Total 1991 1992 1993 1994 Totals Year 1980	7 7 7 2 3 3 20 8 20 All FI 11 11 44 RY He	7-423- 0-247- 6/170- 0-223- 3-1063 Purpos ER, C /GS 1/6 1/11 1/11 1/39 OAG	3 2 0 0 0 3-5 1 se Yards QB - Pa Att. 286 258 425 433 1402 E, S	19-101- 18-249- 52-900- 55-715- 44-1965 — 4,78 assing Comp 159 151 269 259 838	-1 -0 -0 -5 -6 -6 -6 -7 -12 -8 (1,063 r -5 -5 -6 -5 -5 -5 -6 -5 -5 -5 -6 -5 -5 -5 -6 -5 -5 -5 -6 -5 -5 -5 -6 -5 -5 -5 -6 -5 -5 -5 -5 -6 -5 -5 -5 -6 -5 -5 -5 -6 -5 -5 -5 -6 -5 -5 -5 -6 -5 -5 -5 -6 -5 -5 -5 -6 -5 -5 -5 -6 -5 -5 -5 -6 -5 -5 -5 -6 -5 -5 -5 -5 -6 -5 -5 -5 -6 -5 -5 -5 -6 -5 -5 -5 -6 -5 -5 -6 -5 -5 -6 -5 -5 -6 -5 -5 -6 -5 -5 -6 -5 -5 -6 -5 -5 -6 -5 -5 -6 -5 -5 -6 -5 -5 -6 -5 -5 -6 -5 -5 -6 -5 -5 -6 -5 -5 -6 -5 -5 -6 -5 -5 -6 -5 -5 -5 -6 -5 -5 -5 -6 -5 -5 -5 -6 -5 -5 -5 -6 -5 -5 -5 -6 -5 -5 -5 -5 -6 -5 -5 -5 -5 -6 -5 -5 -5 -5 -6 -5 -5 -5 -5 -5 -5 -5 -5 -5 -5 -5 -5 -5	0-0-0 112-68-3 3-1-0-5-2-0- 120-71-3 rush, 1,965 Yards 1984 2248 3,525 3,396 11,153	-0-0 3-872-2 19-1 27-0 3-918-3 rec., 91 In 4 12 7 14 32	18 pa tt. 22 44 77	TD 7 12 24 24 67 RT:	18-35 0-0 118-28 112-20 48-84 2 ret.	53-0 -0 81-0 08-0 12-0 .) LG 62AU 64AU 80(2) 79AU 80 (2)
1994 1995 1996 1997 Total *Total *Total 1991 1992 1993 1994 Totals — TERF Year	7 7 7 2 3 3 S 20 All FI F ZEII G. 1 1 1 1 1 4 4 4 4 4 4 8 Y He Solo 0	7-423- 0-247- 6/170- 0-223- 3-1063 Purpos ER, 6 //GS 1/6 //11 //11 //11 //39 OAG Asst.	3 2 0 0 0 3-5 1 e Yards QB - Pa Att. 286 258 425 433 1402 E, S Total	19-101- 18-249- 52-900- 55-715- 44-1965- — 4,78 assing Comp 159 151 269 259 838	-1 -0 -5 -6 -6 -6 -6 -7 -12 -8 (1,063 r -5 -5 -6 -5 -5 -5 -6 -5 -5 -6 -5 -5 -6 -5 -5 -6 -5 -5 -6 -5 -5 -6 -5 -5 -5 -6 -5 -5 -5 -5 -5 -5 -5 -5 -5 -5 -5 -5 -5	0-0-0 112-68-3 3-1-0- 5-2-0- 120-71-3 rush, 1,965 Yards 1984 2248 3,525 3,396 11,153	-0-0 3-872-2 19-1 27-0 3-918-3 rec., 91 In 4 12 7 14 32 ST S	18 pa tt. 2 4 7 A H not in	TD 7 12 24 24 67 RT!	18-35-0-0 0-0-0-18-28-112-20-48-84-22 ret.	53-0 -0 31-0)8-0 12-0 .) .) LG 62AU 64AU 80(2) 79AU 80 (2)
1994 1995 1996 1997 Total *Totz Year 1991 1992 1993 1994 Totals 	7 7 7 2 3 3 20 6 All F 20 1 1 1 1 1 1 1 1 1 1 4 4 4 4 4 4 4 4 4	7-423- 0-247- 6/170- 0-223- 3-1063 Purpos ER, G/GS 1/6 1/11 1/11 1/39 OAG Asst. 1 22	3 2 0 0 0 3-5 1 se Yards QB - Pa Att. 286 258 425 433 1402 E, S Total 101 67	19-101- 18-249- 52-900- 52-900- 52-900- 544-1965- 	-1 -0 -0 -5 -6 -6 -6 -6 -6 -12 -8 (1,063 r - 556 -585 -633 -598 -598 -598 -6 -6 -6 -6 -6 -6 -6 -6 -6 -6 -6 -6 -6	0-0-0 112-68-3 3-1-0-5-2-0- 120-71-3 rush, 1,965 Yards 1984 2248 3,525 3,396 11,153 MO: GEO	-0-0 3-872-2 19-1 27-0 3-918-3 rec., 91 In 4 12 7 14 32	18 pa tt. 2 4 7 STA H not in e (QB	TD 7 12 24 24 67 RT!	18-35-31-30-00-01-18-28-31-2-20-01-18-28-28-28-28-28-28-28-28-28-28-28-28-28	53-0 -0 81-0 81-0 18-0 12-0 -) - - - - - - - - - - - - - - - - -
1994 1995 1996 1997 Total *Total *Total 1992 1993 1994 Totals 	7 7 7 2 3 3 20 20 3 1 All F G G 1 11 11 11 44 44 45 80 10 0 32 60 45	7-423- 0-247- 6/170- 0-223- 0-223- 1063 Purpos ER, G (GS 1/6 1//11 1//11 1//39 OAG Asst. 1 22 41	3 2 0 0 0 3-5 1 se Yards QB - Pa Att. 286 425 433 1402 E, S Total 1 54 101	19-101- 18-249- 52-900- 55-715- 44-1965- — 4,78 assing Comp 159 151 269 259 838 Sack 0 2 3	-1 -0 -0 -5 -6 -6 -6 -6 -6 -72 -8 (1,063 r -7 -5 -6 -585 -633 -598 -598 -598 -7 -0 -12	0-0-0 112-68-3 3-1-0-5-2-0- 120-71-3 rush, 1,965 Yards 1984 2248 3,525 3,396 11,153 MO: GEOI K 1. Davi Aard 3. Clim	-0-0 3-872-2 19-1 27-0 3-918-3 rec., 91 In 4 12 7 14 33 ST S RGII ickers ickers d Green n Murra 18 Boling	18 pa tt. 44 77 18 TA Hnot in e (QB y) (QB (OL '0	TD 7 12 24 467 RT5: IST mclude '01-'04 '10-'17-'10).	18-35 0-0 0-0 18-28 112-20 48-84 22 ret.	53-0 -0 -0 11-0 108-0 122-0 -) - - - - - - - - - - - - - - - - -
1994 1995 1996 1997 Total *Total *Total 1991 1992 1993 1994 Totals — TERI Year 1980 1981 1982 1983 Totals	7 7 7 7 2 2 3 3 3 20 6 1 1 1 1 1 1 1 1 1 1 1 1 1 1 1 1 1 1	7-423- 0-247- 6/170- 0-223- 3-1063 Purpos ER, C (/GS 1/6 1/11 1/111 1/39 OAG Asst. 1 22 41 22 86	3 2 0 0 0 3-5 1 se Yards QB - Po Att. 286 258 425 433 1402 E, S Total 1067 223	19-101- 18-249- 52-900- 55-715- 44-1965- — 4,78 assing Comp 159 151 269 259 838 Sack 0 2 3 5 10	-1 -0 -0 -5 -6 -6 -6 -6 -7 -12 -8 (1,063 r -7 -5 -6 -5 -5 -6 -5 -5 -6 -5 -5 -6 -5 -5 -6 -6 -5 -6 -6 -5 -6 -6 -6 -6 -6 -6	0-0-0 112-68-3 3-1-0-5-2-0- 120-71-3 rush, 1,965 Yards 1984 2248 3,525 3,396 11,153 MO: GEO K 1. Davi Aarc 3. Clin Corc	-0-0 i-872-2 19-1 27-0 5-918-3 rec., 91 In 12 7 14 3° ST S RGII ickers d Greenen in Murra is Boling y Glenn	18 pa tt. 22 44 77 5 TA H mot in ee (QB ey (QB yy (QB (OL '0') (OL '0') (OL '0')	TD 7 12 24 67 RT! IIST nclude 10.11(7.110). 98-11)	18-35 0-0 0-0 18-28 112-20 48-84 2 ret.	533-0 -0 81-0 88-0 122-0 62AU 80(2) 79AU 80 (2)
1994 1995 1996 1997 Total *Tota' Year 1991 1992 1993 1994 Totals — TERI Year 1980 1981 1982 1983 Totals —	7 7 7 7 2 2 3 8 20 1 All F 1 1 1 1 1 1 1 1 1 1 1 1 1 1 1 1 1 1	7-423- 0-247- 6/170- 0-223- 3-1063 Purpos ER, C //GS 1/6 //11 //11 //39 OAG Asst. 1 22 24 22 86	3 2 0 0 0 3-5 1 se Yards QB - Pa Att. 286 258 425 433 1402 E, S Total 1 54 101 67 223	19-101- 18-249- 52-900- 55-715- 44-1965- - 4,78 assing Comp 159 259 838 Sack 0 2 3 5 10 CB	-1 -0 -0 -5 -6 -6 -6 -6 -7 -12 -8 (1,063 r -7 -5 -6 -5 -5 -6 -5 -5 -6 -5 -5 -6 -5 -5 -6 -6 -5 -6 -6 -5 -6 -6 -6 -6 -6 -6	0-0-0 112-68-3 3-1-0-5-2-0- 120-71-3 rush, 1,965 Yards 1984 2248 3,525 3,396 11,153 MO: GEO K 1. Davi Aarc 3. Clim Corc 5. Ben	-0-0 3-872-2 19-1 27-0 3-918-3 rec., 91 In 4 12 7 14 3' 5T S RGI/ ickers d Green n Murra : Boling y Glenn Jones (C	118 pa tt. 22 44 77 5 TAA H not in e (QB (OL '0 (OL '0' '0' '0' '0' '0' '0' '0' '0' '0' '0	TD 7 12 24 24 67	18-35 0-0 118-28 112-20 48-84 22 ret.	53-0 -0 511-0 58-0 122-0 62AU 64AU 80(2) 79AU 80 (2) N LG 62AU 80 (2)
1994 1995 1996 1997 Total *Total *Total 1992 1993 1994 Totals 	7 7 7 2 2 3 8 20 4 1 All F G. 2EII G. 11 11 11 44 44 45 137 137 137 137 137 137 137 137 137 137	7-423- 0-247- 6/1700- 0-223- 3-1063 3-1063 Purpos ER, C (/GS 1//11 1//11 1//39 OAG Asst. 1 22 41 22 86	3 2 0 0 0 3-5 1 se Yards QB - Pa Att. 286 425 433 1402 E, S Total 1 54 101 67 223	19-101- 18-249- 52-900- 52-900- 52-900- 44-1965	-1 -0 -0 -5 -6 -6 -6 -6 -12 -8 (1,063 r -5 -5 -6 -5 -5 -5 -5 -5 -5 -5 -5 -5 -5 -5 -5 -5	0-0-0 112-68-3 3-1-0-5-2-0- 120-71-3 rush, 1,965 Yards 1984 2248 3,525 3,396 11,153 MO: GEO K 1. Davi Aarc 3. Clin Corc 5. Ben 6. Dani	-0-0 3-872-2 19-1 27-0 3-918-3 rec., 91 In 4 12 7 14 32 ST S RGI/ ickers d Greenen Murra: Boling y Glenn Jones (Cel Inman	18 pa tt. 22 44 77 5 TAA H not in e (QB y) (QB (OL '0) (OL '0)	TD 7 12 24 67 67 18 T19	18-35 0-0 118-28 112-20 48-84 2 ret.	53-0 -0 51-0 18-0 18-0 18-0 122-0 -) LG 62AU 64AU 80(2) 79AU 80 (2) N RY
1994 1995 1996 1997 Total *Totz ERIC Year 1991 1992 1993 1994 Totals — TERI Year 1980 1981 1982 1983 Totals — SCO Year 1977	7 7 7 2 2 3 8 20 4 1 All F G. 2EII G. 1 11 11 44 4 4 5 6 6 6 6 6 6 6 6 6 6 6 6 6 6 6	7-423- 0-247- 6/1700- 0-233- 10 63 'urpos ER, (GS 1/6 1/11 1/11 1/39 OAGG Asst. 1 22 41 222 86 'OER Asst. 0	3 2 0 0 0 3-5 1 se Yards QB - Pa Att. 286 425 433 1402 E, S Total 101 67 223 RNER, Total 0	19-101- 18-249- 52-900- 52-900- 544-1965 4,78 assing Comp 159 259 838 Sack 0 2 3 5 10 CB Sacks 0	-1 -0 -0 -5 -6 -6 -6 -6 -6 -7 -12 -8 (1,063 r -7 -5 -6 -5 -5 -5 -5 -6 -5 -5 -5 -6 -5 -5 -6 -5 -5 -6 -5 -5 -6 -5 -5 -6 -5 -5 -5 -6 -5 -5 -6 -5 -5 -6 -5 -6 -5 -6 -5 -6 -5 -6 -5 -6 -6 -6 -6 -6 -6 -6 -6 -6 -6 -6 -6 -6	0-0-0 112-68-3 3-1-0-5-2-0- 120-71-3 rush, 1,965 Yards 1984 2248 3,525 3,396 11,153 MO: GEO K 1. David Aard 3. Clint Cord 5. Ben 6. Dani 7. Kevid	-0-0 3-872-2 19-1 27-0 3-918-3 rec., 91 In 4 12 7 14 3' 5T S RGI/ ickers d Green n Murra : Boling y Glenn Jones (C	18 pa tt. 2 4 7 mot iv (OL '0' '' '0' '' '' '' '' '' a (OL '' '' '' '' '' '' '' clove (((() '' '' '') '') '' '' '' '' '' '') '' ''	TD 7 12 24 67 RT9 IST nclude '01-'04 '10-'1.'7-'10) .88-'11) 1)	18-35 0-0 18-28 12-20 48-84 2 ret.	53-0 -0 -0 131-0 108-0 122-0 -2 -2 -2 -2 -2 -2 -2 -2 -2 -2 -2 -2 -2
1994 1995 1996 1997 Total *Total *Total 1992 1993 1994 Totals 	7 7 7 2 2 3 8 20 4 1 All F E ZEII G. 1 1 1 1 4 4 4 4 5 6 6 6 6 4 5 1 3 7 TT W Solo 0 3 7 3 7	7-423- 0-247- 6/1700- 0-223- 3-1063 *urpos ER, C GS 1/6 1/11 1/11 1/39 OAGG 4 1 22 41 22 86 VOER Asst. 0 29	3 2 0 0 0 3-5 1 se Yards QB - Pa Att. 286 425 433 1402 E, S Total 1 67 223 RNER, Total 0 66	19-101- 18-249- 52-900- 55-7165	-1 -0 -0 -5 -6 -6 -6 -6 -6 -72 -8 (1,063 r -72 -8 (1,063 r -72 -73 -73 -73 -73 -73 -73 -73 -73 -73 -73	0-0-0 112-68-3 3-1-0-5-2-0- 120-71-3 rush, 1,965 Yards 1984 2248 3,525 3,396 11,153 MO: GEO K 1. Davi Aarc 3. Clin Corc 5. Ben 6. Dani 7. Kevi 8. Jon 3	In 4 12 3 15 S RGIV ickers Boling y Glenn Dienes (Cell Imman n Breed)	118 pa tt. 22 44 7 TAA H not iii (OL '0' '08-11-11 (OL '0') mb (OO mb (O)	TD 7 12 24 24 67 RT: IST 03-06) 10-99 1. '99-1.	18-35 0-0 18-28 112-20 48-84 2 ret.	533-0 -0 -0 81-0 88-0 122-0 62AU 80(2) 79AU 80 (2) 80 (2) 8
1994 1995 1996 1997 Total *Totz ERIC Year 1991 1992 1993 1994 Totals — TERI Year 1980 1981 1982 1983 Totals — SCO Year 1977 1978 1979	7 7 7 2 2 3 8 20 0 1 All F	7-423- 0-247- 6/170- 0-223- 3-1063 Purpos ER, C (GS 1/6 1/11 1/11 1/11 1/39 OAG Asst. 1 22 41 22 86 VOER Asst. 0 9 9 6	3 2 0 0 0 3-5 1 se Yards QB - Pa Att. 286 258 425 433 1402 E, S Total 1 67 223 RNER, Total 0 66 34	19-101- 18-249- 52-900- 55-715- 44-1965- — 4,78 assing Comp 159 151 269 259 838 Sack 0 2 3 5 10 CB Sacks 0 0 0	-1 -0 -0 -5 -6 -6 -6 -6 -6 -7 -12 -8 (1,063 r -7 -7 -6 -5 -5 -6 -5 -5 -6 -5 -5 -6 -5 -5 -6 -6 -5 -6 -6 -5 -6 -6 -6 -6 -6	0-0-0 112-68-3 3-1-0-5-2-0- 120-71-3 rush, 1,965 Yards 1984 2248 3,525 3,396 11,153 MO: GEOI K 1. Davi Aarc 3. Clim Corc 5. Ben 6. Dani 7. Kevi 8. Jon 3 Lind	In 12 ST ST ST ST ST SI	18 pa t. 2 4 7 10 10 10 10 10 10 10 10 10	TD 7 12 24 67	18-35 0-0 18-28 112-20 48-84 2 ret.	53-0 -0 511-0 58-0 122-0 62AU 64AU 80(2) 79AU 80 (2) 80 (2) 80 (2) 80 (2)
1994 1995 1996 1997 Total *Totz ERIC Year 1991 1992 1993 1994 Totals — TERI Year 1980 1981 1982 1983 Totals — SCO' Year 1977 1978 1979 1980	7 7 7 2 2 3 8 20 0 1 1 1 1 1 1 1 1 1 1 1 1 1 1 1 1 1	7-423- 0-247- 6/170- 0-223- 3-1063 Purpos ER, C //GS 1/6 1/11 1//11 1//11 22 86 VOER Asst. 0 29 6 15	3 2 0 0 0 3-5 1 se Yards QB - Pa Att. 286 258 425 433 1402 E, S Total 10 67 223 ENER, Total 0 66 34 47	19-101- 18-249- 52-900- 55-715- 44-1965 4,78 assing Comp 159 151 269 259 838 Sack 0 2 3 5 10 CB Sacks 0 0 0 0	-1 -0 -0 -5 -6 -6 -6 -6 -6 -6 -7 -2 -8 (1,063 r -7 -7 -5 -6 -5 -5 -6 -5 -5 -6 -5 -5 -6 -5 -5 -6 -5 -5 -6 -5 -5 -6 -5 -5 -6 -5 -5 -6 -5 -5 -6 -5 -5 -6 -5 -5 -6 -5 -5 -6 -5 -5 -6 -6 -6 -6 -6 -6 -6 -6 -6 -6 -6 -6 -6	0-0-0 112-68-3 3-1-0-5-2-0- 120-71-3 rush, 1,965 Yards 1984 2248 3,525 3,396 11,153 MO: GEOI K 1. Davi Aarc 3. Clim Corc 5. Ben 6. Dani 7. Kevi 8. Jon 3 Lind	In 4 12 27 ST	18 pa t. 2 4 7 TAA H mot in (OL '('C'') '('S''') '('C'''') '('C''''') '('C'''''') '('C''''''''''	TD 7 12 24 24 67 RT: IST nclude '01-'04 '10-'11 '10-'12 '10-'12 '10-'17 '10-'	18-35 0-0 18-28 112-20 48-84 2 ret.	53-0 -0 511-0 58-0 122-0 62AU 64AU 80(2) 79AU 80 (2) 80 (2) 80 (2) 80 (2)
1994 1995 1996 1997 Total *Total *Total 1992 1993 1994 Totals	7 7 7 2 2 3 5 20 4 1 All F 5 2 ZEII G. 1 11 11 4 4 4 4 5 5 1 3 7 TT W Solo 0 3 3 7 2 8 3 2 9 7	7-423- 0-247- 6/1700- 0-223- 3-1063 Purpos ER, C (GS 1/16 1/11 1/11 1/39 OAG Asst. 1 22 41 22 86 (OER Asst. 0 29 6 15 50	3 2 0 0 0 3-5 1 se Yards QB - Pa Att. 286 258 425 433 1402 E, S Total 1 67 223 RNER, Total 0 66 34	19-101- 18-249- 52-900- 55-715- 44-1965- — 4,78 assing Comp 159 151 269 259 838 Sack 0 2 3 5 10 CB Sacks 0 0 0	-1 -0 -0 -5 -6 -6 -6 -6 -6 -7 -2 -8 (1,063 r -7 -7 -5 -6 -5 -8 -5 -6 -5 -5 -6 -5 -8 -5 -6 -5 -8 -5 -6 -6 -5 -6 -6 -5 -6 -6 -6 -6 -6 -6 -6 -6 -6 -6 -6 -6 -6	0-0-0 112-68-3 3-1-0-5-2-0- 120-71-3 rush, 1,965 Yards 1984 2248 3,525 3,396 11,153 MO: GEO K 1. Davi Aarc 3. Clim Corc 5. Ben 6. Dani 7. Kevi 8. Jon 3 Lind Larr	In 12 ST	18 pa t. 2 4 7 10 10 10 10 10 10 10 10 10	TD 7 12 24 67	18-3530 0-0 0-0 0-0 18-220 48-84 48-84 2 ret.	53-0 -0 511-0 58-0 62AU 64AU 80(2) 79AU 80 (2) N 147 -46 -46
1994 1995 1996 1997 Total *Totz Year 1991 1992 1993 1994 Totals	7 7 7 2 2 3 8 20 4 1 1 1 1 1 1 4 4 4 4 4 4 4 4 4 4 4 4	7-423- 0-247- 6/1700- 0-223- 3-1063 hurpos ER, C GS 1//11 1//11 1//11 22 86 VOER Asst. 0 29 6 15 50	3 2 0 0 0 0 3-5 1 se Yards QB - Pa Att. 286 425 433 1402 E, S Total 1 54 101 67 223 ENER, Total 0 666 34 47 147	19-101- 18-249- 52-900- 52-900- 544-1965	-1 -0 -0 -5 -6 -6 -6 -6 -6 -6 -6 -7 -2 -8 (1,063 r -7 -7 -7 -7 -7 -7 -7 -7 -7 -7 -7 -7 -7	0-0-0 112-68-3 3-1-0-5-2-0- 120-71-3 rush, 1,965 Yards 1984 2248 3,525 3,396 11,153 MO: GEO K 1. Davi Aarc 3. Clim Corc 5. Ben Corc 5. Ben 6. Dani 7. Kevi 8. Jon 9 Lind Larr 1. Blain 2. Davi 2. Davi 3. Cloud 4. Corc 4. Corc 5. Ben 6. Dani 7. Kevi 8. Jon 9 Lind Larr 1. Blain 2. Davi 3. Davi 4. Corc 4. Corc 5. Ben 6. Dani 7. Kevi 8. Jon 9 Lind 1. Blain 2. Davi 4. Corc 4. Corc 4. Corc 5. Ben 6. Dani 7. Kevi 8. Jon 9 Lind 1. Blain 2. Davi 4. Corc 4. Corc 4. Corc 5. Ben 6. Dani 7. Kevi 8. Jon 9 Lind 6. Dani 7. Kevi 8. Jon 9 Lind 6. Davi 9. Corc	In 4 12 3.5 ST S S RGIV Sickers d Greenen Murra Boling y Glenn Dones (Cel Inman n Breed) Stincheo say Scot y Brown Kicker Walsh (d Greener Man n Breed)	18 pa tt. 44 7 18 pa tt. 6 19 pa 10	TD 7 12 24 67 RT9 IST 10:-11 7-10 10:-12 7-10 10:-12 10:-	18-35-36	53-0 -0 -0 131-0 108-0 108-0 122-0 -1 -1 -1 -1 -1 -1 -1 -1 -1 -1 -1 -1 -1
1994 1995 1996 1997 Totals *Totz ERIC Year 1991 1992 1993 1994 Totals	7 7 7 2 2 3 5 20 4 All F 5 2 ZEII G. 1 1 1 1 1 4 4 4 4 5 6 0 3 2 6 0 4 5 1 3 7 TT W Solo 0 3 7 2 8 3 2 9 7 2 8 4 4 4 5 No.	7-423- 0-247- 6/170- 0-223- 3-1063 vurpos ER, C (GS 1/6 1/11 1/11 1/11 1/239 OAGG Asst. 1 22 41 222 86 VOER Asst. 0 29 6 15 50 Yds.	3 2 0 0 0 3-5 1 se Yards QB - Pa Att. 286 425 433 1402 E, S Total 101 67 223 RNER, Total 0 66 34 47 147 Avg.	19-101- 18-249- 52-900- 52-900- 55-900- 44-1965	-1 -0 -0 -5 -6 -6 -6 -6 -6 -6 -6 -7 -2 -8 (1,063 r -7 -7 -7 -7 -7 -7 -7 -7 -7 -7 -7 -7 -7	0-0-0 112-68-3 3-1-0-5-2-0- 120-71-3 rush, 1,965 Yards 1984 2248 3,525 3,396 11,153 MO: GEO K 1. David Aarc 3. Climin Corc 5. Ben 6. Danid T. Kevid 8. Jon 3 Lind Larr 1. Blain 2. David Aarc Aarc Aarc Aarc Aarc Aarc Aarc Aarc	In 12 ST	18 pa t. 22 44 7 5 TA H mot in (OL '0' (TD 7 12 24 24 67	18-35-0-0 0-0 0-0-0-0-0-0-0-0-0-0-0-0-0-0-0-	53-0 -0 81-0 88-0 122-0 62AU 80(2) 79AU 80 (2) 80 (2)
1994 1995 1996 1997 Total *Totz Year 1991 1992 1993 1994 Totals	7 7 7 2 2 3 8 20 4 1 1 1 1 1 1 4 4 4 4 4 4 4 4 4 4 4 4	7-423- 0-247- 6/1700- 0-223- 3-1063 hurpos ER, C GS 1//11 1//11 1//11 22 86 VOER Asst. 0 29 6 15 50	3 2 0 0 0 0 3-5 1 se Yards QB - Pa Att. 286 425 433 1402 E, S Total 1 54 101 67 223 ENER, Total 0 666 34 47 147	19-101- 18-249- 52-900- 52-900- 544-1965	-1 -0 -0 -5 -6 -6 -6 -6 -6 -6 -6 -7 -2 -8 (1,063 r -7 -7 -7 -7 -7 -7 -7 -7 -7 -7 -7 -7 -7	0-0-0 112-68-3 3-1-0-5-2-0- 120-71-3 rush, 1,965 Yards 1984 2248 3,525 3,396 11,153 MO: GEOI K 1. Davi Aarc 3. Clim Corc 5. Ben 6. Dani 7. Kevi 8. Jon 3 Lind Larr 1. Blain 2. Davi Aarc 4. Clim 4. Clim	In 4 12 27 27 28 28 28 28 28 28 28 28 28 28 28 28 28	18 pa t. 2 4 7 10 10 10 10 10 10 10 10 10	TD 7 12 24 24 67 RT: IST 03-06) 8-11) 10-12 17-78-81 195-799 10-10-41 10-17 10-17 10-17 10-17 10-17 10-17 10-17 10-17 10-17	18-35-36	53-0 -0 531-0 531-0 531-0 542-0 62AU 62AU 80(2) 79AU 80(2) 79AU 80(2) 80(
1994 1995 1996 1997 Total *Total *Total 1992 1993 1994 Totals 1980 1981 1982 1983 Totals SCO Year 1977 1978 1979 1980 Totals Punt R Year	7 7 7 2 2 3 5 20 4 1 All F E ZEII G. 1 1 1 1 1 4 4 4 4 5 6 6 6 6 6 6 6 6 6 6 6 6 6 6 6	7-423- 0-247- 6/170- 0-223- 3-1063 vurpos ER, C GS 1/6 1/11 1/11 1/11 22 86 VOER Asst. 0 29 6 15 50 Yds. 112	3 2 0 0 0 3-5 1 se Yards QB - Pa Att. 286 258 425 433 1402 E, S Total 1 67 223 RNER, Total 0 66 34 47 147 Avg. 9.3	19-101- 18-249- 52-900- 55-715- 44-1965- — 4,78 assing Comp 159 151 269 259 838 Sack 0 2 3 5 10 CB Sacks 0 0 0 0 TD 0	-1 -0 -0 -5 -6 -6 -6 -6 -6 -6 -6 -7 -2 -8 (1,063 r -7 -5 -6 -6 -5 -5 -6 -5 -5 -6 -5 -5 -6 -5 -5 -6 -5 -5 -6 -5 -5 -6 -5 -5 -6 -5 -5 -6 -5 -5 -6 -5 -5 -6 -5 -5 -6 -5 -5 -6 -5 -5 -6 -5 -5 -6 -5 -6 -5 -6 -5 -6 -5 -6 -6 -6 -6 -6 -6 -6 -6 -6 -6 -6 -6 -6	0-0-0 112-68-3 3-1-0-5-2-0- 120-71-3 1984 2248 3,525 3,396 11,153 MO: GEO K 1. Davi Aarc 3. Clin Corc 5. Ben 6. Dani 7. Kevi 8. Jon 3. Lind Larr 1. Blain 2. Davi 4. Clin Corc Corc	In 4 12 27 28 28 28 28 28 28 28 28 28 28 28 28 28	18 pa t. 2 4 7 10 10 10 10 10 10 10 10 10	TD 7 12 24 24 67 RT1: IIST mcludde '10-'11 7-'10). 03-'06) DL '99-' 10-'12 7-'8-'81 95-'98) Muded '10-'12 '10-'12 '10-'12 '10-'12 '10-'12 '10-'12 '10-'12	18-35-0-0 18-28-112-20 112-20	53-0 -0 51-0 58-0 62AU 62AU 80(2) 79AU 80 (2) 80 (2) N 14 14 15 16 16 16 16 17 18 18 19 19 19 19 19 19 19 19 19 19
1994 1995 1996 1997 Total *Total *Total 1992 1993 1994 Totals - TERI 1980 1981 1982 1983 Totals - SCO Year 1977 1978 1979 1980 Totals Punt R Year 1977 1978	7 7 7 2 2 3 3 5 20 4 1 All F E ZEII G. 1 11 11 44 4 5 5 10 0 0 32 60 45 137 1 TT W Solo 0 3 7 28 32 97 2 teturns No. 12 23	7-423- 0-247- 6/170- 0-223- 3-1063 Purpos ER, C GS 1/6 1/11 1/11 1/11 22 86 7OER Asst. 0 9 6 15 50 Yds. 112 277	3 2 0 0 0 3-5 1 se Yards QB - Pa Att. 286 258 425 433 1402 E, S Total 101 67 223 RNER, Total 0 66 34 47 147 Avg. 9,3 12.0	19-101- 18-249- 52-900- 55-715- 44-1965- — 4,78 assing Comp 159 151 269 259 838 Sack 0 2 3 5 10 CB Sacks 0 0 0 0 1	-1 -0 -0 -5 -6 -6 -6 -6 -6 -6 -6 -7 -2 -8 (1,063 r -7 -7 -6 -6 -5 -12 -8 (1,063 r -7 -6 -6 -5 -6 -6 -5 -6 -6 -6 -6 -6 -6 -6 -6 -6 -6 -6 -6 -6	0-0-0 112-68-3 3-1-0-5-2-0- 120-71-3 Tush, 1,965 Yards 1984 2248 3,525 3,396 11,153 MO: GEO K 1. Davi Aarc 3. Clin Corc 5. Ben 6. Dani 7. Kevi 8. Jon 3 Lind Larr 1. Blain 2. Davi Aarc 4. Clin Corc 6. Billy	In 4 12 27-0 3-918-3 rec., 91 12 12 12 12 12 12 12 12 12 12 12 12 12	18 pa t. 14 7 15 TA H not in e (QB (OL '0 (OL '0 (TE ') FK '00 e (QB (OL 'C (OL	TD 7 12 24 67 RT9 IIST 103-106 11.004 10-11 77-10) 103-106 11.003-106 11.004 10-11 10-11 1008-11) 1008-109 1008-11 1008-11 1008-11 1008-11 1008-11 1008-11	18-35-36	53-0 -0 -0 131-0 108-0 1
1994 1995 1996 1997 Total *Total *Total 1992 1993 1994 Totals	7 7 7 2 2 3 3 5 20 al All F 6 2 ZEII G. 111 111 44 44 45 50 10 0 32 60 45 137 TT W Solo 0 37 28 32 97 teturns No. 12 23 22 23 22	7-423- 0-247- 6/1700- 0-223- 3-1063 Purpos ER, C (/GS) 1/6 1//11 1//11 1//39 OAG Asst. 1 22 41 22 41 22 86 15 50 Yds. 112 277 200	3 2 0 0 0 0 3-5 1 se Yards QB - Pa Att. 286 425 433 1402 E, S Total 1 54 101 67 223 RNER, Total 0 66 34 47 147 Avg. 9.3 12.0 9.1	19-101- 18-249- 52-900- 55-915- 44-1965 4,78 assing Comp 159 259 838 Sack 0 2 3 5 10 CB Sacks 0 0 0 0 TD 0 1 0	-1 -0 -0 -5 -6 -6 -6 -6 -6 -6 -72 -8 (1,063 r)	0-0-0 112-68-3 3-1-0-5-2-0- 120-71-3 rush, 1,965 Yards 1984 2248 3,525 3,396 11,153 MO: GEOI K 1. Davi Aarc 3. Clim Corc 5. Ben 6. Dani 7. Kevi 8. Jon 3 Lind Larr 1. Blain 2. Davi Aarc 4. Clim Corc 6. Billy Ben	In 4 12 27 28 28 28 28 28 28 28 28 28 28 28 28 28	18 pa t. 22 44 7 5 TA H mot in (OL '('C'') (OL '('	TD 7 12 24 24 67 RT: UST 03-06) 08-11) 07-10 08-11) 07-10 08-11) 00-03 11) 00-03 11)	18-35 0-0	53-0 -0 81-0 81-0 88-0 122-0 62AU 80(2) 79AU 80(2) 79AU 80(2)
1994 1995 1996 1997 Total *Total *Total 1992 1993 1994 Totals	7 7 7 2 2 3 3 s 20 al All F G. 2EII G. 111 111 442 445 45 45 45 45 45 45 45 45 45 45 45 45	7-423- 0-247- 6/1700- 0-223- 3-1063	3 2 0 0 0 0 3-5 1 is Yards 286 425 433 1402 E, S Total 0 66 34 47 147 Avg. 9.3 12.0 9.1 15.7	19-101- 18-249- 52-900- 52-900- 544-1965	Int. 0 4 4 4 5 13 LG 38 72 45 67	0-0-0 112-68-3 3-1-0-5-2-0- 120-71-3 1984 2248 3,525 3,396 11,153 MO: GEO K 1. Davi Aarc 3. Clim Corc 6. Dani 7. Kevi 8. Jon 3. Lind Larr 1. Blain 2. Davi 4. Clim 6. Billy 8. Ben 8. Kevi 9. Dani 8. Kevi 1. Davi 1. Blain 1. B	In 4 12 27 28 28 28 28 28 28 28 28 28 28 28 28 28	18 pa t. 2 4 7 16 17 17 18 18 18 18 18 18 18 18	TD 7 12 24 24 67 RT1: IIST mcludde '01-'04 '10-'11 '7-'10), 03-'06) DL '99- '10-'11 '7-'10-'10 '08-'11) '10-'12 '10-'13 '10-'1	18-35-0-0 18-28-12-20 18-28-12-20 12-20 12-20 12-20 12-20 12-20 12-20 12-20 12-20 13	53-0 -0 51-0 58-0 62AU 80(2) 79AU 80(2) 79AU 80(2) 80(2
1994 1995 1996 1997 Total *Total *Total 1992 1993 1994 Totals	7 7 7 2 2 3 3 s 20 al All F G. 2EII G. 111 111 442 445 45 45 45 45 45 45 45 45 45 45 45 45	7-423- 0-247- 6/1700- 0-223- 3-1063	3 2 0 0 0 0 3-5 1 is Yards 286 425 433 1402 E, S Total 0 66 34 47 147 Avg. 9.3 12.0 9.1 15.7	19-101- 18-249- 52-900- 52-900- 544-1965	Int. 0 4 4 4 5 13 LG 38 72 45 67	0-0-0 112-68-3 3-1-0-5-2-0- 120-71-3 1984 2248 3,525 3,396 11,153 MO: GEO K 1. Davi Aarc 3. Clin Corc 5. Ben 6. Dani 7. Kevi 8. Jon 3. Lind Larr 1. Blain 2. Davi Aarc 4. Clin Corc 6. Billy Ben 8. Kevi 10. Kevi 10. Kevi 10. Kevi	In 4 12 27 27 28 28 28 28 28 28 28 28 28 28 28 28 28	18 pa t. 14 7 14 7 15 TA H not in e (QB (QL 0) (OL 0	TD 7 12 24 67 RT19 IST 1003-106 110-104 10-11 77-109 119-11 100-103 110 110 110 110 110 110 110 110 110	18-35-30-00-18-28-12-20-18-28-12-20-18-28-12-20-18-28-12-20-18-28-12-20-18-28-28-18-	53-0 -0 -0 -11-0 -0 -0 -11-0 -0 -0 -11-0 -0 -0 -11-0 -0 -0 -11-0 -0 -0 -11-0 -0 -0 -11-0 -0 -0 -11-0 -0 -0 -11-0 -0 -0 -11-0 -0 -0 -0 -0 -0 -0 -0 -0 -0 -0 -0 -0 -



153

228

543 Receiving: 45 for 546 yards, 2 TDs, LG 64AU

968

1547

3232

6.3

6.8 **6.0**

1991

1992

Totals

11/7

11/11

33/24



88.0

140.6 **97.9**

69GT

75GSU

75GSU

19 **33**

GEORGIA RECORD BOOK



Phillip Daniels, OLB

INDIVIDUAL DEFENSIVE RECORDS

Career **Total Tackles**

	TOTAL TACKIES
1.	Ben Zambiasi (1974-77)467
2.	Greg Bright (1994-97)453
3.	Tommy Thurson (1980-83)448
4.	John Brantley (1984-87)415
5.	Nate Taylor (1979-82)390
6.	Knox Culpepper (1981-84)383
7.	John Little (1983-86)381
8.	Randall Godfrey (1992-95)365
9.	Bill Goldberg (1986-89)348
10.	Amarlo Herrera (2011-14)334
11.	Tony Gilbert (1999-2002)328
12.	Jim Griffith (1974-77)325
13.	Mo Lewis (1987-90)314
14.	Orantes Grant (1996-99)312
15.	Terrie Webster (1985-88)311
16.	Corey Johnson (1993-96)306

• • • • • • • • • • • • • • • • • • • •
Primary Tackles
Greg Bright (1994-97)290
Ben Zambiasi (1974-77)246
Randall Godfrey (1992-95)231
John Little (1983-86)216
Jim Griffith (1974-77)208
John Brantley (1984-87)193
Orantes Grant (1996-99)190
Greg Blue (2002-05)188
Nate Taylor (1979-82)187
Thomas Davis (2002-04)185
Rennie Curran (2006-09)173
Tony Taylor (2002-03, '05-06) 173
Bill Goldberg (1986-89)170
Whit Marshall (1992-95)170
Ronnie Swoopes (1975-77)169

	-
	Tackle Assists
1.	Tommy Thurson (1980-83) 290
2.	Knox Culpepper (1981-84) 258
3.	John Brantley (1984-87) 222
4.	Ben Zambiasi (1974-77) 221
5.	Nate Taylor (1979-82)203
6.	Amarlo Herrera (2011-14) 187
7.	Bill Goldberg (1986-89) 178
8.	Bill Mitchell (1982-85) 171
9.	John Little (1983-86) 165
10.	Terrie Webster (1985-88) 164
11.	Greg Bright (1994-97) 163
12.	John Brantley (1984-86) 146
13.	Mo Lewis (1987-90)145
14.	Knox Culpepper (1981-83) 142

	Quarterback Sacks
1.	David Pollack (2001-04)36
2.	Richard Tardits (1985-88)29
3.	Jarvis Jones (2011-12)28
	Jimmy Payne (1978-82)28
5.	Mitch Davis (1990-93)27.5
6.	Freddie Gilbert (1980-83)26
7.	Quentin Moses (2003-06)25
8.	Justin Houston (2008-10)20
9.	Josh Mallard (1998-2001)18
10.	Greg Waters (1984-85)16
11.	Charles Grant (1999-2001)15
12.	Will Thompson (2001-02,04-05)14.5
	Charles Johnson (2004-06)14.5
14.	Mo Lewis (1987-90)14
15.	Bill Krug (1975-77)13
	Phillip Daniels (1992-95)13

*Tackles For Loss (TFL)

1.	David Pollack (2001-04)58.5
2.	Quentin Moses (2003-06)44.5
3.	Jarvis Jones (2011-12)44
4.	Justin Houston (2008-10)38
5.	Geno Atkins (2006-09)33
6.	Charles Johnson (2004-06)29.5
	Odell Thurman (2003-04)29.5
8.	Charles Grant (1999-2001)27
9.	Tony Gilbert (2000-02)26.5
10.	Richard Seymour (1997-2000). 25.5
*Pric	or to the 2000 season, Sacks did not count as a TFL

Single Season Total Tackles

	i Ulai Tachies
1.	Knox Culpepper (1984) 170
2.	Knox Culpepper (1983) 166
3.	Ben Zambiasi (1977) 165
4.	Ricky McBride (1978) 160
	John Brantley (1986) 160
	John Brantley (1987) 154
7.	Keith Harris (1974)148
	Ben Zambiasi (1975) 148
9.	Bill Mitchell (1985)145
10.	Ben Zambiasi (1976) 144
11.	Greg Bright (1996)143
12.	Thomas Davis (2003) 138
13.	Danny Jones (1973)135
	Tommy Thurson (1983) 135
	Terrie Webster (1987) 135

Brimary Tackles

	Primary Tackies	
1.	Ben Zambiasi (1977)	96
2.	Keith Harris (1974)	94
3.	Ronnie Swoopes (1977)	92
4.	Thomas Davis (2003)	89
5.	Greg Bright (1997)	.88
6.	Greg Bright (1996)	87
7.	Jim Griffith (1975)	84
8.	Sylvester Boler (1974)	81
9.	Nate Taylor (1979)	80
10.	Orantes Grant (1998)	80
11.	John Brantley (1986)	.79
12.	Danny Jones (1973)	78
	John Brantley (1987)	78
14.	Whit Marshall (1995)	76
	Tony Gilbert (2002)	76
	Sean Jones (2003)	
	Ramik Wilson (2013)	76

Tackle Assists

	I achie Assisis
1.	Knox Culpepper (1984) 116
2.	Knox Culpepper (1983) 105
3.	Tommy Thurson (1982) 97
4.	Ricky McBride (1978) 88
5.	Tommy Thurson (1981) 86
	Bill Mitchell (1985) 86
7.	Tommy Thurson (1983) 84
8.	John Brantley (1986) 81
9.	John Brantley (1987) 76
10.	Ben Zambiasi (1975) 75
11.	Ben Zambiasi (1976) 72
	Terrie Webster (1987) 72
	Quarterback Sacks

1. Jarvis Jones (2012)......14.5

2. David Pollack (2002)14

Mitch Davis (1993) 13

5.	David Pollack (2004) 12.5
6.	Jimmy Payne (1981)12
	Richard Tardits (1988) 12
8.	Quentin Moses (2005) 11.5
9.	Freddie Gilbert (1983) 11
	Greg Waters (1985)11
11.	Marcus Howard (2007) 10.5
12.	Richard Tardits (1987) 10
	Morris Lewis (1989)10
	Justin Houston (2010) 10

3. Jarvis Jones (2011) 13.5

Tackles For Loss (TFL) Jarvis Jones (2012)

1.	Jarvis Jones (2012)24.)
2.	David Pollack (2002) 23.	5
3.	Quentin Moses (2005)20.	5
4.	Jarvis Jones (2011)19.	5
5.	Charles Johnson (2006) 1	9
6.	Justin Houston (2010) 18.	5
	Odell Thurman (2003) 18.	5
	Johnathan Sullivan (2002) 18.	5
9.	David Pollack (2004) 17.	5
10.	Tony Gilbert (2002)15.	5
*Prio	r to the 2000 season, Sacks did not count as a T	ΓF

Single Game

Total Tackles

1. Knox Culpepper vs. Ga. Tech (1983), 26 Knox Culpepper vs. Aub. (1983), 25 John Little vs. Ga. Tech (1984), 25 4. Steve Kelly vs. Auburn (1981), 24

Sacks

1983 Freddie Gilbert vs. Temple 1981 Freddie Gilbert vs. Florida 1988 Richard Tardits vs. TCU 1989 Mo Lewis vs. Ole Miss 2001 Charles Grant vs. Auburn 2011 Jarvis Jones vs. Florida 3.5 1998 Josh Mallard vs. Kentucky 3 1981 Stan Dooley vs. California Mark also set by 14 other players a total of 18 times, most recently by Jarvis Jones vs. UF 2012.

Annual Sack Leaders (Records begin in 1979)

(Necolus begin in 1919)				
Year	Sacks	Player		
1979	4	Gordon Terry, DE		
1980	7	Jimmy Payne, DT		
1981	12	Jimmy Payne, DT		
1982	7	Freddie Gilbert, DE		
1983	11	Freddie Gilbert, DE		
1984	6	Kenny Sims, DG		
1985	11	Greg Waters, DE		
1986	6	Richard Tardits, DE		
1987	10	Richard Tardits, DE		
1988	12	Richard Tardits, LB		
1989	10	Mo Lewis, OLB		
1990	3	Mo Lewis, OLB		
	3	Eric Coney, OLB		
1991	4	Dwayne Simmons, ILB		
	4	Curt Douglas, DT,		
	4	Damon Ward, OLB		
	4	Mitch Davis, OLB		
1992	8.5	Mitch Davis, OLB		
1993	13	Mitch Davis, OLB		

1//!		r mmp Dameis, OLD
	5	Frank Watts, DT
1995	4	Phillip Daniels, BT
1996	7.5	Rahmon Cooper, BT
1997	3	Greg Bright, ILB
	3	Derrick Byrd, BT
1998	6	Josh Mallard, NG
1999	7	Charles Grant, DE
2000	3	Josh Mallard, DE
2001	6	Charles Grant, DE
2002	14	David Pollack, DE
2003	7.5	David Pollack, DE
2004	12.5	David Pollack, DE
2005	11.5	Quentin Moses, DE
2006	9.5	Charles Johnson, DE
2007	10.5	Marcus Howard, DE
2008	3	R. Curran, LB
	3 J.	Wynn, DE; C. Irvin, DT
2009	7.5	Justin Houston, DE
2010	10	Justin Houston, OLB
2011	13.5	Jarvis Jones, OLB
2012	14.5	Jarvis Jones, OLB
2013	6.5	Leonard Floyd, OLB
2014	6.0	Leonard Floyd, OLB

Annual Tackle Leaders

	(Records begin in 1976)	
1976	Ben Zambiasi, LB	144
1977	Ben Zambiasi, LB	173
1978	Ricky McBride, LB	160
1979	Nate Taylor, LB	120
1980	Nate Taylor, LB	112
1981	Tommy Thurson, LB	132
1982	Tommy Thurson, LB	134
1983	Knox Culpepper, LB	166
1984	Knox Culpepper, LB	170
1985	Bill Mitchell, LB	138
1986	John Brantley, LB	154
1987	John Brantley, LB	154
1988	Terrie Webster, LB	128
1989	Bill Goldberg, DT	121
1990	Mo Lewis, LB	119
1991	Dwayne Simmons, LB	143
1992	Randall Godfrey, LB	114
1993	Randall Godfrey, LB	114
1994	Corey Johnson, FS	118
1995	Whit Marshall, LB	128
1996	Greg Bright, LB	143
1997	Greg Bright, LB	128
1998	Orantes Grant, LB	120
1999	Richard Seymour, DT	74
2000	Tony Gilbert, LB	96
2001	Tony Gilbert, MLB	99
2002	Boss Bailey, SLB	114
	Tony Gilbert, MLB	114
2003	Thomas Davis, FS	138
2004	Thomas Davis, FS	81
2005	Greg Blue, FS	96
2006	Tony Taylor, LB	96
2007	Dannell Ellerbe, LB	93
2008	Rennie Curran, LB	115
2009	Rennie Curran, LB	130

2010 Akeem Dent, ILB

2011 Shawn Williams, SS

2012 Alec Ogletree, ILB

2013 Ramik Wilson, ILB

Shawn Williams, SS

Amarlo Herrera, ILB

2011

126

72

72

111

133

115

✓ 2015 GEORGIA BULLDOGS



TEAM RECORDS

RUSHING

MOST RUSHES - GAME:

- 1. 89 vs. Kentucky, 1967 (SEC Record)
- 81 vs. South Carolina, 1969
- 79 vs. Florida, 1976
- 78 vs. Georgia Tech, 1975; Florida, 1982

MOST RUSHES - SEASON:

- 1. 693 in 1976
- 691 in 1971
- 680 in 1975 3.
- 656 in 1981 4.
- 5. 647 in 1982

MOST YARDS RUSHING - GAME:

- 1. 502 vs. South Carolina, 1974
- 470 vs. Auburn, 1976
- 3. 454 vs. Vanderbilt, 1987
- 4. 432 vs. Florida, 1976
- 5. 431 vs. Georgia Tech, 1975

MOST YARDS RUSHING - SEASON:

- 3,352 in 2014
- 3.337 in 1971
- 3,267 in 1975
- 3.249 in 1985 4.
- 3,102 in 1981
- 6. 3,075 in 1976

AVERAGE YARDS RUSHING PER GAME - SEASON:

- 1. 303.4 in 1971
- 297.0 in 1975
- 295.3 in 1985 3.
- 282.0 in 1981
- 5. 279.5 in 1976

AVERAGE YARDS RUSHING PER PLAY - SEASON:

- 1. 6.04 2014 (555 for 3,352)
- 5.64 1992 (459 for 2,584)
- 3. 5.56 1985 (584 for 3,249)

MOST TDs RUSHING - SEASON:

- 1. 39 in 1971
- 38 in 2014
- 32 in 2012; 2007 3.
- 30 in 1985
- 5. 29 in 1988; 1981

PASSING

MOST PASSES ATTEMPTED - GAME:

- 1. 65 vs. Florida, 1993
- 2.. 63 vs. Ga. Tech. 2000
- 56 vs. Ga., 1999
- 54 vs. Vanderbilt, 1994
- 5. 53 vs. Auburn, 1993

MOST PASSES ATTEMPTED - SEASON:

- 1. 462 in 1994
- 461 in 2003
- 3. 459 in 2013
- 445 in 2002 4.
- 5. 434 in 2011

MOST PASSES COMPLETED - GAME:

- 1. 37 vs. Ga. Tech, 2000
- 36 vs. Florida, 1993; Kentucky, 1994
- 34 vs. Auburn, 1993
- 5. 33 vs. Florida, 1998; Auburn, 2013

MOST PASSES COMPLETED - SEASON:

- 1. 293 in 2013
- 276 in 1994
- 3. 274 in 2003
- 4. 272 in 1993
- 5. 257 in 2011; 2002

MOST YARDS PASSING - GAME:

- 544 vs. Southern Miss, 1993
- 485 vs. South Carolina, 1994
- 450 vs. North Texas, 2013
- 441 vs. Vanderbilt, 1994; Auburn, 2013
- 6. 435 vs. Ga. Tech, 2000
- 7. 427 vs. Nebraska 2013; Kentucky, 2012

MOST YARDS PASSING - SEASON:

- 4,085 in 2013
- 3,991 in 2012
- 3 3,721 in 1994
- 4. 3,610 in 2008
- 3,552 in 1993

AVG. YARDS PASSING/GAME - SEASON:

- 338.3 in 1994
- 322.9 in 1993
- 314.2 in 2013 3.
- 285.1 in 2012
- 277.7 in 2008

BEST COMPLETION % - SEASON:

- 67.39% in 2014
- 64.51% in 1997
- 3. 63.83% in 2013
- 4. 63.66% in 2012
- 5. 62.96% in 1993
- 6. 61.50% in 2008

MOST TDs PASSING - GAME:

- 6 vs. Kentucky, 2002; New Mexico St., 2011
- 5 vs. Northwestern State, 2002; LSU, 2004 Boise State, 2005; Ga Tech, 2008; Arkansas, 2009; Ga. Southern, 2012; Nebraska, 2013, Kentucky, 2013, 2014

MOST TOUCHDOWNS - SEASON:

- 37 in 2012; 2011
- 31 in 2013
- 28 in 2002 4.
- 5. 27 in 2008

PASSES HAD INTERCEPTED - SEASON:

- 32 in 1951
- 25 in 1953
- 20 in 1979

LOWEST INTERCEPTION PERCENTAGE - SEASON: (Min. 300 att.)

- 1.13% in 1991 (4 in 355)
- 1.38% in 2004 (5 in 363)
- 1.79% in 1999 (7 in 390)

LOWEST INTERCEPTION PCT. -SEASON: (Min. 400 att.)

1.62% in 1993 (7 in 432)

TOTAL OFFENSE

MOST OFFENSIVE PLAYS - GAME:

- 1. 105 vs. Kentucky, 1967 (89 rushes, 16 passes)
- 97 vs. Georgia Tech, 1999 (41r/56p)
- 96 vs. S.C., 1970 (68r,28p)
- 95 vs. VMI, 1967 (79r,16p)
 - 95 vs. South Carolina, 1969 (81r, 14p)

MOST OFFENSIVE PLAYS - SEASON:

- 1. 1.023 in 2003
- 2. 1,016 in 2011 981 in 2002 3.
- 4. 945 in 2013
- 924 in 2012

MOST TOTAL YARDS - GAME:

- 713 vs. Florida Atlantic 2012.
- 667 vs. Southern Miss, 1993
- 3 654 vs. Ole Miss, 1942
- 4. 641 vs. North Texas, 2013
- 640 vs. Vanderbilt, 1981

TOTAL YARDS - GEORGIA & OPPONENT

- 1. 1.102 vs. Ga. Tech. 1999 (GA 547, GT 555)
- 2. 1,098 vs. Auburn, 2013 (GA 532, AU 566)
- 3. 1,095 vs. Auburn, 1996 (UGA 556, AU 539) 4. 1,088 vs. Wm. & Mary, 1988 (GA626, WM
- 5. 1,084 vs. Kentucky, 2001 (GA 591, UK 493)

MOST TOTAL YARDS - SEASON:

- 1. 6,547 in 2012 6. 5,389 in 2002
- 7. 5,324 in 2003 2. 6,294 in 2013
- 8. 5,135 in 1994 5,951 in 2014
- 9. 5,085 in 2005 5.719 in 2011
- 5. 5.538 in 2008 10.5,005 in 2010

AVERAGE YARDS PER GAME - SEASON:

- 1. 484.15 in 2013 6. 446.55 in 1981
- 467.64 in 2012 7. 432.81 in 2001
- 466.82 in 1994 8. 432.64 in 1997
- 4. 457.77 in 2014 9. 430.27 in 1993 5. 450.36 in 1992 10.429.45 in 1942

AVERAGE YARDS PER PLAY - SEASON:

1. 7.1 in 2012

462)

- 2. 6.8 in 1994; 2014
- 4. 6.7 in 1992; 2008; 2013

FIRST DOWNS

MOST FIRST DOWNS RUSHING - GAME:

- 1. 27 vs. South Carolina, 1974
- 26 vs. Memphis State, 1982
- 3. 25 vs. Auburn, 1976
- 4. 24 vs. Virginia, 1987; Oregon State, 1987

MOST FIRST DOWNS RUSHING - SEASON:

- 1. 186 in 1975
- 2. 176 in 1981
- 3. 173 in 1976
- 4. 167 in 1982 5. 164 in 1987

MOST FIRST DOWNS PASSING

- -GAME:
- 1. 22 vs. LSU, 1998
- 21 vs. Southern Miss, 1993; Florida, 1993 20 vs. Northwestern State, 2002; App. State, 2013

MOST FIRST DOWNS PASSING - SEASON:

- 1. 184 in 2013
- 2. 163 in 2008 3. 161 in 2012
- 4. 158 in 2003 5. 156 in 2002.

- **MOST TOTAL FIRST DOWNS GAME:** 35 vs. Vanderbilt, 1981; Kentucky, 2013
- 34 vs. Memphis State, 1982
- 33 vs. Georgia Tech, 1999; Kentucky, 2002 32 vs. Oregon State, 1987; Vanderbilt, 1987

MOST TOTAL FIRST DOWNS - SEASON:

7. 273 in 2008

- 1. 324 in 2013 6. 283 in 2003
- 8. 271 in 1981 297 in 2012 296 in 2011 9. 258 in 2005
- 289 in 2002

298 in 2014







Ц







SCORING

MOST POINTS SCORED - GAME:

- 108 vs. Alabama Presbyterian, 1913
- 2. 101 vs. Locust Grove, 1910
- 3. 82 vs. Newberry, 1922
- 4. 81 vs. Mercer, 1941
- 5. 79 vs. Gordon, 1910
 - 79 vs. Newberry, 1915
- 7. 76 vs. The Citadel, 1958
- 8. 75 vs. Florida, 1942
- 9. 70 vs. Furman, 1946
 - 70 vs. Northeast La., 1994

MOST POINTS SCORED - GAME (Since 1933):

- 1. 81 GEORGIA 81, Mercer 0 (1941)
- 76 GEORGIA 76, The Citadel 0 (1958)
- 3. 75 GEORGIA 75, Florida 0 (1942)

MOST POINTS SCORED BY BOTH TEAMS - GAME (Since 1933):

- 1. 105 GEORGIA 56, Auburn 49 (1996, OT)
- 99 GEORGIA 48, Ga. Tech 51 (1999,OT)
- 97 GEORGIA 62, Vanderbilt 35 (1984)
- 95 GEORGIA 51, Tennessee 44 (2012)
- 5. 94 GEORGIA 63, Kentucky 31 (2014)

MOST POINTS SCORED IN ONE HALF (Since 1950):

- 1. 49 vs. New Mexico State, 2011, 1st Half (Record 42 in 2nd quarter) 49 vs. NE Louisiana, 1994, 1st Half
- 3. 46 vs. The Citadel, 1958, 2nd Half

MOST POINTS SCORED BY BOTH **TEAMS IN ONE HALF (Since 1950):**

- 63 in 1984 (UGA 42, Vanderbilt 21), 1st
- 60 in 2012 (UGA 30, Tennessee 30), 1st 60 in 2011 (USC 31, UGA 29), 2nd
- 59 in 1988 (UGA 42, Wm. & Mary 17), 1st
- 5. 55 in 1991 (UGA 35, Kentucky 20), 1st

MOST TDS SCORED - SEASON:

- 1. 72 in 2012
- 4. 54 in 1942, 2011
- 2. 70 in 2014
- 6. 53 in 2002, 2007
- 58 in 2013
- 8. 52 in 1946, 2008

MOST POINTS SCORED - SEASON:

- 7 games 98 in 1895
- 8 games 243 in 1913
- 9 games 281 in 1910 10 games - 372 in 1946
- 11 games 353 in 1971
- 12+games- 537 in 2014 (13 games)

HIGHEST AVG. PTS. / GAME - SEASON:

- 7 games 14.0 in 1895
- 8 games 30.4 in 1913
- 9 games 31.2 in 1910
- 10 games 37.2 in 1946
- 11 games 32.1 in 1971
- 12+ games-37.8 in 2012 (14 games)

FEWEST POINTS SCORED - SEASON:

- 7 games 14 in 1909
- 8 games 21 in 1901
- 9 games 85 in 1919
- 10 games 66 in 1956
- 11 games 147 in 1977
- 12+ games—327 in 2006 (13 games)

LOWEST AVG. PTS. / GAME - SEASON:

- 7 games 2.0 in 1909 8 games 2.6 in 1901
- 9 games 9.4 in 1919

10 games - 6.6 in 1956

11 games - 13.4 in 1977

12+games-25.2 in 2006 (13 games)

KICKING

MOST FIELD GOALS - GAME:

- 1. 6 vs. Georgia Tech, 2001 (Ties SEC Record)
- 4 vs. Kentucky, 1970; Southern Miss. 1984 Clemson, 1984; South Carolina 1986; Florida, 1986; Florida, 1993; Clemson, 1994; Kentucky, 1995; Ole Miss 1999; Auburn, 2000; Florida State 2003 (Sugar Bowl);

South Carolina, 2007; Vanderbilt, 2011; Auburn, 2011; Nebraska, 2014

MOST FIELD GOALS - SEASON:

- 1. 31 in 2003 (38 att.) 6. 22 in 2011 (37 att.) 2. 26 in 2002 (33 att.) 7. 20 in 2010 (23 att.)
- 24 in 2013 (26 att.) 20 in 2009 (22 att.)
- 23 in 1984 (28 att.) 23 in 2005 (30 att.)

MOST PATS - GAME:

1. 10 vs. Furman, 1946; NE Louisiana, 1994

MOST PATS - SEASON:

- 1. 67 in 2014
- 63 in 2012
- 57 in 2013
- 52 in 2002; 2011
- 50 in 2008

MOST CONSECUTIVE PATS:

1. 130 (101 by Rex Robinson, 1977-80; 29 by Kevin Butler, 1981)

PUNTING

MOST PUNTS - GAME:

- 1. 14 vs. Auburn 1937
- 12 vs. Auburn, 1969
- 11 vs. Houston, 1967; Ole Miss, 1976 11 vs. Clemson, 1990

MOST PUNTS - SEASON:

- 1. 80 in 1972
- 73 in 1971
- 71 in 1969; 1973
- 5. 70 in 1956

HIGHEST PUNTING AVERAGE - GAME:

- 1. 60.7 vs. The Citadel, 1958 (3 punts)
- 57.0 vs. Okla. State, 2009 (6 punts)
- 55.2 vs. Arkansas, 2009 (4 punts) 55.2 vs. Ole Miss, 2011 (4 punts)
- 52.5 vs. Florida, 2009 (4 punts)

HIGHEST PUNTING AVERAGE - SEASON:

- 1. 48.1 in 2009 (SEC Record)
- 45.3 in 1958 2.
- 3. 45.1 in 1984
- 4. 44.5 in 2010
- 5. 44.1 in 1986
- 6. 43.9 in 2001 7. 43.7 in 1960

PUNT RETURNS

MOST PUNT RET. - GAME:

- 1. 9 vs. Cal State Fullerton, 1992
- 8 vs. Alabama, 1951; North Carolina, 1955
- 7 vs. Auburn, 1948; Georgia Tech, 1948; Florida, 1971; TCU, 1980; South Carolina, 1992; New Mexico State, 2000

MOST PUNT RET. FOR A TD - GAME:

1. 2 in 1971 (Buzy Rosenberg vs. Oregon State tied NCAA Record)

MOST PUNT RETURNS - SEASON:

- 1. 50 in 2002
- 44 in 1992
- 3. 41 in 1971
- 4. 38 in 1984
- 5. 37 in 1964

MOST PUNT RET. YARDS - GAME:

- 1. 202 vs. Oregon State, 1971 (5 ret.)
- 2. 195 vs. Alabama, 1951
- 3. 178 vs. Western Kentucky, 2006

MOST PUNT RET. YARDS - SEASON:

- 6. 503 in 1951 1. 746 in 2002 2. 554 in 1949 7. 492 in 1971 3. 554 in 1980 8. 456 in 2005
- 4. 506 in 1967 9. 455 in 1952 5. 505 in 2006 10.440 in 1968

MOST PUNT RET. FOR A TD - SEASON:

- 1. 3 in 1956; 2006
- 3. 2 7 times, most recent in 2002

HIGHEST AVERAGE PER RET. - GAME:

1. 40.4 vs. Oregon State, 1971 (5x202)

HIGHEST AVERAGE PER RET. - SEASON:

- 1. 17.58 in 2008 (24x422)
- 16.48 in 1980
- 3. 15.18 in 1960
- 14.92 in 2002 5. 14.89 in 1965
- 14.85 in 2006
- 14.14 in 2001 13.82 in 2005
- 9 13.79 in 1952 10. 13.76 in 2004

KICKOFF RETURNS

- **MOST KICKOFF RET. SEASON:**
- 1. 60 in 2009 6. 45 in 2010 54 in 1990 45 in 1994
- 51 in 2008 8. 43 in 1974
- 4. 50 in 2007 43 in 1993 5. 48 in 2011 10.42 in 1952

- **MOST KICKOFF RET. YARDS GAME:**
- 1. 252 vs. South Carolina, 2009 190 vs. Kentucky, 1977
- 187 vs. Alabama, 2008
- 1986 vs. Georgia Tech, 1990 184 vs. South Carolina, 2011

MOST KICKOFF RET. YARDS - SEASON:

- 1. 1,327 in 2009
- 2. 1,191 in 1990
- 3. 1,189 in 2007
- 1,076 in 2008 5. 1,035 in 2011

HIGHEST AVERAGE GAIN PER RET. - GAME (min. 4):

- 1. 36.0 vs. South Carolina, 2009 (7x252)
- 35.8 vs. Kentucky, 1990 (5x179)
- 35.7 vs. Buffalo, 2012 (4x143) 3.
- 34.3 vs. Vanderbilt, 1989 (4x137) 33.0 vs. Miss. State, 1960 (4x132)

HIGHEST AVG GAIN PER RET. - SEASON:

- 1. 26.6 in 1947
- 24.4 in 1973
- 24.1 in 1988



GENERAL

LONGEST WINNING STREAK:

- 1. 17 games, 1945-47
- 2. 15 games, 1941-42; 1979-81

LONGEST REGULAR-SEASON **UNBEATEN STREAK:**

1. 28 games, 1981-83

MOST FUMBLES - GAME:

- 1. 9 vs. South Carolina, 1977
- 2. 8 vs. Texas, 1958
- 3. 7 vs. Texas, 1957; Tennessee, 1992

MOST FUMBLES - SEASON:

- 1. 57 in 1977
- 40 in 1976
- 3. 34 in 1975

MOST FUMBLES LOST - GAME:

1. 6 vs. South Carolina, 1977; Auburn, 1977

MOST FUMBLES LOST - SEASON:

- 1. 35 in 1977
- 2.20 in 1976
- 3.18 in 1963

LONGEST POSSESSION (Non-Scoring): By Georgia:

10:46 2002 vs. Ole Miss: 19 plays, 73 yards, Clock Expired, End of game

8:51 1975 vs. Ga. Tech: 20 plays, 73 yards, 19-yard FG Blocked

By Opponent:

10:50 Miss. State (1983): 20 plays, 71 yards, Missed 20-yard FG

7:51 Ole Miss (1996): 15 plays, 78 yards, INT

LONGEST SCORING POSSESSION: By Georgia:

8:45 1988 vs. Tennessee: 19 plays, 87 yards, TD 8:33 1997 vs. Kentucky: 16 plays, 62 yards, TD

7:47 1998 vs. Florida: 17 plays, 80 yards

By Opponent:

10:57 Florida (1993): 21 plays, 80 yards, TD

9:45 UAB (2003): 18 plays, 75 yards, TD

9:29 Ga. Southern (2004: 19 plays, 80 yards, TD

PENALTIES

MOST YARDS PENALIZED - GAME:

- 1. 134 vs. Georgia Tech (14), 2001
- 132 vs. Florida (14), 2012
- 129 vs. Middle Tenn. State (18), 2003
- 112 vs. South Carolina (11), 2008
- 108 vs. South Carolina (13), 2009

MOST YARDS PENALIZED - SEASON:

- 1. 1,032 in 2003 (14 games)
- 938 in 2008 (13 games) 2..
- 879 in 2002 (14 games)
- 878 in 2009 (13 games)
- 5. 795 in 2004 (12 games)

MOST PENALTIES - GAME:

- 1. 18 vs. Middle Tenn. State, 2003 (129 yards)
- 14 vs. Florida, 2012 (132 yards)
 - 14 vs. Arkansas, 2009 (93 yards)
 - 14 vs. Georgia Tech, 2001 (134 yards) 14 vs. Kentucky, 1999 (91 yards)
- 6. 13 vs. Central Florida, 1999 (122 yards)
 - 13 vs. Arkansas, 2001 (122 yards)
 - 13 vs. Vanderbilt, 2004 (120 yards)

TEAM DEFENSE

FEWEST RUSHING YARDS ALLOWED -GAME:

- 1. minus 50 vs. Kentucky, 1999
- minus 49 vs. VMI, 1967
- 3. minus 21 vs. Tennessee, 2011
- minus 20 vs. The Citadel, 1958

6. minus 13 vs. Tennessee Tech. 2009

minus 19 vs. Florida, 2011

FEWEST RUSHING YARDS ALLOWED -SEASON:

- 596 in 1941
- 797 in 1981
- 976 in 1966

FEWEST PASSING YARDS ALLOWED -GAME:

1. 0 vs. Alabama, 1946 Georgia Tech, 1961 Mississippi State, 1967 Georgia Tech, 1977

Cal St. Fullerton, 1992

FEWEST PASSING YARDS ALLOWED -SEASON:

- 1. 642 in 1973
- 673 in 1958
- 3. 683 in 1956

SACKS - SEASON (Since 1979):

- 1. 52 (-364 yards), 1981
- 45 (-315 yards), 2002
- 44 (-254 yards), 1989
- 42 (-294 yards), 2007
- 37 (-266 yards), 2004
- 35 (-266 yards), 2011 6. 7. 33 (-222 yards), 2013
- 8. 32 (-203 yards), 2012

TACKLES FOR LOSS - SEASON:

(Prior to the 2000 season, Sacks did not count as a TFL):

- 116 in 2002
- 100 in 2011
- 91 in 2012
- 90 in 2009; 2007, 2005

TOTAL DEFENSE - GAME:

- 1. 39 yards vs. The Citadel, 1958
- 2. 55 yards vs. Tenn. Tech, 2009

TOTAL DEFENSE - SEASON:

- 1. 1,429 yards in 1941
- 2,053 yards in 1958
- 3. 2,090 yards in 1959

FEWEST POINTS ALLOWED - SEASON:

7 games — 38 in 1895

8 games — 45 in 1908

9 games —17 in 1920 10 games -31 in 1921

11 games -65 in 1950

12+games - 198 in 2004 (12 games)

LOWEST AVERAGE POINTS ALLOWED - SEASON:

7 games — 5.4 in 1895

8 games — 5.6 in 1908

9 games — 1.8 in 1920 10 games — 3.1 in 1921

11 games — 5.9 in 1950; 6.5 in 1937

12+games - 14.5 in 2003 (14 games)

MOST POINTS ALLOWED - SEASON:

7 games - 92 in 1903

8 games - 171 in 1901

9 games - 126 in 1914 10 games - 184 in 1951

11 games - 293 in 1990

12+games- 377 in 2013 (13 games)

HIGHEST AVERAGE POINTS AL-**LOWED - SEASON:**

7 games - 13.1 in 1903

8 games - 21.4 in 1901

9 games - 14.0 in 1914

10 games - 18.4 in 1951 11 games - 26.6 in 1990

12+games - 29.0 in 2013 (13 games)

MOST SHUTOUTS:

9 game season - 7 in 1920

10 game season - 6 in 1921 and 1924

11 game season - 5 in 1942

12+ game season - 4 in 1971, 1976

MOST INTERCEPTIONS - GAME:

9 vs. Presbyterian, 1943 (SEC Record)

MOST INTERCEPTIONS - SEASON:

- 1.35 in 1982
- 2.33 in 1946

YARDS OF INTERCEPTION RETURNS - SEASON:

1.510 in 1948

2.433 in 2002

3.368 in 1980 4.324 in 1966

- INTERCEPTION TDs SEASON:
- 1. 4 in 2000, 2002 2. 3 in 1949, 1966, 1997, 2008, 2010

RECORD BY DECADE

10001	22.14.2
	23-14-2
1900's	24-38-8
1910's	43-18-9
1920's	60-31-4
1930's	59-35-7
1940's	78-27-4
1950's	51-49-5
1960's	59-38-8
1970's	75-38-2
1980's	89-27-4
1990's	72-43-1
2000's	98-31-0
2010's	46-21-0
TOTAL	777-410-54

OVERTIME RECORDS

TEAM

RECORD IN OVERTIME: 6-5 (Home 0-1, Road 4-2, Neutral 2-2)

2014 - L, 24-30 vs. Ga. Tech

2013 - W, 41-34 @ Ga. Tech; W, 34-31 @ Tennesssee

2012 - L, 30-33 vs. Mich. State, Outback Bowl; 2010 - L, 31-34, vs. Florida

2007 - W, 26-23 @ Alabama; **2003** - W, 34-27 vs. Purdue, Capital One Bowl

2000 - L, 26-29 @ Auburn; W, 28-25 vs. Purdue Outback Bowl

1999 - L, 48-51 @ Ga. Tech; 1996 - W, 56-49 @ Auburn

Most OT Periods: 4 (@Auburn, 1996) Most Points Scored: 28 (@Auburn, 1996)

Most Points Scored Both Teams in OT: 49 (@Auburn, 1996)

Most TDs Scored: 4 (@Auburn, 1996) Most Passing Yards: 37 (@Auburn, 1996) Most Rushing Yards: 63 (@Auburn, 1996)

Most Field Goals: 1 (3 times, vs. Purdue, @Auburn 2000; @Tennessee, 2013)

Shortest Drive: 4 plays, minus 5 yards (Mich. State, Result: FG, 2012)

Longest Drive: 7 plays, 25 yards (@Auburn, 1996)

Opponent's Shortest Drive: 4 plays, 0 yards (@Alabama, Result: FG, 2007) Opponent's Longest Drive: 8 plays, 40 yards (@Auburn, Result: TD, 1996)

INDIVIDUAL

Most Points Scored: 18, Robert Edwards (AU, 1996) **Most TDs Scored:** 3, Robert Edwards (AU, 1996)

Most FGs: 1, Hap Hines (PU, 2000); Billy Bennett (AU, 2000); Blair Walsh (MSU,

2012); Marshall Morgan (UT, 2013)

Most Rushing Attempts: 10, Robert Edwards (AU, 1996) Most Rushing Yards: 60, Robert Edwards (AU, 1996) Longest Rush: 25, Todd Gurley (Ga. Tech, 2013) Longest Rushing TD: 25, Todd Gurley (Ga. Tech, 2013) Most Passing Attempts: 4, Aaron Murray (MSU, 2012)

Most Completions: 3, Mike Bobo (AU, 1996)
Most Passing Yards: 37, Mike Bobo (AU, 1996)

Longest Completion: 25, Matthew Stafford to Mikey Henderson (UA, 2007) Longest TD Pass: 25, Matthew Stafford to Mikey Henderson (UA, 2007)

Most Receptions: 3, Robert Edwards, 37 yards (AU, 1996)

Most All-Purpose Yards (Rushing, Receiving): 97, Robert Edwards (60 Rush, 37

Rec. vs. AU, 1996)

GEORGIA DRIVES — LONGEST AND MOST NOTABLE

99 Yards: UGA vs. Florida, Nov. 5, 1983, in Jacksonville

Down 9-3 with 5:44 left in the third quarter, John Lastinger led the Bulldogs on a 16-play, 99-yard **game-winning drive** in 7:26. Barry Young scored on 1-yard run with 13:18 left to play. **Final: Georgia 10, Florida 9.**

99 Yards: UGA vs. Tennessee, Oct. 7, 2000, in Athens

Leading 14-10 at the start of the fourth quarter, Quincy Carter directed the Bulldogs on a 10-play, 99-yard drive in 4:05. Musa Smith scored on a 1-yard run.

Final: Georgia 21, Tennessee 10.

U

U

99 Yards - UGA vs. Arkansas State, Sept. 1, 2001 in Athens

On the second possession of the 2001 season, redshirt freshman QB David Greene led the Bulldogs on an 11-play, 99 yard drive in 3:09 capped by a 3 yard run by Musa Smith giving Georgia a 14-0 lead.

Final: Georgia 45, Arkansas State 17

*Georgia had 99-yard scoring drives in 2008 (vs. Central Michigan, 11 plays in 5:48 and made it 49-17) and in 2011 (@ Ole Miss, 8 plays in 4:00 and made it 17-0).

98 Yards: UGA vs. Vanderbilt, Oct. 21, 1989, in Nashville

Leading 21-10 with 11:10 left in the third quarter, Greg Talley led the Bulldogs 98 yards on 3 plays in 1:15. Big play was 93-yard TD pass to Kevin Maxwell. **Final: Georgia 35, Vanderbilt 16.**

98 Yards: UGA vs. Auburn, Nov. 15, 2014 in Athens

Leading 27-7 in the fourth quarter, Hutson Mason directed the Bulldogs on an 11-play, 98-yard drive in 6:34 capped by an 11-yard TD run by Nick Chubb.

Final: Georgia 34, Auburn 7

97 Yards: UGA vs. Kentucky, Nov. 6, 2004, in Lexington

Leading 41-17 in the fourth quarter, D.J. Shockley led the Bulldogs on a 12-play, 97-yard drive that took 5:32. Shockley had two runs for 57 yards on the drive.

Final: Georgia 62, Kentucky 17

97 Yards: UGA vs. Texas Tech, Sept 21, 1996, in Athens

Down 12-7 with 2:57 left in the game, Mike Bobo directed Bulldogs on a 10-play, 97-yard **game-winning drive** in 1:12 to score on 22-yard pass to Juan Daniels with 1:45 left. **Final: Georgia 15, Texas Tech 12.**

97 Yards: UGA vs. Ga. Tech, Nov. 25, 1994, in Athens

Leading 27-10 in the third quarter, Mike Bobo, in for the injured Eric Zeier, directed the Bulldogs on a 6-play, 97-yard drive in 2:10.

Final: Georgia 48, Georgia Tech 10.

96 Yards: UGA vs. Auburn, Nov. 13, 1965, in Athens

Down 14-6 in the second quarter, Kirby Moore led Georgia on 2-play, 96-yard drive including a 92-yard TD pass to Randy Wheeler with 6:58 to play in the half. **Final: Auburn 21, Georgia 19.**

95 Yards: UGA vs. Florida, Nov. 7, 1981, in Jacksonville

Down 21-20 with 10:16 left in the game, Buck Belue took the Bulldogs on a **game-winning** 17-play, 95 yard drive in 7:45. Herschel Walker scores on 1-yard run with 2:31 left to play. **Final: Georgia 26, Florida 21.**

94 Yards: UGA vs. Purdue, Jan. 1, 2000 in Tampa

Georgia trailed 25-0 at one point and 25-10 at the half. Down 25-18 with 7:28 left Quincy Carter led the Bulldogs on a 13 play 94-yard TD drive in 6:09 to tie the game at 25 on an eight yard pass to Randy McMichael. Georgia won the game in OT. **Final: Georgia 28, Purdue 25**

93 Yards: UGA vs. Florida, Nov. 8, 1980, in Jacksonville

Down 21-20 with 1:35 left, Buck Belue hit Lindsay Scott on 93-yard TD pass with 1:04 to play to climax 3-play, 93-yard **game-winning** drive.

Final: Georgia 26, Florida 21.

84 Yards: UGA vs. Ga. Tech, Dec. 2, 1978, in Athens

Down 28-21 with 5:52 left in the game, Buck Belue led the Bulldogs on a 9-play, 84 yard **game-winning drive** in 3:37. Belue hit Amp Arnold on 42-yard TD pass with 2:24 left. Arnold scored two point conversation on pitch from Belue. **Final: Georgia 29, Georgia Tech 28.**

75 Yards: UGA vs. Alabama, Sept. 18, 1965, in Athens

Down 17-10 with three minutes to play, QB Kirby Moore led Georgia on a twoplay, 75-yard game-winning drive and two-point conversion. On second and eight from the Georgia 27-yard line, he completed the "flea-flicker" pass to end Pat Hodgson, who lateraled to HB Bob Taylor, who streaked down the sideline for a 73-yard TD with 2:08 to play. Moore completed a two-point conversion pass to Hodgson to give Georgia the win over the defending national champions. **Final: Georgia 18, Alabama 17.**

65 Yards: UGA vs. Ga. Tech, Nov. 25, 1971, in Atlanta

Down 24-21 with 1:29 left in the game, Andy Johnson took the Bulldogs on a **game-winning drive** of 65 yards in 11 plays and 1:15. RB Jimmy Poulos scored with :14 left to play. **Final: Georgia 28, Georgia Tech 24.**

65 Yards: UGA vs. Ga. Tech, Nov. 29, 1997, in Atlanta

Down 24-21 with :48 left in the game, QB Mike Bobo engineered a four-play, 65-yard **game-winning** drive in 40 seconds. Bobo hit WR Corey Allen with an eight-yard TD pass with :08 to play. Two-point conversion attempt failed. **Final: Georgia 27, Georgia Tech 24.**

69 Yards: UGA vs. Tennessee, Oct. 6, 2001, in Knoxville

Down 24-20 with 44 seconds to play David Greene led the Bulldogs on a 59-yard game winning touchdown drive in 37 seconds highlighted by a 6-yard pass to Verron Haynes with 5 seconds to go. It was Georgia's first win in Knoxville since 1980.

Final: Georgia 26, Tennessee 24.



OPPONENTS RECORDS VS. GEORGIA



Site

Mos	st Passing	ı Yards By Opposi	ng Team	1
	School	CompAttTD		S
520	Vantualry	20.50.2	10 21 00	2.4

Yds	School	CompAttTD	Date	Score	Site
528	Kentucky	39-58-2	10-21-00	34-30	Lexington
421	Kentucky	33-53-4	10-23-99	49-34	Athens
419	South Carolina	35-52-3	9-2-95	42-23	Athens

Most Passing Yards By Opposing Player

Yds	Player/School	CompAttTD	Date	Score	Site
528	Jared Lorenzen, UK	39-58-2	10-21-00	34-30	Lexington
421	Dusty Bonner UK	33-52-4	10-23-99	49-34	Athens
416	Ben Leard, Auburn	24-32-4	11-13-99	21-38	Athens
408	Kerwin Bell, Florida	33-49-0	9-9-85	24-3	Jacksonville
408	Ryan Mallett, Arkansa	ıs 21-39-0	9-19-09	52-41	Fayetteville
407	Rex Grossman, Florid	a 35-27-2	10-27-01	10-24	Jacksonville

Most Passing TDs By Opposing Player

TDs	Player/School	CompAttYds	Date	Score	Site
5	Danny Wuerffel, Florida	14-17-242	10-28-95	17-52	Athens
5	Ryan Mallett, Arkansas	21-39-408	9-19-09	52-41	Fayetteville
4	by seven different players	2			-

Most Rushing Yards By Opposing Team

Yds	School	Rushes-TDs	Date	Score	Site
430	Auburn	63-3	11-18-78	22-22	Auburn
418	Florida	60-5	11-1-14	20-38	Jacksonville
415	Vanderbilt	71-4	10-15-94	30-43	Athens
411	Georgia Tech	77-5	11-27-10	42-34	Athens
409	Georgia Tech	56-5	11-29-08	42-45	Athens

Most Rushing Yards By Opposing Player

Yds	Player/School	Rushes-TDs	Date	Score	Site
250	Joe Cribbs, Auburn	34-2	11-18-78	22-22	Auburn
232	Jamal Lewis, Tennessee	22-0	10-11-97	13-38	Knoxville
230	Paul Gipson, Houston	37-1	11-02-68	10-10	Athens

Most Rushing TDs By Opposing Player

TDs	Player/School	Rushes/Yds	Date	Score	Site
4	James Stewart, Tennessee	24/211	9-10-94	23-41	Athens
3	Onterio McCalebb, Auburn	12/71	11-13-10	31-49	Auburn
3	Randall Cobb, Kentucky	18/82	11-8-08	42-38	Lexington
3	Tim Tebow, Florida	12/45	11-1-08	10-49	Jacksonville
3	Arian Foster, Tennessee	17/98	10-6-07	14-35	Knoxville
3	Steve Slaton, W. Virginia	26/204	1-2-06	35-38	Atlanta
3	Derek Watson, S. Carolina	20/106	9-9-00	10-21	Columbia
3	James Bostic, Auburn	19/183	11-13-93	28-42	Athens

Most Receptions By Opposing Player

Rec.	Player/School	Yards-TD's	Date	Score	Site
17	Keith Edwards, Vanderbilt	141-0	10-15-83	20-13	Nashville
13	Brad Gaines, Vanderbilt	168-0	10-21-89	35-16	Nashville
12	Andrew Peacock, App. St.	90-0	11-09-13	45-6	Athens
12	Carlos Perez, Florida	76-0	11-02-02	13-20	Jacksonville

Most Receiving Yards By Opposing Player

Yds	Player, School	RecTD's	Date	Score	Site
252	Andre Rison, Mich. St.	9-3	1-1-89	34-27	Jacksonville
249	Ronnie Danniels, Auburn	9-2	11-13-99	21-38	Athens
183	Tyrone Young, Florida	10-0	11-8-80	26-21	Jacksonville
181	Wesley Walker, Cal	4-2	9-11-76	36-24	Athens
173	Toderick Malone, Alabama	8-2	10-1-94	28-29	Tuscaloosa

Most Receiving TDs By Opposing Player

TDs 4 3	Player/School J. Whalen/Kentucky by several players	RecYards 10-151	Date 10-23-99	Score 49-34	Sit Ather
Most	t Points by Op	ponent in a	a Win		
Points	Opponent	Score	Year	Site	
60	Southern California	60-0	1931	Los Angeles	

1 Omts	Орронені	Score	Itai	Site	
60	Southern California	60-0	1931	Los Angeles	
55	North Carolina	55-0	1900	Raleigh	
52	Florida	52-14	1994	Gainesville	
52	Florida	52-17	1995	Athens	
51	Ga. Tech	51-48 (OT)	1999	Atlanta	
51	Tennessee	51-33	2006	Athens	

Most Points by Opponent in a Loss

Points	Opponent	Score	Year	Site
49	Auburn	56-49 (4OT)	1996	Auburn
44	Tennessee	51-44	2012	Athens
41	LSU	44-41	2013	Athens
41	Arkansas	52-41	2009	Fayetteville
38	LSU/Kentucky	52-38/42-38	2008	Baton Rouge/Lexington

Most Points by Georgia in a Loss

Points	Opponent	Score	Year	Site
48	Georgia Tech	51-48 (OT)	1999	Atlanta
42	South Carolina	45-42	2011	Athens
42	Georgia Tech	45-42	2008	Athens
38	Auburn	43-38	2013	Auburn, Ala.
35	Clemson	38-35	2013	Clemson, S.C.
35	West Virginia	38-35	2006	Atlanta

Longest Touchdown Plays Against Georgia

95 yards: Jessie Fatherree, LSU (1935); LSU 13-0 in Athens

99 yards: Tommy Armstrong to Quincy Enuwa, Nebraska (2014); Nebraska 24-19 in Jacksonville, Fla. (2014 Gator Bowl)

Interception Return

98 yards: John Liptak, Auburn (1947); Georgia 28-6 in Columbus, Ga.

Kickoff Return

100 yards: Several times, Most Recent: Leonard Scott, Tennessee (1999); UT 37-20 in Knoxville, Tenn.

Punt Return

96 yards: John Hovious, Ole Miss (1940); Ole Miss 28-14 in Athens

Return of a Field Goal Attempt

100 yards: Richie Luzzi, Clemson (1968) on a 47-yard att.; Georgia 31-13 in Athens

Longest Field Goal Against Georgia

59 yards: Cloyce Hinton, Ole Miss (1969); Ole Miss 25-18 in Jackson, Miss.

LARGEST MARGINS OF VICTORY

Margin	Year	Opponent	Score
108	1913	Ala. Presbyterian	108-0
101	1910	Locust Grove	101-0
81	1941	@ Mercer	81-0
79	1910	Gordon	79-0
76	1958	Citadel	76-0
75	1942	Florida (Jacksonville)	75-0
69	1922	Newberry	82-13
67	1943	Tennessee Tech	67-0
67	1944	Presbyterian	67-0
66	1894	@ Augusta AC	66-0
66	2014	Troy	66-0
64	1994	NE Louisiana	70-6
64	1915	Dahlonega	64-0
63	1946	@ Furman	70-7

LARGEST MARGINS OF DEFEAT

Margin	Year	OpponentScore
60	1931	© Southern California60-0
55	1900	vs. North Carolina (Raleigh)55-0
48	1943	@ Georgia Tech48-0
47	1901	@ Sewanee47-0
47	1901	@ Vanderbilt47-0
46	1905	@ Georgia Tech46-0
44	1898	vs. North Carolina (Macon)44-0
44	1900	vs. Auburn (Atlanta)44-0
44	1944	Georgia Tech44-0
42	1951	@ Georgia Tech48-6
40	1923	@ Yale40-0
40	1936	@ LSU47-7
40	1996	vs. Florida (Jacksonville)47-7
39	2008	vs. Florida (Jacksonville)49-10





FOURTH-QUARTER COMEBACKS



Georgia pulls it out when tied or trailing...

	Opponent (Site)	Start of 4th	Big Winning Play	Clock	<u>Fi</u>
2	UCLA (Pasadena) Furman (H)	0-0 0-0	Red Boyd blocked punt for Rose Bowl safety		
•	LSU (H)	0-0 0-0	Johnny Rauch 22-yard pass to Dan Edwards		
ı	Clemson (H)	7-7	Jimmy Harper 32-yard pass to Jimmy Williams	7:30	1
	Vanderbilt (H)	14-13	Joe Graff 24-yard field goal		
	Vanderbilt (H) Florida State (H)	13-0 0-0	Dick Young 1-yard run (Joe Comfort PAT)		
	Alabama (Birmingham)	7-7	Ken Cooper 39-yard field goal	10:57	16
	Auburn (H)	13-7	Fran Tarkenton championship-clinching 13-yard pass to Bill Herron (Pennington PAT)		
	Mississippi State (H)	17-14	Durward Pennington 25-yard field goal	0:08	20
	Georgia Tech (H)	6-0	Bill Godfrey 2-yard plunge (Pennington PAT) (Butts' final game, Pat Dye blocked GT PAT)	14:26	17
	South Carolina (H) Mississippi State (Atlanta)	7-3 7-3	Bill McKenney 2-yard run	6:49	Γ
	Auburn (A)	14-14	Bill McCullough booming 48-yard field goal	13:52	30
	Florida (Jax.)	7-0	Bobby Etter 5-yard scoop and run off fumbled snap on field goal attempt	8:25	1
	Alabama (H)	17-10	Kirby Moore to Pat Hodgson to Bob Taylor 73-yard flea flicker (Moore to Hodgson on 2-point pass)		
	Michigan (A) North Carolina (A)	7-6 35-21	Preston Ridlehuber 10-yard pass to Pat Hodgson Preston Ridlehuber 31-yard dash off tackle		
	Mississippi State (Jackson)	33-21 17-17	Bobby Etter 19-yard field goal		
	South Carolina (A)	0-0	Kirby Moore 6-yard spring	5:27	
	Kentucky (H)	15-14	Lynn Hughes 10-yard jaunt		
	Florida (Jax.)	10-10	Lynn Hughes spectacular 39-yard INT return		
	Clemson (A) South Carolina (A)	17-17 20-14	Kent Lawrence 14-yard dash		
	Ole Miss (H)	7-6	Kent Lawrence 7-yard run		
	South Carolina (H)	34-32	Paul Gilbert 10-yard run (Dogs down 21-3 in 2nd Q)		
	Auburn (A)	17-17	Ricky Lake 4-yard run	12:07	3
	Tulane (H) Georgia Tech (A)	7-7 24-21	Ricky Lake 2-yard run		
	Ole Miss (Jackson)	24-21 13-7	Andy Johnson 1-yard run (Kim Braswell PAT)		
	Florida (Jax.)	7-0	Kim Braswell 37-yard field goal	0:50	
	Tennessee (A)	31-21	Andy Johnson 8-yard dash on a bounce	1:09	3
	Vanderbilt (H)	31-31	Matt Robinson 1-yard run (Appleby run)		
	Florida (Jax.) Richmond (H)	10-9 24-21	Horace King 5-yard run (Appleby run)		
	Florida (Jax.)	7-3	Richard Appleby 80-yard bomb to Gene Washington	3:12	
	Florida (Jax.)	27-27	Ray Goff 5-yard run (Dogs down 27-13 at Half)	12:42	4
	Georgia Tech (H)	10-10	Allan Leavitt 33-yard field goal to clinch 10-1	0:05	1
	South Carolina (H) Vanderbilt (A)	13-12 13-10	Rex Robinson 22-yard field goal (Dooley's 100th Win) Jeff Pyburn 4-yard run on option keeper	6:33	1
	Baylor (H)	7-6	Willie McClendon 16-yard run		
	Kentucky (A)	16-7	Rex Robinson "Yeah!, Yeah!", Yeah!" 29-yard field goal	0:03	1
	Georgia Tech (H)	28-21	Buck Belue 42-yard pass to Amp Arnold; (Arnold 2-point run)	2:24	2
	Ole Miss (A)	21-17	Buck Belue 19-yard pass to Norris Brown		
	Tennessee (A) Florida (Jax.)	15-9 21-20	H. Walker 9-yard sweep (Rex Robinson PAT)		
	Florida (Jax.)	21-20	Herschel Walker 1-yard dive (17-play, 95-yard drive)	2:31	2
	BYU (H)	14-7	Kevin Butler 44-yard field goal	1:11	1
	Mississippi State (A)	22-22	John Lastinger 1-yard sneak		
	Vanderbilt (H) Auburn (A)	13-10 14-13	Barry Young 7-yard run		
	Auburn (A) Florida (Jax.)	9-3	Herschel Walker 3-yard run Barry Young 1-yard run (16-p, 99-yard drive)		
	Texas (Dallas)	9-3	John Lastinger 17-yard burst to glory	3:22	
	Clemson (H)	23-23	Kevin Butler Sanford-shaking 60-yard field goal	0:11	2
	Ole Miss (H)	12-10	Cleveland Gary 6-yard run		
	Clemson (A) Georgia Tech (H)	13-10 24-21	Peter Anderson recovered fumble in end zone		
	Georgia Tech (H) Kentucky (H)	24-21 14-10	Lars Tate 5-yard run		
	Arkansas (Liberty)	17-7	John Kasay 39-yard Liberty-winning field goal	0:00	2
	Mississippi State (A)	35-35	Tim Worley 26-yard run	0:17	4
	Southern Miss (H)	17-12 16-6	Larry Ware 5-yard run		
	Alabama (H) East Carolina (H)	16-6 10-3	John Kasay 40-yard held goal		
	Ohio State (Citrus)	14-14	Frank Harvey 1-yard run		
	Kentucky (H)	28-27	Eric Zeier 8-yard pass to Shannon Mitchell	13:17	3
	Kentucky (A)	30-27	Eric Zeier 28-yard pass to Háson Graham		
	Georgia Tech (A) Texas Tech (H)	14-7 6-0	Kanon Parkman, 34-yard field goal		
	Auburn (A)	14-28	Mike Bobo 30-yard pass to Juan Daniels (Donnan's first UGA win) Mike Bobo 30-yard pas to Corey Allen (1st SEC OT game)		
	Georgia Tech (A)	24-21	Mike Bobo 8-yard pass to Corey Allen	80:	2
	Virginia (Peach)	27-21	Olandis Gary 2-yard run		
	LSU (H)	16-13	LB Will Witherspoon deflects two-point pass attempt		
	Vanderbilt (A) Ole Miss (A)	17-3 17-9	Quincy Carter 25-yard TD pass to Patrick Pass to take lead 20-17	8:58 5:24	2
	Purdue (Outback)	25-18	Quincy Carter 8-yard pass to Randy McMichael to tie 25-25 and send into OT		
	Tennessee (A)	24-20	David Greene 6-yard pass to Verron Haynes caps a 39 second drive	0.05	2
	Kentucky (H)	29-29	David Greene 56-yard TD pass to Fred Gibson to start the 4th quarter		
	Clemson (H) Alabama (A)	28-28 25-24	Billy Bennett 43-yard field goal Billy Bennett 32-yard field goal	5:19 0:29	
	Alabama (A) Auburn (A)	21-17	David Greene 19-yard pass to Michael Johnson on 4th and 15		
	UAB (H)	13-13	Billy Bennett 31-yard field goal	12:57	1
	Purdue (Capital One)	27-27	Kregg Lumpkin 1-yard run; Tony Taylor interception ends Purdue's OT possession	:00:	3
	South Constinu (A)	16.12	Georgia never trailed in regulation but Purdue tied the game on a FG with :49 left in the fourth quarter David Greene 22-vard to Reggie Brown completes rally from 16-0 deficit	0.50	_
	South Carolina (A) Georgia Tech (A)	16-13 7-7	David Greene 22-yard to Reggie Brown completes rally from 16-0 deficit		
	Colorado (H)	0-13	Joe Cox 20-yard pass to Martrez Milner completes rally		
	Georgia Tech (H)	7-12	Matthew Stafford 4-yard pass to Mohamed Massaquoi answers Tech TD with 8:50 left	1:45	1
	Virginia Tech (Chick-fil-A)	13-21	Brannan Southerland 1-yard run caps 28 unanswered as Dogs rally from 21-3 deficit at half		
	Alabama (A)	20-23*	* OT Score Matthew Stafford 25-yard pass to Mikey Henderson on first play of offense in OT	:00	2
	Vanderbilt (A)	14-17	Georgia never trailed in regulation but fell behind in OT after Alabama kicked FG on its possession Brandon Coutu 37-yard field goal	.00	7
	Kentucky (A)	35-38	Matthew Stafford 11-yard pass to A.J. Greene gives Dogs lead; Demarcus Dobbs interception seals it		
	Auburn (A)	13-10	Matthew Stafford 17-yard pass to A.J. Greene	8:24	1
	Arizona State (H)	17-14	Blair Walsh 37-yard field goal as time expired; second of two fourth-quarter FGs by Walsh		
	Auburn (H)	24-24	Caleb King 23-yard TD run; Rambo PBU helps thwart AU drive		
	Florida (Jax.) Nebraska (Capital One)	20-17 31-31	Richard Samuel 4-yard TD run; Defense blanks Gators final 13:18, allowing only 7 yards of offense		
	LSU (H)	34-27	Trailed #6 LSU 41-37 with 4:14 left; Aaron Murray 25-yard TD pass to Justin Scott Wesley		
	Tennessee (A)	17-17	Aaron Murray 2-yard TD pass to Rantavious Wooten with 5 sec. left in reg.; Marshall Morgan 42-yd FG in OT		
	Georgia Tech (A)	20-17	Trailed 20-0 in the 2nd quarter and 34-27 in OT; Todd Gurley 25-yard rushing TD in second OT		

2015 GEORGIA BULLDOGS



GEORGIA VS. RANKED OPPONENTS



1936-2014, Associated Press Poll Overall: 95-129-8 (232 games)

	lome.	34-47-2; Away: 26-49-4; Neutral:	35-33-2
Date		Game	
1936-Nov. 21 1939-Oct. 28	T L	GEORGIA 7, #3 Fordham 7 #19 NYU 14, GEORGIA 13	
1941-Oct. 18	W	GEORGIA 7, #20 Columbia 3	
1942 -Oct. 31	W	#2 GEORGIA 21, #3 Alabama 10	
-Nov. 28	W	#5 GEORGIA 34, #2 Ga. Tech 0	
-Jan. 1	W	#2 GEORGIA 9, #13 UCLA 0	
1943-Nov. 27	L	#14 Ga. Tech 48, GEORGIA 0	
1944-Nov. 4 1945-Oct. 27	W L	GEORGIA 14, #19 Alabama 7 #6 Alabama, 28, GEORGIA 14	
-Jan. 1	W	#18 GEORGIA 20, #17 Tulsa 6	
1946 -Oct. 12	W	#8 GEORGIA 28, #19 Kentucky 13	,
-Nov. 2	W	#5 GEORGIA 14, #15 Alabama 0	ATHENS
-Nov. 30	W	#3 GEORGIA 35, #7 Ga. Tech 7	
-Jan. 1	W	#3 GEORGIA 20, #9 UNC 10	
1947-Nov. 29 1949-Oct. 8	L L	#9 Ga. Tech 7, GEORGIA 0 #15 Kentucky 25, GEORGIA 0	
1950-Sept. 23		GEORGIA 27, #15 Maryland 7	
-Oct. 7	T	GEORGIA 0, #11 UNC 0	
1951- Oct. 13	L	#10 Maryland 43, GEORGIA 7	
-Dec. 1	L	#6 Ga. Tech 48, GEORGIA 6	
1952-Oct. 11	L L	#4 Maryland 37, #19 GEORGIA 0	
-Nov. 1 -Nov. 29	L L	#19 Alabama 34, GEORGIA 19 #3 Ga. Tech 23, GEORGIA 9	
1953-Oct. 10	L	#4 Maryland 40, GEORGIA 13	
-Nov. 14	Ĺ	#20 Auburn 39, GEORGIA 18	
-Nov. 28	L	#10 Ga. Tech 28, GEORGIA 12	Atlanta
1955-Sept. 17		#15 Ole Miss 26, GEORGIA 13	
-Nov. 12	L	#12 Auburn 16, GEORGIA 13	
-Nov. 26 1956- Oct. 19	L T	#9 Ga. Tech 21, GEORGIA 3 GEORGIA 7, #11 Miami, Fla. 7	
-Nov. 1	L	#13 Florida 28, GEORGIA 0	
-Dec. 1	Ĺ	#4 Ga. Tech 35, GEORGIA 0	
1957-Oct. 5	L	#10 Michigan 26, GEORGIA 0	Ann Arbor, Mich.
-Oct. 19	L	#15 Navy 27, GEORGIA 14	
-Nov. 16	L	#3 Auburn 6, GEORGIA 0	
1958-Sept. 20 -Nov. 8	L L	#11 Texas 13, GEORGIA 8 #19 Florida 7, GEORGIA 6	
-Nov. 15	L	#4 Auburn 21, Georgia 6	
1959-Oct. 3	L	#16 S. Carolina 30, #13 GEORGIA 14	
-Nov. 14	W	#12 GEORGIA 14, #8 Auburn 13	
1960- Jan. 1	W	#6 GEORGIA, 14, #18 Missouri 0	
-Nov. 12	L	#10 Auburn 9, GEORGIA 6	
1961-Sept. 23 1962-Sept. 22		#3 Alabama 32, GEORGIA 6 #3 Alabama 35, GEORGIA 0	
1963-Sept. 21		#3 Alabama 32, GEORGIA 7	
-Nov. 16	L	#9 Auburn 14, GEORGIA 0	
1964- Sept. 19		#6 Alabama 31, GEORGIA 3	
-Oct. 17	L	#10 Fla. State 17, GEORGIA 14	
-Nov. 7 1965- Sept. 18	W	GEORGIA 14, #9 Florida 7 GEORGIA 18, #5 Alabama 17	
-Oct. 2	W	#10 GEORGIA 15, #7 Michigan 7	
1966- Nov. 5	W	GEORGIA 27, #7 Florida 10	Jacksonville, Fla.
-Nov. 26	W	#7 GEORGIA 23, #5 Ga. Tech 14	
-Dec. 31	W	#4 GEORGIA 24, #10 SMU 9	
1968-Sept. 14		GEORGIA 17, #9 Tennessee 17	
-Oct. 12 -Nov. 2	W T	#17 GEORGIA 21, #13 Ole Miss 7 #7 GEORGIA 10, #15 Houston 10	
-Nov. 16	W	#5 GEORGIA 17, #12 Auburn 3	
-Jan. 1	L	#9 Arkansas 16, #4 GEORGIA 2	
1969 -Nov. 1	L	#3 Tennessee 17, #11 GEORGIA 3,	
-Nov. 8	T	#16 GEORGIA 13, #13 Florida 13	
-Nov. 15	L	#11 Auburn 16, #16 GEORGIA 3	
-Dec. 20 1970-Oct. 10	L L	#14 Nebraska 45, GEORGIA 6 #5 Ole Miss 31, GEORGIA 21	
-Nov. 14	W	GEORGIA 31, #8 Auburn 17	
-Nov. 28	L	#16 Ga. Tech 17, GEORGIA 7	ATHENS
. 1971- Nov. 13		#6 Auburn 35, #7 GEORGIA 20	
1972- Oct. 7	L	#4 Alabama 25, GEORGIA 7	
-Nov. 4 -Nov. 18	L L	#13 Tennessee 14, GEORGIA 0 #11 Auburn 27, GEORGIA 10	
-Nov. 18 1973-Sept. 29		GEORGIA 31, #19 N.C. State 12	
-Oct. 6	Ľ	#3 Alabama 28, GEORGIA 14	
-Nov. 3	W	GEORGIA 35, #11 Tennessee 31	Knoxville, Tenn.
-Dec. 28	W	GEORGIA 17, #18 Maryland 16	
1974-Nov. 9	W	GEORGIA 17, #6 Florida 16	
-Nov. 16 -Dec. 20	L L	GEORGIA 13, #7 Auburn 17 #15 Miami (Ohio) 21, GEORGIA 10)	
1975-Nov. 8	W	GEORGIA 10, #11 Florida 7	Jacksonville, Fla.
-Jan. 1	Ľ	#18 Arkansas 31, #12 GEORGIA 10	

1976-Sept. 11 -Oct. 2 -Oct. 30 -Nov. 6	W W W	#16 GEORGIA 36, #15 California 24 #6 GEORGIA 21, #10 Alabama 0 #7 GEORGIA 31, #20 Cincinnati 17	ATHENS
-Oct. 30 -Nov. 6	W		
-Nov. 6		#7 GEORGIA 31, #20 Cincinnati 17	ATHENIC
	337		AI DENS
T 1	W	#7 GEORGIA 41, #10 Florida 27	Jacksonville, Fla.
<i>-</i> Jan. 1	L	#1 Pittsburgh 27, #5 GEORGIA 3	\$New Orleans, La.
1977-Oct. 1	L	#10 Alabama 18, GEORGIA 10	Tuscaloosa, Ala.
-Oct. 22	L	#8 Kentucky 33, GEORGIA 0	
1978-Oct. 14	W	GEORGIA 24, #11 LSU 17	
1979-Oct. 13	W	GEORGIA 21, #13 LSU 14	
-Nov. 17	L	#15 Auburn 33, GEORGIA 13	
1980- Nov. 1	W	#4 GEORGIA 13, #14 S. Carolina 10	
-Nov. 8	w	#2 GEORGIA 26, #20 Florida 21	
-Jan. 1	w	#1 GEORGIA 17, #7 Notre Dame 10	
1981-Jan. 1	Ľ	#10 Pittsburgh 24, #2 GEORGIA 20	
1982-Sept. 6	W	#6 GEORGIA 13, #11 Clemson 7	
-Nov. 6	W	#3 GEORGIA 44. #20 Florida 0	
-Jan. 1	L	#2 Penn State 27, #1 GEORGIA 23	
1983- Sept. 3	W	#15 GEORGIA 19, #20 UCLA 8	
-Nov. 5	W	#4 GEORGIA 10, #9 Florida 9	
-Nov. 12	L	#3 Auburn 13, #4 GEORGIA 7	
<i>-</i> Jan. 2	W	#7 GEORGIA 10, #2 Texas 9	
1984-Sept. 22	W	#20 GEORGIA 26, #2 Clemson 23	
-Nov. 10	L	#10 Florida 27, #8 GEORGIA 0	Jacksonville, Fla.
-Nov. 17	L	#18 Auburn 21, #15 GEORGIA 12	Auburn, Ala.
-Dec. 22	T	GEORGIA 17, #15 Florida State 17	
1985-Nov. 9	W	#17 GEORGIA 24, #1 Florida 3	
-Nov. 16	L	#14 Auburn 24, #12 GEORGIA 10	
1986-Oct. 11	L	GEORGIA 14, #16 LSU 23	
-Nov. 15	W	GEORGIA 20, #8 Auburn 16	
1987- Sept. 19	Ľ	#8 Clemson 21, #18 GEORGIA 20	
-Oct. 10	L	#7 LSU 26, #16 GEORGIA 23	
-Nov. 7	W	#10 GEORGIA 23, #17 Florida 10	
-Nov. 14	L	#12 Auburn 27, #8 GEORGIA 11	
	W	#12 GEORGIA 28, #18 Tennessee 17	
1988-Sept. 3		*	
-Sept. 24	L	#14 S. Carolina 23, #6 GEORGIA 10	
-Nov. 12	L	#9 Auburn 20, #17 GEORGIA 10	
1989-Oct. 7	L	#6 Tennessee 17, GEORGIA 14	
-Nov. 11	W	GEORGIA 17, #20 Florida 10	
-Nov. 18	L	#10 Auburn 20, GEORGIA 3	
1990- Oct. 6	L	#16 Clemson 34, GEORGIA 3	
-Oct. 13	L	#24 Ole Miss 28, GEORGIA 12	ATHENS
-Nov. 10	L	#10 Florida 38, GEORGIA 7	Jacksonville, Fla.
-Nov. 17	L	#24 Auburn 33, GEORGIA 10	Auburn, Ala.
-Dec. 1	L	#2 Ga. Tech 40, GEORGIA 23	ATHENS
1991-Oct. 5	W	GEORGIA 27, #6 Clemson 12	ATHENS
-Oct. 12	W	#22 GEORGIA 37, #23 Ole Miss 17	Oxford, Miss.
-Nov. 9	L	#6 Florida 45, #23 GEORGIA 13	
1992-Sept. 12	L	#20 Tennessee 34, #14 GEORGIA 31	
-Oct. 31	L	#20 Florida 26, #7 GEORGIA 24	
-Jan. 1	W	#8 GEORGIA 21, #15 Ohio State 14	
1993-Sept. 11	Ľ	#11 Tennessee 38, #24 GEORGIA 6	
-Oct. 30	L	#9 Florida 33, GEORGIA 26	,
-Nov. 13	L	#7 Auburn 42, GEORGIA 28	
	L	#19 Tennessee 41, GEORGIA 23	
1994-Sept. 10	L		
-Oct. 1		#11 Alabama 29, GEORGIA 28	
-Oct. 29	L	#5 Florida 52, GEORGIA 14	
-Nov. 12	T	GEORGIA 23, #3 Auburn 23	
1995-Sept. 9	L	#8 Tennessee 30, GEORGIA 27	
-Sept. 30	L	#20 Alabama 31, GEORGIA 0	
-Oct. 28	L	#3 Florida 52, GEORGIA 17	
-Nov. 11	L	#20 Auburn 37, GEORGIA 31	
-Dec. 30	L	#18 Virginia 34, GEORGIA 27	
1996- Oct. 12	L	#7 Tennessee 29, GEORGIA 17	
-Nov. 2	L	#1 Florida 47, GEORGIA 7	
-Nov. 16	W	GEORGIA 56, #20 Auburn 49 (4 OT)	
1997-Oct. 11	L	#9 Tennessee 38, #13 GEORGIA 13	
-Nov. 1	W	#14 GEORGIA 37, #6 Florida 17	Jacksonville, Fla.
-Nov. 15	L	#16 Auburn 45, #7 GEORGIA 34	ATHENS
1998-Oct. 3	W	#12 GEORGIA 28, #6 LSU 27	
-Oct. 10	L	#5 Tennessee 22, #7 GEORGIA 3	
-Oct. 31	L	#6 Florida 38, #11 GEORGIA 7	
-Nov. 21	L	#17 Ga. Tech 21, #12 GEORGIA 19	
-Dec. 31	W	#19 GEORGIA 35, #13 Virginia 33	
1999-Oct. 9	L	#6 Tennessee 37, #10 GEORGIA 20	
-Oct. 30	L	#5 Florida 30, #10 GEORGIA 14	
-Oct. 30 -Nov. 20	W	#21 GEORGIA 20, #16 Ole Miss 17	
	w L	#20 Ga. Tech 51, #16 GEORGIA 48 (OT)	
		#21 GEORGIA 28, #19 Purdue 25 (OT)	
-Nov. 27	117		
-Jan. 1	W		
-Jan. 1 2000 -Oct. 7	W	#19 GEORGIA 21, #21 Tennessee 10	ATHENS
-Jan. 1 2000 -Oct. 7 -Oct. 28	W L	#19 GEORGIA 21, #21 Tennessee 10 #8 Florida 34, #13 GEORGIA 23	ATHENSJacksonville, Fla.
-Jan. 1 2000 -Oct. 7	W	#19 GEORGIA 21, #21 Tennessee 10	ATHENS Jacksonville, Fla. Auburn, Ala.





GEORGIA VS. RANKED OPPONENTS



	®			
	2001-Sept. 8	L	#21 South Carolina 14, #25 GEORGIA 9	ATHENS
	-Oct. 6	W	GEORGIA 26, #6 Tennessee 24	
	-Oct. 27	L	#6 Florida 24, #19 GEORGIA 10	
	-Nov. 10 -Nov. 24	L W	#24 Auburn 24, #19 GEORGIA 17 #19 GEORGIA 31, #21 Ga.Tech 17	
	2002-Oct. 5	w	#7 GEORGIA 27, #22 Alabama 25	
	-Oct. 12	W	#6 GEORGIA 18, #10 Tennessee 13	
	-Nov. 16 -Dec. 7	W W	#7 GEORGIA 24, #24 Auburn 21	
	-Jan 1	W	#4 GEORGIA 30, #22 Arkansas 3 #4 GEORGIA 26, #16 Florida St. 13	
	2003 -Sept. 13	W	#8 GEORGIA 31, #25 South Carolina 7,	
	-Sept. 20	L	#11 LSU 17, #7 GEORGIA 10	
	-Oct. 11 -Nov. 1	W L	#8 GEORGIA 41, #13 Tennessee 14 #23 Florida 16, #4 GEORGIA 13	
	-Dec. 5	L	#3 LSU 34, #5 GEORGIA 13	,
	2004 -Jan. 1	W	#11 GEORGIA 34, #12 Purdue 27 (OT)	
	-Oct. 2	W	#3 GEORGIA 45, #13 LSU 16	
	-Oct. 9 -Nov. 13	L L	#17 Tennessee 19, #3 GEORGIA 14 #3 Auburn 24, #8 GEORGIA 6	
	-Jan. 1	W	#8 GEORGIA 24, #16 Wisconsin 21	
	2005- Sept. 3	W	#13 GEORGIA 48, #18 Boise State 13	
	-Oct. 8 -Oct. 29	W L	#5 GEORGIA 27, #7 Tennessee 14 #16 Florida 14, #4 GEORGIA 10	
	-Nov. 12	Ĺ	#15 Auburn 31, #9 GEORGIA 30	
	-Nov. 26	W	#13 GEORGIA 14, #24 Georgia Tech 7	,
	-Dec. 3 -Jan. 2	W L	#13 GEORGIA 34, #3 LSU 14 #11 West Virginia 38, #8 GEORGIA 35	
	2006-Oct. 7	L	#13 Tennessee 51, #10 GEORGIA 33	
	-Oct. 28	L	#9 Florida 21, GEORGIA 14	Jacksonville, Fla.
	-Nov. 11	W	GEORGIA 37, #5 Auburn 15	
N	-Nov. 25 -Dec. 30	W W	GEORGIA 15, #16 Georgia Tech 12 GEORGIA 31, #14 Virginia Tech 24	
U	2007-Sept. 22	W	#22 GEORGIA 26, #16 Alabama 23 (OT)	
A	-Oct. 27	W	#20 GEORGIA 42, #9 Florida 30	
	-Nov. 10 -Nov. 17	W W	#10 GEORGIA 45, #18 Auburn 20 #8 GEORGIA 24, #22 Kentucky 13	
	2008- Jan. 1	w	#4 GEORGIA 41, #10 Hawaii 10	
	-Sept. 27	L	#8 Alabama 41, #3 GEORGIA 30	
	-Oct. 18 -Oct. 25	W W	#10 GEORGIA 24, #22 Vanderbilt 14 #9 GEORGIA 52, #11 LSU 38	
EORGIA BULLDOGS	-Nov. 1	Ľ	#5 Florida 49, #8 GEORGIA 10	
	-Nov. 29	L	#18 Ga. Tech 45, #13 GEORGIA 42	
	2009 -Jan. 1 -Sept. 5	W L	#15 GEORGIA 24, #18 Michigan State 12 #9 Oklahoma State 24, #13 GEORGIA 10	
4	-Oct. 3	L	#4 LSU 20, #18 GEORGIA 13	
T	-Oct. 31	L	#1 Florida 41, GEORGIA 17	
~	-Nov. 28 2010 -Sept. 11	W L	GEORGIA 30, #7 Georgia Tech 24 #24 South Carolina 17, #22 GEORGIA 6	
	-Sept. 18	L	#12 Arkansas 31, GEORGIA 24	
	-Nov. 13	L	#2 Auburn 49, GEORGIA 31	
	2011 -Sept. 3 -Sept. 10	L L	#5 Boise State 34, #19 GEORGIA 21 #12 South Carolina 45, GEORGIA 42	
U	-Nov. 12	W	#14 GEORGIA 45, #24 Auburn 7	
LO	-Nov. 26	W	#13 GEORGIA 31, #25 Ga. Tech 17	Atlanta, Ga.
-	-Dec. 3 2012 -Jan. 2	L L	#1 LSU 42, #12 GEORGIA 10	
	-Oct. 6	L	#12 Michigan State 33, GEORGIA 30 (OT) #6 South Carolina 35, #5 GEORGIA 7	
2	-Oct. 27	W	#12 GEORGIA 17, #3 Florida 9	Jacksonville, Fla.
	-Dec. 1 2013-Jan. 1	L W	#2 Alabama 32, #3 GEORGIA 28 #6 GEORGIA 45, #23 Nebraska 31	
	-Aug. 31	L	#8 Clemson 38, #5 GEORGIA 35	
	-Sept. 7	W	#11 GEORGIA 41, #6 South Carolina 30	ATHENS
1	-Sept. 28 -Oct. 12	W L	#9 GEORGIA 44, #6 LSU 41 #25 Missouri 41, #7 GEORGIA 26	
	-Nov. 16	L	#7 Auburn 43, #25 GEORGIA 38	
	2014-Aug. 30	W	#12 GEORGIA 45, #16 Clemson 21	ATHENS
	-Sept. 13	L	#24 South Carolina 38, #6 GEORGIA 35 #13 GEORGIA 34, #23 Missouri 0	
	-Oct. 11 -Nov. 15	W W	#16 GEORGIA 34, #9 Auburn 7	
	-Nov. 29	Ĺ	#15 Georgia Tech 30, #8 GEORGIA 24 (OT)	ATHENS
	-Dec. 30	W	#13 GEORGIA 37, #21 Louisville 14	Charlotte, N.C.
			vs. No. 1 TEAM (1-4)	
	Date		Res. Game	
	1977-Jan. 1 1985-Nov. 9		#1 Pittsburgh 27, #5 GEORGIA 3 V #17 GEORGIA 24, #1 Florida 3	
	1996-Nov. 2		#1 Florida 47, GEORGIA 7	
	2009- Oct. 31		#1 Florida 41, GEORGIA 17	
	2011- Dec. 3		#1 LSU 42, #12 GEORGIA 10	
		vin	s Over Ranked Opponents	s (95)
	Date Oct. 18, 1941		Game Site GEORGIA 7, #20 Columbia 3	New York N Y
	Oct. 31, 1942	#.	2 GEORGIA 21, #3 Alabama 10	Atlanta
	Nov. 28, 1942		5 GEORGIA 34, #2 Ga. Tech 0	
	Jan. 1, 1943 Nov. 4, 1944		2 GEORGIA 9, #13 UCLA 0 EORGIA 14, #19 Alabama 7	
	Jan. 1, 1946		18 GEORGIA 20, #17 Tulsa 6	

Oct. 12, 1946	#8 GEORGIA 28, #19 Kentucky 13	ATHENS
Nov. 2, 1946	#5 GEORGIA 14, #15 Alabama 0	
Nov. 30, 1946	#3 GEORGIA 35, #7 Ga. Tech 7	
Jan. 1, 1947	#3 GEORGIA 20, #9 UNC 10	
Sept. 23, 1950	GEORGIA 27, #15 Maryland 7	
Nov. 14, 1959	#12 GEORGIA 14, #8 Auburn 13	ATHENS
Dec. 1, 1960	#6 GEORGIA, 14, #18 Missouri 0	+Miami, Fla.
Nov. 7, 1964	GEORGIA 14, #9 Florida 7	
Sept. 18, 1965	GEORGIA 18, #5 Alabama 17	
Oct. 2, 1965	#10 GEORGIA 15, #7 Michigan 7	
Nov. 5, 1966	GEORGIA 27, #7 Florida 10	
Nov. 26, 1966	#7 GEORGIA 23, #5 Ga. Tech 14	
Dec. 31, 1966	#4 GEORGIA 24, #10 SMU 9	
Oct. 12, 1968	#17 GEORGIA 21, #13 Ole Miss 7	
Nov. 16, 1968	#5 GEORGIA 17, #12 Auburn 3	Auburn, Ala.
Nov. 14, 1970	GEORGIA 31, #8 Auburn 17	Auburn, Ala.
Sept. 29, 1973	GEORGIA 31, #19 N.C. State 12	ATHENS
Nov. 3, 1973	GEORGIA 35, #11 Tennessee 31	
Dec. 28, 1973	GEORGIA 17, #18 Maryland 16	
Nov. 9, 1974	GEORGIA 17, #16 Wal ylalid 16GEORGIA 17, #6 Florida 16	Atlanta
	CEODCIA 10, #11 Flacida 7	Jacksonvine, Fla.
Nov. 8, 1975	GEORGIA 10, #11 Florida 7	Jacksonville, Fla.
Sept. 11, 1976	#16 GEORGIA 36, #15 California 24	
Oct. 2, 1976	#6 GEORGIA 21, #10 Alabama 0	
Oct. 30, 1976	#7 GEORGIA 31, #20 Cincinnati 17	ATHENS
Nov. 6, 1976	#7 GEORGIA 41, #10 Florida 27	Jacksonville, Fla.
Oct. 14, 1978	GEORGIA 24, #11 LSU 17	
Oct. 13, 1979	GEORGIA 21, #13 LSU 14	
Nov. 1, 1980	#4 GEORGIA 13, #14 S. Carolina 10	
Nov. 8, 1980	#2 GEORGIA 26, #20 Florida 21	
Jan. 1, 1981	#1 GEORGIA 17, #7 Notre Dame 10	
Sept. 6, 1982	#6 GEORGIA 13, #16 Clemson 7	
Nov. 6, 1982	#3 GEORGIA 44, #20 Florida 0	
Sept. 3, 1983	#15 GEORGIA 19, #20 UCLA 8	
Nov. 5, 1983	#4 GEORGIA 10, #9 Florida 9	Jacksonville, Fla.
Jan. 2, 1984	#7 GEORGIA 10, #2 Texas 9	@Dallas, Texas
Sept. 22, 1984	#20 GEORGIA 26, #2 Clemson 23	
Nov. 9, 1985	#17 GEORGIA 24, #1 Florida 3	
Nov. 15, 1986	GEORGIA 20, #8 Auburn 16	
	#10 GEORGIA 23, #17 Florida 10	
Nov. 7, 1987		
Sept. 3, 1988	#12 GEORGIA 28, #18 Tennessee 17	
Nov. 11, 1989	GEORGIA 17, #20 Florida 10	Jacksonville, Fla.
Oct. 5, 1991	GEORGIA 27, #6 Clemson 12	
Oct. 12, 1991	#22 GEORGIA 37, #23 Ole Miss 17	
Jan. 1, 1993	#8 GEORGIA 21, #15 Ohio State 14	&Orlando, Fla.
Nov. 16, 1996	GEORGIA 56, #20 Auburn 49 (4 OT)	Auburn, Ala.
Nov. 1, 1997	#14 GEORGIA 37, #6 Florida 17	
Oct. 3, 1998	#12 GEORGIA 28, #6 LSU 27	
Dec. 31, 1998	#19 GEORGIA 35, #13 Virginia 33	
Nov. 20, 1999	#21 GEORGIA 20, #16 Ole Miss 17	
Jan. 1, 2000	#21 GEORGIA 28, #19 Purdue 25 OT	
Oct. 7, 2000	#19 GEORGIA 21, #21 Tennessee 10	
Oct. 6, 2001	GEORGIA 26, #6 Tennessee 24	
Nov. 24, 2001	#19 GEORGIA 31, #21 Ga. Tech 17	
Oct. 5, 2002	#7 GEORGIA 27, #22 Alabama 25	
Oct. 12, 2002	#6 GEORGIA 18, #10 Tennessee 13	ATHENS
Nov. 16, 2002	#7 GEORGIA 24, #24 Auburn 21	Auburn, Ala.
Dec. 7, 2002	#4 GEORGIA 30, #22 Arkansas 3	Atlanta, Ga. (SEC)
Jan 1, 2003	#4 GEORGIA 26, #16 Florida St. 13	\$New Orleans, La.
Sept. 13, 2003	#8 GEORGIA 31, #25 South Carolina 7	
Oct. 11, 2003	#8 GEORGIA 41, #13 Tennessee 14	
	#11 GEORGIA 34, #12 Purdue 27 (OT)	
Jan. 1, 2004 Oct. 2, 2004	#3 GEORGIA 45, #13 LSU 16	
Jan. 1, 2005	#8 GEORGIA 24, #16 Wisconsin 21	
Sept. 3, 2005	#9 GEORGIA 48, #18 Boise State 13	
Oct. 8, 2005	#5 GEORGIA 27, #7 Tennessee 14	
Nov. 26, 2005	#13 GEORGIA 14, #24 Georgia Tech 7	
Dec. 3, 2005	#13 GEORGIA 34, #3 LSU 14	
Nov. 11, 2006	GEORGIA 37, #5 Auburn 15	
Nov. 25, 2006	GEORGIA 15, #16 Georgia Tech 12	
Dec. 30, 2006	GEORGIA 31, #14 Virginia Tech 24	
Sept. 22, 2007	#22 GEORGIA 26, #16 Alabama 23 (OT)	
Oct. 27, 2007	#20 GEORGIA 42, #9 Florida 30	
Nov. 10, 2007	#10 GEORGIA 45, #18 Auburn 20	
Nov. 17, 2007	#8 GEORGIA 43, #18 Auburii 20	
Jan. 1, 2008	#4 GEORGIA 41, #10 Hawaii 10	
Oct. 18, 2008	#10 GEORGIA 24, #22 Vanderbilt 14	
Oct. 25, 2008	#9 GEORGIA 52, #11 LSU 38	
Jan. 1, 2009	#15 GEORGIA 24, #18 Mich. State 12	
Nov. 28, 2009	GEORGIA 30, #7 Georgia Tech 24	
Nov. 12, 2011	#14 GEORGIA 45, #24 Auburn 7	ATHENS
Nov. 26, 2011	#13 GEORGIA 31, #25 Ga. Tech 17	Atlanta, Ga.
Oct. 27, 2012	#12 GEORGIA 17, #3 Florida 9	Jacksonville, Fla.
Jan. 1, 2013	#6 GEORGIA 45, #23 Nebraska 31	
Sept. 7, 2013	#11 GEORGIA 41, #6 South Carolina 30	
Sept. 28, 2013	#9 GEORGIA 44, #6 LSU 41	
Aug. 30, 2014	#12 GEORGIA 45, #16 Clemson 21	
Oct. 11, 2014	#13 GEORGIA 45, #10 Cleffisoli 21	
Nov. 15, 2014		
Nov. 15, 2014	#16 GEORGIA 34, #9 Auburn 7	
Dec. 30, 2014	#13 GEORGIA 37, #21 Louisville 14	
	; \$Sugar Bowl; +Orange Bowl; @Cotton Bowl; <sun bowl;=""></sun>	
	; &Citrus Bowl/Capital One Bowl; ~Outback Bowl; SEC=SEC	Cnampionship Game; \Belk
Bowl.		



GEORGIA VS. RANKED OPPONENTS



BULLDOGS VS. RANKED OPPONENTS AT SANFORD STADIUM (34-47-2)

Date	Res	Game
Nov. 28, 1942	W	
Oct. 13, 1946	W	#8 GEORGIA 28, #18 Kentucky 23
		#5 GEORGIA 14, #15 Alabama 0
		#3 GEORGIA 35, #7 Ga. Tech 7
Oct. 7, 1950	T	GEORGIA 0, #11 UNC 0
Oct. 13, 1951	L	#10 Maryland 43, GEORGIA 7
Oct. 11, 1952	L	#4 Maryland 37, #19 GEORGIA 0
Nov. 29, 1952	L	#3 Ga, Tech 23, GEORGIA 9
Dec. 1, 1956	L	#4 Ga. Tech 35, GEORGIA 0
Nov. 14, 1959	W	#12 GEORGIA 14, #8 Auburn 13
Sept. 23, 1961	L	#3 Alabama 32, GEORGIA 6
Sept. 21, 1963	L	#3 Alabama 32, GEORGIA 7
Nov. 16, 1963	L	#9 Auburn 14, GEORGIA 0
Oct. 17, 1964	L	#10 Fla. State 17, GEORGIA 14
		GEORGIA 18, #5 Alabama 17
Nov. 26, 1966	W	#7 GEORGIA 23, #5 Ga. Tech 14
Oct. 12, 1968	W	#17 GEORGIA 21, #13 Ole Miss 7
		#7 GEORGIA 10, #15 Houston 10
		#3 Tennessee 17, #11 GEORGIA 3
		#11 Auburn 16, #16 GEORGIA 3
Oct. 10, 1970	L	#5 Ole Miss 31, GEORGIA 21
		#16 Georgia Tech, GEORGIA 7
		#6 Auburn 35, #7 GEORGIA 20
Oct. 7, 1972	L	#4 Alabama 25, GEORGIA 7
Nov. 4, 1972	L	#13 Tennessee 14, GEORGIA 0
		GEORGIA 31, #19 N.C. State 12
		#16 GEORGIA 36, #15 California 24
		#6 GEORGIA 21, #10 Alabama 0
		#7 GEORGIA 31, #20 Cincinnati 17
		#8 Kentucky 33, GEORGIA 0
		GEORGIA 21, #13 LSU 14
Nov. 17, 1979	L	#15 Auburn 33, GEORGIA 13
		#4 GEORGIA 13, #14 S. Carolina 10
		#6 GEORGIA 13, #16 Clemson 7
		#15 GEORGIA 19, #20 UCLA 8
		#3 Auburn 13, #4 GEORGIA 7
Sept. 22, 1984	W	#20 GEORGIA 26, #2 Clemson 23
Nov. 16, 1985	L	#14 Auburn 24, #12 GEORGIA 10
Oct. 10, 1987	L	#7 LSU 26, #16 GEORGIA 23
Nov. 14, 1987		#12 Auburn 27, #8 GEORGIA 11

		#12 GEORGIA 28, #18 Tennessee 17
		#10 Auburn 20, GEORGIA 3
		#24 Ole Miss 28, GEORGIA 12
Dec. 1, 1990	L	#2 Ga. Tech 40, GEORGIA 23
Oct. 5, 1991	W	
		#20 Tennessee 34, #14 GEORGIA 31
		#7 Auburn 42, GEORGIA 28
		#19 Tennessee 41, GEORGIA 23
		#20 Alabama 31, GEORGIA 0
		#3 Florida 52, GEORGIA 17
Nov. 11, 1995	L	#20 Auburn 37, GEORGIA 31
Oct. 12, 1996	L	#7 Tennessee 29, GEORGIA 17
		#16 Auburn 45, #7GEORGIA 34
		#5 Tennessee 22, #7 GEORGIA 3
Nov. 21, 1998	L	#17 Ga. Tech 21, #12 GEORGIA 19
Oct. 7, 2000	W	#19 GEORGIA 21, #21 Tennessee 10
Nov. 25, 2000	L	#18 Ga. Tech 25, #19 GEORGIA 17
Sept. 8, 2001	L	#21 South Carolina 14, #25 GEORGIA 9
Nov. 10, 2001	L	#24 Auburn 24, #19 GEORGIA 17
Oct. 12, 2002	W	#6 GEORGIA 18, #10 Tennessee 13
Sept. 13, 2003	W	#8 GEORGIA 31, #25 South Carolina 7
Oct. 2, 2004	W	#3 GEORGIA 45, #13 LSU 16
Oct. 9, 2004	L	#17 Tennessee 19, #3 GEORGIA 14
		#13 GEORGIA 48, #18 Boise State 13
		#15 Auburn 31, #9 GEORGIA 30
Oct. 7, 2006	L	#10 GEORGIA 33, #13 Tennessee 51
Nov. 25, 2006	W	GEORGIA 15, #16 Georgia Tech 12
		#10 GEORGIA 45, #18 Auburn 20
		#8 GEORGIA 24, #22 Kentucky 13
		#8 Alabama 41, #3 GEORGIA 30
		#10 GEORGIA 24, #22 Vanderbilt 14
		#18 Ga. Tech 45, #13 GEORGIA 42
Oct. 3, 2009	L	#4 LSU 20, #18 GEORGIA 13
Sept. 18, 2010	L	#12 Arkansas 31, GEORGIA 24
		#12 South Carolina 45, GEORGIA 42
		#14 GEORGIA 45, #24 Auburn 7
		#11 GEORGIA 41, #6 South Carolina 30
Sept. 28, 2013	W	#9 GEORGIA 44, #6 LSU 41
Oct. 12, 2013	L	#25 Missouri 41, #7 GEORGIA 26
		#12 GEORGIA 45, #16 Clemson 21
Nov. 15, 2014	W	#16 GEORGIA 34, #9 Auburn 7
Nov. 29, 2014	L	#15 Georgia Tech 30, #8 GEORGIA 24 (OT)

Historical Notes: 1950 was the first year of a preseason poll; 1961-67, AP only compiled a Top 10 poll; In 1968, AP returned to a Top 20; In 1989, they expanded the poll to a Top 25.

Georgia Streaks

GEORGIA'S LONGEST WINNING STREAKS

G	Year(s)	Beginning Win	Ending Loss
17	1945-47	34-7 over Chattanooga 11/4/45	14-7 to UNC 9/27/47
15	1941-42	7-0 over Auburn 11/1/41	27-13 to Auburn 11/21/42
15	1979-81	16-3 over Georgia Tech 11/24/79	13-3 to Clemson 9/19/81
11	2007-08	20-17 over Vanderbilt 10/13/07	41-30 to Alabama 9/27/08
11	1982	13-7 over Clemson 9/6/82	27-23 to Penn State 1/1/83

GEORGIA'S LONGEST UNBEATEN STREAKS

G	Year(s)	\mathbf{w}	TiesBeginning Win/Tie	Ending Loss
17	1945-47	17	034-7 over Chattanooga 11/4/45	14-7 to N. C. 9/27/47
15	1941-42	15	07-0 over Auburn 11/1/41	27-13 to Auburn 11/21/42
15	1979-81	15	016-3 over Ga. Tech 11/24/79	13-3 to Clemson 9/19/81
12	1919-21	10	20-0 with Clemson 11/27/19	10-7 to Harvard 10/15/21

GEORGIA'S LONGEST REGULAR SEASON UNBEATEN STREAKS

G Year(s) W	TiesBeginning Win	Ending Loss
	124-0 over S. Carolina 9/26/81.	
15 1945-47 15	034-7 over Chatt. 11/4/45	14-7 to UNC 9/27/47
15 1967-69 13	217-0 over Auburn 11/18/67	.25-17 to OleMiss 10/11/69

GEORGIA'S LONGEST SEC WINNING STREAKS

G Year(s)	Beginning Win	Ending Loss
23 1980-83	16-15 over Tennessee 9/6/80	13-7 to Auburn 11/12/83
10 2011-12	27-13 over Ole Miss 9/24/11	25-7 to S.C. 10/6/12
9 1945-47	34-0 over Florida 11/11/45	26-0 to Kentucky 10/11/47

GEORGIA'S LONGEST SEC UNBEATEN STREAKS

G	Year(s)	\mathbf{W}	TiesBeginning Win	. Ending Loss
23	1980-83	23	016-15 over Tennessee 9//80	13-7 to Auburn 11/12/83
11	1978-79	10	1 42-3 over Ole Miss 10/7/78	33-13 to Auburn 11/17/79
10	2011-12	10	027-13 over Ole Miss 9/24/11	25-7 to S.C. 10/6/12

GEORGIA'S LONGEST HOME WINNING STREAKS

G Year(s)	Beginning Win	Ending Loss
24 1980-83	42-0 over Texas A&M 9/13/80	.13-7 to Auburn <i>11/12/83</i>
17 2001-04	35-7 over Houston 12/1/01	.19-14 to #17 Tenn. 10/9/04
12 1920-22	40-0 over The Citadel 10/2/20	.12-0 to Vanderbilt 11/18/22
12 1958-60	28-0 over Kentucky 10/25/58	.32-6 to Alabama 9/23/61
12 1975-77	28-6 over Mississippi State 9/20/75	.7-6 to Clemson 9/17/77
15 2011-13	59-0 over Coastal Car. <i>9/17/11</i>	.41-26 to #25 Mizzou 10/12/13

GEORGIA'S LONGEST HOME UNBEATEN STREAKS

G	Year(s)	\mathbf{W}	TiesBeginning Win Ending Loss	J
24	1980-83	24	042-0 over Texas A&M 9/13/80 13-7 to Auburn 11/12/83	
22	1908-14	20	216-0 over Dahlonega 10/3/08 9-0 to Miss. A&M 10/31/14	
17	2001-04	17	035-7 over Houston 12/1/01 19-14 to #17 Tenn. 10/9/04	
17	1919-22	15	228-0 over The Citadel 10/4/19 12-0 to Vanderbilt 11/18/22	

GEORGIA'S LONGEST ROAD WINNING STREAKS

G	Year(s)Beginning Win	Ending Loss
	1997-9834-13 over Vandy 10/18/97	S
7	2007-0820-17 over Vandy 10/13/07	49-10 to Fla. (Jax) 11/1/08
7	1970-7119-3 over Kentucky 10/24/70	24-13 to Tulane 9/23/72
6	1979-8024-21 over Ole Miss 10/6/79	13-3 to Clemson 9/19/81
6	1981-8237-7 over Ole Miss 10/10/81	16-16 with Clemson 9/17/83

GEORGIA'S LONGEST ROAD UNBEATEN STREAKS

G	Year(s)	\mathbf{W}	Ties Beginning Win	Ending Loss
10	1981-83	9	1 37-7 over Ole Miss 10/10/81	.17-10 to S. Carolina 9/29/84
7	2007-08	7	0 20-17 over Vandy 10/13/07	.49-10 to Fla. (Jax) 11/1/08
7	1962-63	5	2 10-0 over Vanderbilt 9/29/62	.28-7 to N. Carolina 11/2/63
7	1970-71	7	0 19-3 over Kentucky 10/24/70	.24-13 to Tulane 9/23/72







ANNUAL TEAM YARDAGE



Offense

Defense

		Off	fense	•				Def	ense		
YEAR 2014	RUSHING YARDS 3352	RUSH / GAME 257.8	PASSING YARDS 2599	PASS / GAME 199.9	TOTAL YARDS 5951	YEAR 2014	RUSHING YARDS 2169	RUSH / GAME 166.8	PASSING YARDS 2215	PASS / GAME 170.4	TOTAL YARDS 4384
2013	2209	169.9	4085	314.2	6294	2013	1926	148.2	2956	227.4	4882
2012	2556	182.6	3991	285.1	6547	2012	2550	182.1	2459	175.6	5009
2011 2010	2296 1854	164.0 142.6	3423 3151	244.5 242.4	5719 5005	2011 2010	1417 1914	101.2 147.2	2464 2357	176.0 181.3	3881 4271
2009	2093	161.0	2615	201.2	4708	2010	1640	121.2	2772	213.2	4412
2008	1928	148.3	3610	277.7	5538	2008	1590	122.3	2466	189.7	4056
2007	2305 1656	177.3 127.4	2579 2397	198.4 184.4	4884 4053	2007	1890 1407	109.9 108.2	2773	213.3 150.0	4202
2006 2005	2108	162.2	2397 2977	229.0	5085	2006 2005	1407	143.8	1950 2205	169.6	3357 4075
2004	1882	156.8	2972	247.6	4854	2004	1282	106.9	2184	182.0	3466
2003	1889	134.9	3435	245.4	5324	2003	1433	102.4	2443	175.5	3876
2002 2001	1954 1787	139.6 162.5	3435 2974	245.4 270.4	5389 4761	2002 2001	1596 1197	114.0 108.8	2653 2779	189.5 252.6	4249 3976
2000	1451	131.9	2365	215.0	3816	2000	1222	111.1	2227	202.5	3449
1999	1749	159.0	2827	257.0	4576	1999	1150	104.5	3059	278.1	4209
1998 1997	1674 1869	152.2 169.9	2745 2890	249.5 262.7	4419 4759	1998 1997	1508 1263	137.1 114.8	2373 2543	215.7 231.2	3881 3806
1996	1471	133.7	2536	230.5	4007	1997	1648	149.8	2235	113.0	3883
1995	1634	148.5	2377	216.0	4011	1995	1498	136.2	2334	212.2	3832
1994	1414	128.5 107.4	3721	338.3	5135	1994	2264	205.8	2071	188.3	4335
1993 1992	1181 2584	234.9	3552 2370	322.9 215.5	4733 4954	1993 1992	2171 1796	197.4 163.3	2029 1699	184.5 154.4	4200 3495
1991	1863	169.4	2428	220.7	4291	1991	1841	167.4	1871	170.1	3712
1990	1667	151.6	1436	130.6	3103	1990	2327	211.6	2093	185.4	4366
1989 1988	1537 2788	139.7 252.5	1928 1450	175.3 131.8	3465 4228	1989 1988	1678 1358	152.6 123.4	2150 2546	195.5 231.4	3828 3904
1987	3019	274.5	1307	118.9	4326	1987	1407	127.9	2337	212.4	3744
1986	2802	254.8	1586	144.2	4388	1986	1508	137.1	2180	198.2	3688
1985	3249 2227	295.3 202.4	1005	91.3 109.5	4254	1985	1095	99.5	2322	211.0	3417
1984 1983	2528	202.4	1205 1269	115.3	3432 3797	1984 1983	1689 1493	153.5 135.7	1871 1861	170.1 169.2	3560 3534
1982	3023	274.8	978	88.9	4001	1982	1565	142.3	2049	186.3	3614
1981	3102	282.0	1810	164.5	4912	1981	797	72.5	2086	189.6	2883
1980 1979	2647 2117	240.6 197.9	1452 1312	132.0 119.3	4099 3489	1980 1979	1540 2206	140.0 200.5	1829 1663	166.3 151	3369 3867
1979	2364	197.9	1259	104.9	3623	1979	2229	185.8	1436	119.7	3665
1977	2199	199.9	635	57.7	2834	1977	2186	198.7	1156	105.1	3342
1976 1975	3075 3267	279.5 273.3	958 695	87.1 57.9	4033 3962	1976	1687	153.4	1295	117.7	2982
1973	2610	217.5	1567	130.6	3962 4177	1975 1974	2323 2730	193.6 227.5	1057 1192	80.1 99.3	3380 3922
1973	2018	168.2	1064	86.7	3082	1973	2463	205.3	642	53.5	3105
1972	2012	183.2	1452	132.0	3464	1972	1712	155.6	1413	128.5	3125
1971 1970	3337 1727	278.1 172.7	773 1627	64.4 162.7	4110 3354	1971 1970	1078 1137	89.8 113.7	1499 1505	124.9 150.5	2577 2642
1969	1885	188.5	1193	119.3	3078	1969	1402	140.2	1357	135.7	2759
1968	1988	198.8	1929	192.9	3917	1968	988	98.8	1363	136.3	2351
1967 1966	2273 1953	227.3 195.3	826 881	82.6 88.1	3099 2834	1967 1966	1179 976	117.9 97.6	947 1151	94.7 115.1	2126 2127
1965	1534	153.4	938	93.8	2472	1965	1525	152.5	1257	125.7	2782
1964	1573	157.3	582	58.2	2155	1964	1073	107.3	1134	113.4	2207
1963	898	89.8	1319	131.9	2217	1963	1424	142.4	1276	127.6	2700
1962 1961	982 1043	98.2 104.3	1194 920	119.4 92.0	2176 1963	1962 1961	1789 1385	178.9 138.5	1158 910	115.8 91.0	2947 2316
1960	1297	129.7	1286	128.6	2583	1960	1720	172.0	882	88.2	2602
1959	1602	160.2	1149	114.9	2751	1959	1336	121.5	754	68.5	2090
1958 1957	2028 1531	202.8 135.1	860 569	86.0 56.9	2688 2100	1958	1380	138.0 161.6	673 940	67.3 94.0	2053 2556
1957	1331	133.1	369 445	36.9 44.5	1940	1957 1956	1616 2233	223.3.	683	68.3	2556 2916
1955	1145	114.5	1156	115.6	2301	1955	1426	142.6	947	94.7	2373
1954	1582	158.2	460	46.0	2042	1954	1685	168.5	702	70.2	2387
1953 1952	1398 1867	127.1 169.7	1575 1878	143.2 170.7	2973 3745	1953 1952	2322 2378	232.2 216.2	1101 1265	110.1 115.0	3423 3330
1952	1736	157.8	1618	147.1	3354	1952	2062	206.2	1145	113.0	2905
1950	1978	179.8	918	83.5	2896	1950	1188	99.0	1116	101.5	2305

N 2015 GEORGIA BULLDOGS



RUSHING TDs

RUSHING IDS				
Yds.	Name	Opponent	Year	
89	Tim Worley	vs. Florida (Jax.)	1985	
89	Johnny Griffith	vs. Furman (Greenville)	1946	
87	Kirby Moore	South Carolina	1967	
86	Charlie Smith	@ Kentucky	1945	
86	Charley Trippi	Georgia Tech	1942	
85	Billy Mixon	@ Boston College	1950	
84	James Ray	@ South Carolina	1971	
83	Nick Chubb	Charleston Southern	2014	
81	Willie McClendon	@ South Carolina	1978	
80	Brandon Boykin	vs. Boise State (Atl.)	2011	
80	Richard Samuel	@ Arkansas	2009	
80	Knowshon Moreno	Troy	2007	
80	Robert Edwards	Kentucky	1997	
80	Frank Harvey	vs. Florida (Jax.)	1992	
80	Bruce Kemp	@ Tennessee	1968	
80	Charlie Smith	@ Chattanooga	1945	
79	Horace King	Ole Miss	1974	
79	Lauren Hargrove	vs. Auburn (Columbus)	1951	
78	Robert Arnaud	Kent State	1998	
78	Glynn Harrison	@ Georgia Tech	1975	
77	Tim Worley	TCU	1988	
76	Herschel Walker	South Carolina	1980	
76	Herschel Walker	Texas A&M	1980	
76	Bobby Dellinger	@ Miami	1952	
75	Todd Gurley	@ Clemson	2013	
75	Keith Marshall	vs. Tennessee	2012	
75	Caleb King	@ Georgia Tech	2009	
75	Garrison Hearst	Georgia Southern	1992	

PASSING TDs

	I AUUINU I DS	
Yds.	QB-receiver, Opponent	Year
98	Aaron Murray-Reggie Davis, North Texas	2013
93	David Greene-Tyson Browning, @ LSU	2003
93	Greg Talley-Kevin Maxwell, @ Vanderbilt	1989
93	Buck Belue-Lindsay Scott, Florida (Jax.)	1980
92	Kirby Moore-Randy Wheeler, Auburn	1965
91	Buck Belue-Amp Arnold, @ Kentucky	1980
90	Frank Sinkwich-Lamar Davis, @ Cincinnati	1942
89	Charley Britt-George Guisler, S. Carolina	1958
87	Aaron Murray-Chris Conley, Nebraska	2013
87	Ray Goff-Gene Washington, @ Kentucky	1976
86	Matt Robinson-R. Appleby, Ole Miss	1974
85	Aaron Murray-Justin Scott-Wesley, S. Carolina	2013
85	Cory Phillips-Damien Gary, @ Kentucky	2000
85	Matt Robinson-Gene Washington, Clemson	1976
84	Matt. Stafford-Mo. Massaquoi, Forida. (Jax.)	2007
83	John Rauch-Eli Maricich, Alabama	1947
81	Greg Talley-Arthur Marshall, William & Mary	1988
80	Aaron Murray-Tavarres King, Mich. St. (Tampa)	2011
80	Quincy Carter-Brett Millican, Kentucky	1999
80	Quincy Carter-Michael Greer, @ Auburn	1998
80	Eric Zeier-Háson Graham, @ Vanderbilt	1993
80	Eric Zeier-Háson Graham, Texas Tech	1993
80	Buck Belue-Lindsay Scott, @ Georgia Tech	1981
80	Richard Appleby-Gene Washington, Fla. (Jax.)	1975
80	Frank Sinkwich-Lamar Davis, @ Cincinnati	1942
80	Maurice Green-Henry Wagnon, @ Tulane	1934
79	Eric Zeier-Juan Daniels, @ Auburn	1994
79	Homer Key-Cy Grant, @ Georgia Tech	1933
78	James Jackson-Fred Lane, Clemson	1986

KICKOFF RETURN TDs					
Yds.	Name	Opponent	Year		
100	Todd Gurley	Clemson	2014		
100	Todd Gurley	Buffalo	2012		
100	Brandon Boykin	@ Kentucky	2010		
100	Brandon Boykin	@ Tennessee	2009		
100	Brandon Boykin	South Carolina	2009		
99	Thomas Brown	Tennessee	2006		
99	Lindsay Scott	@ LSU	1978		
96	Lamar Davis	@ Tulane	1940		
96	Jimmy Campagna	vs. Auburn (Columbus)	1952		
96	Gene Washington	Clemson	1973		
95	Vassa Cate	South Carolina	1939		
93	Tim Worley	Ole Miss	1988		
93	Bill Hartman	@ Georgia Tech	1937		
91	Fred Gibson	Clemson	2002		
90	Isaiah McKenzie	@Kentucky	2014		
90	Floyd Reid	Clemson	1945		
89	Johnny Rauch	Wake Forest	1944		
89	Andre Hastings	@ Kentucky	1990		
87	Kent Lawrence	vs. VMI (Roanoke)	1966		
86	Gene Washington	N.C. State	1973		
85	Gene Littleton	The Citadel	1958		
83	Vassa Cate	Mercer	1937		
81	Brandon Boykin	vs. *Texas A&M	2009		

PUNT RETURN TDs

	Yds.	Name	Opponent	Year
ı	100	Jimmy Campagna	@ Vanderbilt	1952
	92	Brandon Boykin	vs. *Michigan State	2012
	92	Prince Miller	Alabama	2008
	90	Jake Scott	@ Tennessee	1968
	90	Zippy Morocco	Furman	1950
	88	Eli Maricich	@ North Carolina	1949
	87	Buck Cheves	Alabama (blk. drop kick)	1920
	86	Mikey Henderson	Tennessee	2006
	86	Jerry Nunnally	Centre	1941
	85	Lamar Davis	Dartmouth	1941
	82	Preston Ridlehuber	Vanderbilt	1965
	81	Johnny Cook	vs. VMI (Atlanta)	1943
			*Outback Bowl, Tampa,	Fla.

INTERCEPTED PASS TDs

Yds.	Name	Opponent	Year
100	Charley Britt	vs. Florida (Jax.)	1959
99	Odell Thurman	Auburn	2003
89	Steve Hughes	The Citadel	1939
87	Joe Burson	@ Auburn	1962
82	Jermaine Phillips	@Ole Miss	2001
81	Carlos Yancy	NE Louisiana	1994
81	Gary Moss	*Boston College	1986
80	Fred Bilyeu	@ North Carolina	1951
80	Joe Jackura	vs. Alabama (Birm.)	1948
	*Hall of Fame Boy	wl. Tampa. Fla.	

FIELD GOALS

	FIELD GUALS				
Yds.	Name (Class)	Opponent	Year		
60	Kevin Butler (Sr.)	Clemson	1984		
59	Kevin Butler (So.)	Ole Miss	1982		
58	Brandon Coutu (So.)	LaMonroe	2005		
58	Allan Leavitt (Sr.)	Vanderbilt	1976		
57	Kevin Butler (Sr.)	Georgia Tech	1984		
57	Rex Robinson (Sr.)	South Carolina	1980		
57	Rex Robinson (Sr.)	Georgia Tech	1980		
56	Marshall Morgan (So.)	@ Tennessee	2013		
56	Blair Walsh (Sr.)	Coastal Carolina	2011		
56	Brandon Coutu (So.)	Kentucky	2005		
55	Marshall Morgan (So.)	LSU	2013		
55	Brandon Coutu (Jr.)	UAB	2006		
55	Billy Bennett (So.)	Arkansas	2001		
54	Hap Hines (Sr.)	Central Florida	1999		
54	Hap Hines (Fr.)	@ Kentucky	1996		
54	Allan Leavitt (Fr.)	@ Alabama	1973		
54	Peter Rajecki (Sr.)	Miss. State	1970		
53	Marshall Morgan (Jr.)	Charleston Southern	2014		
53	Blair Walsh (Jr.)	Idaho State	2010		
53	Blair Walsh (So.)	@ Oklahoma State	2009		
53	John Kasay (Jr.)	Temple	1989		
53	Rex Robinson (Fr.)	@ Alabama	1977		
52	7 Players				

PUNTS

Yds.	Name	Opponent	Year
87	Spike Jones	Auburn	1967
82	Bill Hartman	Tulane	1937
80	Don Golden	Kentucky	1973
79	Charley Trippi	vs. Auburn (Columbus)	1945
79	Jake Saye	@ Florida State	1961
78	Bobby Walden	The Citadel	1958
77	Brian Mimbs	@ South Carolina	2008
77	Zeke Bratkowski	vs. Auburn (Columbus)	1951
76	Don Golden	@ Tennessee	1973
75	Drew Butler	@ Oklahoma State	2009

HOMECOMING GAMES 1922-28 (Sanford Field)

(,
1922, Nov. 18 0	Vanderbilt 12
1923, Nov. 1113	Virginia 0
1924, Nov. 133	Tennessee 0
1925 Oct. 2426	Vanderbilt 7
1926, Oct. 3032	Florida 9
1927, Oct. 132	Virginia 0
1928, Oct. 2720	Tulane 14
4000 0044 (0	

1929-2014 (Sanford Stadium)

1929, Nov. 1624	Auburn	0
1930, Oct. 1826	North Carolina	0

HOMECOMING GAMES

HOMECOMII	
1931, Oct. 24 9 1932, Oct. 2933	Vanderbilt 0 Florida 12
1932, Oct., 2825	New York Univ. 0
1934, Nov. 1727	N. Carolina St. 0
1935, Oct. 1231	Furman 7
1936, Oct. 31 0	Tennessee 46
1937, Oct. 23	Mercer 0 Georgia Tech 0
1939, Oct. 14 0	Holy Cross 13
1940, Nov. 3021	Georgia Tech 19
1941, Nov. 2235	Dartmouth 0
1942, Nov. 2834 1943, Nov. 540	Georgia Tech 0 Presbyterian 12
1944, Dec. 2 0	Georgia Tech 44
1945, Oct. 20 0	LSU 32
1946, Nov. 3035	Georgia Tech 7
1947, Oct. 25 7 1948, Nov. 2721	Alabama 17 Georgia Tech 13
1949, Oct. 29 7	Alabama 14
1950, Oct. 727	Mississippi State 0
1951, Nov. 314	Alabama 16
1952, Nov. 29	Georgia Tech 23 Alabama 33
1954, Oct. 1616	Vanderbilt 14
1955, Oct. 2935	Alabama 14
1956, Oct. 27 7	Kentucky 14
1957, Nov. 2	Alabama 14 Kentucky 0
1959, Oct. 3142	Florida State 0
1960, Oct. 2945	Tulsa 7
1961, Oct. 2816	Kentucky 15
1962, Oct. 27 7 1963, Nov. 16 0	Kentucky 7 Auburn 14
1964, Oct. 2421	Kentucky 7
1965, Oct. 923	Clemson 9
1966, Oct. 2227	Kentucky 15
1967, Nov. 1817 1968, Oct. 1932	Auburn 0 Vanderbilt 6
1969, Oct. 2530	Kentucky 0
1970, Oct. 3152	South Carolina 34
1971, Oct. 2334 1972, Oct. 2128	Kentucky 0 Vanderbilt 3
1973, Oct. 27 7	Vanderbilt 3 Kentucky 12
1974, Oct. 1938	Vanderbilt 31
1975, Oct. 435	Clemson 7
1976, Oct. 1645 1977, Oct. 2923	Vanderbilt 0 Richmond 7
1978, Oct. 2131	Vanderbilt 10
1979, Nov. 3 0	Virginia 31
1980, Oct. 1841	Vanderbilt 0
1981, Oct. 2421 1982, Oct. 1627	Kentucky 0 Vanderbilt 13
1983, Oct. 2931	Temple 14
1984, Nov. 313	Memphis State 3
1985, Nov. 258 1986, Nov. 128	Tulane 3 Richmond 13
1987, Oct. 2417	Kentucky 14
1988, Oct. 2959	William & Mary 24
1989, Nov. 437	Temple 10
1990, Oct. 2039 1991, Oct. 2649	Vanderbilt 28 Kentucky 27
1992, Oct. 1730	Vanderbilt 20
1993, Oct. 2333	Kentucky 28
1994, Oct. 1530	Vanderbilt 43
1995 ,Oct. 21	Kentucky 3 Vanderbilt 2
1997, Oct. 1823	Kentucky 13
1998, Oct. 1731	Vanderbilt 6
1999, Oct. 2349	Kentucky 34
2000, Oct. 1429 2001, Oct. 2043	Vanderbilt 19 Kentucky 29
2002, Oct. 1948	Vanderbilt 17
2003, Oct. 2516	UAB 13
2004, Oct. 1633	Vanderbilt 3
2005, Oct. 2223 2006, Oct. 1422	Arkansas 20 Vanderbilt 24
2007, Nov. 344	Troy 34
2008, Oct. 1825	Vanderbilt 14
2009, Nov. 738	Tennessee Tech 0

 $*Independence\ Bowl,\ Shreveport,\ La.$

2014, Oct. 4

14

0

16 10

6

Tennessee Tech Vanderbilt

New Mexico State
Ole Miss

Appalachian State Vanderbilt

Points Scored2458 Points Allowed 1141

TD



72.5

INDIVIDUAL STATISTICS **RUSHING CHAMPION**

Year	Name	Att	Yds	Avg	TD
1941	Frank Sinkwich	209	1103	91.9	8
(N	o SEC statistical char	npion is	recogniz	ed for 19	941;
howe	ever, Sinkwich led the	nation i	n rushir	ig that se	ason)
(Rank	ed on Total Yards from	m 1948-6	(9)	_	
(Rank	ed on Yards Per Gam	e from 1	970-nre	sent)	

(Kankea on Taras Fer Game from 1970-present)								
Year	Name	G	Att	Yds	Avg			
1980	Herschel Walker	11	274	1616	146.9			
1981	Herschel Walker	11	385	1891	171 9			

1981	Herschel Walker	11	385	1891	171.9	20
1982	Herschel Walker	11	335	1752	159.3	17
1988	Tim Worley	11	191	1216	110.5	18
1992	Garrison Hearst	11	228	1547	140.6	19
2008	Knowshon Moreno	13	250	1400	107.7	16

PASSING CHAMPION

Year Player	Cmp	Att	Int	Pct	Yds	TD
1943 Johnny Cook	73	157		.465	1005	
(No SEC statistical c	hampio	n is re	cogni	zed fe	or 1943	3;
however, Cook led th	ne nation	ı in pa	ıssing	that	season	ı)
(Ranked on Total Vards	from 19	48-66	١ .			

Year	Player	Cmp-Att	Yds	Pct	Int	TD		
1948	John Rauch	71-141	1307	504	13	5		
1952	Zeke Bratkowski	131-262	1824	.500	16	12		
1953	Zeke Bratkowski	113-224	1461	.504	23	ϵ		
1955	Dick Young	48-97	875	.495	8	8		
1960	Fran Tarkenton	108-185	1189	.584	12	7		
1963	Larry Rakestraw	103-209	1297	.493	14	7		
(Ranked on Passing Efficiency from 1967-present)								
Year	Player Cm	p-Att Yds	Pct	Int TD	Ra	ting		
107/	Matt Pohinson 60	121 1317	106	10 8	15	ก กว		

(Ranked on Passing Efficiency from 1967-present)							
Year	Player	Cmp-Att	Yds	Pct	Int	TD	Rating
1974	Matt Robinson	60-121	1,317	.496	10	8	150.07
1980	Buck Belue	77-156	1,314	.493	9	11	131.80
1981	Buck Belue	114-188	1,603	.606	9	12	143.70
1992	Eric Zeier	151-258	2,248	.585	12	12	137.80
1997	Mike Bobo	199-306	2,751	.650	8	19	155.80
2002	David Greene	218-379	2,924	.575	8	22	137.26
2005	D.J. Shockley	173-310	2,588	.558	5	24	148.30

TOTAL OFFENSE CHAMPION

Year	Player	Rush	Pass	Net	
1942	Frank Sinkwich	795	1392	2187	
(N	No SEC statistical	champion is	recogn	ized for 1942;	
hov	vever Sinkwich le	d the nation	in offer	nce that season	,

(No SEC statistical champion is recognized for 1942;
however, Sinkwich led the nation in offense that season)
(Ranked on Total Yards from 1948-69)

Year Player	Rush	Pass	Total	
1948 John Rauch	-117	1307	1190	
1952 Zeke Bratkowski	-50	1824	1774	
1953 Zeke Bratkowski	-45	1461	1416	
1960 Fran Tarkenton	85	1189	1274	
(Ranked on Yards Per Go	ame fron	ı 1970-pre	sent)	
Year Player	G Rus	sh Pass	Total	Avg.
1993 Eric Zeier	11 -4	43 3525	3482	316.5
1994 Eric Zeier	11 (61 3396	3457	314.3
2008 Matthew Stafford	13	40 3459	3499	269.2

RECEIVING CHAMPION

(Ranked on Total Yar	ds fro	m 1948	3-51)			
Year Player	_	No.	Yds.	Avg.		
1948 Bob Walston		25	525	21.0		
1951 Harry Babcock		41	666	16.2		
(Ranked on Total Cat	ches	from 19				
Year Player		No.	Yds.	Avg.		
1952 John Carson		32	467	14.6		
1953 John Carson		45	663	14.7		
1955 Jimmy Orr		24	443	18.5		
1957 Jimmy Orr		16	237			
1959 Bobby Towns		18	263	14.6		
1960 Fred Brown		31	275	8.9		
1963 Pat Hodgson		24	375	15.6		
(Ranked on Catches 1	Per G	ame fro		present)		
Year Player	G	No.	Yds.	Avg.	RPG	
1993 Brice Hunter	11	76	970	12.8	6.9	
1994 Brice Hunter	11	59	799	13.5	5.4	
PUNTING CHAMPION						

Year	Name	No.	Yds.	Avg.
1953	Zeke Bratkowski	50	2132	42.6
1958	Bobby Walden	44	1991	45.3
1960	Bobby Walden	38	1657	43.6
1969	Spike Jones	71	3092	43.5
2009	Drew Butler	56	2691	48.1

SCORING CHAMPION

(Kankea on waa points from 1933-09)				
Year Player	TDs	PATs	FGs	PTs
1942 Frank Sinkwich	16	0	0	96
1946 Charley Trippi	14	0	0	84
1948 Joe Geri	9	36	0	90
1966 Bobby Etter	0	21	12	57

SCORING CHAMPION (continued)

(Ranked on Points Per C	iame	fron	ı 1970.	prese	ent)	-
Year Player	G	TDs	PATs	FGs	Pts.	Avg.
1975 Kevin McLee	10	10	0	0	60	6.0
1980 Herschel Walker	11	15	0	0	90	8.2
1981 Herschel Walker	11	20	0	0	120	10.9
1982 Herschel Walker	11	17	1	0	104	9.5
1988 Tim Worley	11	18	0	0	108	9.8
1992 Garrison Hearst	11	21	0	0	126	11.5
2002 Billy Bennett	14	0	52	26	130	9.3
2005 Brandon Coutu	13	0	45	23	114	8.8
2014 Marshall Morgan	13	0	67	16	115	8.8

KICKOFF RETURN CHAMPION

Year Player	No.	Yds.	Avg.
1974 Gene Washington	28	669	23.9
1978 Lindsay Scott	20	529	26.5
1989 Arthur Marshall	16	445	27.8

PUNT RETURNS CHAMPION

Year Player	No.	Yds.	Avg.
1960 Bill Jackson	9	191	21.2
1964 Wayne Swinford	34	343	10.1
1968 Jake Scott	35	440	12.6
1971 Buzy Rosenberg	35	438	12.8
1976 Mark Mitchell	20	233	11.6
1980 Scott Woerner	31	488	15.7
1987 Nate Lewis	14	194	13.9
1988 Chuck Carswell	31	388	12.5
2004 Thomas Flowers	16	242	15.1
2006 Mikey Henderson	25	367	14.7

MISCELLANEOUS STATS

PASSING YARDAGE PER GAME

Year - Player (Avg.) 2008 - Matthew Stafford (266.1)

RECEPTIONS PER GAME

	• · — · · • · · · · · · · · · · · · · ·
Year - Player (Avg.)	Year -Player (Avg.)
1944 – Reid Moseley (3.2)	1945 - Reid Moseley (3.1)
(No SEC statistical champion	is recognized for 1944-45;
however, Moseley led the nation	on in catches those seasons)

RECEIVING YARDAGE PER GAME

Year - Player (Avg.)	Year -Player (Avg.)
1992 - Andre Hastings (78	 2008 – A.J. Green (74.1)

ALL PURPOSE YARDAGE

Year - Player (Avg.)	Year -Player (Avg.)
1982 - Herschel Walker (170 6)	1988 – Tim Worley (142.0)

INTERCEPTIONS

Year - Player (No.)	Year - Player (No.)
1965 – Lynn Hughes (6)	1989 - Ben Smith (10)
1968 – Jake Scott (10)	1998 - Kirby Smart (5)
1980 – Jeff Hipp (8)	2000 - Tim Wansley (6)
1982 - Terry Hoage (12)	2011 – Bacarri Rambo (8)

FIELD GOALS

Year - Player (No.)	Year - Player (No.)
1970 - Kim Braswell (13)	2003 – Billy Bennett (31)
1981 - Kevin Butler (19)	2005 - Brandon Coutu (23)
2002 - Billy Bennett (26)	2013 - Marshall Morgan (22)

TOTAL TACKLES

. • ., .= .,	
Year - Player (SOLO-ASST)	TOTAI
1995 – Whit Marshall (76-52)	128
2009 – Rennie Curran (66-64)	130
2013 Pamil Wilson (76 57)	133

TACKLES FOR LOSS

IACILLOIGI	4
Year - Player (TFL's / Avg.)	
2002 – David Pollack (22 / 1.69)	
2004 - David Pollack (18 / 1.50)	
2006 - Charles Johnson (19 / 1.46))
2011 – Jarvis Jones (19.5 / 1.39)	
2012 - Jarvis Jones (24 5 / 2 04)	

QUARTERBACK SACKS

Year – Player (Sacks / Yds.)
2002 - David Pollack (14 / -99 yards)
2004 – David Pollack (12.5 / -91 yards)
2007 - Marcus Howard (10.5 / -101 yards
2011 Jarvie Jones (13.5 / 90 yards)

Bold indicates also led NCAA

TEAM STATISTICS

	sco	RING	G OFF	ENSE	SCO	RING	DEF	ENSE
-	Year	G	Pts.	Avg.	Year	G	Pts.	Avg.
-	1941	10	279	27.9	1967	10	105	10.5
-	1942	11	367	33.4	1968	10	98	9.8
-	1944	10	269	26.9	1976	11	118	10.7
-	1946	10	372	37.2	1981	11	98	8.9
-	1968	10	282	28.2	1982	11	133	12.1
-	1976	11	324	29.5	2002	14	212	15.1
-	1981	11	352	32.0				
-	1992	11	352	32.0				
-	2002	14	450	32.1				

TOTAL OFFENSE

Year	G	Plays	Rush	Pass	Total	Avg.
1942	12	•	2554	2170	4724	429.5
			champion			
howe	ver, UG	A led the	nation in	total off	ense tha	t season)
Year	G	Plays	Rush	Pass	Total	Avg.
1968	10	859	1988	1929	3917	391.7
1981	11	865	3102	1810	4912	446.5
1992	11	732	2584	2370	4954	450.4
1994	11	753	1414	3721	5135	466.8
1999	11	831	1749	2827	4576	416.0

TOTAL DEFENSE

Year	G	Plays	Rush	Pass	Total	Avg.
1967	10	647	1179	947	2126	212.6
1968	10	650	988	1363	2351	235.1

RUSHING OFFENSE Year G Yds. Avg. | RUSHING DEFENSE Year G Yds. Avg. | Year G Yds. Avg.

ieai	G	ı us.	Avg.	icai	G	ı us.	- 4
1966	10	1953	195.3	1971	11	1078	
1968	10	1988	198.8	1981	11	797	
1976	11	3075	279.5	1985	11	1095	
1981	11	3102	282.0				
1982	11	3023	274.8				
1987	11	3016	274.2				
1988	11	2778	252.5				
1992	11	2584	234.9				

2014 13 3,352 257.8 PASSING OFFENSE | PASSING DEFENSE

Year	G	Yds.	Avg.	Year	G	Yds.	Avg.
1951	10	1618	161.8	1967	10	947	94.7
1952	11	1878	170.7	1969	10	1357	135.7
1953	11	1575	143.2	2003	14	2443	174.5
1955	10	1156	115.6				
1994	11	3721	338.3				
2008	13	3610	277.7	1			

KICKOFF RETURNS

43.9

rear	110.	ı us.	Avg.	icai	110.	ı us.	Avg.
1988	36	867	24.1	1987	20	233	11.65
1989	32	760	23.8	1988	31	388	12.5
				2001	29	410	14.1
NET	PUN	TING		2004	29	399	13.8
Year	No.	Avg.	Net	2008	24	422	17.6
1986	41	44.1	40.9				
2000	58	42.2	39.5				
2001	44	43.9	40.7				

41.9

MISCELLANEOUS STATS

2001

2009 56 48.1

don Coutu (23)	WIIJCELEAR
nall Morgan (22)	PASSING EFFICIENCY
	Year – Rating

2002	_	138.5
2005	_	144.0

QB SACKS
Year - No. (Yds.)
2002 - 45 (-315)
2004 – 37 (-266)
2007 – 42 (-294)

FEWEST QB SACKS ALLOWED

Year –	No. (Yds.)
2009 –	12 (-96)

TACKLES FOR LOSS Year - No. (Yds.) 2002 - 116 (-519)

F	IRS	r DC	WNS	3
*	7	TAT .	(D/D)	A /DT

Year -	No.	(R/PA/PE)
2005 -	258	(82/148/27)

Year - No. (R/PA/PE)
2005 – 258 (82/148/27)
2011 – 296 (121/155/20)

3RD CONVERSIONS

PUNT RETURNS

Year	_	Pct.	
1997	-	.480	

4TH CONVERSIONS

Year - Pct. 2004 – .786

4TH DOWN DEFENSE

Year - Pct. 1995 - .720 1996 - .820

TO MARGIN

Year – Margin 1989 - 1.09 (+12) 2014 - 1.23 (+16)

RED ZONE DEFENSE

Year - Pct. 2002 - 58.8

KICKOFF COVERAGE

Year – Net Avg. 2010 – 46.4

EORGIA

L

L

1984 NCAA TOP SIX AWARD **TERRY HOAGE** ROV (1980-83)



Georgia's two-time All-America and Academic All-America roverback Terry Hoage probably best characterized the ideal of the

student-athlete. For his achievements both on and off the field, Hoage became Georgia's first recipient of the NCAA Top VI Award at the NCAA convention in January, 1984.

The Top Six Award is presented annually to student-athletes who have achieved athletic success, shown leadership qualities and displayed academic prowess.

He set a school record with 12 interceptions during the 1982 season. He placed fifth in the 1983 Heisman Trophy balloting — the highest finish ever for a defensive back at that time.

Hoage maintained a 3.7 grade point average in Genetics.

1998 TOP EIGHT AWARD MATT STINCHCOMB OT (1995-98)



One of the the most decorated players in Georgia football history, Matt Stinchcomb, was honored with the 1998 NCAA Top

Eight Award. The Top VIII Award is presented annually to eight studentathletes for their achievement in athletics, academics, and leadership. Atwo-time All-America OT, two time Academic All-America, and national Academic All-American of the Year in 1998, Stinchcomb also was a twotime member of the AFCA Good Works Team recognizing outstanding community service. A finalist for the Rotary Lombardi Award, he received post-graduate scholarships from the NCAA, National Football Foundation, and won the Burger King Scholar-Athlete of the Year for Division 1-A. He graduated with a 3.96 grade point average in business.

2002 TOP EIGHT AWARD JON STINCHCOMB OT (1999-2002)



Following in the footsteps of his older brother Matt, Bulldog lineman Jon Stinchcomb became the third Georgia football player to receive the

prestigious NCAA Top VIII Award, presented to eight student-athletes for accomplishments in both academics and athletics as well as character and leadership.

A semifinalist for the 2002 Lombardi Award, Stinchcomb was named to the Walter Camp All-America team and the Verizon/CoSIDA Academic All-America squad. A first-team All-Southeastern Conference selection by the AP and the SEC Coaches, he anchored the Bulldog line in leading Georgia to a record-setting 13-1 record, SEC title and Sugar Bowl victory.

He was the male student-athlete representative to the University's athletics board of directors. He held a 3.75 grade point average in microbiology.

1997 NCAA TEDDY **ROOSEVELT AWARD BILLY PAYNE, DE (1966-68)**



Billy Payne, president and CEO of the Atlanta Committee for the Olympic Games, (ACOG) received the Theodore Roo-

EORGIA

BULLDOGS

sevelt Award - the NCAA's highest honor - during the annual convention in January, 1997.

The award is presented annually to a distinguished citizen who is a former college athlete and has exemplified the ideals and purposes of college athletics by demonstrating a continuing interest and concern for physical fitness and sport.

Payne, a three-year letterman for the Bulldogs (1966-68), graduated from Georgia in 1969 and earned his law degree from the University in 1973. After a successful law practice in Atlanta, he began his work of bringing the Olympic Games to Atlanta in 1988.



NCAA SILVER ANNIVERSARY AWARD

(presented to former student-athletes, on the 25th anniversary of their senior year, who have distinguished themselves in their chosen career field)

1996 NCAA SILVER ANNIVERSARY AWARD **DR. TOM LYONS, C (1968-70)**



Former University of Georgia All-America center Dr. Tom Lyons, director of the Center for Women's Care and Reproductive Surgery in Atlanta, was one of six selected nationally to receive the 1996 award.

Lyons was chosen to present the acceptance response in behalf of all Silver Anniversary winners at the 1996 NCAA convention, a group which included football legends Joe Theisman of Notre Dame and Jack Youngblood of Florida and track great Marty Liquori of Villanova.

Since beginning his medical practice full time, Lyons has become one of the nation's leading physicians in the field

of obstetrics and gynecology.

A two-time All-America and All-SEC lineman (1969 and '70), Lyons was awarded the prestigious NCAA Post-Graduate Scholarship and National Football Foundation and Hall of Fame Post-Graduate Fellowship. He was a six-year starter with the NFL's Denver Broncos, attending medical school and completed his internship and residency at the University of Colorado during his NFL playing career.

1986 NCAA SILVER ANNIVERSARY AWARD FRAN TARKENTON, QB (1958-60)



Fran Tarkenton, All-America quarterback at Georgia and All-Pro with both the Minnesota Vikings and New York Giants of the NFL, became the Bulldogs' first recipient of the prestigious NCAA Silver Anniversary Award in 1986.

A native of Athens who first played in Sanford Stadium as part of the Athens YMCA's youth games prior to Bulldog contests, Tarkenton was a two-time first-team All-Southeastern Confernce selection and led Georgia to the 1959 SEC Championship.

After throwing four touchdowns in his first NFL game, Tarkenton enjoyed an illustrious 18-year pro career and was

named the league MVP in 1975. When he retired from the NFL in 1978, Tarkenton was the league's all-time leader in passing attempts (6,467) completions (3,686), yardage (47,003) and touchdowns (342). Vikings coach Bud Grant said Tarkenton was "the greatest quarterback ever to play the game."

The same year Tarkenton received the NCAA's Silver Anniversary Award, he was also inducted into the NFL Hall of Fame. The following year, 1987, Tarkenton was enshrined into the College Football Hall of Fame as well.



1960

GEORGIA

NATIONAL FOOTBALL **FOUNDATION POST-**GRADUATE SCHOLARS

1.	GEORGIA1	2
2.	Ole Miss	.8
3.	Florida State	.7
	LSU	.7
	Tennessee	.6
	Florida	.6
7.	North Carolina	
	Furman	.5
	Alabama	.5
10.	Vanderbilt	.4
	Virginia	.4
	Auburn	
	South Carolina	
	Kentucky	
15	Clemson	
15.	N.C. State	
	Georgia Tech	
	Georgia Teen)

ACADEMIC ALL-AMERICA **FOOTBALL PLAYERS**

1.	GEORGIA23
2.	Ole Miss22
3.	LSU21
	Alabama 21
5.	Georgia Tech 18
6.	Florida16
	Florida State16
	Duke 16
9.	Vanderbilt 13
	Furman 13
	Auburn 13
12.	Arkansas12
13.	Tennessee 11
14.	Miss. State9
	N.C. State9
16.	Delta State 7

NCAA POST-GRADUATE SCHOLARS - FOOTBALL

1.	GEORGIA13
	U. of the South13
3.	Furman10
	Florida10
5.	Ole Miss9
6.	Georgia Tech6
	Wake Forest6
	Alabama6
9.	Miss. State5
	Tennessee5
11.	Clemson4
	UT-Chattanooga4
	Vanderbilt4

NCAA POST-GRADUATE SCHOLARS - ALL **SPORTS**

1.	GEORGIA70
2.	Florida38
3.	Tennessee33
4.	Alabama29
5.	North Carolina26
6.	U. of the South25
7.	N.C. State23
9.	Clemson22
8.	Virginia17
10.	Kentucky15
	-

ACADEMIC ALL-STARS

ACADEMIC ALL-AMERICANS

.....Fran Tarkenton, QB

	, ,
1965	Bob Etter, PK
1966	Lynn Hughes, S
1966	Bob Etter, PK
1968	Bill Stanfill, DT
1971	Tom Nash, OT
1971	Mixon Robinson, DE
1975	Glynn Harrison, RB
1977	Jeff Lewis, LB
1981	Terry Hoage, ROV (2nd team)
1982	Terry Hoage, ROV
1983	Terry Hoage, ROV
1992	Todd Peterson, PK
1992	Alec Millen, OT (2nd team)
1997	Matt Stinchcomb, OT
1998	Matt Stinchcomb, OT
1998	Kirby Smart, FS (2nd team)
2000	Jon Stinchcomb, OT (2nd team)
2001	Jon Stinchcomb, OT
2002	Jon Stinchcomb, OT
2010	Drew Butler, P
2011	Drew Butler, P
2012	Ty Frix, SN
2012	Aaron Murray, QB
2013	Aaron Murray, QB

NATIONAL FOOTBALL FOUNDATION SCHOLAR-ATHLETE AWARDS

Bobby Etter PK	1966
7Tommy Lawhorne, LB	1967
Billy Payne, DE	1968
Tim Callaway, DG	1969
Tommy Lyons, C	1970
Tom Nash, OT	1971
Jeff Lewis, LB	1977
3Terry Hoage, ROV	1983
3Matt Stinchcomb, OT	1998
2Jon Stinchcomb, OT	2002
David Greene, QB	2004
Drew Butler, P	2011
3Aaron Murray, QB	2013

COSIDA ACADEMIC ALL-AMERICA HALL OF FAME 2004 Terry Hoage, ROV

NCAA POST-GRADUATE SCHOLARSHIP HONOREES

1968	Tommy Lawhorne, LB
1969	Billy Payne, DE
1971	Tommy Lyons, C
1972	Tom Nash, OT
1972	Mixon Robinson, DE
1978	Jeff Lewis, LB
1980	Jeff Pyburn, QB
1981	Chris Welton, ROV
1983	Terry Hoage, ROV
1987	Kim Stephens, OG
1988	Richard Tardits, LB
1998	Matt Stinchcomb, OT
2002	Jon Stinchcomb, O

Matt and Jon Stinchcomb of Lilburn are two of Georgia's most decorated players in history. Both earned honors as All-America, Academic All-America, and selection to the AFCA National Good Works Team. Both also were named recipients of the NCAA Post-Graduate Scholarship and National Football Foundation Post-Graduate Scholarship. Matt is currently with the Tampa Bay Buccaneers while Jon was drafted in 2003 by the New Orleans Saints.

ACADEMIC ALL-SEC

1954 Len Spadifino, OG, Chemistry; Bob Clemens, FB, Agriculture

1955 Len Spadifino, OG, Chemistry

1956 George Whitton, HB, Commercial Art

1957 Jimmy Orr, HB, Business Adm.

1959 Pat Dye, G, Phys. Ed.; Fran Tarkenton, QB, Business Adm.

1960 Fran Tarkenton, QB, Business Adm.

1962 Billy Knowles, HB, Business Adm.

1963 Billy Knowles, HB, Business Adm.

1964 George Nowicki, E, History; Bob Etter, PK, Math; Pat Hunnicutt, DB, Pre-Med

1965 Bob Etter, PK, Math; Lynn Hughes, S, Ac-

1966 Bob Etter, PK, Math; Kirby Moore, QB, Business Adm.; Tommy Lawhorne, LB, Pre-Med; Lynn Hughes, S, Accounting

1967 Billy Payne, T, Pre-Law; Kirby Moore, QB, Business Adm.; Tommy Lawhorne, LB, Pre-Med; Jake Scott, S, Business

1968 Bruce Yawn, C, Business; Billy Payne, E, Pre-Law; Bill Stanfill, DT, Education; Happy Dicks, LB, Pre-Med

1969 Tommy Lyons, C, Arts & Sciences; Lee Daniel, DT, Arts & Sciences; Tim Callaway, DG, Business

1970 Tom Nash, OT, Education; Tommy Lyons, C, Arts and Sciences

1971 Tom Nash, OT, Economics: Mixon Robinson, DE, Pre-Med; Chuck Heard, DT, Pre-Med

1972 Mac McWhorter, OG, Education; Len Ellspermann, DE, Business

1973 Mac McWhorter, OG, Education

1975 Hugh Hendrix, OG, Business; Glynn Harrison, RB, Pre-Law; Kevin McLee, RB, Education; Allan Leavitt, PK, Arts and Sciences; Dicky Clark, DE, **Business Education**

1976 Matt Robinson, QB, Journalism; Kevin McLee, RB, Education; Dicky Clark, DE, Business; Johnny Henderson, DB, Business; Ben Zambiasi, LB,

1977 Jeff Pyburn, QB, Liberal Arts; Jeff Lewis, LB, Pre-Law

1978 Mark Hodge, TE, Finance; Jeff Pyburn, QB, Liberal Arts; Steve Dennis, DE, Finance; Chris Welton, DB, Pre-Med

1979 Jeff Pyburn, QB, Liberal Arts; Jay Russell, SE, Physical Ed

1980 Frank Ros, LB, Business Ed.; Greg Bell, CB, General Business; Chris Welton, ROV, General Busi-

1981 Warren Gray, OT, Agriculture; Terry Hoage, ROV, Pre-Med



ACADEMIC ALL-SEC

1982 Terry Hoage, ROV, Genetics; Jim Broadway, P, Finance

1983 Terry Hoage, ROV, Genetics; Warren Gray, OG, Agriculture

1984 Jeff Sanchez, SAF, Business; John Little, ROV, Business

1985 John Little, ROV, Marketing; Paul Messer, SN, Marketing; Mike Brown, DB, Business Mgt.; Andy Loy, OLB, Distributive Education

1986 Rusty Beasley, CB, Business; Steve Harmon, SAF, Marketing; Kim Stephens, OG, Mathematics; Todd Williams, QB, Business Ed.; Rick Fromm, DB, Biology, Pre-Med

1987 Kevin Brown, TB, Business; Mike Brown, ROV, Management; Will Colley, DT, Bus. Management; Mark Lewis, SN, Accounting; George Mrvos, OG, Criminal Justice; Kim Stephens, OG, Mathematics; Richard Tardits, DE, Int. Business; Mark Vincent, CB. Finance

1988 Chris Broom, TE, Trade & Ind. Ed.; Melvin Henderson, OG, Anthropology; Mark Lewis, Snapper, Accounting; Richard Tardits, LB, Int. Business

1989 Chris Broom, TE, Trade & Industrial Ed.; Jimps Cole, SN, Math Ed.; Virgil Cole, OT, Criminal Justice; Lee Fincher, P, Risk Mgt. and Ins.; John Kasay, PK, Broadcast News

1990 Brian Bowers, PK, Pharmacy; Chris Broom, TE, Social Science Ed.; Torrey Evans, LB, Business; Preston Jones, QB, Business; John Kasay, PK, Broadcast News; Scott Rissmiller, SN, Psychology; Bill Rosenberg, OG, Accounting; Greg Talley, QB, Speech Comm.; Richard Turner, CB, Health and P.E.; George Wynn, CB, Criminal Justice

1991 Scot Armstrong, P, Business; Preston Jones, QB, Business; Alec Millen, OT, Psychology; Steve Moore, WR, Mgt. Science; Todd Peterson, PK, Finance; Scott Rissmiller, SN, Biology; Jack Swan, OG, English; Greg Talley, OB, Speech Comm; George Wynn, CB, Criminal Justice

1992 Scot Armstrong, P, Business; Damon Evans, WR, Finance; Torrey Evans, LB, Finance; Robert Greene, WR, Environ. Health; Al Jackson, CB, Criminal Justice; Preston Jones, QB, Finance; Alec Millen, OT, Psychology; Todd Peterson, PK, Finance; Jason Pickett, LB, Accounting; Scott Rissmiller, SN, Biology; Bill Rosenberg, NG, Int. Business; Jack Swan, C, English; Chris Wilson, CB, Economics; Eric Zeier, QB, Business

1993 Robert Greene, WR, Environ. Health; Danny Ledbetter, MLB, Risk Mgt. & Ins.; Chris McCranie, DB, Speech Comm.; Will Muschamp, SS, Speech Comm.; Brett Pellock, P, Biology; Eric Zeier, QB, Business

1994 James Exley, OLB, Business; Bryan Jones, ILB, Business; Chris McCranie, FLK, Int. Business; Brett Pellock, P, Microbiology; Alandus Sims, FS, Political Science; Trey Sipe, CB, Ag. Engineering;

Marcus Smith, FS, Pre-Med; James Warner, TE, Consumer Econ.

1995 Mike Bobo, QB, Business; Chris McCranie, SE, Business; Kirby Smart, FS, Business; Brian Smith, QB, Biology; Marcus Smith, SE, Microbiology; Troy Stark, TT, Consumer Econ.; Travis Stroud, NG, Business; Paul Taylor, TE, English; David Weeks, C, Business

1996 Mike Bobo, QB, Marketing; Derrick Byrd, BK, Consumer Econ.; Drew Cronic, SE, Math Education; Brent Davis, TE, Management; Douglas Hene, LB, Finance; Doug Huff, QB, Exercise Science; Ryan Krusac, PK, Art Education; Larry Mann, FS, Consumer Econ.; Chris McCranie, SE, Int. Business; Benjamin Puckett, , Biology; Ryan Sanderson, PK, MIS; Trey Sipe, SS, Biomed. Eng.; Kirby Smart, FS, Finance; Brian Smith, QB, Biology; Matt Stinchcomb, OT, Business; Spencer Thomas, SE, Landscape Arch.; Hines Ward, SE, Consumer Econ.

1997 Larry Brown, TE, Family & Consumer Sci.; Doug Hene, LB, Finance; Steve Herndon, OG, Bus. Ed.; Chad Holleman, PK, Gen. Bus.; Mark Johnson, PK, Biology; Matthew Knisely, LB, Gen. Bus.; Jeremy Lewis, OT, Gen. Bus.; Robert Matthews, SN, Ex. Sciences; Brett Millican, RB, Gen. Bus.; Brent Parks, QB, Pre-Law; Brady Pate, C, Arts & Sciences; Brad Register, BT, Bioengineering; Trey Sipe, SS, Bioengineering; Kirby Smart, FS, Finance; Paul Snellings, BK, Rec. & Leisure Studies; Matt Stinchcomb, OT, Gen.Bus.; Hines Ward, SE, Consumer Eco.

1998 Ronnie Bradley, RB, Child & Fam. Devel.; Adrian Goodman, LB, Child & Fam. Devel.; Brett Hansen, LB, Finance; Doug Hene, LB, Finance; Steve Herndon, OG, Business Ed.; Chad Holleman, PK, Finance; Jeremy Lewis, SN/OG, Gen. Business; Dustin Luckie, LB, Speech Comm.; Miles Luckie, C, Speech Comm.; Robert Matthews, SN, Exercise & Sports Sci.; Brett Millican, RB, Gen. Business; Brent Parks, QB, Pre-Law; Brady Pate, C, Finance; Brad Register, OG, Biology; Bruce Sills, OG/SN, Risk Mgt. and Ins.; Kirby Smart, SAF, Finance; Matt Stinchcomb, OT, Finance; Mike Usry, QB, Sports Studies

1999 Will Goldman, OT, Nutrition Sci.; Brett Hansen, SLB, Finance; Steve Herndon, OG, Bus. Edu.; Chad Holleman, PK, Physical Edu./ Sports Studies; Jonas Jennings, OT, Sports Studies; Dustin Luckie, DE, Speech Comm.; Brett Millican, RB, Finance; Jason Nesbit, DE, Man.Info. Systems; Brady Pate, C, Finance; Brad Register, OG, Microbiology; Jon Stinchcomb, OT, Pre-Med.

2000 David Claassen, P, Spanish; Benjamin Dukes, DL, Man. Info. Sys.; David Jacobs, DE, Housing; Jonas Jennings, OL, Sport Stud; Jevaris Johnson, TE, Child & Fam. Devel.; Brett Kirouac, P, Sports Business; Brett Millican, RB, Finance; Brady Pate, OL, Finance; Cory Robinson, CB, Speech Comm.; Jon Stinchcomb, OT, Microbio.; Kirby Towns, WR, Business

2001 Johnny Brown, RB, Sport Studies; David Claassen, P, Spanish; Ben Dukes, DL, M.I.S.; Brett Kirouac, PK, Finance; Ben Lowe, OG, Tech. Studies; LaBrone Mitchell, FLK, Sport Studies; Jeremy Nelson, RB, Biology; Jason Nesbit, RB, Marketing; Jermaine Phillips, SS, Sport Studies; Braxton Snyder, RB, Sport Studies; Reggie Stargill, OG, Child & Fam. Devel.; Jon Stinchcomb, OT, Microbiology; Justin Womack, SS, Sport Studies

2002 Billy Bennett, PK, Finance; Jarrett Berry, FLK, Agricult. Business; David Claassen, P, Internat. Business; Ryan Davis, WC, Health and PE; Tony Gilbert, MLB, Special Education; David Greene, QB, Management; Jake Hooten, ST, Finance; Adam Johnson, FLK, Economics: Sean Jones, FS, Sport Studies; Brett Kirouac, PK, Finance; Ben Lowe, NG, Education; LaBrone Mitchell, SE, Sports Studies; Jared Noblet, DE, Sports Studies; Braxton Snyder, FB, Sports Studies; Jon Stinchcomb, ST, Microbology; Russ Tanner, C, Education; Jeremy Thomas, FB, English; J.T. Wall, FB, Sports Studies; Justin Womack, FS, Arts and Sciences

2003 Billy Bennett, PK, Management; Patrick Croffie, SC, Child & Fam. Devel.; Michael DiFiore, TE, Business; John DeGenova, SG, Psychology; David Greene, QB, Risk Mgt. and Ins.; Derrick Holloway, LB, Economics; Jake Hooten, OT, Finance; John Huber, LB, Broadcast News; Lee Jackson, P, Housing; Marcus Jackson, DE, Business; Adam Johnson, FLK, Marketing; Brian Jordan, SN, Biological Science; William Koehler, SG, Mgt. Info. Systems; Adam Kohler, Journalism; Porter Lady, TG, Food Science; Bryan Mc-Clendon, FLK, Sport Studies; Martrez Milner, TE, Sport Studies; Ryan Schnetzer, SG, Biological Science; Joe Tereshinski, QB, Business; Jeremy Thomas, FB, English; Reggie Weeks, TG, Management

2004 Sean Bailey, FLK, Business; John DeGenova, SG, Psychology; David Greene, QB, Risk Managment; Albert Hollis II, RB/DB, Agribusiness; Jacob Hooten, OT, Finance; Lee Jackson, P/H, Housing; Brian Jordan, SN, Pre-Med; William Koehler, NG, Mgm Info Sciences; Porter Lady, TG, Food Science; Bryan McClendon, SE, Rec & Lesisure St.; Bartley Miller, OG, Business; Quentin Moses, DE, Rec & Lesisure Study; Gary Rymer, TE; Ryan Schnetzer, C, Biological Sciences; D.J. Shockley, QB, Speech Comm.; Russ Tanner, C, Sports Studies; Joseph Tereshinski III,QB Finance; Jeremy Thomas, FB, English; Evan Wells, SE, Consumer Science; Stephen White, DE, Biology

2005 Benjamin Boyd, LB, Sports Studies; Jeff Busbee, LB, Business; John DeGenova, SG, Psychology; Chris Gaunder, LB, Biology; Mike Gilliam, DB, Agribusiness; Mikey Henderson, WR, Housing; Trahern Holden, TE, Middle School Ed.: Lee Jackson, H, Housing; Brian Jordan, SN, Biologicial Sciences; Charles Krauth, SE, Business; Justin Lyles, OL, Consumer Economics; Bryan McClendon, SE, Rec. & Leis. Stud.; Brian Mimbs, P, Business; Quentin Moses, DE, Rec. & Leis. Stud.; Joseph O'Keefe, SE, Finance; Mitchell Pittman, WR, Agribusiness; Ben Reaves, WR, Health & Phys. Education; Ryan Schnetzer,





ACCENT ON ACADEMICS



C, Biological Sciences; Ryan Sewell, SE, Risk Mgemt. & Insurance; D.J. Shockley, QB, Speech Communication; Brannan Southerland, FB, Business; Russ Tanner, C, Speech Communication; Joe Tereshinski III, QB, Risk Mgemt. & Ins.; Brett Thomason, FB, Sports Studies; Stephen White, DE, Biology; Des Williams, FB, Consumer Economics

2006 Sean Bailey, FLK, Real Estate; Dale Dixson, DT, Psychology; Kris Durham, SE, Sport Studies; Gordon Ely-Kelso, P, Geography Chris Gaunder, LB, Biology; Mikey Henderson, FLK, Housing; Trahern Holden, TE, Middle School Education; Evan Kobialka, FLK, Risk Mgmt. & Insurance; Justin Lyles, DT, Consumer Economics; Brian Mimbs, P, Risk Management & Insurance; Quentin Moses, DE, Rec. & Leisure Studies; Joseph O'Keefe, ROV, Finance; Mitchell Pittman, FS, Agribusiness; Joe Tereshinski, QB, Finance; Tommy Watkins, LB, Business; Stephen White, FB, Biology

2007 Benjamin Boyd, MLB, Housing; Shaun Chapas, FB, Business; Jonathan DeLaureal, QB, Finance; Kris Durham, SE, Middle School Education; Bo Fowler, SN, Child & Family Development; Chris Gaunder, MLB, Biology; Demiko Goodman, FLK, Consumer Economics; Andrew Gully, DE, Consumer Economics; Mikey Henderson, FLK, Housing; Wes Jacobs, DE, Finance; Andrew Johnson, SS, Bio Engineering; Justin Lyles, DT, Consumer Economics; Brian Mimbs, P, Risk Management & Insurance; Casey Nickels, TE, Business; Mitchell Pittman, SLB, Agribusiness; Jeff Potterbaum, TE, Sociology; Brannan Southerland, FB, Consumer Econ.; Matthew Stafford, QB, Journalism; Bo Stansell, PK, Unspecified; Trinton Sturdivant, LT, Exercise & Sport Sci.; Will Sullivan, MLB,

2008 Geno Atkins, DT, Housing; Drew Butler, P, Journalism; Shaun Chapas, FB, Marketing; Joe Cox, QB, Psychology; Ricardo Crawford, DT, Housing; Matthew DeGenova, DE, Management; Jonathan deLaureal, QB, Finance; Kris Durham, WR, Middle School Education; Bo Fowler, SN, Child & Family Development; Ty Frix, SN, Bio Engineering; Andrew Gully, DE, Consumer Economics; Wes Jacobs, DE, Finance; Andrew Jensen, PK, Risk Management & Insurance; Andrew Johnson, FS, Bio Engineering; Ben Jones, C, Arts and Sciences; Jeremy Lomax, DE, Finance; Mohamed Massaquoi, WR, Psychology; Brian Mimbs, P, Risk Management & Insurance; Casey Nickels, OT, Finance; Christian Norton, CB, Economics; Josh Sailors, FB, Biology; Richard Samuel, TB, Arts and Sciences; Brannan Southerland, FB, Consumer Economics; Matthew Stafford, QB, Speech Communication; Trinton Sturdivant, OT, Business; Kade Weston, DT, Housing; Aron White, TE, Business; Charles White, LB, Business; Tony Wilson, WR, Housing

2009 Cameron Allen, LB, Bio Engineering; Taylor Bradberry, FLK, Exercise & Sports Science; Drew Butler, P, Pre-Journalism, Shaun Chapas, FB, Pre-Business, Joe Cox, QB, Psychology; Ricardo Crawford, DT, Housing; Mat-

thew DeGenova, DE, Pre-Business; Trenton Dittmer, P, Chemistry; Kris Durham, SE, Education; Bryan Evans, FS, Housing; Ty Frix, SN, Biomedical Engineering; Chad Gloer, CB, Pre-Business; Jackson Griffeth, LB, Agriculture Engineering; A.J. Harmon, LT, Education; Dontavius Jackson, TB, Housing; Andrew Jensen, PK, Risk Management & Insurance; Andrew Johnson, SS, Biomed. Engineering; Ben Jones, C, Education; Kevin Lanier, FB, Biological Science; Dallas Lee, C, Sports Management; Jeremy Longo, DL/LB, Criminal Justice; Zach Mettenberger, QB, Pre-Journalism; Aaron Murray, QB, Pre-Journalism; Casey Nickels, RT, Finance; Craig Sager, WR, Pre-Journalism; Josh Sailors, WR, Biology; Jordan Stowe, PK, Psychology; Trenton Turner, TE, Pre-Business; Jason Veal, LB, Pre-Business/Finance; Brandon Wheeling, DT, Health & PE; Aron White, TE, Pre-Business.

2010 Cameron Allen, FG, Bio. Engineering; John Bodin, OG, Anthropology; Taylor Bradberry, FLK, Exercise & Sport Science; Brian Brewer, TB, Exercise & Sport Science; Christopher Burnette, C, Finance; Drew Butler, P, Telecommunication Arts; Shaun Chapas, FB, Marketing; Orson Charles, TE, Ag. Engineering; Matt DeGenova, DE, Finance; Kris Durham, SE, Middle School Education; Reuben Faloughi, OLB, Psychology; Ty Frix, SN, Biological Engineering; Ben Jones, C, Health & PE; Jeremy Longo, DE, Housing; Arthur Lynch, TE, Health & PE; Aaron Murray, QB, Psychology; Josh Murray, SS, Management; Ben Reynolds, C, Biology; Derek Rich, TE, Finance; Blake Sailors, CB, Consumer Econ.; Josh Sailors, FB. Biology; Wesley Van Dyk, TB, Management; Jason Veal, ILB, Finance; Aaron White, TE, Management; Charles White, ILB, Management

2011 Michael Bennett, SE, Sport Management; Greg Bingham, QB, Intl. Affairs; John Bodin, OG, Anthropology; Brandon Bogotay, PK, Family Financial Planning; Taylor Bradberry, FLK, Health Promotion; Chris Burnette, OG, Finance; Drew Butler, P, Sport Management; Corey Campbell, LB, Biology; Luis Capella, CB, Economics; Orson Charles, TE, Housing; Chris Conley, WR, Journalism; Matthew DeGenova, OLB, Sport Management; Scott Eichler, PK, Ag. Engineering; Michael Erdman, WR, Marketing; Reuben Faloughi, OLB, Psychology; Ty Frix, SN, Biological Engineering; Austin Herod, SS, Exercise & Sport Science; Ben Jones, C, Health & PE; Aaron Murray, QB, Psychology; Connor Norman, SS, Exercise & Sport Science; Alex Parsons, TB, Exercise & Sport Science; Ben Reynolds, C, Biology; Garrison Smith, DE, History; Trinton Sturdivant, OL, Finance; Jeremy Sulek, LB, Finance; Wes Van Dyk, TB, Management; Kosta Vavlas, ILB, Biological Science; Jason Veal, ILB, Finance; Aron White, TE, Sport Management; Hugh Williams, OT, Forestry

2012 Faton Bauta, QB, Arts & Sciences; Greg Bingham, QB, International Affairs; Taylor Bradberry, FLK, Health Promotions; Christopher Burnette, OG, Finance; Corey Campbell, FB, Biological Sciences; Luis Capella, CB, Finance; Christian Conley, FLK, Journalism; Watts Dantzler, OL, Health & Physical Education; Scott Eichler, PK, Agricultural Engineering; Michael Erdman, SE, Management; Adam Erickson, P, Real Estate; Reuben Faloughi, OLB, Psychology; Ty Frix, SN,

Biological Engineering/MBA; Austin Herod, SS, Exercise & Sport Science; Ethan Jackson, P, Exercise & Sport Science; Jesse Jones, S, International Affairs; Kyle Karempelis, TB, Management; Richard Lowe, DE, Biology; Arthur Lynch, TE, History; Keith Marshall, TB, Management; Hutson Mason, QB, Communication Studies; Taylor Maxey, FB, Finance; Rhett McGowan, SE, Sport Management; Gregory Mulkey, TE, Agricultural Engineering; Aaron Murray, QB, Psychology; Connor Norman, FS, Exercise & Sport Science; Alexander Parsons, TB, Exercise & Sport Science; Jamal Payette, WR, Finance; Geoffrey Rapp, TE, Psychology; Lucas Redd, FS, Health & Physical Education; Ben Reynolds, C, Biology; Christian Robinson, LB, Sport Management; Dustin Royston, FB, Political Science; Garrison Smith, DE, History; Michael Thornton, N, Communication Studies; Kosta Vavlas, ILB, Biological Sciences; Hugh Williams, TE, Advertising; Drew Wilson, TE, Mathematics Education.

2013 Faton Bauta, QB, Sport Management; Patrick Beless, PK, Risk Management & Insurance; Michael Bennett, SE, Sports Management; Greg Bingham, QB, International Affairs; Chris Burnette, OG, Business; Corey Campbell, FB, Biological Sciences; Reggie Carter, ILB, Undeclared; Jared Chapple, TE, Human Development & Family Sciences; Chris Conley, FLK, Journalism; Adam Erickson, P, Real Estate; Wright Gazaway, SN, Digital & Broadcast Journalism: Devin Gillespie, SS, Criminal Justice: Austin Herod, SS, Exercise & Sport Science; Merritt Hall, FB, Management; Brandon Harton, TB, Psychology; Ethan Jackson, P, Exercise & Sport Science; Kyle Karempelis, TB, Finance; Clint Kirk, DE, Management; Tommy Long, ILB, Finance; Christian LeMay, QB, Communication Studies; Arthur Lynch, TE, History; Keith Marshall, TB, Management; Taylor Maxey, FB, Finance; Rhett McGowan, SE, Sport Management; Marshall Morgan, PK, Business; Gregory Mulkey, TE, Agricultural Engineering; Aaron Murray, QB, Psychology; Connor Norman, FS, Exercise & Sport Science; Alex Parsons, TB, Exercise & Sport Science; Dillard Pinkston, OLB, Management; Thomas Pritchard, PK, Biological Sciences; Lucas Redd, FS, Health & Physical Education; Blake Sailors, CB, Consumer Economics; Garrison Smith, DE, History; Kosta Vavlas, ILB, Biological Sciences; Hugh Williams, TE, Advertising; Drew Wilson, TE, Mathematics Education; Chris Young, FB, Criminal Justice.

2014 Faton Bauta, Sport Management; Patrick Beless, Risk Management and Insurance; Michael Bennett, Sport Management; Reggie Carter, Management; Jared Chapple, Human Development and Family Science; Chris Conley, Journalism; Aaron Davis, Finance; Adam Erickson, Real Estate; Trent Frix, Risk Management; Devin Gillespie, Criminal Justice; Clay Johnson, Middle School Education; Kyle Karempelis, Finance; Thomas Long, Finance; Keith Marshall, Finance; Hutson Mason, Communication Studies; Taylor Maxey, Finance; Marshall Morgan, Finance; Javonte Nelson, Sport Management; Thomas Pritchard, Biological Science; Lucas Redd, Health and Physical Education; Michael Scullin, Mechanical Engineering; Billy Seward, Finance; Kenneth Towns, Management; Kosta Vavlas, Biological Science; Glenn Welch, Business

GEORGIA'S AVERAGE YEARLY ATTENDANCE — ALL GAMES

Year	Games	Attendance	Average	Largest Crowd / Attendance
2009	12	965,310	91,452	at Tennessee103,261
2008	11	1,048,764	87,397	6 games92,746
2004	11	947,734	86,157	6 games92,746
2007	12	1,026,656	85,555	at Tennessee107,052
2006	12	1,023,182	85,265	7 games92,746
2012	13	1,106,092	85,084	6 games92,746
2013	12	1,010,099	84,175	at Tennessee102,455
2002	13	1,090,033	83,848	7 games86,520
2003	13	1,077,317	82,870	at Tennessee107,517
2010	12	989,805	82,483	6 games92,746
1998	11	905,286	82,299	Wym, Tenn, & GT86,117
2005	12	968,301	80,692	at Tennessee108,470
2014	13	1,048,408	80,647	7 games92,746
2011	13	1,040,391	80,030	at Tennessee102,455
2000	11	880,270	80,025	3 games86,520
1990	11	863,755	78,523	at Auburn85,214
1994	11	859,304	78,119	Tenn. & Clemson86,117
1984	11	855,651	77,786	at Jax. (Fla.)82,349
1992	11	851,477	77,407	3 games85,434
1999	11	844,882	76,807	at Tennessee107,247
1986	11	841,802	76,527	Georgia Tech82,122
2001	11	832,395	75,672	at Tennessee107,592
1982	11	809,372	73,579	4 Games82,122
1988	11	808,358	73,487	at Auburn85,214
1997	11	801,940	72,901	at Tennessee106,656
1996	11	794,153	72,196	Tennessee86,117
1995	11	793,608	72,146	at Tennessee95,757
1983	11	785,306	71,391	at Jax. (Fla.)82,166

Year	Games	Attendance	Average	Largest Crowd / Attendance
1985	11	784,786	71,344	at Jax. (Fla.)82,327
1989	11	784,600	71,327	at Tennessee96,058
1991	11	766,346	69,668	3 games85,434
1987	11	759,192	69,017	at Clemson82,500
1993	11	757,649	68,877	at Tennessee96,228
1981	11	755,715	68,701	Auburn82,165
1980	11	720,929	65,539	at Tennessee95,288
1978	11	651,083	59,189	at LSU77,158
1976	11	611,759	55,614	at Jax. (Fla.)70,314
1973	11	606,434	55,130	at Tennessee70,812
1972	11	599,913	54,538	at Jax. (Fla.)66,252
1968	10	543,892	54,389	at Jax. (Fla.)70,012
1979	11	596,114	54,192	at Jax. (Fla.)63,148
1977	11	592,736	53,885	at Jax. (Fla.)68,538
1969	10	531,554	53,155	at Jax. (Fla.)70,862
1967	10	512,565	51,256	at Jax. (Fla.)69,489
1974	11	560,741	50,976	at Jax. (Fla.)70,716
1970	10	507,440	50,744	at Jax. (Fla.)70,294
1971	11	554,117	50,374	at Jax. (Fla.)67,383
1975	11	522,533	47,500	at Jax. (Fla.)70,416
1965	10	471,734	47,173	at Jax. (Fla.)61,527
1966	10	416,368	41,637	at Jax. (Fla.)62,820
1963	10	382,682	38,268	at Ga. Tech53,052
1960	10	373,492	37,349	Georgia Tech55,000
1964	10	364,142	36,414	Georgia Tech52,050
Note:	Not Inclu	ding Bowl Gan	nes	

AVERAGE HOME ATTENDANCE SINCE 1967

	No. of Home	Total	Average	National
Year	Games	Attendance	Attendance	Ranking
2014	7	648,922	92,746	9th
2013	6	556,476	92,746	7th
2012	7	648,922	92,703	7th
2011	6	555,676	92,612	7th
2010	6	556,476	92,746	7th
2009	6	556,476	92,746	6th
2008	6	556,476	92,746	6th
2007	7	649,222	92,746	5th
2006	7	649,222	92,746	5th
2005	6	556,476	92,746	5th
2004	6	556,476	92,746	5th
2003	6	552,348	92,058	5th
2002	7	605,640	86,520	5th
2001	6	519,120	86,520	6th
1999	6	516,702	86,117	5th
1998	6	513,710	85,618	5th
2000	6	506,922	84,487	7th
1995	6	503,687	83,948	6th
1992	6	499,162	83,194	6th
1991	6	496,243	82,707	6th
1997	6	494,375	82,396	7th
1983	6	492,432	82,072	4th
1984	6	492,037	82,006	7th
1982	6	490,081	81,680	5th
1989	6	489,210	81,535	6th
1994	6	488,633	81,439	5th
1985	6	485,616	80,936	5th
1981	6	484,162	80,694	5th
1988	6	481,704	80,284	6th
1990	6	481,036	80,173	6th
1986	6	477,573	79,596	5th
1987	6	476,614	79,436	5th
1996	6	475,639	79,273	9th
1993	6	468,457	78,076	7th
1980	7	425,750	60,821	16th
1979	6	361,000	60,167	18th
1972	6	348,277	58,046	
1969	5	289,555	57,911	
1968	5	288,469	57,694	
1970	5	285,427	57,085	
1976	6	342,225	57,038	
1967	4	222,011	55,503	
1971	5	275,997	55,199	
1973	6	325,400	54,233	
1977	6	321,400	53,567	
1974	6	289,400	48,233	
1978	6	288,800	48,133	
1975	6	288,300	48,050	

CONSECUTIVE SELLOUTS - 64 (Starting 9.1.2001 vs. Ark. St. through 9.10.2011 vs. S.C.)

LARGEST SANFORD **STADIUM CROWDS**

		_		
Attendance	Opponent	Date 7.46		
	ORTH SKYSUITES ADDITI			
1.92,746	Georgia Southern	Sept. 4, 2004		
*****	69 games (92,746) 2004 -20			
	RTH UPPER DECK ADDIT			
1.92,058	Middle Tenn. St.	Sept. 6, 2003		
	6 games (92,058)	2003		
	<u> 0 SKYSUITES ADDITION (</u>			
1. 86,520	Georgia Southern	Sept. 9, 2000		
	16 games (86,520)	2000-2002		
<u>199</u>	4 SKYSUITES ADDITION			
1.86,117	Tennessee	Sept. 10, 1994		
	17 games (86,117)	1994-1999		
<u>199</u>	I WEST END ENCLOSED			
1.85,434	Louisiana State	Sept. 7, 1991		
	7 games (85,434)			
<u>198</u>	1981 EAST END ENCLOSED (82,122)			
1. 82,165	Auburn	Nov. 14, 1981		
2. 82,122	Clemson	Sept. 6, 1982		
	24 games (82,122)	1982-1990		
27. 82,100	South Carolina	Sept. 26, 1981		
28.82,077	Ole Miss	Oct. 1, 1988		
29.82,011	Georgia Tech	Nov. 26, 1988		
30. 82,007	Baylor	Sept. 16, 1989		
<u>1967 DOUBLE DECKED (59,200)</u>				
1. 63,000	Auburn	Nov. 17, 1979		
2. 62,891	Auburn	Nov. 13, 1971		
3. 62,800	Georgia Tech	Nov. 29, 1980		
4. 62,200	South Carolina	Nov. 1, 1980		
5. 61,800	Clemson	Sept. 20, 1980		
6. 61,000	LSU	Oct. 13, 1979		



GEORGIA BULLDOGS





Nothing like being "Between the Hedges" at Georgia's Sanford Stadium

With a \$25 million expansion completed in 2003 and another \$8 million in 2004, Sanford Stadium added a second upper deck on the north side and 27 new north side SkySuites bringing the new stadium capacity to 92,746--the ninth largest on-campus stadium in the country.

Named for the late Dr. S. V. Sanford, former president of the University and Chancellor of the University system, Georgia's Sanford Stadium celebrated its 75th anniversary in 2004. An overflow crowd of 30,000 saw the stadium's first game on October 12, 1929, when Yale University made its only trip South. Georgia won the now famous game when a young sophomore end from Macon, Vernon "Catfish" Smith, scored all 15 of the Bulldogs' points. Final score, Georgia 15, Yale 0.

Through the years, the stadium has experienced various expansion

projects. In 1940, lights were added to the field level paving the way to the first Sanford Stadium night game, a 7-7 tie between Georgia and Kentucky on October 26, 1940.

Eventually, the East end of the stadium was enclosed, more lights added, and the capacity increased to 82,122. The 1991 project cost the University Athletic Association \$3.7 million and enclosed the West end. The price tag was rather hefty, considering that the original price to build the stadium was a mere \$360,000.

Legendary Sanford Stadium added yet another chapter to its history by hosting the medal round of the 1996 Olympic men's and women's soccer competition, watched via television by over 3 billion people around the world

QUICK FACTS

GEORGIA'S HOME RECORD: 330-102-9

FIRST GAME: 10/12/1929 - Ga. 15, Yale 0 (Att. 30,000+) **FIRST NIGHT GAME:** 10/26/1940, Georgia 7, Kentucky 7 **FIRST NIGHT GAME, NEW LIGHTS:** 9/6/1982

Georgia 13, Clemson 7

FIRST LOSS: 11/14/1931 - Tulane 20, Georgia 7

LONGEST HOME STREAK: 24 wins

(9/13/1980-11/12/1983)

LARGEST HOME CROWD: 92,746

CAPACITY 2011: 92,746



Sanford Stadium grew to its current capacity of 92,746 in 2004.

Top 10 largest on-campus stadiums

1. Michigan Stadium, University of Michigan (109,901) field turf

- 2. Beaver Stadium, Penn State University (106,572) natural
- 3. Ohio Stadium, Ohio State University (104,851) natural
- 4. Kyle Field, Texas A&M, (102,500), natural
- 5. Neyland Stadium, University of Tennessee (102,455) natural
- 6. Bryant-Denny Stadium, University of Alabama (101,821), natural
- 7. Darrell K. Royal-Texas Memorial/Jamail Field (100,119) field turf
- 8. Tiger Stadium, LSU (102,321) natural
- 9. SANFORD STADIUM, GEORGIA (92,746) natural
- 10. Ben Hill Griffin Stadium, University of Florida (88,548) natural

Capacity of SEC Stadiums:

- 1. Kyle Field, Texas A&M (102,500) natural
- 2. Neyland Stadium, University of Tennessee (102,455) natural
- 3. Tiger Stadium, LSU (102,321) natural
- 4. Bryant-Denny Stadium, Alabama (101,821) natural1
- 5. SANFORD STADIUM, GEORGIA (92,746) natural
- 6. Ben Hill Griffin Stadium, University of Florida (88,548) natural
- 7. Jordan-Hare Stadium, Auburn (87,451) natural
- 8. Williams-Brice Stadium, South Carolina (80,250) natural
- 9. Memorial Stadium/Faurot Field, Missouri (77,000) field turf
- 10. Razorback Stadium, Arkansas (72,000) field turf
- 11. Davis Wade Stadium, Mississippi State (61,337) natural
- 12. Commonwealth Stadium, Kentucky (61,000) natural
- 13. Vaught-Hemingway Stadium, Ole Miss (60,580) field turf
- 14. Vanderbilt Stadium, Vanderbilt (40,550) natural



The Centennial Olympic Games of 1996 added a historic chapter to the 70-plus year history of Sanford Stadium. The home of the Bulldogs hosted the medal round of the men's and women's Olympic soccer in July, 1996.

The largest crowd ever to witness a women's soccer game saw the United States defeat China, 2-1, to claim the first-ever women's Olympic gold medal in the sport.



Georgia Coaches At Home

Harry Mehre: 25-7-2 (.765) Wally Butts: 65-24-4 (.720) Vince Dooley: 111-27-2 (.800)

Ray Goff: 29-13 (.690) Jim Donnan: 22-8 (.733) Mark Richt: 74-15 (.831)

85 YEARS IN SANFORD STADIUM

1929.....Sanford Stadium Built

Named for Dr. Steadman Vincent Sanford, former UGA president and University System of Georgia chancellor. Seating Capacity: 30,000; Construction cost: \$360,000.

1940.....Lights erected on field level

1949..... 6,000 seats added to South stands

New seating capacity to 36,000.

1964.... 7,621 seats added to end zone; New seating capacity to 43,621. Lights removed from field level.

1967....Sanford Stadium Double-Decked

19,640 seats added....New seating capacity to 59,000.

Club level seating added, press box area and President's box.; Project cost \$3,000,000; Architect: Heery & Heery, Atlanta; General Contractor: Baugh & Coody, Inc., Albany, Ga.

1981.....East End Enclosed

19,000 seats added...New seating capacity to 82,122.

Project cost: \$11,500,000; Architect: Finch-Heery, Atlanta; General Contractor: Marvin M. Black Co., Norcross, Ga.

1982.....Lights Installed

12 poles; 420 metal-halide bulbs; bottom row of lights 150 feet above the playing field.

Project costs \$1,000,000; Engineers: Inglett & Stubbs, Inc. Atlanta; Architect: Lighting Associates, Lithonia, Ga.

1984....Lettermen's Club Added-East End

5,460 square feet addition; 3,000 square feet dining/meeting room; Project cost: \$386,390; Architect: Heery-Fabrap, Atlanta, Ga.; General Contractor: Terry Development, Athens, Ga.

1991.....West End Enclosed

4,205 seats added...New seating capacity to 85,434

Project cost \$3.7 million; Architect: Heery International Inc.,

Atlanta; General Contractor: Winter Construction, Atlanta

1994....30 SkySuites Constructed

Double deck luxury SkySuites atop South side upper deck. 683 seats added....New seating capacity to 86,117 Project costs over \$6 million. Completed in August, 1994. Architect: Heery International Inc., Atlanta, Ga.

General Contractor: Beers Construction, Atlanta, Ga.

2000....SkySuite/SkyClub Addition

20 New SkySuites added to existing 30 bringing total to 50; SkyClub constructed at top of South side upper deck directly under SkySuites. New seating capacity to 86,520

Project cost: \$12 million; Architect: Heery International Inc., Atlanta, Ga.; General Contractor: Mitchell Construction

2003.....North Side Upper Deck Addition

5,500 new seats added in second upper deck on North side. New Seating Capacity: 92,058, Project cost: \$25 million Architect: HNTB of Kansas City, Mo. General Contractor: Turner Construction-Sports, Atlanta Branch.

2004....North Side SkySuites Addition (27 SkySuites)

688 new seats added in new North side SkySuite level New Seating Capacity: 92,746

Project Cost: \$8 million

Architect: HNTB of Kansas City, Mo.

General Contractor: Choate of Atlanta, Ga.

2010..... Reed Plaza

Reed Plaza improvement north side stadium concourse Architect: Hughes Good O'Leary and Ryan (HGOR) / Cooper Carry

General Contractor: Turner Construction Co.

Year by Year Home Record

AT HERTY FIELD (1892-1910): 22-13-2		AT SANFORD FIELD (1911-1929): 50-10-4	
1892: 1-0	1902: 2-0	1912: 3-0-1	1922: 4-1
1893: 0-1	1903: 0-3	1913: 3-0	1923: 3-0-1
1894: 0-1	1904: 0-0	1914: 2-2	1924: 3-0
1895: 1-0	1905: 1-2	1915: 3-2	1925: 1-1
1896: 1-0	1906: 0-1-1	1916: 3-1	1926: 2-1
1897: 2-0	1907: 1-2	1917: 0-0 *	1927: 4-0
1898: 3-0	1908: 3-0	1918: 0-0 *	1928: 3-1
1899: 2-0	1909: 0-0-1	1919: 3-0-2	1929: 1-1
1900: 1-1	1910: 4-0	1920: 3-0	* WWI no games
1901: 0-2	1911: 4-0	1921: 5-0	

IN SANFORD STADIUM (1929-2013): 330-102-9

1929: 3-0 1930: 3-0 1931: 3-1 1932: 1-1-1 1933: 3-0 1934: 3-1 1935: 2-2 1936: 3-2 1937: 4-0 1938: 3-0-1 1939: 3-1 1940: 1-1-1	1951: 2-3 1952: 1-2 1953: 2-2 1954: 2-2 1955: 3-1 1956: 1-3 1957: 0-2 1958: 3-1 1959: 5-0 1960: 4-0 1961: 2-3 1962: 0-2-2	1973 : 4-1-1 1974: 4-2 1975: 5-1 1976: 6-0 1977: 3-3 1978: 6-0 1979: 2-4 1980: 7-0 1981: 6-0 1982: 6-0 1983: 5-1 1984: 5-1	1994: 4-2 1995: 3-3 1996: 3-3 1997: 5-1 1998: 4-2 1999: 5-1 2000: 5-1 2001: 4-2 2002: 7-0 2003: 6-0 2004: 5-1 2005: 5-1
	1960: 4-0		
1939: 3-1	1961: 2-3	1983: 5-1	2004: 5-1
1940: 1-1-1	1962: 0-2-2	1984: 5-1	2005: 5-1
1941: 3-0-1	1963: 2-2	1985: 4-2	2006: 5-2
1942: 3-0	1964: 4-1	1986: 5-1	2007: 6-1
1943: 5-0	1965: 3-1	1987: 4-2	2008: 4-2
1944: 4-2	1966: 4-0	1988: 6-0	2009: 4-2
1945: 2-1	1967: 4-0	1989: 4-2	2010: 5-1
1946: 5-0	1968: 4-0-1	1990: 4-2	2011: 5-1
1947: 3-1	1969: 3-2	1991: 6-0	2012: 7-0
1948: 4-1	1970: 3-2	1992: 5-1	2013: 5-1
1949: 4-1	1971: 4-1	1993: 3-3	2014: 6-1
1950: 3-1-1	1972: 4-2	•	•

UGA AWAY/NEUTRAL RECORDS

(includes bowl games)

PERIOD OF TIME

1892-1920 (while playing at Herty Field)

Home: 22-13-2 Away: 14-19-3 Neutral: 17-22-6

1911-1928 (while playing at Sanford Field)

Home: 50-10-4 Neutral 24-16-3 Away: 18-18-4

1929-2014 (while playing at Sanford Stadium)

Home: 330-102-9 Neutral: 103-102-8 Away 199-115-14

DR. STEADMAN V. SANFORD

Born August 20, 1871, Dr. Steadman Vincent Sanford joined the Georgia faculty in 1903 and instantly became one of the University's most popular people. He founded the Henry W. Grady School of Journalism in 1921, served as University Dean from 1927-32, and held the post of University president and chancellor until 1935 when he was named chancellor of the entire University System of Georgia. He also held the position of



faculty chairman of athletics while on the UGA faculty. He was the force behind the construction of Sanford Stadium in 1929 and was termed many times as "the best friend of athletics." He was largely responsible for persuading the Bulldogs of Yale to make their first trip ever south of the Mason-Dixon line to play the dedication game of Sanford Stadium in 1929. He died September 15, 1945.





STARTING LINEUPS

1957 (3-7 Overall)

Jimmy Vickers, 6-1, 186, So. Quinton Smith, 6-3, 205, Jr. Gordon Kelly, 6-3, 195, So. Riley Gunnels, 6-2, 215, Jr. LG Cicero Lucas, 5-11, 201, Jr. Dave Lloyd, 6-3, 220, So.

RG Mike Anderson, 5-10, 206, Jr. RT Nat Dye, 6-3, 217, Jr. RE

Ken Cooper, 6-3, 198, Sr. OB Charley Britt, 6-1, 178, So. Carl Manning, 5-10, 175, Jr. Gene Littleton, 5-9, 175, Jr.

George Guisler, 6-0, 175, So. RH Jimmy Orr, 6-0, 180, Sr. Theron Sapp, 6-2, 200, Jr. FB

1958

(4-6 Overall) Jimmy Vickers, 6-1, 190, Jr. LE

Riley Gunnels, 6-3, 232, Sr. LT Pat Dye, 5-11, 190, So. LG Billy Roland, 5-11, 205, Jr. Dave Lloyd, 6-3, 220, Jr.

Mike Anderson, 5-10, 205, Sr. RGRT Nat Dye, 6-3, 218, Sr.

Gordon Kelley, 6-3, 200, Jr. Bill Herron, 6-1, 201, Jr. Charley Britt, 6-1, 178, Jr.

George Guisler, 6-0, 185, Jr. Fred Brown, 5-10, 172, So. Don Soberdash, 5-10, 184, Jr.

Theron Sapp, 6-2, 201, Sr.

1959 (10-1 Overall) SEC CHAMPIONS

Jimmy Vickers, 6-2, 192, Sr. LT Larry Lancaster, 6-3, 225, Sr. LG Pat Dye, 5-11, 202, Jr.

BULLDOG

EORGIA

U

N

Phil Ashe, 6-2, 221, Jr. Billy Joe Thompson, 6-2, 216, Jr. Billy Roland, 5-11, 215, Sr.

Don Leebern, 6-3, 217, Sr.

Gordon Kelley, 6-3, 208, Sr. RE Charley Britt, 6-2, 180, Sr. Bobby Walden, 5-11, 185, Jr. QB LΉ

Bobby Towns, 6-0, 180, Sr. Don Soberdash, 5-10, 185, Sr.

Bill Godfrey, 5-11, 185, So. Tommy Lewis, 6-1, 185, Sr.

(6-4 Overall, 4-3 vS. SEC)

Ray Clark, 6-3, 205, So. Pete Case, 6-3, 212, Jr.

Pat Dye, 5-11, 201, Sr. Phil Ashe, 6-2, 215, Sr.

Wally Williamson, 5-10, 200, So. RT. Fred Lawrence, 6-1, 215, Sr.

Clyde Childers, 6-3, 196, So. OR: Francis Tarkenton, 6-1, 185, Sr.

Fred Brown, 5-10, 185, Sr. RH. Bill McKenny, 5-11, 182, Jr.

Bill Godfrey, 5-10, 185, Jr. Durward Pennington, 6-2, 192, Jr. PK:

1961 (3-7 Overall, 3-4 vS. SEC) Ray Clark, 6-3, 208, Jr.

Paul Holmes, 6-5, 212, Jr. LT:

Wally Williamson, 5-10, 201, Jr. LG: Pat Smith, 6-0, 182, Sr. C:

Kenneth Vann, 6-2, 219, Jr. Paul Holmes, 6-5, 212, Jr.

John Landry, 6-3, 189, Sr.

Larry Rakestraw, 6-2, 188, So. Bill McKenny, 5-11, 188, Sr.

RH: Billy Knowles, 5-10, 169, So. Bill Godfrey, 5-10, 185, Sr.

PK: Durward Pennington, 6-2, 206, Sr.

1962

(3-4-3 overall, 2-2-2 vS. SEC)

LE: Ray Crawford, 6-0, 198, So. I.T. Ray Rissmiller, 6-4, 245, So.

Kenneth, Vann, 6-2, 225, Sr.

Len Hauss, 6-2, 220, Jr. /

Joel Darden, 5-11, 210, So. RG: Wally Williamson, 5-10, 200, Sr.

RT. Paul Holmes, 6-5, 231, Sr. RE:

Mickey Babb, 6-3, 227, Jr. OB: Larry Rakestraw, 6-2, 198, Jr. LH. Frank Lankewicz, 6-0, 203, So.

Billy Knowles, 5-10, 173, Jr. RH. FB· Leon Armbrester, 6-0, 186, So. PK: Bill McCullough, 5-10, 200, Jr.

1963

(4-5-1 Overall, 2-4 vS. SEC)

LE: Barry Wilson, 6-0, 185, Jr. Melvin Crook, 6-1, 215, Sr.

LT: Joel Darden, 5-11, 210, Jr. LG:

Len Hauss, 6-2, 215, Sr. Jim Smith, 6-0, 205, So. RG:

Jim Wilson, 6-3, 232, Jr. RT: Mickey Babb, 6-4, 227, Sr.

OB: Larry Rakestraw, 6-1, 195, Sr. Fred Barber, 5-11, 195, Jr.

RH. Don Porterfield, 5-11, 178, Jr. Marvin Hurst, 5-11, 185, So. FB:

Mack Faircloth, 6-1, 202, Jr. $PK \cdot$ Bill McCullough, 5-10, 200, Sr.

1964 (7-3-1 Overall, 3-2 vs. SEC) Sun Bowl Champions

Offense Frank Richter, 6-2, 210, Jr. Ray Rissmiller, 6-4, 225, Sr. LT:

LG: Harold Steely, 6-1, 196, So. Ken Davis, 6-0, 215, Jr.

RGJimmy Denney, 6-0, 190, Jr.

Jim Wilson, 6-3, 245, Sr. Pat Hodgson, 6-1, 191, Jr. Lynn Hughes, 5-11, 169, So. RE:

OB: Preston Ridlehuber, 6-2, 193, Jr.

Fred Barber, 6-11, 194, Sr. Don Porterfield, 5-11, 180, Sr. HB:

Frank Lankewicz, 6-0, 203, Sr. FB: Bob Etter, 5-11, 150, So.

Defense

Jerry Varnado, 5-11, 188, So.

LT: George Patton, 6-3, 210, So. Joel Darden, 5-11, 210, Sr. LG:

Dickie Phillips, 6-0, 207, So. RG:

Vance Evans, 6-1, 203, Jr. RT: Barry Wilson, 6-0, 189, Sr.

Leroy Dukes, 5-9m 191, Sr. John Glass, 6-1, 193, Jr.

LHB: Wayne Swinford, 6-0, 185, Sr. RHB: Doug McFalls, 6-2, 182, Jr.

Joe Burson, 6-0, 186, So. Mack Faircloth, 6-1, 193, Sr.

1965 (6-4-0 overall, 2-3 vs. SEC) Offense

LE: Frank Richter, 6-2, 210, Jr. Ken Pillsbury, 6-3, 239, Jr.

Harold Steely, 6-1, 196, Jr. Ken Davis, 6-0, 215, Sr.

RG: Jimmy Denney, 6-0, 190, Sr. RT

Edgar Chandler, 6-4, 204, So. RE:

Pat Hodgson, 6-1, 198, Sr. Preston Ridlehuber, 6-2, 193, Sr. OB:

Bob Taylor, 5-10, 195, Sr. TR. Marvin Hurst, 5-11, 198, Sr. FB.

Bill McWhorter, 5-9, 182, So. Bob Etter, 5-11, 150, Jr. WB:

PK:

Defense

Jerry Varnado, 5-11, 187, Jr. LE: George Patton, 6-3, 207, Jr. LT LG: Jimmy Cooley, 6-0, 195, Jr.

Dickie Phillips, 6-0, 209, Jr.

Vance Evans, 6-1, 203, Sr. Larry Kohn, 6-2, 189, So.

LLB: Steve Neuhaus, 6-0, 190, Jr. RLB: Tommy Lawhorne, 6-1, 188, So.

LHB: Joe Burson, 6-0, 186, Sr. RHB: Doug McFalls, 6-2, 179, Sr. Lynn Hughes, 5-11, 170, Jr.

Kirby Moore, 5-11, 182, Jr.

(10-1 Overall, 5-0 vs. SEC) SEC & Cotton Bowl Champions

Offense Billy Payne, 6-1, 197, So. Ken Pillsbury, 6-3, 230, Sr.

LT: Don Hayes, 6-1, 225, Jr. LG:

Jack Davis, 5-11, 200, Sr. RG:

John Kasay, 5-10, 210, Sr. Edgar Chandler, 6-0, 200, So. RT: Frank Richter, 6-2, 218, Sr.

Kirby Moore, 5-11, 182, Jr. Kent Lawrence, 5-10, 165, So.

Hardy King, 5-11, 195, So. Ronnie Jenkins, 6-0, 210, Jr. PK: Bob Etter, 5-11, 150, Sr.

Defense

Jerry Varnado, 5-11, 187, Sr. George Patton, 6-3, 215, Sr.

LG: Jimmy Cooley, 6-0, 208, Sr. Dickie Phillips, 6-0, 210, Sr. RG:

Bill Stanfill, 6-5, 224, So. RT: Larry Kohn, 6-2, 195, Jr. RE:

LLB: Steve Neuhaus, 5-11, 190, Sr.

RLB: Tommy Lawhorne, 6-1, 200, Jr. LH: Mark Holmes, 5-9, 175, Jr.

Terry Sellers, 6-0, 182, Jr. Lynn Hughes, 5-10, 175, Sr.

Kirby Moore, 5-11, 182, Jr.

1967 (7-4 Overall, 3-2 vs. SEC) Liberty Bowl Offense

Dennis Hughes, 6-1, 210, So.

David Rholetter, 6-2, 225, Jr. Don Hayes, 6-1, 230, Sr.

Ronnie Tidmore, 6-4, 205, Jr. RG: Pat Rodrigue, 5-11, 211, Jr.

Edgar Chandler, 6-1, 222, Sr. Billy Payne, 6-2, 205, Jr. RT:

RE: Kirby Moore, 5-11, 189, Sr. QB:

Kent Lawrence, 5-10, 175, Jr. WB: Hardy King, 6-0, 196, Sr.

Ronnie Jenkins, 6-0, 215, Sr. FB:

PK: Jim McCullough, 6-0, 195, So. Defense

Gary Adams, 6-1, 190, Sr. LE:

Jiggy Smaha, 6-3, 230, Jr. Steve Greer, 5-11, 195, So.

Harold Tarrer, 6-2, 210, Jr. Bill Stanfill, 6-5, 230, Jr. Larry Kohn, 6-2, 205, Sr. RG: RT-

RE: Happy Dicks, 6-2, 203, Jr. LB:

LB Tommy Lawhorne, 6-2, 205, Sr. Mark Holmes, 5-9, 175, Sr.

Terry Sellers, 6-0, 190, Sr. Jake Scott, 6-1, 191, So.

Spike Jones, 6-2, 185, So

1968 (8-2-1 Overall, 5-0-1 vs. SEC) SEC & Sugar Bowl Champions

Offense Bill Brice, 6-4, 210, So

David Rholetter, 6-2, 240, Sr. Bruce Yawn, 5-11, 209, Sr.

LG: Tommy Lyons, 6-10, 210, So. Pat Rodrigue, 5-11, 215, Sr.

RG: Wayne Byrd, 6-1, 225, Jr.

Charles Whittemore, 6-1, 193, So.

QB: Mike Cavan, 6-1, 190, So.

Kent Lawrence, 6-0, 175, Sr. Brad Johnson, 5-11, 205, Sr. Bruce Kemp, 6-3, 210, Jr. FB: WB: Jim McCullough, 6-0, 205, Jr. Peter Rajecki, 5-9, 180, So.

Defense

Bill Payne, 6-2, 205, Sr. Bill Stanfill, 6-5, 245, Sr. LG: Terry Osbolt, 6-2, 230, Sr.

RG: Steve Greer, 6-0, 210, Jr. Lee Daniel, 6-2, 195, Sr. David McKnight, 6-1, 182, Jr. RT. RE:

LB: Happy Dicks, 6-2, 210, Sr. Ronnie Huggins, 5-8, 195, Jr. RH: Penny Pennington, 5-9, 175, Sr.

Mark Stewart, 6-1, 190, Sr. Jake Scott, 6-1, 188, Jr. Spike Jones, 6-2, 185, Jr.

(5-5-1 Overall, 2-3-1 vs. SEC) Sun Bowl

Offense Mike Greene, 6-3, 205, So.

Tom Nash, 6-5, 230, So. LT: LG: Mayo Tucker, 6-1, 220, So.

Tommy Lyons, 6-2, 215, Jr. RG: Royce Smith, 6-3, 230, So.

Wayne Byrd, 6-1, 225, Sr. RT: Dennis Hughes, 6-1, 215, Sr.

QB: Mike Cavan, 6-1, 195, Jr. FR. Bruce Kemp, 6-3, 210, Sr.

Craig Elrod, 6-1, 195, Sr. Charles Whittemore, 6-0, 195, Jr. RH. FL: Jim McCullough, 6-0, 195, Sr.

Peter Rajecki, 5-9, 180, Jr.

Defense Chuck Heard, 6-5, 190, So.

Larry Brasher, 6-2, 205, Jr. Tim Callaway, 6-1, 200, Sr. Steve Greer, 6-0, 205, Sr. LT LG:

LE:

RG:

Lee Daniel, 6-2, 190, Sr. RT: RE: David McKnight, 6-1, 175, Sr.

LLB: Chip Wisdom, 6-1, 210, So. LH: Billy Darby, 5-10, 180, Jr. Buck Swindle, 6-3, 190, Jr.

Phil Sullivan, 6-2, 190, So. RLB: Ronnie Huggins, 5-8, 190, Sr. Spike Jones, 6-2, 185, Sr.

1970 (5-5 Overall, 3-3 vs. SEC) Offense

TE: Billy Brice, 6-4, 205, Jr. Kendall Keith, 6-1, 217, Jr.

John Jennings, 6-0, 210, Jr.

Tommy Lyons, 6-2, 222, Sr. Royce Smith, 6-3, 230, Jr. Tom Nash, 6-5, 230, Jr. RG: RT:

Rex Putnal, 6-3, 190, So. SE: QB: Paul Gilbert, 6-0, 185, Sr.

Jack Montgomery, 6-0, 190, Jr. FB: Robert Honeycutt, 6-0, 205, So.

Charles Whittemore, 6-0, 195, Sr. Kim Braswell, 5-7, 170, So. Peter Rajecki, 5-9, 175, Sr. FI: PK:

Defense Chuck Heard, 6-5, 200, Jr. Jimmy Wood, 6-2, 235, Sr.

LT: Ronnie Rogers, 6-2, 230, Sr. Paul McPipkin, 6-2, 220, Jr. LG: RG:

Larry Brasher, 6-2, 205, Sr. Ken Shaw, 6-2, 191, Sr. RT:

MLB: Chip Wisdom, 6-1, 210, Jr. WLB: Steve Kitchens, 5-11, 206, Jr. LCB: Bill Darby, 5-10, 180, Sr.

RCB: Buzy Rosenberg, 5-9, 180, Sr. SAF: Buck Swindle, 6-3, 190, Sr. Jimmy Shirer, 5-11, 181, Jr.

1971 (11-1 Overall, 5-1 vs. SEC) Gator Bowl Champions Offense

Mike Greene, 6-4, 225, Sr. Jim Currington, 6-4, 225, So. TE:

LG: John Jennings, 6-1, 220, Sr. Kendall Keith, 6-2, 230, Sr. RG

Royce Smith, 6-3, 240, Sr. Tom Nash, 6-5, 235, Sr. RT: Lynn Honeycutt, 6-2, 186, Jr. SE:

Andy Johnson, 6-0, 190, So. QB: Ricky Lake, 6-1, 195, Jr.

FB: Robert Honeycutt, 6-1, 210, Jr. FL/P: Jimmy Shirer, 6-0, 180, Sr. PK: Kim Braswell, 5-7, 170, Jr.

Defense Mixon Robinson, 6-2, 202, Sr.

Milton Bruce, 6-4, 224, So. ST: Paul McPipkin, 6-2, 230, Sr. LG

Dennis Watson, 6-2, 225, Sr. RG: Chuck Heard, 6-5, 220, Sr.

RVR: Phil Sullivan, 6-3, 190, Sr. SLB: Chip Wisdom, 6-1, 210, Sr.

WLB: Steve Kitchens, 5-11, 208, Sr. LCB: Gene Swinford, 5-11, 177, Jr.

RCB: Buzy Rosenberg, 5-9, 177, Jr. SAF: Don Golden, 6-4, 197, So.

Jimmy Shirer, 5-11, 181, Sr.



(7-4 Overall, 4-3 vs. SEC) Offense

TE: Bob Burns, 6-3, 200, Jr. Jim Currington, 6-3, 228, Jr. LT: LG: Mac McWhorter, 6-0, 218, Jr. Chris Hammond, 6-1, 225, Jr. RG: Buck Baker, 6-4, 240, Jr. RT: Paul Ferson, 6-5, 240, Sr. David Christianson, 5-11, 170, So. SE: James Ray, 6-3, 190, Sr. QB: Jimmy Poulos, 5-11, 183, Jr. Robert Honeycutt, 6-0, 203, Sr. FB: Horace King, 5-11, 190, So. Kim Braswell, 5-8, 166, Sr. FL:

Defense SE: Lenny Ellspermann, 6-2, 196, Sr. Milton Bruce, 6-4, 226, Jr. ST: Jim Cagle, 6-5, 238, Jr. LG: Dan Jones, 6-2, 230, Jr. RG: WT: Dennis Hester, 6-3, 222, Jr. Jerone Jackson, 6-1, 190, Jr. FS: SLB: Steve Sleek, 6-1, 205, Sr.

WLB: Keith Harris, 6-1, 190, So. Gene Swinford, 5-11, 190, Sr. RC: Buzy Rosenberg, 5-8, 178, Sr. SAF/P:Don Golden, 6-4, 206, Jr.

1973 (7-4-1 Overall, 3-4 vs. SEC) Peach Boyl Champions Offense

Gordon Robbins, 6-0, 176, So. SE: LT: Jim Curington, 6-4, 238, Sr. LG: Mac McWhorter, 6-0, 222, Sr. Chris Hammond, 6-1, 227, Sr. RG: Buck Baker, 6-4, 264, Sr. RT: Craig Hertwig, 6-8, 255, Jr. TE: Richard Appleby, 6-3, 211, So. Andy Johnson, 6-0, 199, Sr. OB: FB: Bob Burns, 6-2, 200, Sr. TB: Jimmy Poulos, 5-11, 187, Sr.

Horace King, 5-11, 200, Jr. PK: Allan Leavitt, 6-0, 160, Fr. Defense

David McKnight, 6-3, 233, Jr. SE: Dan Spivey, 6-6, 248, Jr. ST:

LG: Joe McPipkin, 6-2, 238, Jr. Danny Jones, 6-2, 234, Sr. RG: Jim Cagle, 6-5, 245, Sr.

SLB: Clarence Pope, 5-11, 200, So. WLB: Keith Harris, 6-1, 192, Jr.

Steve Taylor, 6-1, 187, Jr. Dick Conn, 6-0, 182, Sr. RC: Jerone Jackson, 6-1, 190, Sr. SAF/P Don Golden, 6-4, 202, Sr.

1974 (6-6 Overall, 4-2 vs. SEC) Tangerine Bowl

Offense Offense
Mark Wilson, 6-1, 177, So.
Barry Collier, 6-6, 275, Sr.
Steve Wilson, 6-3, 250, Jr.
Vern Smith, 6-3, 245, Sr.
Randy Johnson, 6-2, 250, Jr.
Craig Hertwig, 6-8, 260, Sr.
Richard Appleby, 6-3, 210, Jr.
Matt Robinson, 6-2, 180, So.
Horace King, 5-11, 200, Sr.
Glynn Harrison, 5-11, 190, Jr. SE: LT: LG: RG: RT: TE: OB:

RB: Glynn Harrison, 5-11, 190, Jr. Gene Washington, 5-10, 170, So. RB:

PK:

Allan Leavitt, 6-0, 165, So. **Defense**

David McKnight, 6-3, 230, Sr. Ric Reider, 6-5, 245, Sr. Mike Wilson, 6-5, 275, So. SE: Chuck Kinnebrew, 6-0, 225, Sr. WE: Rusty Russell, 5-11, 205, Jr. SLB: Sylvester Boler, 6-3, 235, So. WLB: Keith Harris, 6-1, 200, Sr. Steve Taylor, 6-1, 185, Sr.

Larry West, 5-11, 195, Sr. ROV: Abb Ansley, 6-1, 186, Sr. SS: Dave Schwak, 5-10, 170, Jr.

Bucky Dilts, 5-9, 175, So.

1975 (9-3 Overall, 5-1 vs. SEC) **Cotton Bowl** Offense

Mark Wilson, 6-1, 175, Jr. Mike Wilson, 6-5, 255, Jr. LT: LG: Hugh Hendrix, 6-3, 238, Jr. Joe Tereshinski, 6-1, 231, Jr. RG: Randy Johnson, 6-2, 245, Sr. Steve Wilson, 6-3, 245, Sr. RT: Richard Appleby, 6-1, 215, Sr. Gene Washington, 5-9, 169, Jr. Ray Goff, 6-2, 201, Jr. Kevin McLee, 6-0, 188, So. RB: Glynn Harrison, 5-11, 190, Sr. Allan Leavitt, 6-0, 175, Jr. Defense Lawrence Craft, 6-1, 210, Jr. LE: LT: Brad Thompson, 6-3, 230, Jr. Ronnie Swoopes, 6-3, 245, So. RT: Dickey Clark, 6-3, 205, Jr. SLB: Rusty Russell, 5-11, 195, Sr. MLB: Jim Griffith, 6-0, 210, So. WLB: Ben Zambiasi, 6-1, 200, So. Bobby Thompson, 5-11, 185, So. LC: Bill Krug, 6-1, 205, So. SS:

1976 (10-2 Overall, 5-1 vs. SEC) SEC Champions Sugar Bowl Offense

Steve Davis, 6-1, 193, Sr.

Joel Parrish, 6-2, 242, Sr.

Mike Wilson, 6-5, 263, Sr.

Johnny Henderson, 6-0, 185, So.

David Schwak, 5-10, 175, Sr. Bucky Dilts, 5-9, 185, Jr.

FS:

RC:

SE:

LT:

LG:

Joe Tereshinski, 6-1, 236, Sr. RG: George Collins, 6-3, 240, Jr. Steve Collier, 6-4, 242, Jr. Wally Tereshinski, 6-1, 224, Jr. Gene Washington, 5-9, 169, Sr. FL:

Kevin McLee, 6-0, 188, Jr. Ray Goff, 6-2, 208, Sr. OB: Al Pollard, 6-0, 200, Sr. RB:

Allan Leavitt, 6-1, 180, Sr. PK: Defense

LE: Lawrence Craft, 6-1, 213, Sr. Ronnie Swoopes, 6-3, 245, Jr. Jeff Sanders, 6-3, 221, Sr. LG:

RG: Dicky Clark, 6-3. 205, Sr. SLB: Jeff Lewis, 6-0, 210, Sr. WLB Ben Zambiasi, 6-1, 207, Jr.

MLB: Jim Griffith, 6-0, 203, Jr. Bobby Thompson, 5-11, 185, Jr.

Johnny Henderson, 6-0, 185, Jr.

ROV: Bill Krug, 6-1, 205, Jr. SAF: Mark Mitchell, 5-11, 172, Sr. P: Bucky Dilts, 5-9, 185, Sr.

1977 (5-6 Overall, 2-4 vs. SEC)

(5-6 Overall, 2-4 vs. SEC Offense
Mark Hodge, 6-4, 223, Jr. Mack Guest, 6-3, 254, Jr. Jim Milo, 6-3, 231, Jr. Matt Braswell, 6-2, 231, So. George Collins, 6-3, 242, Sr. Steve Collier, 6-4, 259, Sr. Ulysses Norris, 6-4, 226, Jr. Jeff Pyburn, 6-0, 200, So. Kevin McLee, 6.0, 195, Sr. Kevin McLee, 6.0, 195, Sr. ŘG: ŌΒ:

Jeff Pydulin, 6-0, 200, 30.

Kevin McLee, 6-0, 195, Sr.

Willie McClendon, 6-2, 202, Jr.

Jesse Murray, 6-3, 180, Sr.

Cary Long, 5-11, 175, Sr.

Defense

Cara Williams, 6-3, 210, Jr. RB: FL:

Greg Williams, 6-3, 210, Jr. Paul Petrisko, 6-2, 240, Jr. LE:

LG: Paul Petrisko, 6-2, 240, Jr.
RG: Ronnie Swoopes, 6-3, 245, Sr.
RE: Gordon Terry, 6-2, 208, So.
ROV: Bill Krug, 6-1, 207, Sr.
SLB: Jeff Lewis, 6-2, 210, Sr.
MLB Jim Griffith, 6-0, 195, Sr.
WLB: Ben Zambiasi, 6-1, 210, Sr.
LC: Bobby Thompson, 5-11, 185, Sr.
RC: Billy Woods, 6-2, 192, Sr.
SAF: Johnny Henderson, 6-0, 185, Sr.

Mike Garrett, 6-2, 180, So.

1978 (9-2-1 Overall, 5-0-1 vs. SEC) Bluebonnet Bowl Offense

Lindsay Scott, 6-1, 180, Fr. SE: Jim Milo, 6-3, 242, Sr. LT: Nat Hudson, 6-3, 240, So. LG: Ray Donaldson, 6-3, 250, Jr. Matt Braswell, 6-2, 231, Jr. RG: Mack Guest, 6-4, 246, Sr. RT: Ulysses Norris, 6-4, 226, Sr. TE: Carmon Prince, 6-2, 193, Jr. TB: Willie McClendon, 6-1, 200, Sr. Jeff Pyburn, 6-1, 205, Jr. Jimmy Womack, 5-9, 189, So. Rex Robinson, 6-0, 205, So. OB: FB: PK: Defense Robert Goodwin, 6-4, 207, Jr. LG: Paul Petrisko, 6-2, 240, Sr. SLB: Steve Dennis, 6-2, 214, Sr. MLB: Danny Rodgers, 6-4, 213, Jr. WLB Ricky McBride, 6-1, 211, Sr. Louis Freedman, 6-1, 235, Sr. RG: RE: Gorden Terry, 6-1, 201, Jr. ROV: Pat Collins, 5-11, 189, Jr. Scott Woerner, 6-0, 186, So. LC: Robert Hope, 5-11, 182, Sr. Bob Kelly, 5-11, 176, So. RC: SAF:

1979 (6-5 Overall, 5-2 vs. SEC)

Mike Garrett, 6-2, 186, Jr.)

Offense Lindsay Scott, 6-1, 186, So. Matt Braswell, 6-2, 240, Sr. Nat Hudson, 6-3, 250, Jr. SE: LT: LG: Ray Donaldson, 6-3, 250, Sr. Jeff Harper, 6-2, 233, Jr. Tim Morrison, 6-3, 241, Jr. RG: RT: Matt Simon, 6-0, 194, So. Jimmy Womack, 5-9, 199, Jr. Jeff Pyburn, 6-1, 205, Sr. Buck Belue, 6-1, 185, So. Anthony Arnold, 6-0, 169, Jr. TB: FB: OB: TE: Norris Brown, 6-3, 209, Fr.

Rex Robinson, 6-0, 200, Jr. **Defense** PK:

LE: Gordy Terry, 6-1, 203, Sr.
T: Guy McIntyre, 6-3, 228, Fr.
LG: Eddie Weaver, 6-0, 270, So.
RG: Tim Parks, 6-3, 238, Jr.
Joe Creamons, 6-2, 240, Jr. (6)
RE: Pat McShea, 6-2, 211, Jr.
WLB: Nate Taylor, 5-11, 198, Fr.
MI R: Frank Pos. 61, 214, Jr.

MLB: Frank Ros, 6-1, 214, Jr. LC: Scott Woerner, 6-0, 192, Jr. C: Scott Woerner, 6-0, 192, Jr.
ROV: Pat Collins, 5-11, 189, Sr.
SAF: Jeff Hipp, 6-3, 181, Jr.
RC: Dale Williams, 6-0, 164, So.
Mike Garrett, 6-2, 179, Sr.

1980
(12-0 Overall, 6-0 vs. SEC)
National and SEC Champions
Sugar Bowl Champions
Offense
E: Lindsay Scott, 6-1, 188, Jr.
T: Jeff Harper, 6-3, 245, Sr.
G: Jim Blakewood, 6-2, 247, Jr.
E: Hugh Nall, 6-0, 235, Sr.
Wayne Radloff, 6-5, 230, So.
Joe Happe, 6-3, 240, Jr.
Tim Morrison, 6-3, 254, Sr.
T: Nat Hudson, 6-3, 265, Sr.
E: Norris Brown, 6-3, 220, So.
B: Herschel Walker, 6-1, 218, Fr.
B: Jimmy Womack, 5-10, 205, Sr.
DE: Buck Belue, 6-1, 188, Jr.
T: Amp Arnold, 6-0, 175, Sr.
Rex Robinson, 6-0, 205, Sr.
Defense
E: Robert Miles, 6-4, 230, Sr. LG: TB: FB: QB: PK:

Defense
LE: Robert Miles, 6-4, 230, Sr.
TKL: Jimmy Payne, 6-4, 238, So.
LG: Eddie Weaver, 6-1, 264, Jr
RG: Tim Crowe, 6-1, 230, So. (5)
Joe Creamons, 6-2, 240, Jr. (6)
RE: Pat McShea, 6-2, 220, Sr.
WLB: Nate Taylor, 5-11, 198, So.
MLB: Frank Ros, 6-1, 215, Sr.
LC: Scott Woerner, 6-0, 188, Sr.
ROV: Chris Welton, 6-1, 190, Sr.
SAF: Jeff Hipp, 6-3, 190, Sr.
RC: Mike Fisher, 6-0, 173, Sr.
P: Mark Malkiewicz, 6-2, 200, Sr.

1981 (10-2 Overall, 6-0 vs. SEC) SEC Champions Sugar Bowl Offense

Offense
Clarence Kay, 6-3, 225, So.
Warren Gray, 6-3, 239, So.
Wayne Radloff, 6-5, 245, Jr.
Joe Happe, 6-3, 240, Sr.
James Brown, 6-3, 245, So.
Jimmy Harper, 6-5, 270, So.
Lon Buckler, 5-11, 175, Jr. TE: LT: LG: RG: RT: OB: Buck Belue, 6-1, 190, Sr. TR: Herschel Walker, 6-1, 222, So. Ronnie Stewert, 5-10, 205, Sr. Lindsay Scott, 6-1, 190, Sr. Kevin Butler, 6-1, 190, Fr. **Defense** FB: PK: LE: Dale Carver, 6-2, 215, Jr. Jimmy Payne, 6-4, 243, Jr. Eddie Weaver, 6-0, 170, Sr. Tim Crowe, 6-1, 232, Jr. Freddie Gilbert, 6-4, 225, So. WLB: Nate Taylor, 5-11, 198, Jr. SLB: Tommy Thurson, 6-2, 215, So. LC: Ronnie Harris, 5-11, 180, Jr. ROV: Tim Bobo, 6-2, 205, Jr. WS: Steve Kelly, 5-9, 173, Sr.

1982 (11-1 Overall, 6-0 vs. SEC) SEC Champions Sugar Bowl Offense

Dale Williams, 6-0, 168, Sr. Jim Broadway, 5-10, 170, Jr.

Kevin Harris, 6-0, 180, So. Jimmy Harper, 6-5, 270, Jr. Mike Weaver, 6-2, 275, So. LG: Wayne Radloff, 6-5, 260, Sr. Warren Gray, 6-3, 240, Jr. Guy McIntyre, 6-3, 235, Jr. Norris Brown, 6-3, 215, Sr. RG: RT: TE: Herschel Walker, 6-1, 222, Jr. Chris McCarthy, 5-11, 210, Sr. John Lastinger, 6-2, 190, Jr. Chuck Jones, 6-0, 195, Sr. PK: Kevin Butler, 6-1, 185, So. Defense Dale Carver, 6-2, 215, Sr. Freddie Gilbert, 6-4, 230, Jr. LE: DT:

LG: Kevin Jackson, 6-2, 245, Sr. RG: Tim Crowe, 6-1, 235, Sr. Stan Dooley, 6-1, 209, Jr. Nate Taylor, 5-11, 198, Sr. Tommy Thurson, 6-2, 215, Jr. Ronnie Harris, 5-11, 180, Sr. LB: LB: ROV: Terry Hoage, 6-3, 196, Jr. SAF: Jeff Sanchez, 6-0, 180, Jr. RC: Tony Flack, 6-3, 190, Fr.

1983 (10-1-1 Overall, 5-1 vs. SEC) Cotton Bowl Champions Offense

Jim Broadway, 5-10, 170, Sr.

Kevin Harris, 6-0, 180, Jr. SE: Winford Hood, 6-3, 260, Sr. James Brown, 6-3, 251, Sr. Halles Blown, 0-5, 231, 31. Keith Johnson, 6-5, 272, So. Warren Gray, 6-3, 253, Sr. Guy McIntyre, 6-3, 262, Sr. Clarence Kay, 6-3, 236, Sr. RG: John Lastinger, 6-2, 189, Sr.

Herman Archie, 6-5, 196, So. Kevin Butler, 6-1, 186, Jr. TB: FL:

Defense

Calvin Ruff, 6-3, 197, Fr. Mike Weaver, 6-2, 280, Jr. Donald Chumley, 6-4, 241, Jr. Kenneth Sims, 6-3, 246, Jr. LG: DT: Freddie Gilbert, 6-4, 248, Sr. WLB: Knox Culpepper, 6-, 212, Jr. SLB: Tommy Thurson, 6-2, 233, Sr. LC: Darryl Jones, 6-1, 188, Sr. ROV: Terry Hoage, 6-3, 205, Sr. SAF: Charlie Dean, 6-1, 182, Sr. Tony Flack, 6-3, 184, So. Chip Andrews, 6-2, 199, Jr.





TARTING LINEUPS

1984 (7-4-1 Overall, 4-2 vs. SEC) Citrus Bowl Co-Champions Offense

SE:	Cassius Osborn, 6-0, 180, Fr.
LT:	Victor Perry, 6-5, 274, So.
LG:	Keith Johnson, 6-5, 280, Jr.
C:	Peter Anderson, 6-3, 260, Jr.
RG:	Kim Stephens, 6-2, 235, Fr.
RT:	Mike Weaver, 6-2, 290, Sr.
TE:	Scott Williams, 6-1, 234, Sr.
FL:	Jimmy Hockaday, 6-4, 202, Jr.
QB:	Todd Williams, 6-0, 180, Jr.
TB:	Andre Smith, 5-10, 195, So.
FB:	David McCluskey, 6-1, 215, So
PK:	Kevin Butler, 6-1, 190, Sr.

	Defense
LE:	Andy Loy, 6-1, 614, Jr.
DT:	Donald Chumley, 6-4, 257, Sr.
DG:	Jim Auer, 6-2, 247, Sr.
DG:	Kenneth Sims, 6-3, 260, Jr.
RE:	Carlyle Hewatt, 6-2, 211, Sr.
MLB:	Knox Culpepper, 6-1, 220, Sr.
WLB:	Bill Mitchell, 6-1, 219, Jr.
LC:	Tony Flack, 6-3, 188, Jr.
ROV:	John Little, 6-2, 194, So.
SAF:	Jeff Sanchez, 6-0, 175, Sr.
RC:	Kevin Harris, 6-0, 195, Sr.
P:	Chip Andrews, 6-2, 202, Sr.

(7-3-2 Overall, 3-2-1 vs. SEC) Sun Bowl Co-Champions Offense

0.101.00
Jimmy Hockaday, 6-4, 200, Sr.
Victor Perry, 6-5, 272, Jr.
Mack Burroughs, 6-3, 262, Jr.
Peter Anderson, 6-3, 264, Sr.
Kim Stephens, 6-2, 245, So.
Wilbur Strozier, 6-4, 245, Jr.
Troy Sadowski, 6-4, 225, Fr.
James Jackson, 5-11, 175, So.
Keith Henderson, 6-2, 210, Fr.
Tim Worley, 6-2, 210, Fr.
Fred Lane, 5-10, 168, Jr.
Steve Crumbley, 6-3, 166, Fr.
Defense
Colvin Duff 6.2 201 In

BULLDOG

4

EORGI

U

L

SE:

LT:

LG: C:

RG:

RT:

TE:

QB:

TB:

FL: PK:

'alvin Ruff, 6-3, 201, J Henry Williams, 6-4, 234, So. Henry Harris, 6-2, 262, Jr. DT: LG: RG: Jake Richardson, 6-4, 262, Sr. Greg Waters, 6-3, 233, Sr. WLB: Bill Mitchell, 6-1, 219, Sr. Steve Boswell, 6-1, 219, Jr. MLB: Gary Moss, 6-0, 189, Jr. John Little, 6-3, 201, Jr. Tony Flack, 6-3, 185, Sr. Greg Williams, 5-9, 175, So. Cris Carpenter, 6-1, 185, Fr.

(8-4 Overall, 4-2 vs. SEC) Hall of Fame Bowl Offense

SE:	John Thomas, 6-1, 202, So. (6)
	Cassius Osburn, 6-0, 179, Jr. (5)
TE:	Troy Sadowski, 6-5, 239, So. (11)
RT:	Wilbur Strozier, 6-4, 262, Sr. (10)
RG:	Kim Stephens, 6-2, 251, Jr. (11)
C:	Todd Wheeler, 6-3, 254, So. (11)
LG:	Mack Burroughs, 6-3, 276, Jr. (11)
LT:	Victor Perry, 6-5, 278, Sr. (11)
FL:	Fred Lane, 5-10, 166, Sr. (6)
FB:	David McCluskey, 6-1, 224, Sr. (9)
TB:	Lars Tate, 6-2, 209, Jr. (7)
QB:	James Jackson, 5-11, 175, Jr. (9)
PK:	Steve Crumley, 6-3, 166, So. (11)
	Defense

Calvin Ruff, 6-2, 200, Sr. (7) Wycliffe Lovelace, 6-3, 235, Jr. (4) Tyrone McClendon, 6-4, 250, Fr. (4) Henry Harris, 6-2, 265, Sr. (8) Andy Dotson, 6-3, 255, Fr. (6) SG: Larry Brown, 6-3, 255, Jr. (4) Aaron Chubb, 6-4, 210, So. (11) John Brantley, 6-2, 226, Jr. (11) DE: LB: Steve Boswell, 6-1, 222, Sr. (11) Greg Williams, 5-9, 176, Jr. (11) Gary Moss, 6-0, 195, Sr. (11) RC: John Little, 6-2, 197, Sr. (7) Will Jones, 6-3, 199, Jr. (4)

Mike Brown, 6-0, 197, Jr. (4)

Cris Carpenter, 6-1, 185, So.

(9-3 Overall, 4-2 vs. SEC) Liberty Bowl Champions Offense

SE:	John Thomas, 6-1, 198, Jr. (12)
TE:	Troy Sadowski, 6-5, 243, Jr. (12)
RT:	Curt Mull, 6-5, 281, So. (11)
RG:	Kim Stephens, 6-2, 250, Sr. (12)
C:	Todd Wheeler, 6-3, 257, Jr. (12)
LG:	Mack Burroughs, 6-3, 272, Sr. (12)
LT:	Scott Adams, 6-6, 260, Jr. (11)
FL:	Cassius Osborn, 6-0, 190, Sr. (12)
FB:	Alphonso Ellis, 5-9, 205, Fr. (12)
TB:	Lars Tate, 6-2, 208, Sr. (12)
QB:	James Jackson, 5-11, 175, Sr. (12)
PK:	Steve Crumley, 6-3, 164, Jr. (12)
	John Kasay, 5-10, 165, Fr.
	Defense
SLB:	Vince Guthrie, 6-1, 205, Jr. (12)

Tyrone McClendon, 6-4, 261, Sr. (12) Larry Brown, 6-3, 259, Sr. (11) SG: Bill Goldberg, 6-3, 266, So. (12) DG: Aaron Chubb, 6-4, 228, Jr. (12) John Brantley, 6-2, 225, Sr. (12) LB: Terrie Webster, 6-1, 221, Jr. (10) Ben Smith, 5-11, 180, So. (11) LC: RC: Mark Vincent, 5-11, 176, Sr. (12)

Rusty Beasley, 5-11, 186, Jr. (10) Will Jones, 6-3, 199, Jr, (7) Rov: Joey Hester, 6-0, 189, So. (12)

1988 (9-3 Overall, 5-2 vs. SEC) Gator Bowl Champions

Omense		
SE:	John Thomas, 6-1, 198, Sr. (12)	
TE:	Troy Sadowski, 6-5, 243, Sr. (12)	
RT:	Curt Mull, 6-5, 281, Jr. (12)	
RG:	LeMonte Tellis, 6-4, 275, So. (5)	
	Scott Adams, 6-6, 265, Sr. (7)	
C:	Todd Wheeler, 6-3, 257, Sr. (12)	
LG:	Shelly Anderson, 6-2, 260, Sr. (12)	
LT:	Scott Adams, 6-6, 265, Sr. (7)	
	Will Colley, 6-5, 239, So. (5)	
FL:	Arthur Marshall, 5-11, 170, Fr. (7)	
FB:	Alphonso Ellis, 5-9, 205, So. (11)	
TB:	Rodney Hampton, 6-0, 195, So. (7)	
	Tim Worley, 6-2, 216, Jr. (5)	
OB	Wayne Johnson 6 / 213 Sr (12)	

Wayne Johnson, 6-4, 213, Sr. (12) PK: John Kasay, 5-10, 165, So. (11) Steve Crumbley, 6-3, 164, Sr. (11)

Defense OLB: Mo Lewis, 6-4, 222, So. (8) DT: Wycliffe Lovelace, 6-3, 240, Sr. (11)

D1.	11 Jennie Edveldee, 0 3, 2 10, 51. (11)
MG:	Bill Goldberg, 6-3, 266, Jr. (11)
DE:	Paul Giles, 6-3, 289, Sr. (9)
OLB:	Richard Tardits, 6-2, 220, Sr. (7)
MLB:	Brent Collins, 6-2, 233, Jr. (7)
	Demetrius Douglas, 6-2, 221, Jr. (5)
WLB:	Terrie Webster, 6-1, 221, Sr. (11)
LC:	Ben Smith, 5-11, 180, Jr. (10)
SS:	Vince Guthrie, 6-1, 205, (12)
FS:	Rusty Beasley, 5-11, 188, (12)
RC:	David Hargett, 6-1, 180, (11)
P:	Joey Hester, 6-0, 189, (11)

1989 (6-6 Overall, 4-3 vs. SEC) Peach Bowl Offense

SE:	Sean Hummings, 6-1, 185, Jr. (11)
TE:	Kirk Warner, 6-3, 230, Sr. (11)
RT:	Curt Mull, 6-5, 281, Sr. (12)
RG:	Russell DeFoor, 6-4, 265, So. (11)
C:	Jack Swan, 6-4, 250, Fr. (11)
LG:	Haze Sadler, 6-3, 260, So. (11)
LT:	Will Colley, 6-5, 250, Jr. (10)
FL:	Arthur Marshall, 5-11, 170, So. (8)
FB:	Brian Cleveland, 5-10, 188, Jr. (12)
TB:	Rodney Hampton, 6-0, 215, Jr. (9)
QB:	Greg Talley, 6-1, 185, So. (12)
PK:	John Kasay, 5-10, 165, Jr. (12)
	Defense

	Defense
LT:	Bill Goldberg, 6-3, 266, Sr. (11)
NG:	Robert Bell, 6-1, 260, So. (12)
RT:	Hiawatha Berry, 6-2, 265, Sr. (11)
OLB:	Mo Lewis, 6-4, 227, Jr. (12)
MLB:	Curt Douglas, 6-1, 230, So. (6)
	Matt McCormick, 6-0, 209, Sr. (5)
WLB:	Demetrius Douglas, 6-2, 221, Sr. (9

OLB: Norman Cowins, 6-3, 236, So. (10) George Wynn, 5-8, 170, So. (12) LC: David Hargett, 6-1, 188, Jr. (6) SS: Mike Jones, 6-3, 195, Fr. (4) Ben Smith, 5-11, 180, Sr. (10) Chris Wilson, 5-8, 175, Fr. (9) RC: Joey Hester, 6-0, 189, Sr. (11)

1990 (4-7 Overall, 2-5 vs. SEC)

	Ottense
SE:	Sean Hummings, 6-1, 195, Sr. (8)
TE:	Chris Broom, 6-5, 245, Sr. (6)
	Shannon Mitchell, 6-3, 230, Fr. (5)
RT:	LeMonte Tellis, 6-4, 284, Jr. (10)
RG:	Russell DeFoor, 6-4, 249, Jr. (8)
C:	Jack Swan, 6-4, 269, So. (11)
LG:	William Wynn, 6-2, 261, Sr. (5)
	Haze Sadler, 6-3, 275, Jr. (6)
LT:	Bill Rosenberg, 6-3, 271, So. (8)
FL:	Kevin Maxwell, 5-10, 180, Jr. (8)
FB:	Mack Strong, 6-0, 200, So. (7)
TB:	Garrison Hearst, 5-11, 190, Fr. (6)
	Larry Ware, 5-9, 180, Jr. (5)
QB:	Greg Talley, 6-1, 197, Jr. (8)
PK:	John Kasay, 5-10, 186, Sr. (11)
Defense	
LT:	Eric Coney, 6-4, 225, Jr. (6)

Willie Jennings, 6-5, 280, Fr. (4)

Mike Steele, 6-4, 265, So. (5) Donnie Maib, 6-3, 260, So. (5) Willie Jennings, 6-5, 280, Fr. (5)

Mike Steele, 6-4, 265, So. (6) OLB: Mo Lewis, 6-4, 241, Sr. (10) MLB: DeWayne Simmons, 6-0, 205, Jr. (8)

WLB: Torrey Evans, 6-2, 220, So. (6) John Allen, 6-2, 256, Jr. (5) OLB: Greg Jackson, 6-3, 223, So. (4)

Mitch Davis, 6-3, 240, Fr. (4) George Wynn, 5-8, 163, Jr. (11)

Mike Jones, 6-3, 215, So. (5) SS: Earl Fouch, 6-2, 190, Fr. (4)

Chris Wilson, 5-8, 175, So. (4) FS: Mike Jones, 6-3, 215, So. (5)

Al Jackson, 6-0, 180, So. (9) RC: Scott Armstrong, 6-2, 187, Fr. (11)

1991 (9-3 Overall, 4-3 vs. SEC) Independence Bowl Champions Offense Arthur Marchall 5 11 174 Sr (8)

SE:	Artnur Marshall, 5-11, 174, Sr. (8)
ST:	Bernard Williams, 6-9, 279, So. (9)
SG:	Steve Roberts, 6-3, 263, Fr. (8)
C:	Russell Defoor, 6-4, 268, Sr. (9)
TG:	LeMonte Tellis, 6-4, 268, Sr. (12)
TT:	Alec Millen, 6-7, 278, Jr. (11)
TE:	Shannon Mitchell, 6-3, 242, So (12)
QB:	Eric Zeier, 6-2, 205, Fr. (7)
SB:	Garrison Hearst, 5-11, 195, So. (8)
RB:	Mack Strong, 6-0, 214, Jr. (12)
FL:	Andre Hastings, 6-2, 181, So. (11)
PK:	Todd Peterson, 5-10, 162, Jr. (11)
	Kanon Parkman, 5-11, 170, Fr. (11)
Defense	
OLB:	Mitch Davis, 6-3, 237, So. (9)
LT:	Curt Douglas, 6-1, 255, Jr. (11)
NG:	Casey Barnum, 6-3, 265, So. (7)
	Willia Jannings 6 5 261 So (5)

Willie Jennings, 6-5, 261, So. (5) RT. Donnie Maib, 6-3, 259, Jr. (9) MLB: John Allen, 6-2, 240, Sr. (12) WLB: Dwayne Simmons, 6-1, 208, Sr. (12) OLB: Carlo Butler, 6-2, 208, So. (9) George Wynn, 5-9, 163, Sr. (12) SS. David Hargett, 6-2, 195, Sr. (10) Ralph Thompson, 6-1, 184, So. (9) FS: RC: Chuck Carswell, 5-10, 186, Sr. (12) Scott Armstrong, 6-2, 187, So. (11)

1992 (10-2 overall, 6-2 vs. SEC) SEC Eastern Division Co-Champions Citrus Bowl Champions Offense Brian Bohannon, 5-11, 181, Jr. (9)

Bernard Williams, 6-9, 294, Jr. (12)

Steve Roberts, 6-3, 263, So. (12)

ST: SG:

LC:

SS

FS:

RC:

Jack Swan, 6-4, 265, Sr. (12) TG: Mike Fellows, 6-4, 265, Jr. (4) Paul Taylor, 6-5, 268, Fr. (5) Alec Millen, 6-7, 278, Sr. (11) TE: Shannon Mitchell, 6-3, 242, Jr. (11) Eric Zeier, 6-2, 205, So. (12) Garrison Hearst, 5-11, 202, Jr. (12) QB: SB: Mack Strong, 6-0, 210, Sr. (10) Andre Hastings, 6-2, 192, Jr. (11) Todd Peterson, 5-10, 175, Sr. (11) RR. FL: K: Defense OLB: Mitch Davis, 6-3, 237, Jr. (12) Tom Wallace, 6-6, 275, Sr. (12) Casey Barnum, 6-3, 265, Sr. (12) Greg Jackson, 6-2, 222, Sr. (11) MLB: Charlie Clemons, 6-2, 232, Jr. (8) WLB: Randall Godfrey, 6-3, 225, Fr. (10) OLB: Carlo Butler, 6-2, 208, Jr. (10)

1993 (5-6 overall, 2-6 vs. SEC) Offense

Al Jackson, 6-0, 188, Sr. (10)

Mike Jones, 6-3, 220, Sr. (10)

Greg Tremble, 5-11, 180, Jr. (12)

Chris Wilson, 5-8, 173, Sr. (12)

Scott Armstrong, 6-2, 192, Jr. (11)

Jeff Thomas, 6-2, 192, Jr. (7) Bernard Williams, 6-9, 310, Sr. (11) Steve Roberts, 6-3, 263, Jr. (11) ST SG: David Weeks, 6-6, 260, So. (7) TG: Troy Stark, 6-6, 260, So. (7) Adam Meadows, 6-7, 255, Fr. (7) TE: Shannon Mitchell, 6-3, 235, Sr. (11) OB: Eric Zeier, 6-2, 205, Jr. (11) Terrell Davis, 6-1, 206, Jr. (6) SB. Brice Hunter, 6-0, 195, So. (6) WR: Brian Bohannon, 5-11, 180, Sr. (5) Kanon Parkman, 5-11, 171, So. (11) PK: Defense OLB:

Mitch Davis, 6-3, 240, Sr. (11) Matt Storm, 6-6, 305, Jr. (11) Bill Rosenberg, 6-3, 275, Sr. (10) LT NG: Phillip Daniels, 6-6, 221, So. (8) RT. Charlie Clemons, 6-2, 226, Sr. (11) Randell Godfrey, 6-3, 225, So. (11) WLB: Carlo Butler, 6-2, 207, Sr. (11) OLB: LC: Charles Pledger, 6-0, 175, Jr. (5) Buster Owens, 6-0, 195, So (9) SS: Ralph Thompson, 6-1, 184, Jr. (8) FS: Greg Tremble, 5-11, 185, Sr. (10) Scott Armstrong, 6-2, 192, Sr. (11)

1994 (6-4-1 overall, 3-4-1 vs. SEC) Offense

Hason Graham, 5-11, 166, Sr. (11) Adam Meadows, 6-7, 272, So. (7) STSteve Roberts, 6-3, 270, Sr. (8) Scott Brownholtz, 6-3, 260, Sr. (9) TG Resty Beadles, 6-3, 280, So. (6) Troy Stark, 6-6, 271, Jr. (11) James Warner, 6-4, 239, Sr. (10) Eric Zeier, 6-2, 205, Sr. (11) TTTE: OB: Hines Ward, 6-1, 185, Fr. (6) Terrell Davis, 6-1, 211, Sr. (4) RB: Larry Bowie, 6-0, 218, Jr. (6) Terrell Davis, 6-1, 211, Sr. (4) Brice Hunter, 6-0, 197, Jr. (11) Kanon Parkman, 5-11, 171, Jr. (11) PK: Defense Phillip Daniels, 6-6, 255, Jr. (11) Matt Storm, 6-6, 305, Sr. (11)

NG: Travis Stroud, 6-3, 258, Fr. (9) RT: Travis Jones, 6-3, 255, Sr. (10) MLB: Randall Godfrey, 6-3, 226, Jr. (10) Marcus Williams, 6-1, 211, So. (10) WLB: Greg Bright, 6-2, 214, Fr. (11) Carlos Yancy, 6-2, 190, Sr. (11) SS: Will Muschamp, 6-0, 190, Sr. (9) FS: Corey Johnson, 5-11, 183, So. (11) RC: Robert Edwards, 6-2, 202, So. (11) Dax Langley, 6-2, 170, Fr. (9)

(6-6 Overall, 3-5 vs. SEC) Peach Bowl Offense

	Orrense
SE:	Juan Daniels, 6-2, 195, Jr. (11)
ST:	Adam Meadows, 6-7, 278, Jr. (11)
SG:	Resty Beadles, 6-3, 293, Jr. (11)
C:	David Weeks, 6-6, 280, Sr. (11)
TG:	Paul Taylor, 6-5, 27-, Sr. (11)
TT:	Troy Stark, 6-6, 292, Sr. (11)
TE:	Larry Brown, 6-5, 250, RFr. (10)
QB:	Hines Ward, 6-1, 185, So. (4)
	Mike Bobo, 6-2, 205, So. (4)
SB:	Torin Kirtsey, 6-0, 180, Fr. (4)
RB:	Selma Calloway, 5-11, 198, So. (6)
FL:	Brice Hunter, 6-0, 207, Sr. (11)
PK:	Kanon Parkman, 5-11, 197, Sr. (11)
	Defense
BD:	Phillip Daniels, 6-6, 260, Sr. (11)
BK:	Phillip Benton, 6-2, 243, Sr. (6)
	Frank Watts, 6-2, 245, Sr. (5)
NG:	Jermaine Smith, 6-3, 275, Jr. (4)
T:	Jason Ferguson, 6-5, 325, Jr. (10)
MLB:	Whit Marshall, 6-2, 238, Sr. (11)
WLB:	Greg Bright, 6-2, 220, So. (11)
SLB:	Brandon Tolbert, 6-2, 218, So. (6)
	Randall Godfrey, 6-3, 237, Sr. (5)
RCB:	Alandus Sims, 6-1, 185, Jr. (6)
	Ronald Bailey, 6-0, 187, So. (5)
SS:	Armin Love, 6-1, 191, RFr. (9)
FS:	Corey Johnson, 5-11, 190, Jr. (11)
LCB:	Buster Owens, 6-0, 197, Sr. (11)

(5-6 overall, 3-5 vs. SEC) Offense

Hines Ward, 6-1, 194, Jr. (11)

LT:	Adam Meadows, 6-7, 280, Sr. (11)
LG:	Resty Beadles, 6-3, 294, Sr. (11)
C:	Brad Stafford, 6-3, 283, Jr. (11)
RG:	Antonio Fleming, 6-4, 299, Jr. (11)
RT:	Matt Stichcomb, 6-7, 280, So. (11)
TE:	Larry Brown, 6-5, 250, So. (11)
FL:	Juan Daniels, 6-2, 207, Sr. (10)
QB:	Mike Bobo, 6-2, 206, Jr. (10)
FB:	Selma Calloway, 5-11, 200, Jr. (11)
TB:	Robert Edwards, 6-2, 208, Jr. (9)
PK:	Hap Hines, 5-10, 10, Fr (8)
	Defense
BK:	Paul Snellings, 6-4, 277, So. (11)
T:	Jason Ferguson, 6-5, 305, Sr. (11)
NG:	Jermaine Smith, 6-3, 275, Sr. (10)
BD:	Derrick Byrd, 6-5, 257, Jr. (8)
SLB:	Brandon Tolbert, 6-3, 225, Jr. (11)
MLB:	Greg Bright, 6-2, 225, Jr. (10)
WLB:	Bryan Jones, 6-0, 218, Sr. (11)
LCB:	Glen Ford, 5-8, 182, So. (9)
SS:	Alandus Sims, 6-1, 194, Sr. (6)
	Trey Sipe, 6-0, 193, Jr. (5)
FS:	Corey Johnson, 5-11, 190, Sr. (11)

(10-2 Overall, 6-2 vs. SEC) Outback Bowl Champions Offense Hippo Word 6.1.104 Sr. (11)

RCB: Ronald Bailey, 6-0, 187, Jr. (11 P: Dax Langley, 6-2, 178, Jr., (11)

SE:	Hines Ward, 6-1, 194, Sr. (11)
LT:	Matt Stinchcomb, 6-7, 280, Jr. (12)
LG:	Kenley Ingram, 6-2, 320, Sr. (10)
C:	Brad Stafford, 6-3, 283, Sr. (12)
RG:	Antonio Fleming, 6-4, 299, Sr. (12)
RT:	Chris Terry, 6-7, 260, Jr. (12)
TE:	Larry Brown, 6-5, 250, Jr. (11)
FL:	Corey Allen, 6-3, 200, Sr. (12)
QB:	Mike Bobo, 6-2, 206, Sr. (12)
RB:	Robert Edwards, 6-2, 208, Sr. (9)
RB	Olandis Gary, 5-11, 204, Jr. (5)
	Selma Calloway, 5-11, 200, Sr. (3)
	Patrick Pass, 6-2, 200, So. (3)
PK:	Hap Hines, 5-8, 174, SO. (12)
	Defense
BK:	Paul Snellings, 6-4, 277, Jr. (10)
RE:	Antonio Cochran, 6-4, 275, Jr. (7)

	Detense
BK:	Paul Snellings, 6-4, 277, Jr. (10)
RE:	Antonio Cochran, 6-4, 275, Jr. (7)
NG:	Travis Stroud, 6-3, 274, Sr. (10)
BT:	Derrick Byrd, 6-5, 257, Sr. (12)
SLB:	Brandon Tolbert, 6-2, 221, Sr. (12)
MLB:	Greg Bright, 6-2, 225, Sr. (12)
WLB:	Orantes Grant, 6-2, 200, So.(12)
LCB:	Champ Bailey, 6-1, 180, So. (12)
SS:	Trey Sipe, 6-0, 193, Sr. (6)
FS:	Kirby Smart, 6-0, 181, Jr. (12)
RCB:	Ronald Bailey, 6-0, 187, Sr. (12)

Dax Langley, 6-0, 176, SR. (12)

1998 (9-3 Overall, 6-2 vs. SEC) Chick-fil-A Peach Bowl Champions Offense

	Olibilab
SE:	Tony Small, 6-2, 215, Sr. (12)
LT:	Matt Stinchcomb, 6-6, 291, Sr. (11)
LG:	Steve Herndon, 6-4, 288, Jr., (12)
C:	Miles Luckie, 6-0, 284, Jr., (10)
RG:	Jonas Jennings, 6-4, 311, So. (9)
RT:	Chris Terry, 6-5, 285, Sr. (11)
TE:	Larry Brown, 6-5, 270, Sr., (12)
QB:	Quincy Carter, 6-3, 225, Fr. (12)
RB:	Olandis Gary, 5-11, 213, Sr., (10)
FLK:	Michael Greer, 5-10, 173, So., (10)
WR:	Champ Bailey, 6-1, 180, Jr., (4)
TE:	Jermaine Wiggins, 6-2, 257, Sr., (3)
PK:	Hap Hines, 5-8, 175, Jr., (11)
	Defense
BK:	Marcus Stroud, 6-6, 297, So., (9)

	Belefie
BK:	Marcus Stroud, 6-6, 297, So., (9)
DT:	Paul Snellings, 6-5, 280, Sr., (10)
NG:	Emarlos Leroy, 6-2, 297, Sr., (12)
Rush:	Antonio Cochran, 6-4, 270, Sr. (11)
SLB:	Dustin Luckie, 6-1, 239, Jr. (12)
MLB:	Adrian Hollingshed, 6-2, 230, So. (12)
WLB:	Orantes Grant, 6-1, 222, Jr. (12)
LCB:	Champ Bailey, 6-1, 180, Jr. (12)
SS:	Kirby Smart, 5-10, 190, Sr. (12)
FS:	Larry Mann, 6-2, 192, Jr. (8)
	Quentin Davis, 5-11, 181, Jr. (4)
RCB:	Jeff Harris, 6-0, 175, Jr. (11)

(8-4 Overall, 5-3 vs. SEC)

Wynn Kopp, 5-10, 175, Fr. (12)

Outback bowl Champions		
Offense		
SE:	Terrence Edwards, 6-2, 175, Fr. (12)	
LT:	Jonas Jennings, 6-4, 302, Jr. (12)	
LG:	Steve Herndon, 6-4, 285, Sr. (12)	
C:	Miles Luckie, 6-0, 288, Sr. (12)	
RG:	Kevin Breedlove, 6-4, 310, Fr. (10)	
RT:	Jon Stinchcomb, 6-5, 272, RFr. (11)	
TE:	Jevaris Johnson, 6-6, 258, Jr. (12)	
	Randy McMichael, 6-3, 225, RFr., (6)	
QB:	Quincy Carter, 6-3, 223, So. (12)	
RB:	Patrick Pass, 5-11, 213, Sr. (7)	
RB:	Jasper Sanks, 6-0, 226, So., (7)	
FLK:	Michael Greer, 5-10, 170, Jr. (5)	

	Detense
LE:	Dustin Luckie, 6-1, 231, Sr. (7)
	Bruce Adrine, 6-4, 258, So. (5)
LT:	Marcus Stroud, 6-6, 300, Jr. (10
RT ·	Richard Seymour 6-6 295 Ir (

PK:

Thad Parker, 5-9, 158, Jr. (7)

Hap Hines, 5-8, 166, Sr., (12)

RE:	David Jacobs, 6-4, 258, RFr., (6)
	Charles Grant, 6-3, 260, Fr. (4)
SLB:	Boss Bailey, 6-3, 220, So. (12)
Mike:	Kendrell Bell, 6-2, 240, Jr. (7)
	Will Witherspoon, 6-1, 215, So. (5)
Will:	Orantes Grant, 6-1, 225, Sr. (12)

LC:	Cory Robinson, 5-11, 191, Jr. (9)
	Tim Wansley, 5-8, 179, So. (4)
SS:	Earl Chambers, 6-0, 198, Sr. (9)
FS ·	Larry Mann, 6-2, 189, Sr. (8)

FS:	Larry Mann. 6-2, 189, Sr. (8)
	Cap Burnett, 6-1, 202, RFr. (4)
RC:	Jeff Harris, 6-0, 181, Sr. (7)
	Jamie Henderson 6-2 190 Jr (5)

Wynn Kopp, 5-9, 162, So. (8) Jonathan Kilgo, 6-1, 195, Fr. (4)

2000 (8-4 Overall, 5-3, vs. SEC) Oahu Bowl Champions Offense

SE:	Terrence Edwards, 6-2, 175, So. (12)
LT:	Jonas Jennings, 6-5, 320, Sr. (12)
LG:	Brady Pate, 6-4, 273, Sr. (12)
C:	Curt McGill, 6-4, 275, Jr. (12)
RG:	Kevin Breedlove, 6-4, 292, So. (12)
RT:	Jon Stinchcomb, 6-6, 266, RSo. (12)
TE:	Jevaris Johnson, 6-6, 252, Sr. (11)
	Randy McMichael, 6-3, 232, So. (7)
QB:	Quincy Carter, 6-3, 218, Jr. (7)
	Cory Phillips, 6-1, 212, So. (5)
RB:	Brett Millican, 5-11, 196, Sr. (6)
RB:	Jasper Sanks, 6-0, 221, Jr. (6)
FL:	LeBrone Mitchell, 6-1, 200, Jr. (11)

Billy Bennett, 5-8, 160, Fr. (9) Defense

Rush: Josh Mallard, 6-2, 263, Jr. (6) Marcus Stroud, 6-6, 300, Sr. (12)

RT:	Richard Seymour, 6-6, 300 (11)
Buck:	Charles Grant, 6-3, 265, So. (7)
SLB:	Will Witherspoon, 6-2, 217, Jr. (11)
MLB:	Kendrell Bell, 6-2, 233, Sr. (11)
WLB:	Tony Gilbert, 6-0, 234, RSo. (11)
LC:	Jamie Henderson, 6-3, 191, Sr. (11)
SS:	Terreal Bierria, 6-3, 204, RSo. (11)
FS:	Jermaine Phillips, 6-1, 205, Sr. (9)
RC:	Tim Wansley, 5-9, 172, Jr. (9)
P:	Jonathan Kilgo, 6-1, 195, So. (11)

2001 (8-4 Overall, 5-3, vs. SEC) Music City Bowl

	Offense
SE:	Damien Gary, 5-11, 176, RSo. (9)
LT:	George Foster, 6-6, 321, Jr. (9)
LG:	Alex Jackson, 6-4, 337, Jr. (11)
C:	Curt McGill, 6-4, 275, Sr. (12)
RG:	Kevin Breedlove, 6-4, 301, Jr. (11)
RT:	Jon Stinchcomb, 6-6, 278, Jr. (10)
TE:	Randy McMichael, 6-4, 228, Jr. (10)
QB:	David Greene, 6-3, 222, RFr. (12)
TB:	Musa Smith, 6-1, 212, So. (5)
FB:	Verron Haynes, 5-11, 223, Sr. (9)
FL:	Terrence Edwards, 6-1, 178, Jr. (9)
PK:	Billy Bennett, 5-8, 159, Fr. (12)
	Dofonco

	Delelise
Rush:	Charles Grant, 6-4, 267, Jr. (11)
DT:	Johnathan Sullivan, 6-4, 280, So. (6)
	David Pollack, 6-2, 260, Fr. (5)
NT:	David Jacobs, 6-4, 265, Jr. (8)
Buck:	Bruce Adrine, 6-4, 274, Sr. (6)

	Johnathan Sullivan, 6-4, 280, So. (5)
SLB:	Boss Bailey, 6-4, 218, Jr. (11)
MLB:	Tony Gilbert, 6-1, 246, Jr. (12)
WLB:	Will Witherspoon, 6-2, 217, Sr. (10)
WC:	Bruce Thornton, 5-11, 193, RSo. (10)
FS:	Terreal Bierria, 6-3, 205, Jr. (10)
ROV:	Jermaine Phillips, 6-2, 211, Sr. (12)
SC.	Tim Wangley 5-9 172 Sr (10)

2002 (13-1 Overall, 8-1 vs. SEC) SEC Champions Nokia Sugar Bowl Champions Offense

Terrence Edwards, 6-0, 171, Sr. (11)

Jonathan Kilgo, 6-2, 198, Jr. (12)

LT:	Jon Stinchcomb, 6-6, 297, Sr. (13)
LG:	Alex Jackson, 6-4, 335, Sr. (11)
C:	Ian Knight, 6-3, 291, Sr. (14)
RG:	Kevin Breedlove, 6-2, 300, Sr. (14)
RT:	Kareen Marshall, 6-5, 328, Sr. (14)
TE:	Ben Watson, 6-3, 253, Jr. (13)
QB:	David Greene, 6-3, 227, So. (14)
TB:	Musa Smith, 6-2, 226, Jr. (13)
FB:	J.T. Wall, 5-11, 260, Sr. (9)
FLK:	Fred Gibson, 6-4, 190, So. (8)
PK:	Billy Bennett, 5-8, 168, Jr. (14)
	Defense

DE:	Will Thompson, 6-3, 243, So. (12)
DT:	Johnathan Sullivan, 6-3, 299, Jr. (13)
NT:	Ken Veal, 6-1, 311, Jr. (7)
	Darrius Swain, 6-2, 316, Fr. (4)
DE:	David Pollack, 6-3, 264, So. (14)
SLB:	Boss Bailey, 6-3, 229, Sr. (12)
MLB:	Tony Gilbert, 6-0, 244, Sr. (14)
WLB:	Chris Clemons, 6-3, 236, Jr. (11)

Decory Bryant, 5-11, 184, Jr. (14) ROV: Kentrell Curry, 6-1, 198, Jr. (14)

Sean Jones, 6-2, 209, So. (12) Bruce Thornton, 5-10, 192, Jr. (11) Jonathan Kilgo, 6-2, 203, Sr. (14) CB.

2003 (11-3 overall, 6-2 vs. SEC) SEC Eastern Division Champions **Capital One Bowl Champions**

Offense

SE:	Reggie Brown, 6-1, 195, Jr. (11)
LT:	Daniel Inman, 6-7, 321, RFr. (12
10	T 1 D 1 C 2 204 C (12)

Josh Brock, 6-3, 284, So. (12) Russ Tanner, 6-4, 290, RSo. (9) Nick Jones, 6-3, 272, Fr. (5)

RG: Bartley Miller, 6-4, 301, So. (9) Russ Tanner, 6-4, 290, RSo. (5)

i		
	RT:	Max Jean-Gilles, 6-4, 340, So. (14)
	TE:	Ben Watson, 6-3, 255, Sr.(10)
	QB:	David Greene, 6-3, 230, Jr. (14)
	TB:	Michael Cooper, 5-11, 215, RFr. (8)
	FB:	Jeremy Thomas, 5-11, 255, Jr. (7)
	FLK:	Fred Gibson, 6-4, 196, Jr. (11)
	PK:	Billy Bennett, 5-8, 170, Sr. (14)
		Defense
	DE:	Robert Geathers, 6-3, 270, Jr. (14)
	DT:	Gerald Anderson, 6-2, 318, RSo. (8)
	NT:	Ken Veal, 6-1, 312, Sr. (7)
		Kedric Golston, 6-4, 300, So. (6)
	DE:	David Pollack, 6-3, 276, Jr. (14)
	SLB:	Arnold Harrison, 6-3, 225, Jr. (10)
	MLB:	Odell Thurman, 6-1, 230, RSo. (13)
	WLB:	Tony Taylor, 6-1, 225, So. (12)
	CB:	Decory Bryant5-11, 195, Sr. (8)
		Tim Jennings, 5-8, 172, So. (6)
	ROV:	Sean Jones, 6-2, 209, Jr. (12)
	FS:	Thomas Davis, 6-1, 220, RSo. (14)
	CB:	Bruce Thornton, 5-11, 200, Sr. (14)
	P:	Gordon Ely-Kelso, 6-2, 227, RFr. (14)
	·	

2004 (10-2 overall, 6-2 vs. SEC) **Outback Bowl Champions**

•	atouon bom onampiono
	Offense
SE:	Reggie Brown, 6-1, 197, Sr. (11)
ST:	Daniel Inman, 6-7, 312, RSo. (11)
SG:	Nick Jones, 6-3, 288, So. (11)
C:	Russ Tanner, 6-4, 295, Jr. (12)
TG:	Max Jean-Gilles, 6-4, 340, Jr. (12)
TT:	Dennis Roland, 6-9, 314, Jr. (11)
TE:	Leonard Pope, 6-7, 253, So (10)
QB:	David Greene, 6-3, 227, Sr. (12)
TB:	Danny Ware, 6-1, 212, Fr. (8)
	Thomas Brown, 5-8, 185, Fr. (3)
FB:	Jeremy Thomas, 5-11, 250, Sr. (7)
FLK:	Fred Gibson, 6-4, 202, Sr. (12)
PK:	Andy Bailey, 6-2, 214, RFr. (11)
	Defense
DE:	Will Thompson, 6-3, 257, Jr. (11)
DT.	Kedric Goleton 6.4 282 Jr. (12)

DE:	Will Thompson, 6-3, 257, Jr. (11)
DT:	Kedric Golston, 6-4, 282, Jr. (12)
NT:	Gerald Anderson, 6-2, 313, Jr. (12)
DE:	David Pollack, 6-3, 261, Sr. (12)
SLB:	Arnold Harrison, 6-3, 237, Jr. (6)
	Derrick White, 6-2, 247, Jr. (6)
MLB:	Odell Thurman, 6-1, 235, Jr. (9)
WLB:	Danny Wheeler, 6-2, 235, So. (9)
CB:	Tim Jennings, 5-8, 173, Jr. (12)
ROV:	Greg Blue, 6-2, 215, Jr. (12)
FS:	Thomas Davis, 6-1, 230, Jr. (11)
CB:	DeMario Minter, 6-0, 193, Jr. (12)
P:	Gordon Ely-Kelso, 6-2, 225, RSo. (10)

2005 (10-3 Overall, 6-2 vs. SEC) SEC Champions Nokia Sugar Bowl (Atlanta)

	Offense `
SE:	Bryan McClendon, 5-11, 184, Sr. (12)
ST:	Daniel Inman, 6-7, 328, Jr. (13)
SG:	Nick Jones, 6-3, 285, Jr. (13)
C:	Russ Tanner, 6-4, 297, Sr. (9)
	Ryan Schnetzer, 6-3, 278, Sr. (4)
TG:	Max Jean-Gilles, 6-4, 340, Sr. (13)
TT:	Dennis Roland, 6-9, 309, Sr. (13)
TE:	Leonard Pope, 6-7, 250, Jr (12)
QB:	D.J. Shockley, 6-1, 206, Sr. (12)
TB:	Thomas Brown, 5-8, 183, So. (12)
FB:	Brannan Southerland, 6-0, 235, RFr. (7)
FLK:	Sean Bailey, 6-1, 175, Jr. (10)
PK:	Brandon Coutu, 6-0, 197, RSo. (13)
Defense	
DE.	W/II Thomason 6 2 254 Cm (12)

	Deleliae
DE:	Will Thompson, 6-3, 254, Sr. (13)
DT:	Kedric Golston, 6-4, 292, Sr. (9)
NT:	Gerald Anderson, 6-2, 315, Sr. (9)
	Ray Gant, 6-2, 277, Jr. (7)
DE:	Quentin Moses, 6-5, 248, Jr. (13)
CLD	D 1 MCH (4 000 C (10)

DE: Quentin Moses, 6-3, 246, Jr. (12)
SLB: Brandon Miller, 6-4, 238, So. (10)
MLB: Tony Taylor, 6-1, 238, Jr. (9)
WLB: Danny V. Wheeler, 6-2, 245, Jr. (9)
Jarvis Jackson, 6-2, 208, Jr. (10)
CB: Tim Jennings, 5-8, 178, Sr. (12)
ROV: Greg Blue, 6-2, 214, Sr. (13)
FS: Tra Battle, 5-11, 167, Jr. (12)

DeMario Minter, 6-0, 198, Sr. (13) CB: Gordon Ely-Kelso, 6-2, 234, Jr. (13)



BULLDOGS

STARTING LINEUPS

2006 (9-4 Overall, 4-4 vs. SEC) Chick-Fil-A Bowl Champs Offense

- Mohamed Massaquoi, 6-2, 196, So. (9) SE: Ken Shackleford, 6-5, 325, Sr. (13)
- Fernando Velasco, 6-4, 327, Jr. (13)
- CNick Jones, 6-3, 296, Sr. (13)
- Chester Adams, 6-4, 320, Jr. (11) TG:
- TTDaniel Inman, 6-7, 316, Sr. (11)
- Martrez Milner, 6-4, 255, Sr. (10)
- Matthew Stafford, 6-3, 228, Fr. (8) Joe Tereshinski, 6-3, 223, Sr. (4)
- Kregg Lumpkin, 6-1, 224, Jr. (9) Thomas Brown, 5-8, 200, Jr. (5)
- Brannan Southerland, 6-0, 244, So. (7)
- FLK: A.J. Bryant, 6-2, 199, Jr. (11)
- PK: Brandon Coutu, 6-0, 200, Jr. (6)

Defense

- Charles Johnson, 6-2, 270, Jr. (13)
- Jeff Owens, 6-3, 290, So. (12)
- Ray Gant, 6-2, 281, Sr. (6) Kade Weston, 6-5, 315, So. (6)
- DE: Quentin Moses, 6-5, 257, 13)
- SLB: Danny Verdun Wheeler, 6-2, 248, Sr. (8) Brandon Miller, 6-4, 254, Jr. (5)
- MLB:Jarvis Jackson, 6-2, 226, Sr. (12)
- WLB:Tony Taylor, 6-1, 237, Sr. (13)
- CB: Paul Oliver, 6-0, 208, Jr. (13)
- ROV: Tra Battle, 5-11, 176, Sr. (13)
- Kelin Johnson, 6-1, 194, Jr. (13)
- CB: Ramarcus Brown, 5-11, 173, Jr. (9) Bryan Evans, 5-11, 181, So. (4)
 - Gordon Ely-Kelso, 6-2, 227, Sr. (13)

2007

(11-2 Overall, 6-2 vs. SEC) **Allstate Sugar Bowl Champions** Offense

Sean Bailey, 6-1, 174, Sr. (13) SE: Trinton Sturdivant, 6-5, 293, Fr. (13) LT:

4

Ū

Щ

U

L

- Chris Davis, 6-4, 292, RFr. (13)
- Fernando Velasco, 6-4, 318, Sr. (13)
- Clint Boling, 6-5, 290, Fr. (11)
- Chester Adams, 6-4, 335, Sr. (12) RT: Tripp Chandler, 6-6, 263, Jr. (10) TE:
- OB: Matthew Stafford, 6-3, 237, So. (13)
- Thomas Brown, 5-8, 200, Jr. (7)
- Knowshon Moreno, 5-11, 207, RFr. (6)
- Brannan Southerland, 6-0, 244, So. (10)
- FLK: Mohamed Massaguoi, 6-2, 198, Jr. (10)
- Brandon Coutu, 6-0, 200, Jr. (13) PK:

Defense

- Rod Battle, 6-4, 261, RSo. (13)
- Jeff Owens, 6-3, 298, Jr. (13) DT:
- Geno Atkins, 6-1, 290, So. (7) DT: Kade Weston, 6-5, 316, RSo. (5)
- Marcus Howard, 6-2, 235, Sr. (13)
- Brandon Miller, 6-4, 257, Sr. (6)
- Akeem Dent, 6-2, 218, RFr. (5) MLB: Dannell Ellerbe, 6-1, 232, Jr. (12)
- WLB: Rennie Curran, 5-11, 220, Fr. (5) Darius Dewberry, 6-3, 236, So. (5)
- Prince Miller, 5-8, 190, So. (8)
- SS: Kelin Johnson, 6-1, 200, Sr. (11)
- FS: CJ Byrd, 6-2, 193, Jr. (12)
- CB: Asher Allen, 5-10, 198, So. (10)
- Brian Mimbs, 5-11, 205, Jr. (13)

2008 (10-3 Overall, 6-2 vs. SEC)

Capital One Bowl Champions Offense

- SE: Mohamed Massaquoi, 6-2, 204, Sr. (13)
- Clint Boling, 6-5, 286, So. (13) LT:
- LG: Cordy Glenn, 6-5, 331, Fr. (10)
- Ben Jones, 6-3, 304, Fr. (10) C: Chris Davis 6-4 296 RSo (13)
- RGJustin Anderson, 6-5, 338, RFr. (7)
- Josh Davis, 6-6, 293, RSo. (3)

- Tripp Chandler, 6-6, 257, Sr. (7) QB:
 - Matthew Stafford, 6-3, 228, Jr. (13) Knowshon Moreno, 5-11, 208, RSo. (13)
- Sean Chapas, 6-2, 244, RSo. (7) FLK: A.J. Green, 6-4, 200, Fr. (11)
- Blair Walsh, 5-10, 183, Fr. (13) PK:

Defense

- Rod Battle, 6-4, 265, Jr. (8) DT. Corvey Irvin, 6-4, 292, Sr. (11)
- $DT \cdot$ Geno Atkins, 6-1, 287, Jr. (13)
- DE: Jarius Wynn, 6-5, 275, Sr. (8) Demarcus Dobbs, 6-2, 282, RSo. (4)
- Akeem Dent, 6-2, 231, RSo. (8)
- MLB: Dannell Ellerbe, 6-1, 243, Sr. (9) WLB: Rennie Curran, 5-11, 228, So. (13)
- Prince Miller, 5-8, 196, Jr. (8) CB:
- Bryan Evans, 5-11, 194, Jr. (5) SS: C.J. Byrd, 6-2, 198, Sr. (13)
- FS: Reshad Jones, 6-2, 212, RSo. (12)
- CB. Asher Allen, 5-10, 190, Jr. (13)
- Brian Mimbs, 5-11, 209, Sr. (13) P:

2009

(8-5 overall, 4-4 vs. SEC) **Independence Bowl Champions** Offense

- Tavarres King, 6-1, 180, RFr. (9) SE: Michael Moore, 6-2, 210, Sr. (5)
 - Clint Boling, 6-5, 304, Jr. (13)
- LT: Cordy Glenn, 6-5, 328, So. (13)
- LG:
- Ben Jones, 6-3, 300, So. (13) C:
- RG: Chris Davis. 6-4, 295, Jr. (10)
- RT: Justin Anderson, 6-5, 330, RSo. (8)
- Josh Davis, 6-6, 300, Jr. (5)
- TE: Aron White, 6-4, 236, RSo. (12)
- Joe Cox, 6-1, 198, Sr. (13) OB:
- Richard Samuel, 6-2, 222, So. (6) TB:
- Caleb King, , 5-11, 210, RSo. (5) FR· Sean Chapas, 6-2, 245, Jr. (7)
- A.J. Green, 6-4, 207, So. (8) FLK:
- Blair Walsh, 5-10, 185, So. (13) PK:

Defense

- DE: Justin Houston, 6-3, 259, RSo. (10) Jeff Owens, 6-3, 300, Sr. (13) DT:
- DT: Kade Weston, 6-5, 315, Sr. (10
- Geno Atkins, 6-1, 290, Sr. (3) DE: Demarcus Dobbs, 6-2, 274, Jr. (13)
- SLB: Akeem Dent, 6-2, 231, RSo. (8)
- MLB: Darryl Gamble, 6-2, 250, Jr. (10)
- WLB: Rennie Curran, 5-11, 225, Jr. (12) Prince Miller, 5-8, 198, Sr. (13)
- SS: Bryan Evans, 5-11, 190, Sr. (13)
- FS: Reshad Jones, 6-2, 215, Jr. (13)
- CB: Brandon Boykin, 5-10, 185, So. (12)
- Drew Butler, 6-2, 203, RSo. (13)

2010

(6-7 overall, 3-5 vs. SEC) AutoZone Liberty Bowl Offense

- SE: Kris Durham, 6-5, 212, Sr. (8)
 - Tavarres King, 6-1, 191, RSo. (5) Trinton Sturdivant, 6-5, 312, Jr. (7)
- LT: LG Cordy Glenn, 6-5, 320, Jr. (13)
- C: Ben Jones, 6-3, 300, Jr. (12)
- RG: Clint Boling, 6-5, 315, Sr. (13)
- RTJosh Davis, 6-6, 300, Jr. (11) TE: Orson Charles, 6-3, 240, So. (12)
- OB: Aaron Murray, 6-1, 209, RFr. (13)
- Washaun Ealey, 5-11, 215, So. (7) TB:
- Caleb King, , 5-11, 217, Jr. (5) FR. Sean Chapas, 6-2, 240, Sr. (9)
- FLK: A.J. Green, 6-4, 212, Jr. (8)
- PK· Blair Walsh 5-10 183 Ir (13)

Defense

- Abry Jones, 6-3, 297, So. (6)
- N: DeAngelo Tyson, 6-2, 290, Jr. (12) DE: Demarcus Dobbs, 6-2, 285, Sr. (11)
- OLB: Darryl Gamble, 6-2, 250, Jr. (10)

- II R Akeem Dent. 6-2, 233, Sr. (13)
- ILB: Chris. Robinson, 6-2, 226, RSo. (11)
- OLB: Justin Houston, 6-3, 258, Jr. (13) CB:
- Sanders Commings, 6-2, 212, RSo. (9) Bacarri Rambo, 6-0, 211, RSo. (13) SS:
- FS: Alec Ogletree, 6-3, 224, Fr. (5)
- Jakar Hamilton, 6-2, 203, Jr. (5) CB: Brandon Boykin, 5-10, 183, Jr. (12) Drew Butler, 6-2, 210, Jr. (13)

2011

(10-4 overall, 7-1 vs. SEC) **SEC East Champions Outback Bowl** Offense

- Malcolm Mitchell, 6-1, 184, Fr.. (8)
- Cordy Glenn, 6-5, 348, Sr. (14)
- Kenarious Gates, 6-5, 328, So. (9) Dallas Lee, 6-4, 316, RSo. (7)
- C: Ben Jones, 6-3, 300, Sr. (14) RG
- Chris Burnette, 6-2, 313, RSo. (12) RT: Justin Anderson, 6-5, 342, Sr. (14)
- Orson Charles, 6-3, 241, Jr. (14) TE: Aaron Murray, 6-1, 211, RSo. (14)
- Isaiah Crowell, 5-11, 215, Fr. (7) Richard Samuel, 6-2, 243, Jr. (3)
- Bruce Figgins, 6-4, 272, Sr. (9)
- Tavarres King, 6-1, 192, RSo. (13) Blair Walsh, 5-10, 192, Sr. (14)

Defense

- DE: Abry Jones, 6-3, 309, Jr. (14)
- John Jenkins, 6-3, 351, Jr. (7) Kwame Geathers, 6-6, 350, RSo. (3)
- DeAngelo Tyson, 6-2, 306, Sr. (11)
- OLB: Jarvis Jones, 6-3, 241, RSo. (14) ILB: Mike Gilliard, 6-2, 220, Jr. (11)
- Amarlo Herrera, 6-2, 231, Fr. (7)
- Alex Ogletree, 6-3, 236, So. (7) OLB: Cornelius Washington, 6-4, 269, Jr. (5)
- CB: Sanders Commings, 6-2, 217, Jr. (13)
- FS: Bacarri Rambo 6-0 218 RSo (13) Shawn Williams, 6-1, 220, Jr. (12)
- CB: Brandon Boykin, 5-10, 183, Sr. (14) Drew Butler, 6-2, 214, Sr. (14)

2012

(12-2 overall, 7-1 vs. SEC) **Capital One Bowl Champions SEC East Champions**

- Offense
- Malcolm Mitchell, 6-1, 184, So. (6) Marlon Brown, 6-5,. 222, Sr. (6)
- Kenarious Gates, 6-5, 328, Jr. (12)
- Dallas Lee, 6-4, 316, Jr. (12) David Andrews, 6-2, 295, So. (14)
- RG: Chris Burnette, 6-2, 313, Ir (12)
- John Theus, 6-5, 309, Fr. (14) RT: TE:
- Arthur Lynch, 6-5, 258, Jr. (13) Aaron Murray, 6-1, 210, Jr. (14) QB:
- TB: Todd Gurley, 6-1, 218, Fr. (13) Merritt Hall, 5-11, 238, RFr. (6)
- Alexander Ogletree, 5-10, 225, Jr. (3 FLK: Tavarres King, 6-1, 200, Sr. (12)

Marshall Morgan, 6-3, 201, Fr. (14)

- **Defense** Garrison Smith, 6-3, 297, Jr. (8) DE:
- Abry Jones, 6-3, 308, Sr. (5) John Jenkins, 6-3, 358, Sr. (13)
- Kwame Geathers, 6-6, 350, Jr. (5) Cornelius Washington, 6-4, 268, Sr. (10)
- OLB: Jarvis Jones, 6-3, 241, Jr. (11) Amarlo Herrera, 6-2, 245, So. (9) ILB:
- Mike Gilliard, 6-2, 230, Sr. (7) Alec Ogletree, 6-3, 232, Jr. (9)
- CB: Sanders Commings, 6-2, 216, Sr. (12) FS: Bacarri Rambo, 6-0, 210, Sr. (10) SS: CB: Shawn Williams, 6-1, 217, Sr. (14)
- Damian Swann, 5-11, 189, So. (14) Collin Barber, 6-2, 200, Fr. (14)

2013 (8-5 overall, 5-3 vs. SEC) TaxSlayer.Com Gator Bowl

- Offense Rantavious Wooten, 5-10, 176, Sr. (6) SE:
- Kenarious Gates, 6-5, 327, Sr. (13) LT
- LG: Dallas Lee, 6-4, 295, Sr. (12)
- David Andrews, 6-2, 295, Jr. (13) Chris Burnette, 6-2, 314, Sr. (13)
- John Theus, 6-6, 298, So. (8)
- Kolton Houston, 6-5, 280, Jr. (6)
- Arthur Lynch, 6-5, 254, Sr. (11)
- OB: Aaron Murray, 6-1, 208, Sr. (11)
- Todd Gurley, 6-1, 218, So. (10) FR· Quayvon Hicks, 6-2, 257, So. (6)
- Chris Conley, 6-3, 206, Jr. (9) FLK:
- Michael Bennett, 6-3, 205, Jr. (9) Marshall Morgan, 6-3, 200, So. (11)

Nathan Theus, 6-3, 241, RSo.

- Defense Sterling Bailey, 6-3, 282, RSo. (8) DE:
- Ray Drew, 6-5, 276, Jr. (7)

SN:

- Garrison Smith, 6-3, 299, Sr. (13) Chris Mayes, 6-4, 321, RSo. (8)
- Jordan Jenkins, 6-3, 246, So., (13) OLB:
- ILB: Ramik Wilson, 6-2, 232, Jr. (12) Amarlo Herrera, 6-2, 244, Jr. (13) II.B·
- OLB: Leonard Floyd, 6-4, 220, Fr. (8)
- Shaq Wiggins, 5-10, 165, Fr. (8) SS: J. Harvey-Clemons, 6-5, 212, So. (11)
- Quincy Mauger, 6-0, 200, Fr. (7) FS: Tray Matthews, 6-0, 196, Fr. (6)
- CB: Damian Swann, 5-11, 178, Jr. (13) Adam Erickson, 5-10, 171, Jr.

Collin Barber, 6-2, 200, So.

2014

(10-3 overall, 6-2 vs. SEC) **Belk Bowl Champions**

- Offense SE: Michael Bennett, 6-3, 205, Sr. (10)
- LT: John Theus, 6-6, 298, Jr. (13)
- Brandon Kublanow, 6-3, 290, So. (13) LG:
- David Andrews, 6-2, 295, Sr. (13) Greg Pyke, 6-6, 326, RSo. (13)
- Kolton Houston, 6-5, 280, Jr. (13)
- Jeb Blazevich, 6-5, 232, Fr. (11) TE: OB: Hutson Mason, 6-3, 202, RSr (13)
- TB: Nick Chubb, 5-10, 228, Fr. (8) Todd Gurley, 6-1, 226, Jr. (5)
- Quayvon Hicks, 6-2, 257, Jr. (5) FLK: Chris Conley, 6-3, 206, Sr. (11)

PK:

FS:

Marshall Morgan, 6-3, 200, Jr. (13)

- SN: Nathan Theus, 6-3, 241, Jr. (13) Defense
- DE: Mike Thornton, 6-1, 290, Sr. (10) Ray Drew, 6-5, 284, Sr. (11) DT:
- Jordan Jenkins, 6-3, 246, Jr. (13) OLB:
- OLB: Leonard Floyd, 6-4, 220, So. (13) Amarlo Herrera, 6-2, 244, Sr. (13)
- ILB: Ramik Wilson, 6-2, 232, Sr. (13)
- Aaron Davis, 6-1, 190, RFr. (10) CB: Devin Bowman, 6-0, 179, Jr. (8) $CB \cdot$
- Dominick Sanders, 6-0, 187, Fr. (13) Quincy Mauger, 6-0, 200, So. (7) Corey Moore, 6-2, 214, Sr. (6)
- STAR: Damian Swann, 5-11, 178, Sr. (12) Collin Barber, 6-2, 200, Jr. Adam Erickson, 5-10, 171, Sr.



2014 Lettermen

Seniors

David Andrews Mark Beard Michael Bennett Chris Conley Watts Dantzler Zach DeBell Ray Drew Michael Erdman Adam Erickson Amarlo Herrera Kolton Houston Toby Johnson Kyle Karempelis

Hutson Mason Corey Moore Lucas Redd Jonathan Rumph Damian Swann Mike Thornton Kosta Vavlas Xzavier Ward Ramik Wilson

Juniors

Sterling Bailey Devin Bowman Josh Dawson

Todd Gurley Quayvon Hicks Jordan Jenkins Hunter Long Jack Loonam Taylor Maxey Malcolm Mitchell Marshall Morgan Jay Rome John Theus Nathan Theus

Sophomores

Reggie Carter

Reggie Davis Brendan Douglas Leonard Floyd Tim Kimbrough Brandon Kublanow Quincy Mauger Greg Pyke Ryne Rankin Blake Tibbs Kenneth Towns

Freshmen

John Atkins Davin Bellamy Jeb Blazevich Lorenzo Carter Nick Chubb Aaron Davis Rico Johnson Isaiah McKenzie Sony Michel Malkom Parrish Brice Ramsey **Dominick Sanders** Dyson Sims Tramel Terry Isaiah Wynn

Managers

Steven Adams **Austin Bentley** Tyler Brown

Sawyer Dennis Alex Knisely (video) Silas Ledford Miller Melnikoff BJ Rowland Rahim Saddruddin Corey Shifflet Taylor Teague Jake Tench Wil Wells

Aaron, Phil - 1978 Abram, John Desmond — 1985-86-87 Abbott, Chris - 2006 Adams, Chester - 2004-05-06-07 Adams, Donald - 1957 (Trainer)

Adams, Gary - 1965-66-67 Adams, Steven - 2011-12-13-14 (Mgr)

Adams, Scott Alexander — 1985-86-87-88 Adcock, Matt 2002

Adrine, Bruce - 1998-99-2000-01

Aids, Ryan - 2006 (Manager) Ainslie, William — 1942 (Manager) Akacki, John — 1978-79 Atkins, Geno - 2007, 2009

Albright, Zach - 1997 (Manager) Alexander, Brantley — 1958 (Mgr.) Alexander, Eugene — 1944-45-46 Alford, Neal- 1946 (Trainer)

Allen, Asher - 2006-07-08 Allen, Cameron - 2010

Allen, Corey Demond 1994-95-96-97 Allen, Donnie — 1970-71-72

Allen, Drew -2009-10-11-12 (Mgr)

Allen, Ed — 1968-69

Allen, Heyward — 1939-40-41 (Capt.) Allen, John Reed - 1988-91

Allen, Robert — 1960-61-62 Allen, V - 1902

Allison, Robert - 1979

Almond, Kevin — 1975-76-78 (Trainer) Amtower, Frederick - 1960-61

Anderson, Alfred — 1934-35-36

Anderson, Charles — 1953 Anderson, Gerald - 2002-03-04-05

Anderson, Jarrod - 2006, 08 (Manager) Anderson, Justin — 2008-09, 11

Anderson, Michael — 1956-57-58

Anderson, Paul Kemper — 1920-22 Anderson, Peter — 1983-84-85 (Capt)

Anderson, Sheldon Claus — 1987-88 Andrews, David - 2011-12-13-14 (Capt)

Andrews, E E — 1919 (Manager) Andrews, Melvin (Chip) — 1983-84

Andrews, William Edwin — 1989-90 Andros, Chris H. — 1986

Anglin, Bobby — 1950-51-52 Ansley, Abb - 1972-73-74 (Def. Capt.)

Ansley, Brad - 1982-83 Anthony, Thurston Lafayette - 1919-20-

Appleby, Richard — 1973-74-75 Archer, David — 1978 Archie, Herman L. — 1982-83-84-85 Arkwright, Charles — 1965-66

Armbrester, Leon — 1962-63-64 Armstrong, Joseph Scot-1990-91-92-93 Armstrong, W.B. - 1892

Arnaud, Robert Earl - 1995, 1997-98-99 Arnette, William T. — 1911-12

Arnold, Anthony - 1977-78-79-80 Arnold, James W. - 1904

Arrendale, James L - 1906-07 Arrington, Rick — 1966

Arthur, Matthew — 1953-54-55

Arthur, Matthew R. - 1982 Ashe, Phillip — 1958-59-60

Ashe, Thomas — 1960

Asher, Ron — 1977-78-79 (Manager)

Ashford, Alex — 1933-34-35

Atkins, Geno - 2006-09 Atkins, John - 2014

Atkinson, G - 1896

Atrice, Walker - 1998

Auer, James Robert — 1983-84 Austin, Stafford L. - 1919

Ayers, Howard "Doc" —1946 (honorary)

Babb, Michael — 1961-62-63 Babcock, Harry - 1950-51-52 Baccus, Pat — 1955 (Manager)

Badgett, Willis - 1936-37-38 Bailey, Andy - 2004, 2006-07

Bailey, Derrick Terrell - 1991 Bailey, Kenny — 2000-02-03

Bailey, Jr., Robert — 1960

Bailey, Robert Henry — 1985 Bailey, Rodney "Boss" - 1998-99-01-

2 (Team Captain) Bailey, Roland "Champ"- 1996-97-98

(Captain)

Bailey, Ronald Marcus - 1995-96-97 Bailey, Sam M. — 1944-45

Bailey, Sean - 2003-04-05-06-07

Bailey, Sterling — 2013-14 Baker, Buck — 1968

Baker, Jim - 1973-74-75

Baker, Mike - 1988-89-90-91 (Trainer) Baker, Sam (Buck) — 1972-73

Baker, Bobby - 2004 (Video) Baker, Ted — 1992

Baker, Theodore Stuart — 1992 (Mgr.)

Baldwin, Donovan - 2006 Ballard, Marty - 1979-80

Banks, Quintin - 2007, 09-10 Barbas, Constino John — 1944

Barber, Collin - 2012

Barber, Jr., Fred - 1962-63-64 Barbre, Ned C. — 1937-38

Barchan, Joe - 1919 Barnum, Casey Eugene — 1989, 91-92

Barrett, Jr., Pearce — 1942 Barrow, Craig — 1893-95

Barrow, Thomas A. -1902

Barrow, Jr., Craig — 1928 (Manager) Bartenfeld, Charles — 1955-56 (Mgr.)

Bartenfeld, Richard — 1957 (Manager) Bass, Wesley E. — 1925

Bassett, Troy Christopher — 1992

Batchelor, Graham — 1931-32-33 (Capt.)

Batson, Jonathan — 2009

Battey, George McGruder - 1906 Battle, Roderick - 2006-07-08-09

Battle, Tra - 2003-04-05-06 (ST Co-Capt) Baxter, Julian F. — 1900-01-02

Beadles, Resty Alan - 1994-95-96

Beall, Jeremiah - 1997

Beard, Mark - 2012-13-14

Beasley, Donald Griffith 1985-86-87 (Mgr.) Beasley, Russell Brian -1985-86-87-88

Beasley, Tom R. — 1915-16-17-18 Beaver, Sandy — 1901-02

Beckwith, Charles - 1950-51 Bedingfield, Walter - 1959-60

Belflower, Charles Scott — 1985 (Mgr.) Belk, Robert — 1943

Bell, Greg - 1977-78-79-80 Bell, Herman - 1993-94

Bell, John — 1953-54-55 Bell, Kendrell Alexander - 1999-2000

Bell, Robert Lionel — 1988-89

Bellamy, Davin — 2014 Belson, Marty — 1986 (Manager)

Belue, Benjamin-1978-79-80-81 (Capt) Bennett, Billy — 2000-01-02-03

Bennett, Brad — 1983-84 (Manager) Bennett, Daniel Paige — 1920-21

Bennett, Joseph — 1929 Bennett, Michael - 2011-12-13-14

Bennett, Roger — 1977-78 Bennett, Jr., Jasper Carl — 1930-31

Bennett, Jr., Joe J. — 1920-21-22-23

Bentley, Austin — 2014 (Mgr.) Benton, Gene - 1943

Benton, Phillip Todd - 1994-95

Berry, Illya Hiawatha - 1986-87-88-89 Berry, Jarrett - 2001-03

Betsill, Roy - 1959-60 Bierria, Terreal — 1999-2000-01

Billue, Josh - 2002 Bilyeu, Fred — 1950-51-52

Bingham, Greg - 2013 Biser, Mark — 1971-72 (Trainer)

Bishop, Alan — 1956 Bissell, Hal — 1971-72 Black, Charles H. - 1898

Black, Dameron — 1904 Black, J.C. - 1892-93

Blackburn, Donald — 1960-61-62 (Alt. Capt.) Blackburn, Donnie - 1989 (Mgr.) Blackman, Lew - 1994

Blackmon, Joe W. - 1919-20 Blakewood, James C. - 1979-80-81

Blalock, Stanley — 1984-85 Blanch, Wright B. - 1896

Blanchard, Elmer - 1961 Blank, John Fletcher — 1985 (Mgr.)

Blanton, Jr., Brooker — 1940 Blazevich, Jeb - 2014

Blue, Greg-2002-03-04-05 (Def. Capt.) Bobo, Timothy Owens — 1980-81-82

Bobo, Robert Michael - 1994-95-96 (Capt.) - 97 (Capt.)

Bodin, John - 2011 Bodine, Alvin — 1947-48-49 (Alt. Capt.) **GEORGIA**

BULLDOGS

Boersig, Dave — 1976-77-78

Bogotay, Brandon - 2011 Bohannon, Brian Lloyd-1990-91-92-93 Boland, Joseph H. - 1927-28-29 (Capt.)

Boland, Jr., Frank Kels - 1924-25-26 Boler, Sylvester — 1973-74

Boling, Clint - 2007-08-09-10 Bond, Claude — 1948 (Asst. Trainer)

Bond, Ed V. - 1897 Bond, John — 1933-34-35 (Co-Capt.)

Boney, Sam M. - 1921-22

Born, Wade H. — 1895 Boshears, Buster-1964, 1966(Asst. Tr.)

Bostwick, Henry G. - 1908-09 Bostwick, Hugh — 1908-09 (Capt.) Boswell, Steve - 1983-84-85-86 (Def. Capt)

Bouchillon, Keith - 1979-80 Bouley, Laurent - 1944-45

Bowden, Timon D. — 1910-11-12 Bowen, Marcus — 1966

Bowen, Michael - 1987 Bower, John D. — 1902-03

Bowers, Brian Ward - 1990 Bowers, Nelson — 1966 (Tr) 1967 (Mgr.)

Bowie, Larry Darnell, Jr. - 1994-95 Bowles, Jessie G. - 1944 Bowman, Devin - 2012-13-14

Box, Aaron — 1957-58-59 Box, Gary (Butch) — 1973-74-75-76

Boyd, Benjamin - 2006-07-08 Boyd, Benny - 1962-63

Boyd, Mike — 1968-69 (Manager) Boyd, Sterling - 1993

Boyd, Willard - 1942 Boykin, Brandon — 2008-09-10-11

Boykin, Richard - 1961-62-63 Boynton, Rooks — 1961

Bracco, Nicholas — 1957-58 Brackett, Neal — 1984 (Trainer)

Bradberry, George — 1944-46-47-48 Bradberry, Taylor - 2011-12

Bradley, Richard — 1959 Bradley, Rolando Tangier - 1997-98 Bradshaw, William - 1947-48-49-50





Bramlett, Randy - 1975 Brandon, Collin Vincent-Roy — 1991 Brannen, Jim — 1976-77-79 (Trainer) Brannen, Millard - 1968 Brannon, Mike-1992-93 (Trainer) Brannon, Robert — 2000-01-02-03 Brantley, John P. - 1984-85-86-87 (Def. Capt.) Brantley, Wayne - 1963-64-65 Brasher, Larry — 1968-69-70 Braswell, Kim — 1970-71-72 Braswell, Matt — 1976-77-78-79 Braswell, Stewart - 1991 (Manager) Bratkowski, Edmund (Zeke) - 1951-52-53 (Capt.) Bratton, Edgar — 1943 Braue, Stephen - 2009 Bray, Mell — 1941-46 Bray, Ralph - 1965 Breedlove, Kevin — 1999-2000-01-02 Brewer, George Bernard - 1989 Brice, Billy — 1968-70-71 Brice, Frank — 1972-73 Bridges, Stacy Kyle — 1985 (Trainer) Bright, Timothy Gregory - 1994-95-Brinson, Michael D. — 1983-84 Britt, Charles William - 1957-58-59 Broadnax, John E. -1926-27Broadnax, O. Sam — 1931 (Manager) Broadway, James M. — 1980-81-82 Brock, Josh - 2002-03, 05

Brookins, Tate-1992-93 (Manager) Brookins, Tripp — 1989 (Manager)

Brooks, Steve — 1977 Broom, Christopher Hase — 1988-89-90

Broun, Taylor - 2003 (Video) Brown, Benjamin - 2007 Brown, Chris - 2005

Brown, David - 1960 Brown, Frederick "Flying"-1958-59-60 Brown, Henry C. — 1892-93

Brown, James — 1954-55-56 Brown, James A. — 1979-81-82-83 Brown, John C.- 1932-33-34

U

U

Brown, John A. — 1903-04-06 Brown, Johnny Sirril - 1999-2000 Brown, Johnny Louis — 1945-46

Brown, Kevin Dewitt-1986-87-88-89 Brown, Larry - 1984-85-86

Brown, Larry Randall — 1987 Brown, Larry Lovett - 1995-96-97-98 Brown, Lloyd D. — 1911 (Mgr.)

Brown, Marlon —2009-10-11-12 Brown, Michael Stuart — 1985-86-87 Brown, Ramarcus - 2006-2007-08

Brown, Reggie - 2000-02-03-04 (Off. Capt.) Brown, Willis Norris — 1979-80-81-82

Brown, Sam — 1932-33 Brown, Steve — 1968-69

Brown, Thomas-2004-05-06-07 (Off. Capt.) Brown, Tyler - 2012-13-14 (Mgr.)

Brown, William Wedford - 1906 Brown, Woodrow, 1939-40 Browning, Tyson - 2003-04-05

Brownholtz, Scott K. - 1993-94 Broyles, Edwin N. — 1912-13

Broyles, N.A. - 1919 Bruce, Milton — 1971-72-73 Brunson, Billy - 2006-07-08 (Mgr.)

Brunson, Bob — 2008-09-10-11 (Mgr) Brunson, Lewis — 1947-48-49-50

Bryan, Kenneth M. - 1984

Bryan, Jr., William — 1944 Bryant, A.J. - 2006-07

Bryant, Decory — 2000-01-02-03 Bryant, Stephen H. -1979-80-81 (Tr.)

Bryant, Vernon H. - 1928 Buckler, Alonzo M. - 1980-81 Bulloch, Cyprian — 1965 Burgamy, Jr., Jeff — 1950-51

Burke, Fred - 1943

Burkhalter, Edward — 1956 Burgett, Chris - 2003-04-05

Burnett, Cap — 1999-2000-02 Burnett, Doug — 1971-72

Burnette, Chris - 2011-12-13 $Burns, Bob - 1971-72-73 \ (Capt.)$

Burns, Sam — 1970 (Off. Capt.)

Burroughs, G. Mack - 1984-85-86-87 Burroughs, Steve — 1983

Burson, Joseph — 1962-64-65

Burson, Zach -2009-10-11-12 (Mgr)

Burt, Will — 1940-41 Burt, William - 1953

Burton, Kevin - 2007-08-09-10 (Mgr)

Bush, Jackson — 1946-47-48 Bush Marion - 1956

Butler, Carlo Durane- 1990, 1992-93

Butler, Curry — 1977-78 (Mgr.) Butler, Drew — 2009-10-11

Butler, George P.-1892-93 (Capt) -94 (Capt) Butler Iacob I = 1922-23-24-25

Butler, Kevin G-1981-82-83-84(Spec. Capt.) Buttolph, Jr., Lyman — 1943(Mgr.)

Byars, Charles — 1956 Byrd, C.J. - 2005-06-07-08

Byrd, Derrick M. - 1993, 1995-96-97

Byrd, Gregg — 1970 *Honorary Byrd, Henry — 1943

Byrd, Wayne — 1967-68-69

Byus, Harry "Trey" - 1988-89-90-91 (Tr.)

Cagle, Jim — 1971-72-73 (Def. Capt) Caldwell, John — 1967-68 Calhoun, Andrew — 1901 Callaway, Nick- 1998-99 Callaway, Tim — 1967-68-69 Calloway, Selma W. - 1994-95-96-97-Camp, Drew — 1998

Camp, John — 1978 (Manager) Camp, Preston — 1971 (Manager) Campagna, James — 1952-53-54

Campbell, Corey - 2011-13 Campbell, John — 1952 Campbell, Johnny — 1969-70

Campbell, Kevin B. - 1995 (Trainer) Campbell, Marion — 1949-50-51 (Alt. Capt.)

Campbell, Robert L. — 1990 (Mgr.) Campbell, Scott — 1983 Campbell, Jr., William Harold - 1919-20

Cancel, Jason (Manager) - 1994 Candler, Asa — 1934-35-36

Cantrell, Gary - 1983-84 Capella, Luis - 2012 Caprara, Anthony — 1951-52

Carden, Joel — 1963 Carley, Brandon - 2003

Carpenter, Cris Howell — 1985-86 Carrollton, William — 1954-55

Carson, Johnny — 1950-52-53 Carswell, Charles Edward — 1988-90-91

(Spec.Teams Captain) Carter, Ed V. - 1909

Carter, Lorenzo - 2014 Carter, Millard Filmore - 1939 Carter, Quincy — 1998-99-2000

Carter, Reggie — 2013-14 Carter, Rusty — 1971-72

Carver, Dale K. — 1979-80-81-82 (Def. Capt.) Case, Ronald Lee (Pete) — 1959-60-61 (Capt.)

Case, Timothy, R — 1980-81-82 Case, Jr., Clifford — 1960 Casey, J. V. "Sonny" - 1957

Castronis, Mike J. - 1943 (Capt.) -44 (Alt. Capt.), 45 Cate, Vassa — 1937-38-39 (Capt.)

Causey, Paul L. — 1936 Cavan, Mike - 1968-69-70 Cavan, Jr., James — 1936-37

Cawthon, Mike — 1971 Cescutti, Brad — 1974-75-76 Chadwick, Andrew Simon — 1992 Chafin, Charles Steve — 1982 Chamberlin, Steve - 1969-71 Chambers, Douglas A.—1982-83-84 (Tr.) Chambers, Earl Lamont - 1996-97-98-99 Chambers, Jeffery — 1990 (Trainer)

Chandler, Bob — 1969 Chandler, Charles - 1952 Chandler, Edgar-1965-66-67 (Def. Capt) Chandler, Spurgeon — 1929-30-31

Chandler, Jr., Eugene — 1946-47-48-49

Chandler, Tripp - 2006-07-08 Chandley, David I. — 1982-83 (Tr.)

Chapas, Shaun - 2007-08-09-10 Chapman, Andy - 1981-82 (Mgr)

Chapman, George — 1932-33-34 Chapman, Tim-1980 (Mgr.) 1981 (Tr.)

Charles, Orson -2009-10-11 Charping, Stanmore G. - 1982

Chavious, Charles — 1972 Cheek, George — 1961

Cheeves, James P. -1919-20Chesna, Joe L. - 1945

Childers, Clyde — 1960-61

Childs, R.R. — 1911 Chonko, Bill — 1943-44-45

Chosewood, Chadwick — 1992-93-94-95 Christian, Charles D. - 1939-40-41

Christian, Robert — 1947 (Mgr.) Christianson, David — 1972-74 Christie, Robert — 1959 (Manager)

Chubb, Aaron Nathaniel — 1985-86-87-88 Chubb, Nick — 2014

Chumley, Donald W. -1982-83-84(Def. Capt.)

Claassen, David -2001 Clamon, Joe - 1967-68

Clanton, Michael D.-1986-87-88 (Trainer)

Clark, Cleve — 1953-54-55

Clark, David Michael - 1985 Clark, Dicky — 1974-75-76 (Def. Capt.)

Clark, Greg — 1983-84-85 (Mgr.) Clark, Matthew J. - 1982

Clark, Ralph - 1973

Clark, Raymond — 1960-61-62 (Capt.) Clark, Stan — 1974-75-76 (Head Tr.) Clarke, Arthur — 1897

Clarke, Lee A. - 1995 Clarke, T. Burton — 1897 Clarke, W.W. - 1894-95 Clay, Frank — 1905

Clay, Herbert - 1901 Cleckley, Hervey — 1922-23

Clemens, Robert — 1952-53-54 (Alt. Capt.) Clements, Dantra — 2000-01 Clemons, Charlie F-1992-93 (Def. Capt.)

Clemons, Chris — 2000-02

Clemons, Nic - 2002

Cleveland, Brian Keith-1988-89-90 (Capt.) Cleveland Robert - 1957

Clincy, Anthony — 1984-85 Cloer, Billy - 1965

Coates, Antavious - 08 Coates, Jesse - 1892

Cobb, Johnny — 1971

Cocke, Jr., Erle — 1941 (Manager) Cochran, Antonio - 1997-98

Cochran, JoAnna (Trainer) - 1994 Colby, Glenn - 1907

Cole, Bill — 1978 Cole, Bobby Virgil — 1988-89

Cole, Jimps Wooster — 1987-89

Cole, Mike - 1963

Coleman, John S. — 1914-15-16-17-18* Colley, William Richard - 1988-89

Collier, Barry — 1972-73-74 Collier, Corrie —2000-01 Collier, Steve - 1975-76-77

Collings, Jr., David A. - 1919-20-21-22 Collins, Bobby — 1977-79-80 (Mgr)

Collins, Donnie Ray — 1989-90 Collins, George-1975-76-77 (Off. Capt.) Collins, James Brent — 1986-87

Collins, Odell - 1995-96

Collins, Pat — 1977-78-79 (Off. Capt.)

Comeau, Chris -2009

Comfort, Joseph - 1955-56-57Commings, Sanders -2009-10-11-12

Cone, James — 1960-61

Coney, Eric Eugene - 1990-91 Conger, Melvin - 1941

Conklin, Hughbert William - 1910-11-12-13

Conn, Dick — 1971-72-73 Conley, Chris - 2011-12-13-14

Connally, Joe - 1948

Connally, Joe Brown — 1895-1896

Connan, Mandy (Trainer) - 1994 Conyers, James Bennett - 1911-12-13-14-15

Cook Buster - 1928

Cook, Fred Hills, Jr. - 1989

Cook, Harold Dean — 1953-56 Cook, Johnny — 1943-46

Cook, Malcolm — 1949-50-51

Cook, Randy — 1977-78-79

Cooley, James - 1964-65-66Cooley, Michael - 1944-45-46-47

Cooper, Clenton — 1955-56-57 Cooper, William Anthony "Bill' -1958

(Trainer) Cooper, William A. "Bull" — 1931-32-33

Cooper, David - 1966 Cooper, Lawson - 1995

Cooper, Michael - 2003 Cooper, Rahmon Debray - 1996

Coram, Jav — 1978 (Trainer) Coram, John — 1977 (Trainer)

Cordell, Lew -1934Costa, Jr., Leonard — 1940-41-42

Cothran, Walter S. — 1895-96

Couch, Tommy — 1969-70-71 Coutu, Brandon — 2004-05-06-07

(Spec. Team Capt) Covington, Dean — 1936 (Fin. Mgr.)

Covington, Leon H. — 1910-12 Cowan, Zach — 1912 (Manager)

Cowart, Ben -2009-10 (Video Mgr)

Cox, Bryant — 1943 Cox, Charles — 1903-04-06 Cox, Harmon — 1898

Cox, Joe - 2006, 2009 Cox. John B. - 1909-10 Cox. Marvin - 1930

Cowins, Norman Louis — 1988-89 Craft, Lawrence — 1974-75-76

Crane, George S. — 1893 Crawford, Stanley — 1964-65-66

Crawford, Jr., James Ray -1962-63-64

Crawford, Ricardo — 2009 Creamons, Joseph K. — 1979-80-81

Creech, Glenn — 1964-65 Creech, Glenn Eldon — 1986

Crenshaw, McCarthy — 1930-31 Crisp, Dan — 1976

Croffie, Patrick - 2003 Croffie, Peter - 2005 (Video), 2007

Cronick, Andrew - 1996-97 Crook, Melvin - 1962-63

Crosby, Matt - 2006-07-08-09 (Mgr) Crouch, Joe — 1932

Crowe, Timothy F. -1979-80-81-82(Def. Capt.)

Crowell, Isaiah - 2011 Crumley, Jonathon Steven - 1985-86-87-88

Crump, Stephen A. — 1911-12-13 Cuff, Vance - 2007-08-09-10

Culpepper, Knox -1954-55-56 (Capt.) Culpepper, W. Knox — 1981-82-83-84 (Capt.)

Cumming, D.R. — 1909 Cummings, David — 1959 Cunard, Vernon - 1958

Curington, $\lim -1971-72-73$ Curran, Jack — 1924-25-26

Curran, Rennie - 2007-08-09 Curry, Kentrell - 2000-01-02-03 Curtis, Roy — 1981

Cushenberry, Anthony -1954-55-56





Daniel, Lee — 1967-68-69 (Def. Capt.) Daniels, Juan D. - 1993-94-95-96 Daniels, Phillip-1992-93-94-95 (Def. Capt.) Dantzler, Danny — 1971-72-73 Dantzler, Watts — 2013-14 Darby, Billy — 1968-69-70 (Def. Capt.) Darden, Joel — 1962-63-64 Daugherty, Jim S. -1895David, Drew Daniel - 1991-92-93-94 (Spec. Teams Captain) David, William — 1932-33 Davidson, John — 1929-30 Davis, Aaron-2014Davis, B - 1908-1909 Davis, Brent - 1996 Davis, Chris - 2007-08-09-10 Davis, Dan — 1960 Davis, Doug - 1998-99 Davis, Edward H. - 1930 Davis, Glenn — 1968-69 Davis, Hal — 1958 Davis, Hinton - 1959-60 Davis, J.B. - 1955-56-57 (Captain) Davis, John — 1936-37 Davis, Josh - 2008-09-10 Davis, Ken — 1963-64-65 Davis, Lamar — 1940-41-42 Davis, Louis Seaborn — 1915 Davis, Mitchell Lestron-1990-91-92-93 (Def. Capt.) Davis, Paul Jack - 1965-66 (Off. Capt.) Davis, Quentin A. - 1996-97-98-99 Davis, R. Cooper — 1909 Davis, Reggie — 2013-14 Davis, Ryan - 2001-02 Davis, Steve — 1974-75-76 Davis, Terrell Lamar - 1992-93-94 Davis, Thomas - 2002-03-04 (Spec. Teams Capt.) Davis, Van - 1940-41-42 Davis, Wallace Ryan -1999-2002Davis, West — 2013 (Manager) Davis, William M. — 1900 (Manager) Dawson, Josh - 2012-13-14 Dawson, Sheldon - 2012-13 Day, A.M. - 1919-20 (Capt.) 1921 Day, T. Roosevelt — 1923-24 Dean, Charlie — 1981-82-83 Dean, Sidney — 1901 Deas, Marc - 2011-12-13 Deavers, Clayton — 1944-46-47 DeBell, Zach -2014Decarlo, Jr., Arthur - 1950-51-52 Decharleroy, Abert — 1938 DeFoor, Russell Baxter - 1988-89-90-91 DeGenova, John - 2005 DeGenova, Matt - 2011 Delaperriere, Arthur L.—1911-12-13 Delaperriere, Herman P.—1905-06-07-08

(Capt.)

DeLaureal, Jonathan — 08

Deleski, Gerald — 1945-46 Dellinger, Robert — 1952

Demersseman, Paul — 1975

Dennard, Anthony — 1964-65-66

Dewberry, Darius - 2006-07-08-09

Dewitt, Ashley (Tr.) — 1989-90

Dezendorf, E.H. — 1915-1916 Dicharry, Ray — 1970

Dickens, Marion — 1929-30-31

Dickinson, Marvin D. -1900-01-02

Dicks, Robert (Happy) — 1966-67-68

Dilts, Douglas (Bucky) — 1974-75-76

Dickens, Pete — 1963-64-65

Dickson, Matt R. - 1995-96

Denney, Jimmy — 1964-65 Dennis, Sawyer - 2011-12-13-14 (Mgr)

Dennis, Steve — 1976-77-78 (Def. Capt.) Dent, Akeem - 2007-08-09-10 (Manager)

DeLoach, James - 2012

Demos, George — 1970

Denyer, Richard - 1977

Derrick, Claude - 1908

Dipietro, Francis - 1951 Dixon, Timothy Micahel — 1985 Dixson, Dale - 2006 Dobbs, Demarcus - 2007-08-09-10 Dobbs, George — 1950-511 Donaldson, John — 1945-46-47-48 Donaldson, Ray — 1977-78-79 (Off. Capt.) Donnelly, William P. — 1916-17-18 Dooley, Stan — 1981-82-83 Dooley, Vincent Daniel — 1985 (Mgr.) Dooley, Vincent J.—1988 (honorary) Dorsey, Cam D. - 1900-01-02 Dorsey, Ed H. — 1913 Dorsey, W. — 1904 Dotson, Richard Andrew — 1986-87 Doubek, Richard F. - 1983 (Trainer) Douglas, Brendan — 2013-14 Douglas, Curtis Michael — 1988-89-91 Douglas, Demetrius — 1986-87-88-89 Downes, Jr., Austin — 1929-30-31 (Capt.) Dowtin, Marcus — 2008-09-10 Drayton, Keith Dewayne - 1995 Drew, Ray - 2011-12-13-14 Driskell, Kenneth D. - 1984 Dubignon, Charles-1898Dudish, Andrew — 1940-41-42 Dudley, Frank C. — 1927-28 Duke, John — 1948-49-50 Dukes, Ben — 2000 Dukes, David W. — 1984-85-86-87 Dukes, Leroy — 1962-63-64 Dukes, Jr., Henry - 1955-56-57 Dumbleton, Ken - 1970 Dupree, Joseph, Jr. - 1990 Dupriest, Bob — 1967-68 Durand, Robert — 1949-50 Durham, Kris - 2006-07-08, 10 Dye, Nat — 1956-57-58 (Alt. Capt.) Dye, Patrick — 1958-59-60 (Alt. Capt.) Dye, Jr., Wayne — 1954-55-56

Eades, Mark S. — 1988 (Trainer) Ealey, Washaun — 2009-10 Earnest, Charles — 1951-52-53 Eaves, Charles — 1943-44-45 (Capt.) Eberhart, Robert — 1984 (Manager) Echols, W.R. — 1920 Edwards, Dan — 1944-45-46-47 (Capt.) Edwards, Robert L. - 1993-94, 96 (Capt.) -97 Edwards, Terrence J.—1999-00-01-02 Egins, Paul — 1986 (Trainer) Ehrhardt, Clyde — 1941-42 Eldredge, Knox — 1937-38-39 Elkins, Sylvester — 1979 Ellenson, Eugene — 1940-41-42 Ellerbe, Dannell - 2005-06-07-08 Elliott, Eric - 2010 Ellis, Alphonso — 1987-88-89-90 Ellspermann, Lenny — 1971-72 Elmore, Marquis - 2006 Elrod, Craig — 1966-68-69 Elsberry, Kent — 1989-90 (Trainer) Ely-Kelso, Gordon - 2003-04-05-06 (ST Co-Capt) Engel, Wayne — 1965-66-67 England, Jon - 1997-98 Epperson, Rusty — 1967-68 Erdman, Michael — 2014 Erickson, Adam - 2012-13-14 Eskew, Sammy — 1970-71 Estes, A.B. — 1910 Estes, Roy E. — 1925-26-27 Etheridge, Paul William-1989-90-91-92 Etter, Robert — 1964-65-66 Eubank, Nathan B. — 1925-26 Eubanks, Preston — 1971-72 (Mgr.) Evans, Bryan - 2006-07-08-09 Evans, Damon -1989-90-91-92 Evans, Demetric - 1998-99-2000 Evans, Robert P. - 1966 Evans, Torrey Foster —1989-90-91-92 Evans, Vance — 1963-64-65 Everett, Thomas Bailey - 1996

Exley, James W. - 1994 Ezelle, Percy P. - 1893

Faircloth, MacArthur - 1961-63-64 Fales, Charlie — 1976-77-78 Faloughi, Reuben - 2010-11-12 Farah, Freddy — 1960 Farish, James — 1951-52 Farmer, Steven - 1998 (Manager) Farnsworth, Rick — 1972-73 Farnsworth, Steve — 1967-68-69 Farriba, Mark — 1977 Farris, E. — 1906 Faulkner, Darrell — 1975 Feagin, Jr., Robert Douglas —1929 (Mgr.) Feher, Nick — 1947-48-49-50 Fellows, Michael Scott-1989-90, 1992-93 Fender, W.B. — 1893 Ferguson, Jason O. - 1995-96 (Capt.) Ferguson, J.P. — 1916-17-18 Ferguson, Robert Drew — 1973 (Mgr.) Fernandez, Vince - 1988 Ferrell, Fortune Chisolm - 1895 Fersen, Paul — 1970-71-72 Ferst, Frank W. — 1916 Fesperman, George T. -1923 (Mgr.) Figgins, Bruce — 2007 Field, Patrick — 1948-49-50 Fields, Justin — 2008-09 Figgins, Bruce - 2008, 2010-11 Filipkowski, Chris — 1951-52 Filipovits, Edward — 1949-50-51 Finch, Jesse F., Jr. — 1989 Fincher, Robert Lee - 1989 Finnegan, B.E. — 1899 Fisher, Mike — 1978-79-80 Fitts, Sheldon - 1920 Fitzgerald, Hugh — 1904 Fitzpatrick, Henry — 1920 (Manager) Fitzpatrick, Littleton Hill-1908-09 (Mgr.) Flack, Anthony, T. - 1982-83-84-85 Fleming, Antonio M. - 1994-95-96-97 Fleming, Claude A. — 1893 Fleming, Paul L. — 1893-94 (Mgr.) Fleming, Ryan — 1998-99-2000-01 Fleming, Thomas Farrar -1907Fletcher, John — 1973 Fletcher, John H.—1921-22-23-24 (Capt.) Florence, Michael — 1983-84 (Mgr.) Flournoy, Walker R. — 1913 Flournoy-Smith, Ty - 2012 Flowers, Thomas - 2004-05, 2007 Floyd, Jay — 1983 Floyd, Leonard - 2013-14 Foran, Pat 1988-89-90-91 (Trainer) Forbes, Jr., Walter T. -1925-26Ford, Craig Davis - 1996 Ford, Glenn Thomas - 1994, 96-97-98 Ford, George — 1949-50 Ford, Peter - 2006-07-08 (Manager) Fordham, James — 1937-38-39 Forehand, Bill — 1972 Forts, William B. — 1979-80-81-82 Foster, Clayton - 1984 Foster, George A. — 1999-2000-01-02 Fouch, Larry Earl, Jr.-1990-91-92-93 Fowler, Bo - 2007-08 Fowler, William - 1954-55 Fox, Glenn — 1953-54 (Manager) Fox, Lawrence, J. - 1916-17-18 Francis, Albert - 1957 Francis, Rowdy - 2006 Franklin, Allen - 1997 (Video) Franklin, Brandon - 2005 (Video) Franklin, Neal - 1978 Franklin, Omer W. — 1909-10 (Capt.) Frate, Paul — 1983 Fredenburg, Michael Lewis - 1992 Freedman, Louis — 1976-77-78 Freeman, David — 1966-67 (Mgr.)

Frix, James M. — 1981-82 Frix, Ty -2009-10-11-12 Fromm, Richard Friedrich - 1985-86 Fruehauf, Ben — 1953-54 Fulcher, Ray - 2006-07 (Manager) Furchgott, Charles M. - 1944-45

G

Gaines, Turner P. - 1966 Galbreath, Robert - 1958 Galt, Gabe - 2003 Gamble, Darryl - 2007-08-09-10 Gammon, Von Albade (Richard) - 1896-97 Gant, Ray - 2003-04-05-06 Gantt, Bryant Keith — 1989-90 Garasic, George-1943Gardiner, Jr., James - 1931Garmany, W.W. — 1914-15-17-18 Garrard, Robert — 1952-53-54-55 (Capt.) Garrard, William T. - 1914-15 Garrett, Danny — 1964 (Asst. Tr.) Garrett, Mike — 1977-78-79 Garrett, Thomas - 1960 (Trainer) Gartrell, T.J. - 2005, 2007 Gary, Cleveland - 1984 Gary, Damien — 2000-01-02-03 Gary, Olandis — 1997-98 (Capt.) Gaston, Jr., Marion — 1932-33 Gatchell, Roy - 1935-36 Gates, Kenarious - 2010-11-12-13 Gates, Steven Donald — 1992 Gatewood, James - 1947 Gaunder, Chris - 2006-07 Gearreld, William P. - 1894 Geathers, Kwame - 2010-11-12 Geathers, Robert - 2001-02-03 Geiger, Adam - 1985 George, Carl - 1947-48 Geri, Joseph — 1946-47-48 Germany Howard — 1976-77 (Mgr.) Gerson, Joe — 1938 (Manager) Ghedine, Scott J. - 1993 Ghertner, Andy — 1964 (Manager) Gibbs, Bobby — 1973-74 Gibson, Demetrius (Manager) - 1994 Gibson, Fred - 2001-02-03-04 Gibson, Quinton Lamar - 1944 (Mgr.) Gilbert, Antonio Clifford - 1999 Gilbert Brad - 1997 (Manager), 1999 Gilbert, Freddie G.-1980-81-82-83 (Capt.) Gilbert, Brad (Mgr) -2000Gilbert, Paul — 1967-69-70 Gilbert, Tony — 2000-01-02 Gilbert, William — 1958 Giles, Johnny Paul — 1985-86-87-88 Gilliard, Michael - 2010-11-12 Gillespie, Billy — 1973-74 (Trainer) Gillespie, B. Russell — 1984 Gillespie, Marvin — 1936-37-38 (Alt. Capt.) Gilliam Mike - 2001, 2003-04-05 (Spec. Teams Capt.) Gilliam, Rosey — 1977 Gillis, Neal L. — 1915 (Manager) Gilmore, Lloyd - 1930-31 Glass, John — 1964-65 Glenn, Cordy - 2008-09-10-11 Gloer, Chad — 2008-09-10 Glover, Gary — 1960 Goddard, Charles Odell - 1987 Godfrey, David Aaron - 1959-60-61 Godfrey, Randall E. - 1992-93-94-95 Godwin, William - 1941-42 Goff, Ray — 1974-75-76 (Capt.) Goldberg, William Scott —1986-87-88-89 (Def. Capt.) Golden, Don — 1971-72-73 Golf, S.B. — 1899 Golston, Kedric-2002-03-04-05 (Def. Capt.) Gooding, T.H. — 1899 Goodman, Winfred — 1939-40-41 Goodman, Adrian Paul - 1995-96-97-98 Goodman, Demiko - 2006-07-08 Goodwin, Robert — 1977-78-79 Goolsby, Barry — 1986 (Tr.)





Fricks, L.D. — 1892

Frier, Jr., W.R. - 1923

Frisbie, Theodore -1927-28-29

Ewings, Landy - 1981





Gordon, Alan Clyde — 1989 Gordon, Hugh - 1969-70 Gordon, Hugh H. — 1900 Gordon, James — 1945 Gordy, Leigh Ann — 1998 (trainer) Gouse, Ilyse, Lauren - 1996 Grace, David Dawayne — 1989-90 Graff, Joseph — 1953-54 Graham, Don — 1968-69 Graham, Hason Arron -1992-93-94(Off. Co-Capt.) Grant, Charles G. — 1999-2000-01 Grant, Joseph Arston — 1932-33-34 Grant, Orantes Laquay - 1996-97-98-99 Grant, William — 1950-51 Grate, Carl — 1940 Graves, Richard A. — 1906 Gray, Logan — 2008-09-10 Gray, Phillip N. — 1981 Gray, Daniel Warren — 1959 Gray, Warren D. — 1980-81-82-83 Grayson, Spencer M. - 1923 Green, A.J. — 2008-09-10 Green, Bobby — 1959-60-61 Green, DeJuan Jevar — 1999-2000 Green, Floyd — 1944 Green, J.J. — 2013 Green, Philip — 1962 Greene, Daniel T. — 1982 Greene David- 2001-02-03-04 (Capt.) Greene, Maurice — 1934-35-36 Greene, Mike — 1969-70-71 Greene, Robert E. - 1993 Greene, Thomas — 1939-40-41 Greenway, Brett - 1997 (Manager)-99 Greenway, Edward — 1949-50-51 Greer, Michael William - 1997-98-99 Greer, Robert — 1948-49-50 Greer, Steve — 1967-68-69 (Capt.) Griffin, John - 1967-69 Griffin, Tuck — 1903 Griffin, Jr., Gerald D. — 1952-53-54-55 Griffith, Donald C. — 1973 Griffith, Jim — 1975-76-77 Griffith, John — 1946 Griffith, Roy — 1908-10 Griffith, Jr., Byron — 1932-33-34 Griffith, Vernon — 1951-52 Griffith, William A. - 1973 Grubbs, Clayton — 1955 Guest, Judson — 1979-81-82 (Mgr.) Guest, Mack — 1976-77-78 (Off. Capt.) Guest, Jr., C.B. — 1939-40 Guisler, George — 1957-58-59 Gulick, John — 1947-48 (Manager) Guly, Andrew — 08 Gurley, Todd - 2012-13-14 Gunby, Cooper - 1974 Gunn, Earl — 1951-52 Gunnels, Riley — 1956-57-58 Gunnels, Sandy Crawford —1933-34 Gurley, John — 1973-74 Guthrie, Carlton — 1961-62-63

Hague, Bobby - 1943 Haley, Bill — 1944 Haley, Eugene S. - 1927-28 Hall, Burl F. - 1915 Hall, James — 1934-35-36 (Co.-Capt.) Hall, Kip — 1991-93 (Trainer) Hall, M. Pliny - 1895 (Manager) Hall, Merritt - 2012-13 Hall, Michael Keith - 1981 Hall, Orville Duane — 1915-17-18 Halliburton, Julian — 1939 (Manager) Halsey, A.O. — 1892 Halsey, Lindsley — 1893 (Capt.) 1894 Hamilton, Jakar - 2010 Hamilton Richard - 2001 (Manager) Hamilton, Tom - 1964 Hamilton, W. -1899

Guthrie, David Michael - 1986-87-

Guthrie, Gary — 1980-81 (Manager)

Guthrie, Vincent Leon — 1985-86-87-88

88 (Spec. Team Capt.)

Guthrie, Ed — 1979-80

Hammond, Chris — 1971-72-73 Hampton, Donnie — 1967-68-69 Hampton, Rodney Craig — 1987-88-89 (Off. Capt.) Hamrick, Jim — 1930-31 Handmacher, Paul — 1966-67 Hansen, Brett Elliot — 1999 Hansen, George — 1957-58 Happe, III, Joseph H. — 1980-81 Harber, William — 1965-66 Hardin, Nat — 1936 Harden, Ben - 2010 Hardwick, Omari L. - 1995 Hardy, Wilson M. - 1901 Hargett, David Jerome — 1987-88-89-91 Hargrove, Lauren — 1950-51-52 Harmon, A.J. - 2010 Harmon, W. - 1902 Harmon, III, Harry-1934-35-36 (Co.Capt.) Harmon, Jr., Harry E. - 1906-07 Harmon, Stephen Michael-1986-87-88-89 Harper, James Keller — 1919-20 Harper, Jeff — 1978-79-80 Harper, Jimmy — 1971-72-73 Harper, Jimmy L. — 1980-81-82-83 Harper, Jr., James — 1952-53-54-55 Harrell, James S. — 1981-82-83-84 Harrell, Ronnie Maurice-1991-92-93-94 Harris, Benjamin C. - 1995 Harris, Charles — 1954-55 Harris, Derrick Dewayne — 1988 Harris, Henderson — 1943 Harris, Henry — 1983-84-85-86 Harris, Jeffrey Terris - 1996-97-98-99 Harris, Keith — 1972-73-74 (Capt.) Harris, Kenneth - 2005-06-07-08 Harris, Kevin G. — 1982-83-84 Harris, Robert (Chuck) — 1975-76 Harris, Roannie W. — 1981-82 Harrison, Arnold - 2001-02-03-04 Harrison, Clyde — 1951 Harrison, Glynn — 1973-74-75 (Capt.) Harrison, Norman — 1942 Harrow, Quintavious - 2011 Hartley, Hugh Vinson — 1920 Hartley, Richard — 1921 Harton, Brandon - 2011-13 Hartman, Kevin — 1973 Hartman, Jr., William — 1935-36-37 (Capt.) Hartridge, Julian — 1905 Harvey-Clemons, Josh - 2012-13 Harvey, Willie Frank — 1990-91-92-93 Hastings, Andre Orlando — 1990-91-92 Hatcher, Herbert Clifford-1907-08-09-10 Hatcher, Samuel B. — 1906 Hatcher, William J. — 1925-26 Hauss, Leonard — 1961-62-63 Hawk, Jacob-2009 (Video Mgr) Hay, Hafford - 1910 Hayes, Donald — 1965-66-67 Hayes, James T. — 1929 (Fin. Mgr.) Hayes, Verron Ulric — 1999 Hayes, Zach C. — 1923 (Manager) Havgood, Thomas — 1935-36-37 Haynes, Benjamin — 1998 (Manager) Haynes, Verron — 2000-01 (Capt.) Hazelhurst, William - 1932 Head, James C. — 1924 (Manager) Heard, Chuck — 1969-70-71 Hearin, Gerald — 1960 Hearn, Jr., William — 1956-57 Hearst, Gerard Garrison — 1990-91-92 Hebbard, Billy — 1971 (Manager) Hebron, Akeem - 2010 Heidt, Jule — 1898 Helms, Ken — 1974-75-76 Henderson, Jamie — 1999-2000 Henderson, John G-1912-13-14-15 (Capt.) Henderson, Johnny — 1976-77 Henderson, Keith Pernell — 1985-86-88 Henderson, Mikey - 2005-2006-07 Henderson, Rudolph Melvin — 1988 Henderson, Terry — 1968 Henderson, William — 1946-47-48-49 Hendrix, Hugh — 1974-75-76

Hene, Doug — 1998

Henson Jeff - 2006-07-08 Herlong, Grig - 1967 Herman, Ronald W. - 1984 Herndon, Steven Marshall - 1996-97-98-99 Herod. Austin - 2013 Herrera, Amarlo - 2011-12-13-14 (Def. Capt.) Herron, William - 1958-59 Hertwig, Craig — 1972-73-74 (Off. Capt.) Hester, Dennis — 1971-72-73 Hester, Joseph M. - 1986-87-88-89 Hewatt, Carlyle — 1981-82-83-84 Hewitt, Chris — 2000-01-02 Hewlett, Samuel D. -1899-1900 $\begin{array}{l} \mbox{Heyward, George} - 1902 \mbox{ (Manager)} \\ \mbox{Hickey, James William} - 1986\text{-}87 \end{array}$ Hicks, Quayvon - 2012-13-14 Hiers, Jr., William Lee -1944-45Highsmith, E. Way — 1919-20 Hill, B. Harvey — 1928 Hill, Cliff — 1945 (Manager) Hill, J.M. - 1904 (Manager) Hill, Jack — 1950-51-52 Hillyer, George — 1892 (Manager) Hines, James Harris - 1996-97-98-99 Hipp, Jeff — 1978-79-80 (Def. Capt.) Hipps, Claude—1944-49-50-51 (Capt) Hirsch, D. — 1893 Hirsch, Harold, Sr. - 1900-01 Hirsch, Harold, Jr. - 1934 Hise, Earl — 1938 Hitchcock, William Edgar — 1912-13-14 Hlebovy, Gus — 1949-50 Hoage, Terrell L. — 1980-81-82-83 Hobbs, Homer — 1946-47-48 Hockaday, James E. — 1982-83-84-85 Hodge, Mark — 1976-77-78 (Off. Capt.) Hodges, Billy — 1944-46-47 Hodgson, Hutch — 1933 Hodgson, Morton Strahan — 1906 Hodgson, Pat — 1963-64-65 Hodgson, Winston — 1938 Hogan, Andy — 2000-01 Hogan, Hank — 1973 $\bar{\text{Hoke}}$, Eugene — 1903-04 Holden, Trahern - 2004, 2006 Holland, Randy — 1977 Holland, Ward — 1937 Hollander, Devin -2009Holleman, Chad - 1998-99 Hollingshed, Adrian L. — 1997-98,2000-01 Hollingsworth, Joe - 1943 Hollis, Howell T. — 1924-25-26 Hollis, Albert II - 2005 Holloway, Derrick - 2002 Holmes, Andre — 1983 Holmes, Mark — 1966-67 Holmes, John Paul, Jr. — 1960-61-62 Holt, Tom — 1972-73 Holton, Jimmy Bryant - 1983-84 Honeycutt, Robert — 1970-71-72 (Capt.) Hood, Winford D. — 1981-82-83 Hooks, Robert G. — 1926-28 Hooten, Jake - 2004 Hope, Robert — 1976-77-78 Hopp, Clifford — 1948 Horne, Everett — 1940-41 Horne, Jr., John B. — 1934 Horton, Chuck -- 1975 Horton, Jr., Dwight — 1957 Houston, Justin — 2008-09-10 Houston, Kolton - 2013-14Howard, Marcus - 2004-05-06-07 Howell, Cindy - 1997 (Trainer) Howell, William Walker — 1928 (Fin. Mgr) Hubbard, Douglas Wayne - 1990 Hubert, Harold D. - 1995 (Trainer) Hudgins, Mark — 1985 (Trainer) Hudson, Harry — 1966 Hudson, Nat — 1978-79-80 (Off. Capt.) Huff, Douglas - 1996 Huff, E. Olin — 1925-26-28 Huff, James Blanchard - 1898 Huggins, Ronnie — 1967-68-69 Hughes, Dennis — 1967-68-69 Hughes, Martin Dale — 1999 Hughes, Preston, IV - 1994

Hughes, Steve — 1939-40-41 $Hughes, Turner\ Lynn-1964-65-66$ (Def. Capt) Hughes, Woody — 1999 Hull, Augustus Longstreet — 1900 Hummings, Sean — 1988, 89-90 Hunnicutt, Lynn — 1970-71-72- (Off Capt.) Hunnicutt, Oliver — 1937-38-39 Hunnicutt, William O. "Pat" — 1962-64 Hunter, Brice H. — 1992-93-94-95 Hunter, Homer-1910Hunter, Marcus A. - 1995-96-97 Hurst, Marvin — 1963-64-65 Hurt, Jason Bryant — 1992-93 Hutchinson, A.G. — 1917-1918 Huzzie, Tracy Lamar — 1990 Hyde, Glenn — 1950-52

Ingalsbe, Thomas Richard — 1989 Ingle, Wayne — 1965-66-67 Ingram, Johnny — 1967 Ingram, Kenley William - 1996-97 Inman, Daniel - 2003-04-05-06 Inman, Frank — 1978 (Honorary) Irvin, Corvey - 2007-08 (Def. Capt) Ivester, Kelly J. - 1995 (Manager) Ivey, William — 1960-61-62

Jackson, Alex Stillman -1999-00-01-02 Jackson, Alfonza — 1989-90-91-92 Jackson, Bertrand F. (Tron) -1982-83-84-85 Jackson, Gregory - 1989-90-91-92(Def. team Capt.) Jackson, James O. — 1984-85-86-87 Jackson, Jarvis - 2003-04-05-06 Jackson, Jerone — 1971-72-73 Jackson, Kevin R. - 1980-81-82 Jackson, Lee - 2003-04-05 Jackson, Marcus - 2003, 05 Jackson, Randy M. - 1984-88 Jackson, William - 1960 Jackson, Willie Kevin — 1985-86 Jackura, Joseph - 1944-47-48-49 Jacobs, David Lavar — 1999-00-01-02 Jacobs, Wes - 2008 Jacobson, Roy H.— 1927-28 (Co-Capt.) James, Randy — 1979 James, Skip — 1980-81 (Trainer) Jamison, Joe — 1940 Janko, Morris — 1943 Jean-Gilles, Max - 2002-03-04-05 Off Capt.) Jeffrey, Al - 1945 Jenkins, David Lanorris - 1999 Jenkins, Donald — 1946 Jenkins, John - 2011-12 Jenkins, Jordan — 2012-13-14 Jenkins, Ronald — 1965-66-67 Jennings, John — 1968-70-71 Jennings, Jonas - 1997-98-99-2000 Jennings, Tim - 2002-03-04-05 Jennings, Willie E., Jr. - 1990-91 Jenson, Andrew −2009 Jerman, Jerry Robert - 1993-94 Jernigan, George T. — 1943-44-45-46 Johnson, Andrew —2009 Johnson, Andy — 1971-72-73 Johnson, Arthur — 1988-89-90-91 (Mgr.) Johnson, Billy - 2011 Johnson, Brad — 1966-67-68 (Off. Capt.) Johnson, Chandler V. - 1994-95-96-97 Johnson, Charles - 2004-05-06 Johnson, Corey A - 1993-94-95-96 (Capt.) Johnson, E.F. — 1926 Johnson, Frank W. - 1933-34-35 Johnson, Glenn — 1934-35-36 Johnson, Howard - 1937-38-39 Johnson, Howard "Moose" - 1946-47 (Alt. Capt.)

Johnson, Jason - -2006-07

Johnson, Jervaris Tobbar - 1997-98-





99-2000 Johnson, Keith - 1982-83-84-86 Johnson, Kelin-2004-05-06-07 (Def. Capt) Johnson, Mark Brescia - 1997 Johnson, Michael — 1978 Johnson, Michael - 2001-02-03 Johnson, Randy – 1973-74-75 (Off.Capt.) Johnson, Rico – 2014 Johnson, Rodney — 1974-75-76 Johnson, Roy — 1926 Johnson, Ryan - 2008-09-10-11 (Mgr) Johnson, Sandy — 1966-67 Johnson, Toby — 2013-14 Johnson, Travis Barry - 1996 Johnson, Wayne-1985-86-87-88 (Off. Capt.) Johnson, William Franklin - 1965 Johnson, Jr., H.F. — 1927-28 Jones, A.C. - 1897 Jones, Alvin — 1962 Jones, Abry -2009-10-11-12 Jones, Ben — 2008-09-10-11 Jones, Bryan T. - 1993-94-95-96 Jones, Burt — 2000-01-02 Jones, Danny — 1971-72-73 Jones, Daryll K. - 1981-82-83 Jones, E. William, Jr. - 1984-85-86-87 Jones, Jake — 1999 Jones, Jared - 1997 (Manager)-99-2000 Jones, Jarvis - 2011-12 Jones, John — 1934-35-36 Jones, Lanice (Chuck) - 1980-81-82 Jones, Michael — 1990-91-92 Jones, Michael D. — 1980-81-82-83 Jones, Nick - 2003-04-05-06 (Co-Capt., Off. Capt) Jones, Patrick-1992 (Manager) Jones, Preston Wayne—1989-90-91-92 Jones, Raymond — 1971 Jones, Reshad - 2007-08-09 Jones, Robert — 1967 (Mgr.), 1968 (Tr.) Jones, Robert P. — 1898 Jones, Sean - 2001-02-03 Jones, Spike - 1967-68-69 Jones, Travis Orlando — 1990-91-92,94 (Def. Capt.) Jones, Jr., Hurley — 1951-52 Jordan, Brian - 2002-03-04-05 Jordan, Blanford Eugene — 1987

Κ

Joselove, Ike — 1922-23-24

Judson, Ronald — 1958 (Manager)

Junior, Charles S. - 1980-81-82

Kain, Thomas G. - 1924-25-26 Kaiser, James Jeffrey - 1992, 1994 Kardian, Andrew Layne - 1997 Karempelis, Kyle - 2012-13-14 Kasay, John — 1965-66 Kasay, John David — 1987-88-89-90 (Spec. Teams Captain) Kavouklis, Mike — 1975-76 Kay, Clarence H. — 1980-81-82-83 Keith, Kendall — 1969-70-71 (Off. Capt.) Kelley, Gorden Bond — 1957-58-59 Kelley, Weddington — 1929-30-31 Kelly, Bob — 1978-79-80 Kelly, Howard - 1953-54 Kelly, Phil -1978-79 (Trainer) 1980 Kelly, Richard — 1960-62 Kelly, Steven E. — 1978-79-80-81 (Def. Capt.) Keltner, Jr., Greene — 1939-41 Kemp, Bruce — 1967-68-69 (Off. Capt.) Kendrick, Randall — 2000-01 Kennedy, Bob — 1977 Kent, William B. — 1894-95-96-97 (Capt.) Kersey, Jr., Ben - 1938 Kesler, George T. — 1979-81 Ketron, Grover C. — 1906 Ketron, Harold — 1901-02-03(Capt.), 06 Keuper, Kenneth — 1940-41-42 Key, Homer — 1931-32-33 Kight, Tony — 1976

Kilgo, Jonathan Paul - 1999-00-01-02

Killorin, Joseph Ignatius — 1894-95-1903-04 (Capt.) Kilpatrick, Martin E. - 1923-24-25 Kimbrough, Tim — 2013-14 Kimsey, Bucky — 1969 Kimsey, Cliff-1939-40-41 (Alt. Capt.) King, Caleb — 2008-09-10 King, Hardy — 1966-67 King, Horace — 1972-73-74 King, Lafayette - 1942 King, Norman — 1958 King, Tavarres -2009-10-11-12 Kingsley, Stuart - 2006-07-08 (Mgr) Kinnebrew, Chuck - 1972-73-74 Kirouac, Brett Eric — 1999-00-01-02 Kirtsey, Torin Niangelo - 1996 Kitchens, Steve — 1969-70-71 Kluk, Paul - 1940 Knight, Ian -2001-02 Knisely, Alex — 2014 (Video Mgr.) Knisely, Matthew Josesph - 1999 Knot, Wil — 2007 (Mgr.) Knowles, Jr., William — 1961-62-63 Knox, John — 2008 Koehler, William - 2004 Kohn, Larry — 1965-66-67 Kopp, Wynn — 1998 -99 Kotes, Harry — 1954 Krauth, Charles - 2006 Krug, Bill — 1975-76-77 Kublanow, Brandon — 2013-14 Kuniansky, Harry — 1941-42

Lady, Porter - 2004 Lake, Ricky — 1970-71-72 Lamar, Henry J. — 1899-1901 Lambe, Earnest — 1951 (Manager) Lammert, Steve — 1983-84 (Trainer) Lancaster, Robert Larry - 1958-59 Landry, Jr., John — 1960-61 Lane, Ben Lee — 1989 Lane, Fred — 1983-84-85-86 Lanford, Leroy C. - 1928 Langley, Brendon — 2013 Langley, Jr., Derwent - 1950-52-53 (Alt. Capt.) Langley, Dwight Daxon - 1994-95-96-97 Lankewicz, Frank - 1962-63-64 Larkin, Clint - 1998, 2000-01 Lastinger, Brad — 1986-87-88 (Mgr.) Lastinger, John A. — 1981-82-83 Latimer, John P. — 1943 Laurent, Andy - 1964 Lautzenhiser, Glenn — 1926-27-28 (Co. Capt.) LaValley, John - 2005 Law, Robert — 1934-35-36 Lawhorne, Tommy — 1965-66-67 (Def. Capt) Lawrence, Frederick — 1958-59-60 Lawrence, Kelley Kent - 1997 (Trainer) Lawrence, N. Kent — 1966-67-68 Layfield, Jimmy — 1967-68 Leath, Dennis — 1970 Leathers, Milton — 1929-30-31 Leavitt, Allan — 1973-74-75-76 $Ledbetter, Danny\ Wayne-1992-93$ Ledford, Jacob - 2012 (Mgr.) Ledford, Silas — 2013-14 (Mgr.) Ledsinger, Jr., Lewis — 1945 (Mgr.) Lee, Dallas - 2010-11-12-13 Lee, James — 1941-42 Lee, Richard Morgan — 1945 Lee, Ryals — 1942-45 Leebern, Donald — 1936 Leebern, Jr., Donald M. — 1957-58-59 Leffler, Lee R. — 1925-26 Legg, Will — 1973-74-76 Lenderman, Lee — 1970 Leroy, Emarlos - 1997-98 Leusenring, Dan — 1980 Leverett, Jason - 1988 (Manager) Levie, Marshall C. - 1923-24-25 Lewis, Jeff — 1975-76-77 (Def. Capt.) Lewis, Jeremy -1998 Lewis, Jim - 1941

Lewis, Jody — 1976-77 (Manager) Lewis, Keith — 1927 (Fin. Manager) Lewis, Mark — 1987-88 Lewis, Morris C. — 1987-88-89-90 (Def. Capt.) Lewis, Nathaniel - 1986-87 Lewis, Thomas H. - 1983 Lewis, Jr., Thomas - 1957-59Lindsey, Jack R. — 1980-81-82 Lindsey, Kiefer — 1898-99 Lindley, Jamie - 2012 Lister, Jennifer Lynn - 1996 Little, John Steven — 1983-84-85-86 (Capt.) Little, Lisa - 1979 (Trainer) Littleton, Eugene — 1956-57-58 Lloyd, David - 1957-58 Lloyd, Mayfield — 1942 Locke, James — 1952 Lofton, Jr., Wilbur — 1955-56-57 Logan, Harry B. — 1913 Lokey, Tom — 1968 (Trainer), 1967 Lomax, Jeremy- 2006-07-08 Long, Austin - 2012 Long, Cary — 1977 Long, Hunter - 2014 Longo, Jermey - 2011 Lonon, Anthony Lovell - 1996-97 Loonam, Jack — 2014 Lopatka, Mike — 1969-70 Lorendo, Eugene — 1947-48-49 Lott, Derrick - 2011 Lott, Jeffrey S. - 1981 Lott, Stanley (Trainer) — 1988 Love, Armin Robert - 1995 Love, Henry — 1948-49 Love, Jordan - 2010-11 Lovejoy, R. Hatton — 1896 Lovelace, Wycliffe C. — 1984-85-86-88 (Def. Capt.) Lowe, Ben —2000-01 Lowell, Josh —2009-10 (Video Mgr) Lowenthal, Pat — 1965 (Manager) Lowery, Bradley E.—1982-83-84 (Tr) Lowndes, J. Dozier — 1905-06 (Capt.) Loy, Andy J. - 1981-83-84-85 Lucas, Cicero — 1956-57-58 Lucas, James E. - 1907-08-09 Lucas, W.M. — 1909-10-11-12 Luck, Jr., John — 1954-55-56 Luckey, J. Curtis — 1924-25-26 Luckie, Dustin Anderson - 1996-97-98-99 Luckie, Michael Elijah - 1996-97-98 Luckie, Miles Jon — 1997-98-99 Ludwig, Paul - 1932-33 Luke, John Robert — 1973 Lumpkin, Kregg - 2003, 2005-06-07 Lumpkin, Quinton — 1936-37-38 (Capt.) Lumpkin, Jr., Frank G - 1929-30 Lyles, Justin - 2007 Lynch, Arthur -2009-10-11-12-13 (Off. Co-Capt.) Lyndon, Ed - 1898 Lyons, Jeff - 2003 Lyons, Tommy — 1968-69-70 (Capt.)

MacDonald, Alexander — 1956 MacDonald, James Jeffrey - 1973 (Tr.) MacKenna, William — 1943-46 (Mgr.) Maddox, Arthur K. — 1908-09-10-11 Maddox, Ralph — 1930-31 Maddox, Raymond — 1961-62-63 Maddox, W.A. — 1935 (Gate Mgr.) Madison, Charles — 1952-53-54 Madray, Ashley — 1977-78-79 Madray, Jr., Clint — 1950-51 Maffett, Herbert S. — 1928-29-30 Maffett, Otis — 1935-36-37 Maginnis, Davis (Manager) - 1994 Magoni, Charles — 1950-51 Maguire, Walter — 1942 Maib, Donald Eugene, Jr. — 1990-91-92 Makowski, Henry — 1951-52 Malcome, Ken - 2011-12 Mallard, Josh— 1998-99-2000-01

Malinowski, Francis — 1951-52-53 Malkiewicz, Mark - 1980 Malone, Kirby S. - 1911-12-13 Malone, Tom — 1939-40 Mangram, Tony - 1984-85 Manisera, Conrad — 1951-55 Mann, Larry LaFronce - 1996-97-98-99 Manning, Carl Edward — 1956-57-58 Manning, Elbert — 1983 Mantle, Justin - 2010-11-12-13 (Mgr) Mapp, Armand — 1924 Maricich, Jr., Eli — 1946-47-48-49 Marlow, Dan — 1980 Marshall, Arthur James - 1988-89-91 Marshall, Cledious - 1996 Marshall, Earl - 1941 Marshall, Kareem - 2001-02 Marshall, Keith - 2012-13 Marshall, Nick - 2011 Marshall, T. Whitfield—1992-93-94-95 (Capt.) Marshburn, Walter O. -1906 (Mgr.) Martin, Frank — 1904 Martin, Joe B. — 1928 Martin, Tim - 1978 Mason, Hutson - 2010-11-13-14 (Off. Capt.) Massare, John - 1192-95 (Trainer) Massaquoi, Mohamed-2005-06-07-08 (Capt.) Mashburn, Mike — 1988-90-91 (Mgr.) Massey, Charles William — 1938-39 Massey, Jim — 1968-69-70 (Trainer) Mathis, Buddy — 1952 Matthews, Dooley — 1937-38-39 Matthews, Jack — 1940 Matthews, Tray — 2013 Mauger, Quincy -2013-14Maughon, Chris, — 1979-81-82 (Tr.) Maxey, Taylor — 2014 Maxwell, Kevin J. — 1988-89-90-91 Maxwell, Jr., Richard — 1932 Mayes, Chris — 2013 McAlister, Jay R. — 1982-83 McArthur, James — 1971-72 McAlister, Jay R. — 1982-83 McArthur, James — 1971-72 McBride, Ricky — 1975-76-77-78 (Def. Capt.) McBride, Walt — 1979 (Trainer) McCall, Kenneth — 1944-47-48-49 McCalla, James H. — 1900 McCarley, Jr., Hugh - 1948-49 McCarthy, Christopher A. -1979-80-81-82 McCaskill, Alex — 1938-39 McCay, E.T. - 1905 McClain, C.M. — 1910 McClelland, James Franklin - 1956 McClelland, Jim — 1956 McClelland, W.F. — 1910 McClendon, Bryan - 2002-03-04-05 McClendon, J. Tyrone — 1986-87 McClendon, Willie — 1976-77-78 (Capt.) McClung, Jerry — 1950-51 McClure, Ardie — 1942 McClure, Andrew - 2007 (Manager) McCluskey, David — 1983-84-85-86 McConnell, Bright — 1915-16 McCormick, Matthew Locke - 1988-89 McCoy, Mike - 1971 McCoy, Rodney Alfonzo - 1989-90-91-92 McCrainie, Christopher J.-1993-94-95-96 McCranie, Ken — 1979 McCrary, Herdis W. — 1926-27-28 McCrary, Josea Mark — 1986-88 McCullough, David — 1932-33-34 McCullough, Jim — 1967-68-69 McCullough, William — 1962-63 McCutcheon, C. D. - 1893 McCutchen, Fran Kelly-1899-00 (Capt.) McDonald, Alexander - 1954-55-56 McDonald, David - 1976-77 McDonald, John N. — 1905 McDonald, Lillard — 1954 McEachern, Brandon - 1997 (Manager) McEachern, John — 1960-62

McEwen, Brent - 1997 (Video)

McGill, Curtis — 1967-68-69

McGinnis, Mark - 1987

McFalls, Douglas - 1963-64-65 (Capt.)

McFather, Jim - 2008-09-10-11 (Mgr)

McFerrin, Rob—1992-93 (Manager)

McGill, Curt — 2000-01 (Off. Capt.)





Lewis, Jimmy — 1986 (Trainer)

McGinty, Wadsworth — 1937 (Mgr.) McGowan, Rhett - 2011-12-13 McHugh, Jack - 1949 McInnis, Carter — 1997 (Mgr.) McIntire, Frank P. — 1902 McIntosh, John Houston — 1898-99 McIntyre, Guy — 1979-81-82-83 (Off. Capt.) McKenny, III, Charles J. — 1961 McKenny, William — 1959-60-61 McKenzie, Isaiah — 2014 McKever, S. Deshay —1992-93-94-95 McKinney, Lee — 1939 McKinnon, D.T. — 1913 McKinzey, Zeb - 2004-05-06 McKnight, David R. — 1966-68-69 McKnight, David W. — 1972-73-74 McKnight, John — 1933-34-35 (Co.-Capt.) McKnight, Larry — 1970-71 McLaws, W.H. — 1916 McLee, Kevin — 1975-76 (Off. Capt.) 1977 McManus, Fred — 1949-50 McMichael, Edward Howard—1916-17-18 McMichael, Randy M. -1999-2000-01 McMickens, Donnie - 1978-79-80 McPhee, Richard — 1941-42-46 McPipkin, Jim — 1971-72-73 McPipkin, Joe — 1972 McPipkin, Paul — 1969-71 McShea, Pat - 1978-79-80 McSwain, Keith — 1983 McTigue, Robert E. — 1926-27 McWhorter, Fonville - 1907 McWhorter, J. Vason — 1903

McWhorter, Mac - 1971-72-73 (Off. Capt.) McWhorter, R.B. - 1899 (Manager) McWhorter, Robert Ligon - 1910-13 McWhorter, Thurmond -1919-20McWhorter, William H. - 1965-66 McWhorter, Jr., J. Vason — 1930-31-32

(Capt.) Meadows, Jonathan A.-1993-94-95-96 (Capt.)

Meatheringham, Michael — 1955-56-57 Meeks, Calvin - 1943

Melnikoff, Miller — 2014 (Mgr.) Merola, Michael — 1949-50 (Capt.)

Messer, Matt — 1993 Messer, Paul J. — 1984-85

U

Methvin, Eugene — 1954 Michael, Jr., Max — 1934 (Fin. Mgr.)

Michel, Sony — 2014 Middlebrooks, G. Percy — 1895-96 Middleton, Keith — 1978-79-80

Milam, Ed - 1973

Miles, Robert — 1978-79-80 Millen, William Alexander - 1991-

92 (Permanent team capt) Miller, Bartley - 2002-03, 05 Miller, Brandon - 2004, 06-07

Miller, Brandon Raymon - 1996-97-98-99 Miller Fred — 1930-31-32.

Miller, James — 1941-42-45 (Alt. Capt.)

Miller, Jesse - 1999

Miller, Mark — 1978-79-80 Miller, Prince - 2006-07-08-09

Miller, Rob – 1992 (Trainer) Miller, Shaun -2001 (Manager)

Miller, Shawn - 1997 (Manager)

Miller, Thomas — 1957 Miller, Wallace — 1903 (Manager)

Miller, Warner Barker (Chip) -1974-75

Miller, Jr., Wallace — 1937 Millican, Brett W. — 1997-98-99-2000 Mills, C.G. - 1907

Mills, Doug — 1973-74 (Manager)

Milner, Martrez - 2003-04-05-06 Milner, Thomas — 1935-37

Milo, Jim — 1977-78 Milton, Tony - 2002, 05

Mimbs, Brian - 2007-08 Mims, William - 1937-38-39

Minish, Bryan Shelnut - 1996 Minot, Al — 1933-34-35

Minter, DeMario - 2002-03-04-05 Mitchell, Danny — 1966-67 (Mgr.) Mitchell, Emmett - 1995 Mitchell, Frank R. - 1897 (Mgr.)

Mitchell, George — 1954 Mitchell, G. William — 1982-83-84-85 Mitchell, LaBrone — 1998-99-2000-01

Mitchell, Malcom - 2012-2014 Mitchell, Mark — 1974-75-76

Mitchell, Marshall - 2011 Mitchell, Orry - 2008 (Video Mgr) Mitchell, Shannon Lamont — 1990-

91-92-93 (Offensive Captain) Mixon, Billy — 1948-49-50

Monahan, Johnny — 1901-02 Monk, Marion S. — 1900-01

Montgomery, Adam - 1994 (Trainer) Montgomery, Jack — 1969-70

Montgomery, Keith — 1982-83 Montgomery, Lee — 1963

Montgomery, Willie, Jr. - 1991-92-93-94 Monti, Jr., Angelo — 1955-56

Moody, John Walker-1995 (Manager) Moody, Steve - 1974 (Mgr) - 1976

(Head Manager)

Moore, Jr., Andrew Cecil — 1923-24-25 Moore, Brian Kelly — 1990, 1992

Moore, Corey - 2011-12-13-14 Moore, Edwin M. - 1982-83

Moore, G.A. — 1903-04 Moore, Geoff - 2010 (Mgr)

Moore, Jonathan Threatt — 1895-97 Moore, Kirby — 1965-66-67 (Capt.)

Moore, Micheal - 2006-07-08-09 Moore, Ricky —1974-75 (Head Mgr)

Moore, Steven George — 1990-91 Moore, Virlyn B. — 1903-04

Moore, W.W. — 1916-17-18 Moorehead, Leroy — 1932-33-35

Moran, Tommy — 1931 Moreno, H.C. — 1893-94 (Manager) Moreno, Knowshon - 2007-08

Morgan, Marshall - 2012-13-14 Morgan, Matt - 1997 (Manager)

Morgan, Stephen L — 1988 (Mgr) Morgan, Tyler - 2006 (Manager)

Morocco, Anthony — 1949-50-51 Morris, Bobby G. — 1950-51

Morris, Fred — 1894-95 Morris, J. Robert — 1925-26-27

Morris Warren Ioel - 1988 (Trainer) Morrison Tim — 1977-78-79-80

Morton, George D. — 1924-25-26 (Capt.) Moseley, Jr., Reid — 1943-44-45-46

Moses, Quentin - 2003-04-05-06 (Def. Capt) Mosher, Stu - 1965-66-67

Moss, Gary — 1983-85-86 Mosteller, James — 1954-55-56

Mott, Kennon — 1919 Mott, Norman — 1930-31-32

Mrvos, Samuel — 1951-52-53

Mulherin William — 1953-55

Mull, Curtiss Michael — 1987-88-89 Mullis, Mitch - 1979

Mulvehill, Richard — 1922 Munn, Edmund K. - 1919

Munzenmaier, Fred — 2008-09-10

Murphey, Eugene F. — 1893 Murray, Aaron - 2010-11-12-13

(Off. Co-Capt.) Murray, Jesse — 1976-77 Murray, W. Mercer — 1921

Muschamp, William Larry-1991-92-93-94 (Def. Co.-Capt.)

Nall, Hugh — 1977-78-79-80 Nalley, Rufus B. — 1892-93-94-95-96 Napier, James — 1907-09 Nash, Thomas C. — 1909 Nash, Tom - 1969-70-71

Nash, Tom A. — 1925-26-27 Neathery, Milton — 1976 Nelson, Curtis — 1939 Nelson, Tom - 1923-24-25 Nesbitt, Jason — 2000 Nestorak, Stan - 1947 Neuhaus, Steve — 1965-66 Neville, Walter E. - 1915-16-17-18 Newkirk, Duncan — 1964 Newmans, Cortney - 2010 Newsome, Erle T. — 1907-08 Newton, Lee — 1940 (Manager) Nichels, Casey -2009 Nix, Phillip - 2004 Nix, Sidney J. — 1901-02 Nix, Tommy — 1980 Noblet, Jared - 2002 Nolan, Mario N. - 1993 Norley, Walt — 1983 Norman, Connor - 2012-13 (Spec. Teams Norris, Carnie — 1979-80-81-82 Norris, Ulysses — 1976-77-78 Norman, Connor - 2011 Northcutt, John R. - 1909 Norton, Christian -2009 Nowell, Jr., Robin — 1940 (Capt.) Nowicki, George — 1962-63-64 Nunley, Glen — 1956-58 Nunn, George A. — 1905

Nunnally, Jerry — 1941-42

Nutt, Jr., Fred — 1953-54

O'Malley, Joseph — 1952-53-54 (Capt) O'Neal, Gregory — 1992-93 Oakes, Mike - 1970 Oberdorfer, Donald — 1919-20 Olgetree, Alec - 2010-11-12 Olgetree, Alexander - 2010-11-12 Ogletree, Carl - 1946 O'Keefe, Joseph - 2006 O'Keefe, Michael Francis - 1993 O'Leary, William T. — 1984-85 Oliver, Paul - 2004-05-06 Oliver, Jr. W. Maxwell - 1923 Opper, Charles -1932-33-34Orgel, Frank — 1959-60 Orr, Jr., James — 1955-56-57 Orrick, Chuck — 1979 (Trainer) Orris, Norman - 1952 Osbolt, Terry - 1966-68 Osborn, Cassius — 1984-85-86-87 (Spec. Team Capt.) Osborne, John P. - 1993 Outlar, Barry — 1970 Owens, James Eddie — 1992-93-94-95 Owens, Derek - 2010 Owens, Jeff - 2005-06-07, 2009 Owens, Johnathan - 2011 Owensby, Andrew - 2006 (Manager)



Paddock, David F. - 1912-13-14 (Capt.),15 Page, Ralph — 1973 Paine, Leon A. (Tad) - 1916-17-18 Paine, Trav - 1968-69 Paine, Travers - 2000 Painter, David W. — 1980-81-82-83 Palmer, Chad (Mgr.) -2000Palmer, Henry G. — 1927-28 Palmer, Jason Glover — 1992-93 Paris, Thomas — 1929 Paris Thomas Hanie Ir - 1958-59-60 Parker, Ernest Earl, Jr. — 1992 Parker, Thaddeus Terrell — 1997-98-99 Parkman, G. Kanon-1991, 1993-94-95 Parks, Justin Brent - 1999

Parks, Tim — 1978-79-80 Parrish, Joel - 1974-75-76 Parrish, Joseph S. - 1909-11 Malkom Parrish — 2014 Parsons, Alex — 2013 Pascale, Donald - 1977 Pass, Patrick Deandrea - 1996-97-98-99 Passavant, Oscar W. - 1905 Passmore, Homer — 1940 Pate, Brady — 1997-98-99-2000 Patel, Harris — 1997 (Trainer) Patterson, James — 1929-30-31 Patterson, Mark E. - 1984 Patton, Charlie — 1933 (Manager) Patton, George — 1964-65-66 (Capt.) Paul, Jerry — 1973-74 Paulk, Jeffrey A. — 1980-81-82 Payne, Billy - 1966-67-68 Payne, Jimmy — 1978-79-80-81-82 Payne, Porter — 1946-47-48-49 Peacock, Albert - 1914 Peacock, David R. — 1910-11-12 (Capt.) Peacock, Howell B. - 1908-09 Pearce, Jr., C.C. — 1921 Pearson, Trent - 2010-11-12-13 (Mgr) Peeples, Terry - 1970 Pellock, Brett J. - 1993-94 Pennington, Huey — 1966-67-68 Pennington, Jr., Durward - 1959-60-61 Perez, Kevin — 2009 Perhach, Andrew — 1944-45-46-47 Perkins, John — 1953 Perkinson, Tom - 1933 Perl, Al — 1944 Perno, Lou — 1978-79-80 (Trainer) Perry, Bill — 1943 Perry, Lamar Jr. - 1993 Perry, Victor A. - 1984-85-86 Peterson, Joseph Todd — 1991-92 (Special Teams Capt.) Petree, Jr., Russell Reyno-1915-16-17-18 Petrisko, Paul — 1976-77-78 Petty, Hinton — 1988 (Manager) Pew, Jr., Authur — 1916-17-18-19 (Capt.) 1921 Phelps, Morris - 1941 Phillips, Barry — 1946-47-48 Phillips, Benjamin Carlso 1943-44-45 Phillips, Courtland — 1999-00-02 Phillips, Harry – 1965 (Asst. Tr.) 1966 (Tr.) Phillips, Jermaine — 1998-99-2000-01 (Spec. Team. Capt.) Phillips, Richard (Dickie) — 1964-65-66 Phillips, Ross — 2012 (Mgr.) Phillips, Stephen Michael — 1999 Philpot, William K. — 1923 Pickett, Jason Marc — 1992 Pickett, Les - 1991 (Trainer) Pierce, Brooke — 1942 Pilcher, George — 1971-72 Pilgrim, Harold — 1954-56 Pillsbury, Kenneth — 1964-65-66 Pittman, Jr., Marvin - 1940 Pittman, Mitchell - 2007 Pitts, Suquorey (Nicky) — 1989 Pizzotti, Derek - 2008 (Video Mgr) Plant, Frank - 1945 Pledger, Charles Henderson-1991-92-93 Polak, Joe — 1942 Pollack, David - 2001-02-03-04 (Def. Capt.) Pollard, A1 - 1974-75-76 Pomperoy, Edgar Erastus-1895-98 (Mgr.)

Ponder, Ernest - 1978

Pope, Clarence - 1973

Poole, Lee - 2006 (Manager)

Pope, Leonard - 2003-04-05

Porter, John Hart — 1908

Pope, Thomas — 1945-47-48-49

Porterfield, Donald - 1962-63-64

Poschner, George — 1940-41-42

Posey, Wyatt — 1939-40-41

Poss, Robert — 1942

Poss, Dexter C. — 1950-51-52





Poss, Jr., Bob — 1969-70-71 Post, Dan M. — 1922 Poulos, Jimmy - 1971-72-73 Powell, David James - 1994-95-96 Powell, John William — 1913-14-15 Powell, Tom N. — 1911-12 Power, John William - 1993 Powers, Henry — 1939-41 Price, Fred O. - 1894-95-96 Price, George W. - 1897 Price, Kirk — 1973-76 Prince, Carmon — 1976-77-78-79 Principe, Rocco — 1949-50-51 Prosperi, Raymond — 1948-49-50 Pullen, Todd — 1983 (Manager) Purcell, Jones - 1913 Putnal, Rex — 1970-71-72 Putnam, I.M. — 1900 Pyburn, Jeff — 1976-77-78-79 Pyke, Greg — 2014

Raber, Mike — 1975-76 Raber, Richard — 1949-50-51 Rabon, Christopher Matthew - 1995-96-97 Radar, Jason Randolph — 1999-2000 Radloff, Wayne R. - 1979-80-81-82 (Capt.) Ragan, James J. — 1905 (Mgr.) Ragsdale, Randolph — 1951-52 Rajecki, Peter — 1968-69-70 Rakestraw, Larry — 1961-62-63 Raley, Mario - 2002-03, 2005-06 Rambo, Bacarri - 2010-11-12 Ramsey, Brice - 2014 Ramsey, Jr., Carter — 1958-59 Randall, L.C. -1921-22-23-24Rankin, Ryne — 2013-14 Ransom, Eugene M. - 1905-06 Ransom, Kojara Lamont - 1995 Raoul, Loring — 1904 Rauch, John – 1945-46-47 (Alt. Capt.), 1948 Ray, James - 1970-71-72 Redd, Lucas - 2013-14 Reed, Robert — 1953 Reedy, Amber - 2001 (Manager) Reid, Andy — 1973-74-75 Reid, Bernie — 1944-47-48 (Co.-Capt.) Reid, Floyd - 1945-47-48-49 Reider, Ric — 1973-74 Register, Bradley Clay — 1997-98-99 Render, Antonio - 1981 Renner, Zack — 2008-09 Reynolds, Ben - 2012 Reynolds, James Thomas-1917-18-19-21 Reynolds, Justin - 2001 Reynolds, Owen Gaston — 1916-17-18-19-1921 (Capt.)* Reynolds, Timothy B. - 1983 Rholetter, David — 1966-68 Rich, Derek - 2010 Richards, Leander - 1937 Richardson, Dick - 1942 Richardson, Jake — 1982-83-84-85 Richardson, Sam L. - 1921-22-23 Richardson, William H. - 1952-53 Richwine, Sam - 1947 (Trainer) Richter, Frank — 1964-65-66 Ricketts, Richard (Manager) - 1990 Rickman, Brent - 2001

Ricks, Adam - 1997 (Trainer)

Ridgway, Jennifer - 1997 (Trainer)

Ridlehuber, Preston — 1963-64-65

Rissmiller, Raymond — 1962-63-64

Ritchie, Andrew J. - 1899 (Capt.)

Rissmiller, Scott Clifton — 1990-91-92

Rigdon, John — 1916-17-18-19

Rinard, Patrick John - 1989

Ringwall, Richard — 1952

Riofski, Frank — 1942

Ridley, Jr., Frank M. — 1900-02 (Capt.)

Ritchie, Horace Bonar — 1902-03-04 Ritchie, William R. - 1898 Robbins, Gordon — 1973-74 Roberson, Terry Clayton - 1987 Roberts, Jack — 1929-30-31 Roberts, James — 1950-51-52 Roberts, James M. — 1927 (Mgr.) Roberts, Joe Wayne — 1952 Roberts, Laneair — 1954-55-56 (Alt. Capt.) Roberts, William - 1963 Roberts, Jr., James - 1958 Roberts, Steven Wade - 1991-92-93-94 Robertson, Julius Tyrone, — 1999 Robich, Rich Christopher- 1997-98 Robeson, E.J. - 1909 Robson, L.S. - 1905 Robich, Richard - 1998 Robinson, Christian —2009-10-11-12 Robinson, Cory - 1997-98-99-2000 Robinson, Dennard — 1968 Robinson, Durell —2000 Robinson, Erik William - 1994-95 Robinson, Matt — 1974-75-76 Robinson, Mike — 1973-74 Robinson, Mixon — 1969-70-71 (Def. Capt.) Robinson, Rex — 1977-78-79-80 Robinson, Will (trainer) - 1994 Rocco, Patsy — 1949-50 Roddenbery, Andy — 1935-36-37 Rodrique, Patrick - 1966-67-68 Rogers, Daniel Steve — 1991-92-93 Rogers, Danny - 1976-77-78-79 Rogers, Ernest P. — 1924-25-26 Rogers, Ronnie — 1967-69-70 Rogers, Steve - 1977 Roland, Billy - 1957-58-59 Roland, Dennis - 2002-03-04-05 Rome, Jay - 2102-13-14 Ros, Frank —1978-79-80 (Perm. Capt.) Rose, Frank D. — 1919 Rose, Robert - 1929-30-31 Rosenberg, Buzy - 1970-71-72 Rosenberg, William Thomas-1989-90-91, 1993 Ross, James Tyson — 1995 (Manager) Ross, Seth - 1997 (Manager)-99 Rossiter, Joseph A. - 1904 Rothe, E.S. — 1919 Rothstein, Bennie - 1927-28-29 Rouse, Walter D. - 1993-94 Rowland, Bradley — 2013-14 (Manager) Royston, Dustin - 2012 Ruark, Walter — 1940-41-42 (Alt Capt.) Rucker, Lamar - 1900 Ruff, Calvin - 1983-84-85-86 Rumph, Jonathan — 2013-14 Russaw, Carver T. - 1987 Runyon, Thomas - 1962 Russell, Erk — 1981 (Honorary) Russell, Jay — 1978-79 Russell, John (Rusty) — 1973-74-75 Russell, Phillip — 1967-68-69 Rutland, James William-1943-44 (Capt.)

Rymer, Gary - 2004

Saddrudin, Rahim - 2011-12-13-14 (Mgr) Sadler, Hazen Heyward, Jr.-1989-90-91 Sadowski, Robert Troy-1985-86-87-88 Sage, Dan Y. - 1904-05 (Capt.) 1906 Sailors, Blake - 2010-11-12-13 Sailors, Josh - 2010 Salerno, Frank V.—1950-51-52 (Alt. Capt.) Salisbury, Robert — 1937-38-39 Sam, David — 1977-78-79 (Manager) Sampson, Bill - 1967 Samuel, Richard — 2008-09, 11-12 Sanchez, Jeff R. — 1982-84 Sanchez, William -2009-10-11-12 (Mgr) Sancken, George A. — 1910-11-12

Sanders Carl E - 1945 Sanderson, Dominick — 2014 Sanders, Jeff — 1974-75-76 Sanders, Robert - 1945 Sanderson, Fred - 1971 Sanderson, Ryan H. - 1993, 1995-96 Sanks, Jasper — 1998, 2000-01 Sapp, Theron — 1956-57-58 (Capt.) Sarver, Brandon - 2001 Saunders, Tom — 1974-75 Saussy, Stuart Hunter — 1991 Save, David — 1968-69-70 Saye, Jake — 1960-61-62 Saye, William — 1953-54-55 Schoenbaum, Brian Scott-1999-2000 Schopen, Joseph — 1955 Schultez, Kenneth — 1956-57 Schnetzer, Ryan - 2003-04-05 Schwak, David —1973-74-75 (Def. Capt.) Scichilone, Joseph — 1950-51-52 Scott, Danny — 1968-69-70 (Mgr) Scott, Chris — 1993 (Manager) Scott, Jake — 1967-68 Scott, Lindsay - 1978-79-80-81(Off.Capt.) Scott, Robert B. — 1907 Scott, Ros — 1988-89-90-91 (Mgr) Scott, Terry — 1961-62-63 Scott-Wesley, Justin - 2012-13 Seaborn, Louis — 1917-1918 Sealy, James - 1958 Sedlock, Robert — 1957 Sellers, Terry — 1965-66-67 Sellers, Weyman — 1945-46-47-48 (Co.-Capt.) Sewell, Ryan - 2005 Seyfred, Jonathan — 2003 (Manager) Seymour, Richard —1997-98-99-2000 Shackelford, George O. — 1893 Shackleford, Ken - 2004-05-06 Shamblin, Jackson — 1959-60 Shannon, Emory — 1898-1900 Sharpe, Randy — 1974 (Trainer) Shaw, Chris - 2003 Shaw, David — 1975-76 (Trainer) Shaw, Ken — 1968-69-70 Shea, Donald — 1953-54-55 (Alt. Capt.) Sheffield, Charles — 1964 (Manager) Sherlock, Cecil Wyman — 1925-26 Sherrer, Bobby — 1952 Shi, Allen — 1933-34-35 Shiflett, Corey - 2012-13-14 (Manager) Shimkus, Dennis — 1960 Shirer, Jimmy — 1969-70-71 Shiver, III, Ivy — 1949-50 Shiver, Jr., Ivy M. — 1926-27 (Capt.) Shockley, D.J. - 2002, 04-05 (Capt.) Short, George — 1956 Sidberry H. William - 1913 Sills, Bruce — 1997-98 Simcox, Horace — 1899 Simmons, Dwayne Darnell - 1990-91 (Def. Capt.) Simmons, Melvin — 1980-81-82-83 Simmons, Patrick Dewayne — 1988 Simon, Matthew — 1978-79-80-81 Simons, Walter - 1943 Simonton, Abner - 1939 Simpson, H. Lee (Tripp) 1981 Simpson, Marisa - 1994-95-96 Sims, Alandus D. - 1994-95-96 Sims, Dyson — 2014 Sims, Kenneth — 1982-83-84-85 Singletary, Wilson Eugene - 1944 Singleton, Robert - 1997 Sinkwich, Frank — 1940-41-42 (Capt.) Sipe, Robert Fred, III - 1994-95-96-97 Skipworth, George — 1944 Skipworth, James — 1939-40 (Capt.) Slater, J.F. — 1909-1910 Slaughter, William N. - 1959 Sleek, Steve - 1970-71-72 (Def. Capt) Smaha, Jiggy - 1967

Smart, Kirby P - 1995-96-97-98(Capt) Smiley, Julian — 1969-70 Smiley, Ronnie — 1972 Smith, Allen N. — 1925-26 Smith, Andre - 1983-84 Smith, Benjamin J. — 1987-88-89 (Capt.) Smith, Brian Stantley - 1995-96 Smith, Branden —2009-10-11-12 Smith, Charles H. — 1943-44-45-46 (Alt. Capt.) Smith, Danny - 1970 Smith, Derrick Antwon-1992-93-94-95 Smith, Don -1957Smith, Garrison - 2010-11-12-13 (Def. Capt.) Smith, Henry Eugene - 1925-26-27 Smith, J.H. - 1928 Smith, Jamario - 2003, 2005 Smith, Jeffrey Alan — 1986 Smith, Jim — 1963-65 Smith, John — 1972 Smith, John Roy — 1913 Smith, Marcus L. - 1995-96 Smith, Marion — 1901-02 Smith, Marvin H. - 1965 Smith, Matt Jarmaine - 1995-96 Smith, Mike — 1988 (Trainer) Smith, Miles Jason — 1985-86-87 Smith, Musa — 2000-01-02 Smith, Patrick — 1959-60-61 Smith, Paul - 1943 Smith, Quinton -1957Smith, Reginald - 1994-95-96-97 Smith, R. Kyle — 1905-06-07 (Capt.) Smith, Ronny Wendell — 1985-86-88 Smith, Royce -1969-70-71 (Capt.) Smith, Talbot F. -1893Smith, Terin - 1998-99-2000-01 Smith, Vern — 1972-73-74 Smith, Jr., Vernon — 1929-30-31 Smoak, Tommy - 1971-72Snell, Jerry — 1964 Snellings, Paul - 1995-96-97-98 (Capt) Snider, Billy - 1952 Snider, Leonard - 1894-95 Snyder, Braxton - 2002 Soberdash, Donald — 1957-58-59 (Capt.) Southerland, Brannan - 2005-06-07-08 (Off. Capt) Sowell, Bryan (Trainer) - 1994 Spadafino, Leonard — 1954-55 Spain, Frank - 1894 Spain, J.W. - 1894-96 Spangler, Thomas E. — 1982 Spellman, Vernon —2009 Spencer, Bill — 1976-77-78 (Trainer) Spicer, James P. — 1921 Spivey, Dan — 1972-73-74 Spooner, Johnny — 1956 St. John, Herbert — 1944-45-46-47 Stafford, Bradford Kinard - 1976 Stafford, Matthew - 2006-07-08 Stanfill, Bill — 1966-67-68 (Captain) Stapleton, Charles - 1974 Stargell, Guy - 1980 Stargill, Reggie — 1997-98-99-2000 Stark, Troy Alan — 1992-93-94-95 Starnes, Mark - 1985 (Trainer) Staton, James Bradley - 1995 Steele, Michael D. - 1982 Steele, Michael James - 1989-90 Steele, Richard — 1949-50-51 Steely, Harold — 1964-65 Stegeman, John — 1939 Steiner, Godfrey - 1945 Stelling, H. Cree — 1927-28-29 Stephens, Jeffrey Allen — 1999 Stephens, Jock Alonzo — 1992 Stephens, Kim T.—1984-85-86-87 (Capt.) Stevens, Harry - 1936-38 Stewart, Jason - 1994 (Manager) Stewart, Kirby L. - 1984-85 Stewart, Mark - 1966-67-68 (Def. Capt.)





Small, Tony - 1997-98



Stewart, Ronnie - 1977-78-80-81 Stickel, Robert - 1999-2000 Stiles, George - 1892 Stinchcomb, Jonathan -1999-00-01-02 Stinchcomb, Matthew Douglas - 1995-96-97-98 (Capt) Stines, Tanner - 2007-08-09 (Manager) Stinson, Les - 1973-74 Stipe, Jeremy -2009 (Video Mgr) Stoinoff, James M. - 1930 Stone, Craig - 1980-82 (Manager) Story, Al - 1991 Storm, Matt - 1993-94 Straub, Karen - 1997 (Trainer) Strickland, Allan — 1946 (Manager) Strickland, Allan — 1973-74 (Mgr.) Strickland, Tanner - 2008, 2010 Stines, Tanner - 2006 (Manager) Striplin, Mike — 1974-75 Stripling, T.J. - 2011-12-13 Strong, Mack Carlington — 1989-90-91-92 (Off. Co.-Capt.) Strother, Jr., Clinton - 1942 Stroud, Marcus — 1997-98-99-2000 Stroud, Travis Mandell - 1994-95-96-97 Strozier, Wilbur-1983-84-85-86 (Off. Capt.) Strumke, William — 1956 Sturdivant, Trinton - 2007, 09-10-11

Stubbs, Herbert William — 1893-94-95 (Capt.) Styles, Randy -1980-81-82 (Trainer) Styles, Ricky — 1975-76 (Trainer) Sulec, Jeremy - 2011 Sullivan, Arthur R. — 1903-04-05 Sullivan, Johnathan -2000-01-02

Sullivan, Phil-1969-70-71Sullivan, Tyler — 2013 (Manager) Sullivan, Wendell — 1930-31 Swain, Darrius - 2002-03-04-05 Swan, Jack W. - 1989-90-91-92

(Off. Co.-Capt.) Swann, Damian - 2011-12-13-14 (Def. Capt.) Swanson, Ben — 1900

Swindle, Buck — 1968-69-70 Swinford, Gene — 1970-71-72 Swinford, Wayne - 1962-63-64 Swoopes, Ronnie - 1974-75-76-77 (Def. Capt.)

Ū

Ш

U

Talley, Gregory Tyson-1988-89-90-91

Talton, Chadwick Travis - 1997-98-99-00 Tang, William — 1983-85 Tanner, Fred A. — 1919-20-21-22 Tanner, Hampton — 1948-49-50 Tanner, Jody - 1983 (Manager) Tanner, Jr., Charles Mabry - 1916 (Mgr.) Tanner, Russ - 2002-03-04-05 Tardits, Richard - 1985-86-87-88 Tarkenton, Francis - 1958-59-60 (Capt.) Tarleton, Wendell — 1954-55-56 Tarpley, Ted (Manager) — 1990 Tarrer, Harold — 1966-67-68 Tassapoulas, Spero - 1929-30 Tate, C.B. — 1951 (Manager) Tate, E.B. — 1915-16-17-18

Tate, Lars J. - 1984-85-86-87 Taylor, Austin — 2012 (Mgr.) Taylor, Bob — 1963-64-65 Taylor, Jonathan — 2013 Taylor, Michael Renai, Jr.-1994-95-96 Taylor, N. James — 1920-22-23 Taylor, Nathaniel — 1979-80-81-82

Taylor, Paul Edward — 1992-93-94-95 Taylor, Spafford - 1947-48 Taylor, Steve — 1972-73-74

Taylor, Tony - 2002-03, 2005-06 (Co-

Capt)

Taylor, Wayne — 1959-60-61 Teague, Taylor — 2013-14 (Manager)

Teasley, Joe - 1995 Tedder, Stan — 1975

Teech, Charlie - 2006-07-08-09 (Mgr.)

Teel, Kerry — 1968

Tellis, LeMonte Donzell - 1987-88-90-91

Tench, Jake — 2013-14 (Manager) Tener, Matthew R. - 1988

Tereshinski, Joe — 1942-45-46 Tereshinski, Joe Peter — 1974-75-76

Tereshinski, Joe III - 2004-05-06

Tereshinski, Wally - 1976-77 Terry, Christopher Alexander - 1995-96-97-98 (Capt.)

Terry, Gordon—1976-77-78-79 (Capt.)

Terry, John — 1946 Terry, Tramel - 2014

Theus, John — 2012-13-14

Theus, Nathan — 2013-14

Tholetter, David — 1967 Thomas, Carroll — 1937-38

Thomas, Carlton - 2010-11

Thomas, Jeremy - 2003-04

Thomas, Jeffrey Carl - 1991-92-93-94

Thomas, John — 1974

Thomas, John — 1986-87-88

Thomason, James D. -1922-23-24Thompson, Albert -1949-50

Thompson, Andy — 1999

Thompson, Billy Joe — 1957-58-59

Thompson, Brad — 1974-75

Thompson, Charlie E-1912-13-14-15

Thompson, Homer — 1910

Thompson, Horace Van - 1989

Thompson, Sanford "Smack" Thompson - 1921-22-24-25 (Capt.)

Thompson, Ralph Cecil-1990-91, 1993

Thompson, Robert — 1975-76-77

Thompson, Jr., Thomas – 1960 (Mgr.)

Thompson, Will - 2001-02, 04-05 Thornhill, Thomas — 1959

Thornton, Bruce — 2000-01-02-03 Thornton, Michael Leon — 1992-93

Thornton, Mike - 2012-13-14

Thrash, Tom A.—1913-14-15-16 (Capt.)

Thrasher, Babe — 1898

Thurman, Allen — 1906

Thurman, Odell - 2003-04 Thurson, Thomas N. — 1980-81-82-

83 (Def. Capt.)

Tibbs, Blake - 2014

Tichenor, W.R. - 1897

Tidmore, Ronnie - 1966-67 Tidmore, Steve - 1967

Tillitski, John — 1948-49-50

Tinsley, Jr., Elijah Pope -1935-36-37

Toburen, David (Trainer) - 1990

Todd, Jr., James — 1940-41-42

Tolbert, Brandon Scott-1994-95-96-97

Tomberlin Donald - 1960

Toodle, Gene - 1993-94-95-96 (Capt.) Tootle, Marvin - 1965-66

Torbert, Regan — 2000

Towns, Forest — 1936-37

Towns, Kenneth - 2013-14

Towns, Kirby - 2000, 2002-03

Towns, Robert — 1957-58-59 Townsend, E.C. — 1931

Townsend, Glenn — 1976-77 (Mgr.)

Traylor, I. Bothwell — 1935 (Mgr.)

Traylor Joseph A (Trainer)

Treadaway, Charlie — 1934-35

Tremble, Greg Deshawn — 1992-93

Tremblay, Sean K. - 1995

Tripp, Kiante - 2008, 2010

Trippi, Charles — 1942-45-46 (Capt.)

Trousdale, Louis C. (Mgr.) — 1941

Troutman, Walter — 1936-37

Troupe, Israel — 2008-09-10-11

Tsiklistas, Tony - 1980-81-82 (Tr.)

Tuburen, David (Tr.) — 1989

Tuck, Reuben M. - 1909

Tucker, Doug — 1967

Tucker, Mayo — 1969-70-71

Turbyville, Charlie — 1933 (Capt.)

Turner, C. Lewis - 1906

Turner, Michael - 2005-06

Turner, Paul - 1913 Turner, Richard Thomas - 1990

Turner, William R. — 1901-02

Twitty, W.C. - 1903 Tyson, DeAngelo — 2008-09-10-11

Uga I -- 1956-66 (honorary)

Uga II -- 1966-72 (honorary)

Uga III -- 1973-80 (honorary)

Uga IV -- 1981-89 (honorary)

Uga V -- 1990-99 (honorary)

Uga VI-- 1999-2008 (honorary)

Uga VII - 2008-2009 (honorary)

Uga VIII - 2010 (honorary)

Uga IX -- 2012-2014 (honorary)

Ullrich, Andy — 1975

Usry, Mike - 1998 Van Buren, Robert - 1954

Van Dyk, Wes - 2011

Van Giesen, George - 1925-26 Vanairsdale, Sharon - 2001 (Mgr)

Vance, Vince - 2007-08-09

Vandiver, J.H. — 1919-20-21-22 Vandiver, Jr., Sanford — 1936-37

Vann, Kenneth — 1960-61-62

Varble, Brad — 1984 (Manager)

Varnado, Gerald — 1964-65-66 Vasser, Chase - 2010-11-12

Vavlas, Kosta - 2011-12-13-14 (Spec. Teams Capt.)

Veal, Gene - 1978

Veal, Jason - 2011

Veal, Ken - 2000-01-02-03 Veazy, Charlton — 1953 (Trainer)

Velasco, Fernando-2003-04, 06-07 (Capt)

Vella, Leonard — 1960-61

Verdun-Wheeler, Danny-2003-04-05-06

Vickers, Jimmy - 1957-58-59 (Alt. Capt.)

Vickery, Farrar — 1942

Vincent, Kevin Mark - 1987

Vinesett, Travis - 1956-57 (Alt. Capt.)

Vollrath, Charles Gordon — 1992

Von Harten, Raymond Alan — 1990

Waddell, R. Spencer — 1932 (Mgr.) Wade, Todd -- 1986

Wadley, Bubba - 1974

Wadley, L.R. — 1904

Wagnon, Henry — 1933-34-35

Wainwright, Robert S. - 1988 Walden, H.S. - 1897

Walden, P.H. — 1898 (Capt.)

Walden, Robert - 1958-59-60-61

Walker, Herschel — 1980-81-82 (Off. Capt.)

Walker, James — 1959 (Trainer) Walker, Joseph — 1986 (Mgr.)

Walker, Reginald - 1986

Wall, J.T - 2001-02

Wallace, Michael A. - 1989

Wallace, Thomas M — 1991-92

Walsh Blair - 2008-09-10-11 Walsh, Jr., William - 1950-51

Walston, Robert - 1947-48-49-50

Wansley, Tim - 1998-99-2000-01 (Def. Capt.)

Ward, Damon Leon — 1991-92 Ward, Hines - 1994-95-96-97

Ward, Kelly - 1992-93 (Trainer)

Ward, Xzavier - 2012-14

Ware, Clay Alan — 1991

Ware, Danny - 2004-05-06

Ware, Larry - 1988-89-90-91 (Off. Capt.)

Warner, James Edward - 1991-92-93-94 Warner, Kirk — 1986-87-88-89

Warthen, Ralph - 1979

Washington, Andre Bernard — 1990

Washington, Cornelius - 2009-10-11-12

Washington, Gene — 1973-74-75-76

Washington, Macus-2005-06-07-08-09 Waters, Gregory Henry — 1983-84-85

(Alt. Capt.) Watkins, Herbert — 1976-77

Watkins, Newton - 1892-94

Watkins, William - 1956

Watson, Ben - 2001-02-03

Watson, Coleman - 2007 Watson, Dennis — 1969-70-71

Watson, Steve - 1971

Watson, Young L. — 1896-97

Watson, III, A.D. — 1961

Watt, Josh — 1975 Watts, Frank Alan - 1994-95

Watts, Seth- 2006

Waugh, Armin — 1929-30

Weaver, Michael L. — 1981-82-83-84

Weaver, Jr., Eddie — 1978-79-80-81

Webster, Terrie Lee — 1985-86-87-88

Weeks, David West — 1992-93-94-95 Weir, Jr., John Benson - 1908

Welch, Clarence - 1941

Welch, Parker — 2013

Wells, Don Ray - 1944 Wells, Evan - 2004

Wells, Wil - 2011-12-13-14 (Mgr)

Welton, Chris — 1978-79-80

West, David A. - 1990 West, John - 1932-33-34

West, Larry - 1972-73-74

West, Robert — 1950-51-52 (Capt.) Weston, Kade - 2006-07-08-09

Westmoreland, Ralph - 1961

Wheatley, J.D. -1905Wheeler, Charles R. - 1965-66

Wheeler, Matthew Todd—1985-86-87-88 (Capt.)

Wheeling, Brandon −2009

Whelchel, Hugh C.—1919-20-21-22 (Capt.)

Whiddon, Clinton (Ken) - 1965-66 White, Aaron — 2008-09-11

White, Charles - 2010

Whire, Joseph - 1931

White, Derrick - 2002-03-04 White, Gene - 1951-52-53

White, George — 1966-67-68 White, J. Harry - 1956

White, Stephen - 2006

White, Steve - 1970-71-72 White, John Walter — 1953-54-55

Whitehead, J. Comer — 1935 (Fin.Mgr.) Whitehead, James - 1962

Whitmire, Brook - 1989

Whittemore, Charles - 1968-69-70 (Off. Capt.)

Whitton, George — 1956-58 Whitworth, Keith - 1973

Wiehrs, Charles F. — 1923-24

Wiggins, Jermaine — 1997-98 Wiggins, Shaq - 2013

Wilfong, Walter — 1938-39 Wilhite, Charles — 1938

Wilkins, Roy — 1953-54-55-56

Williams Andrew - 2004 2007-08 (Spec. Teams Capt.)

Williams, Bennie Bernard - 1990-91-92-

1993 (Off. Capt.) Williams, Brandon - 2001

Williams, Charles H. - 1921

Williams, Clark - 2007 (Video Mgr) Williams, Dale — 1979-80-81

Williams, Dave E.— 1995-96-97-98 Williams, Desmond - 2003-04, 06



ALL-TIME LETTERMEN «



Williams, E. Scott - 1981-82-83-84 (Capt) (Off. Capt.) Williams, Garland - 1942-46 Williams, Greg — 1976-77-78 Williams, Gregory Alan - 1985-86-87 Williams, Henry — 1984-85 Williams, Hugh — 2013 Williams, James — 1942 (Manager) Williams, Kelvin— 1998-99 Williams, Langdale — 1959-60-61 Williams, Marcus - 1993-94-95-96 Williams, Nick — 2008-09-10 Williams, Patrick - 2007 Williams, Rayfield — 1974-75-76 Williams, Ronald — 1952 Williams, Shawn -2009-10-11-12 Williams, Todd D. - 1982-83-84-86 Williams Ir James — 1952-53-54-55 Williamson, Wallace — 1960-61-62 Willingham, Broadus E. - 1908 Willingham, Durward — 1932 (Fin. Mgr.) Willingham, N. — 1902 Willis, Gary - 1994 Willis, Michael W. - 1984-85

Wilson, Chad Larry — 1990-91-92-93 Wilson, Christopher Lee – 1989-90-91-92 Wilson, Duane (Bubba) — 1973-74 Wilson, Gene E. - 1957 Wilson, Jim — 1963-64 Wilson, Mark — 1974-75-76 Wilson, Mike — 1974-75-76 Wilson, Ramik - 2012-13-14 Wilson, Robert - 1974-75 Wilson, Steve — 1973-74-75 Wilson, Tommy - 2004 Wilson, Tony - 2007-08 Wilson, Troutman —1933 (Fin. Manager) Wimberly, Bruce - 1952-53 Wimberly, William H., Jr. (Mgr.)-1987 Wingate, Harry L. — 1915-16-17-18 Winsett, Gerald — 1963 Winship, Blanton — 1892 Wisdom, Chip — 1969-70-71 Wisham, James M. — 1982-83 Witherspoon, Will - 1998-99-2000-01 Witt, Tom — 1939-40 Woerner, Scott - 1977-78-79-80 Wolfe, David - 1972 Wolford, Randolph Glenn — 1989-91 Wolfson, Louis - 1931

Womack Justin- 2001 Wood Brandon — 2008-09-10 Wood, Jimmy Haralson, Sr.— 1968-69-70 Wood, Jimmy Haralson, Jr.- 1996 Wood, Sam W. — 1925 (Manager) Wood, William (Butch) - 1973-74 Woodall, Luke - 1926 Woodall, Woody — 1967-68 Woodruff, George C. - 1907-08-10-1911 (Capt.) 1912 Woodruff, Harry Ernest - 1903-04 Woodruff, Joseph Grady — 1912 Woods, Billy — 1975-76-77 Woodward, Brigham — 1961-62-63 Woodward, Steve — 1966-67-68 Wooten, Rantavious —2009-10-12-13 Worley, Timothy — 1985-86-88 Worrell, Billy — 1960 Wray, C.B. — 1905 Wright, Graham — 1936 (Manager) Wright, Hank-1979-81-82 (Trainer) Wright, Louis M. - 1901 Wrigley, G. Arthur — 1893 Wynn, George Kelvin — 1989-90-91 Wynn, Isaiah — 2014 Wynn, Jarius - 2007-08 Wynn, Shedrick — 2000-01-02

Womack, James — 1977-78-79-80

Y-Z Yancy, Carlos Dalano — 1992 -93 Yawn, Larry Bruce — 1966-67-68 Yelvington, Jr., Richard —1948-49-50-51 York, Gus — 1910-11-12 Young, Barry G. - 1980-81-82-83 Young, Chad Lee - 1999 Young, Chris — 2013 Young, Dick — 1967 Young, Hilton — 1976-77 Young, Leroy — 1932-33 Young, Lewis — 1936-37 Young, Richard — 1954-55 Young, William — 1952-53 Young, William H.—1926 (Mgr.) Zambiasi, Ben—1974-75-76-77 (Capt.) Zeier, Eric Royce - 1991-92-1993 (Team Capt.)-1994 (Team Capt.) Zimmerlink, Tom — 1974 Zimmerman, Greg — 1985 (Manager)

Wynn, William Antonio - 1989-90

(Offensive Captain)

POST-SEASON ALL-STAR GAMES

Senior Bowl

Wilson, Ben - 2007

1950 Porter Payne, G

Wilson, Barry — 1962-63-65

1951 Mike Merola, E, Billy Mixon, B

1952 Marion Campbell, T 1953 Art DeCarlo, E

1954 Zeke Bratkowski, QB

1955 Charles Madison, B

1957 Roy Wilkins, E

1959 Theron Sapp, B

1960 Charley Britt, B

1961 Pat Dye, G, Fred Brown, B

Bobby Walden, B

1962 Pete Case, T 1964 Mickey Babb, E,

Larry Rakestraw, QB

1965 Jim Wilson, G

1967 George Patton, LB

1968 Ronnie Jenkins, RB

1969 Bill Stanfill, DE

1972 Tom Nash, OL, Royce Smith, OL,

Phil Sullivan, DB

1974 Jim Cagle, DL

1975 Craig Hertwig, OL

1977 Joel Parrish, OL,

Mike Wilson, OL

1978 George Collins, OL

1979 Ulysses Norris, TE

1980 Ray Donaldson, C

1981 Scott Woerner, CB, Nat

Hudson, OL Rex Robinson, PK

1983 Wayne Radloff, C

1984 Daryll Jones, CB

1985 Kevin Butler, PK

1987 John Little, SAF, Victor Perry, OT

1988 Lars Tate, TB

1989 Todd Wheeler, C

1990 Curt Mull, OT

1992 Arthur Marshall, FLK

1993 Alec Millen, OT

1994 Mitch Davis, OLB

1995 Hason Graham, WR 1995 Randall Godfrey, SLB

Brice Hunter, FLK

1996 Jason Ferguson, DT 1998 Hines Ward, SE,

Robert Edwards, RB

1999 Chris Terry, OT,

Larry Brown, TE

2001 Kendrell Bell, MLB, Jonas

Jennings, OT, Marcus Stroud, DT,

Jamie Henderson, CB

2002 Jermaine Phillips, ROV

Will Witherspoon, OLB

2003 Terrence Edwards, FLK, Jon

Stinchcomb, ST, George Foster, ST

2004 Bruce Thornton, CB, Ben Watson, TE

2005 Reggie Brown, SE Fred Gibson,

FLK; David Green, QB

2006 D.J. Shockley, QB; Max Jean Gilles,

OG; Greg Blue, FS; Tim Jennings, CB; DeMario Minter, CB

2007 Quentin Moses, DE; Martrez

Milner, TE; Tony Taylor, WLB

2008 Brandon Coutu, K

2009 Mohamed Massoquoi, WR

Corvey Irvin, DT

2010 Geno Atkins, OT; Jeff Owens, OT

2011 Clint Boling, OG

2012 Brandon Boykin, Drew Butler,

Cordy Glenn, Ben Jones, Shawn Williams

2013 Sanders Commings, John Jenkins,

Tavarres King, Bacarri Rambo,

Cornelius Washington, Shawn Williams

2014 Aaron Murray, Arthur Lynch

2015 Amarlo Hererra

Blue - Gray Game

1939 Smiley Johnson

1944 Herb St. John, G, Charley Trippi, B

1951 Jeff Burgamy, Marion Campbell

1952 Art DeCarlo

1954 Charlie Madison

1956 Laneair Roberts, E.

1957 Jimmy Orr

1958 Theron Sapp, B

1960 Phil Ashe, Fred Brown, Pat Dye Francis Tarkenton (P), Bobby Walden

1961 Bill McKenny

1963 Mickey Babb, Larry Rakestraw, QB

1965 Doug McFalls 1967 Donald Hayes, Ronald Jenkins

Terry Sellers 1979 Matt Braswell

1990 John Kasay, PK, Morris Lewis, OLB

1993 Shannon Mitchell, TE, Greg Tremble, FS

1994 Terrell Davis, RB

1996 Juan Daniels, WR Jermaine Smith, DL

Las Vegas Classic 2006 Dennis Roland, OT; Darrius Swain, DT

INTA Juice North-South Classic

2007 Ray Gant

Japan Bowl

1977 Ken Helms, C.

Mack Guest, OL

1981 Jeff Hipp, SAF, Tim Morrison, OL

1982 Buck Belue, QB; Lindsay Scott,

FLK; Eddie Weaver, DG; Ronnie Stewart,

1983 Ronnie Harris, CB, Norris Brown, TE

1984 Guy McIntyre, OT

1985 Mike Weaver, OT; Jeff Sanchez,

SAF; Knox Culpepper, LB

1986 Peter Anderson, C

1987 Henry Harris, DG

1988 Kim Stephens, OG Troy Sadowski, TE, Richard Tardits, 1989

OLB 1990 Bill Goldberg, DT

1991 John Kasay, PK

1992 Chuck Carswell, CB

1993 Alec Millen, OT

East-West Shrine Game

1952 Harry Babcock, B

1967 Mark Holmes, DB

1977 George Collins, OG 1979 Willie McClendon, TB

1980 Ray Donaldson, C

1981 Nat Hudson, OL

Buck Belue, QB, Ronnie Stewart, FB

Wayne Radloff, C

1984 Clarence Kay, TE

1994 Bernard Williams, OT

Shannon Mitchell, TE

1996 Phillip Daniels, BT

1998 Antonio Cochran, DE

1999 Emarlos Leroy, NG

Olandis Gary, RB

2000 Orantes Grant, WLB

2001 Curt McGill, C

2002 Kevin Breedlove, TG, Curt McGill, C 2003 Tony Gilbert, MLB

2004 Ken Veal, DT 2005 Arnold Harrison, LB

2006 Kedrick Golston, DT

2008 Fernando Velasco, C, Thomas Brown, TB Dannell Ellerbe, LB 2009

2012 Blair Walsh, DeAngelo Tyson,

Bruce Figgins 2013 Branden Smith

2014 Chris Burnette, Garrison Smith 2015 David Andrews, Amarlo Herrera, Hutson Mason, Damian Swann

Hula Bowl

1953 Harry Babcock, B 1960 Jim Vickers, E

1961 Fran Tarkenton, QB

1965 Ray Rissmiller, T

1968 Edgar Chandler, T, Larry Kohn, E 1970 Steve Greer, DG, Bruce Kemp, RB

1973 Buzy Rosenberg, DB

1975 Steve Taylor, CB

1976 Randy Johnson, OG 1977 Ken Helms, C

1981 Jeff Hipp, SAF, Scott Woerner, CB

1982 Lindsay Scott, FLK1983 Jimmy Payne, DT, Nate Taylor, LB

1984 Terry Hoage, ROV Freddie Gilbert, DE (MVP)

1985 Jeff Sanchez, SAF

Knox Culpepper, LB

1986 Tony Flack SAF

1987 John Little, SAF

1988 John Brantley, LB, Lars Tate, TB

1989 Todd Wheeler, C, Terrie Webster, ILB

1990 Ben Smith FS 1996 Adam Meadows OT

1997 Mike Bobo, QB

1999 Steve Herndon, OG

2001 Verron Haynes, TB

2006 Gerald Anderson, DT

2007 Nick Jones, C, Gordon Ely-Kelso, P, Danny Verdun Wheeler, SLB

Gridiron Classic

2000 Jeff Harris, DB, Team Florida 2003 Ian Knight, C, Team Florida

2004 Billy Bennett, PK, South 2004 Damien Gary, WR, South

2004 Michael Johnson, WR, South

2004 Mark Richt, South Head Coach 2005 Jeremy Thomas, FB, South

2011 Kris Durham, WR, Vance Cuff, DB, Josh Davis, OT

Texas vs. Nation

Raycom All-Star Classic 2013 Marlon Brown, Mike Gilliard,

Abry Jones, Christian Robinson **NFLPA Collegiate Bowl**

2013 Richard Samuel 2014 Dallas Lee, Kenarious Gates 2015 Chris Conley

College All-Star Bowl 2014 - Rantavious Wooten

facebook.com/georgiabulldogs





> SERIES RECORDS VS. ALL OPPONENTS



Opponent	First Meeting	Last Meeting	G	W	L	Т
Alabama	1895	2012	66	25	37	4
Alabama Presbyterian	1911	1913	2	2	0	0
Appalachian State	2013	2013	1	1	0	0
Arizona	1985	1985	1	0	0	1
Arizona State	2008	2009	2	2	0	0
Arkansas	1969	2014	14	10	4	0
Arkansas State Atlanta A.C.	1997	2001	2 1	2 1	0	0
Auanta A.C. Auburn	1898 1892	1898 2014	118	55	55	8
Augusta A.C.	1893	1894	2	2	0	0
Baylor	1972	1989	4	4	0	0
Boise State	2005	2011	2	1	1	0
Boston College	1950 1982	2001 1982	4 1	2 1	2	0
Brigham Young Buffalo	2012	2012	1	1	0	0
California	1976	1981	2	2	0	0
Cal State-Fullerton	1991	1992	2	2	0	0
Central Florida	1999	2010	2	1	1	0
Central Michigan	2008	2008	1	1	0	0
Centre	1923	1941	3	1	1	1
Charleston Southern	2014	2014	1 9	1	0	0
Chattanooga	1912	1949		8	0	1
Chicago Cincinnati	1922 1942	1922 1976	1 2	0	1	0
Citadel	1942	1976	10	9	0	1
Clemson	1897	2014	64	42	18	4
Coastal Carolina	2011	2014	1	1	0	0
Colorado	2006	2010	2	1	1	0
Columbia	1940	1941	2	1	1	0
Cumberland	1905	1905	1	0	1	0
Dahlonega	1905	1915	6	6	0	0
Daniel Field	1943	1944	2	1	1	0
Dartmouth	1921	1941	2	1	1	0
Davidson Duke	1901 1986	1909 1986	5 1	2	2	1
Duquesne	1949	1949	1	1	0	0
East Carolina	1990	1990	1	1	0	0
Florida	1904	2014	93	50	- 41	2
Florida Atlantic	2012	2012	1	1	0	0
Florida State	1954	2002	11	6	4	1
Fordham	1936	1936	1	0	0	1
Furman	1893	1950	23	21	_ 2	0
George Washington	1951	1951	1	1	0	0
Georgia Southern	1992	2012	107	5	0	Õ
Georgia Tech	1893	2014	107	64	38	5
Gordon	1910	1910	1	1	- 0	0
Hardin-Simmons	1959	1959	1	1	0	0
Harvard	1921	1921	1	0	1	0
Hawai'i	2007	2007	1	1	0	0
Holy Cross	1937	1939	3	0	3	0
Houston Howard	1967 1943	2001 1943	4 1	1 1	2	1
					-	
Idaho State	2010	2010	1	1	- 0	0
Jacksonville Naval A.S.	1942	1942	1	1	- 0	0
Kent Kentucky	1998 1939	1998 2014	1 68	1 54	0 12	0
Locust Grove	1910	1910	1	1	0	0
Louisiana-Lafayette	2010	2010	1	1	0	0
Louisiana Monroe	2005	2005	1	1	0	0
Louisiana State	1928	2013	29	13	15	1
Louisville	2014	2014	1	1	0	0
Marshall	2004	2004	1	1	0	0
Maryland	1948	1973	6	2	3	1
Memphis State	1982	1984	2	2	0	0
Mercer Mismi Florida	1892	1941	22	22	0	0
Miami, Florida	1937	1966 1974	12	7	4	1
Miami, Ohio	1974	1974	1	0	1	0

_	First	Last				_
Opponent	Meeting	Meeting	G	W	L	Т
Michigan	1957	1965	2	1	1	0
Michigan State	1989	2011	3	2	1	0
Middle Tennessee St.	2003 1940	2003 2012	1 45	1 32	0 12	0 1
Mississippi Mississippi State*	1940	2012	23	17	6	0
Missouri	1960	2014	4	3	1	0
Murray State	1945	1945	1	1	0	0
Navy	1916	1957	2	0	2	0
Nebraska	1969	2013	3	1	2	0
Newberry New Mexico State	1915 1995	1922 2011	2 4	2	0	0
New York	1929	1939	6	3	3	0
North Carolina	1895	1971	30	16	12	2
N.C. State	1933	1973	8	6	1	1
Northeast Louisiana	1994	1997	2	2	0	0
North Texas	2013	2013	1	1	0	0
Northwestern State (La.)	2002	2002	1	1	0	0
Notre Dame	1981	1981	1	1	0	0
Oglethorpe	1920	1940	8	7	1	0
Ohio State Oklahoma A&M (State)	1993 1946	1993	1 4	1 3	0 1	0
Oregon Oregon	1946	2009 1977	1	1	0	0
Oregon State	1971	1987	3	3	0	0
Pennsylvania	1952	1952	1	1	0	0
Penn State	1982	1983	1	0	1	0
Pittsburgh	1973	1982	4	0	3	1
Presbyterian	1943	1944	3	3	0	0
Purdue	1999	2003	2	2	0	0
Rice	1936	1936	1	0	1	0
Richmond	1975	1986	3	3	0	0
St. Mary's	1950	1950	1	0	0	1
Savannah A.C.	1893	1906	4	1	2	1
Sewanee South Carolina	1894 1894	1919	13 67	5 47	7 18	1 2
South Caronna Southern California	1931	2014 1960	3	0	3	0
Southern Methodist	1966	1966	1	1	0	0
Southern Mississippi	1953	1996	5	3	2	0
Stanford	1978	1978	1	0	1	0
Stetson	1934	1934	1	1	0	0
Syracuse	1989	1989	1	0	1	0
Temple	1946	1989	4	4	0	0
Tennessee Tennessee Tech	1899 1943	2014 2009	44 2	21 2	21	2
Texas	1943	1984	4	1	3	0
Texas A&M	1950	2009	5	2	3	0
Texas Christian	1941	1988	3	3	0	0
Texas Tech	1964	1996	3	3	0	0
Troy	2007	2014	2	2	0	0
Tulane Tulsa	1919 1946	1985	25 2	14 2	10 0	1
		1960				
UAB U.C.L.A.	2003 1943	2006 1983	2 2	2 2	0	0
Utah State	1943	1999	1	1	0	0
Vanderbilt	1893	2014	75	54	19	2
Villanova	1953	1953	1	1	0	0
Virginia	1897	2000	19	9	7	3
Virginia Military	1943	1978	4	4	0	0
Virginia Tech	1931	2006	3	2	1	0
Wake Forest	1943	1979	3	1	2	0
Western Carolina	1991 2006	2007 2006	2 1	2	0	0
Western Kentucky West Virginia	2005	2005	1	0	1	0
William & Mary	1988	1988	1	1	0	0
Wisconsin	1997	2004	2	2	Ö	Ö
Wofford	1894	1896	3	3	0	0
Wyoming	1998	1998	1	1	0	0
Yale	1923	1934	11	6	5	0
		*formerly	Mississi	ppi A&	M (19	14)

2015 GEORGIA BULLDOGS





1892 - (1-1-0)Coach: Dr. Charles Herty Capt.: A. O. Halsey, HB

1/30	50	Mercer	0Athens
2/20	0	Auburn	10Atlanta

1893 (2-2-1) Coach: Ernest Brown Capt.: George Butler, QB

11/4	6	Georgia Tech	28 Athens
11/7	0	Vanderbilt	35 Nashville, TN
11/30	0	Savannah AC	0Savannal
12/1	24	Augusta AC	0 Augusta
12/9	22	Furman	8 Augusta

1894 (5-1-0) Coach: Robert Winston Capt.: George Butler, QB

10/29	8	Sewanee	12 Athens
11/3	40	S. Carolina	0Columbia,SC
11/10	10	Wofford	0 Spartanburg, SC
11/17	66	Augusta AC	0 Augusta
11/24	10	Auburn	8Atlanta
11/29	22	Savannah AC	0Savannah

1895 (3-4-0) Coach: Glenn Warner Capt.: H. W. Stubbs, FB

10/19 3	1 Wofford	0 Athens
10/26	N. Carolina	6Atlanta
10/31	N. Carolina	10Atlanta
11/9 30) Alabama	6Columbus
11/18 2	2 Sewanee	0Atlanta
11/23) Vanderbilt	6 Nashville, TN
11/28	6 Auburn	16Atlanta

1896 (4-0-0) Coach: Glenn Warner Capt.: R. B. Nally, HB

10/24	26	Wofford	0 Spartanburg, SC
10/31	24	N. Carolina	16Atlanta
11/9	26	Sewanee	0 Athens
11/26	12	Auburn	6Atlanta

1897 (2-1-0) Coach: Charles McCarthy Capt.: William B. Kent, T

10/9	24	Clemson	0 Athens
10/23	28	Georgia Tech	0 Athens
10/30	4	Virginia	17Atlanta

1898 (4-2-0) Coach: Charles McCarthy Capt.: H. S. Walden, T

10/8	20	Clemson	8 Athens
10/15	14	Atlanta AC	0 Athens
10/22	15	Georgia Tech	0Athens
10/29	4	Vanderbilt	0Atlanta
11/12	0	N. Carolina	44Macon
11/24	17	Auburn	18Atlanta

1899 (2-3-1) Coach: Gordon Saussy Capt.: W. A. Ritchie, T

•	. apa::	, .
11	Clemson	0 Athens
0	Sewanee	12Atlanta
33	Georgia Tech	0 Athens
0	Tennessee	5 Knoxville, TN
0	Auburn	0Atlanta
0	North Carolina	5Atlanta
	11 0 33 0 0	0 Sewanee33 Georgia Tech0 Tennessee0 Auburn

1900 (2-4-0) Coach: E. E. Jones Capt.: F. K. McCutcheon, QB

10/13	12	Georgia Tech	0	Atlanta
10/20	5	S. Carolina	0	Athens
10/27	6	Sewanee	21	Atlanta
11/10	5	Clemson	39	Athens
11/17	0	N. Carolina	55Ral	eigh, NC
11/29	0	Auburn	44	Atlanta

1901 (1-5-2) Coach: Billy Reynolds Capt.: F. M. Ridley, E

10/12 10	0	S. Carolina	5 Augusta
10/19	0	Vanderbilt	47 Nashville, TN
10/21	0	Sewanee	47 Sewanee, TN
10/26	5	Clemson	29 Athens
11/2	0	N. Carolina	27Atlanta
11/9	0	Alabama	0Montgomery, AL
11/15	6	Davidson	16 Athens
11/28	0	Auburn	0Atlanta

1902 (4-2-1) Coach: Billy Reynolds Capt.: F. M. Ridlev. E

	•	- ap	
10/18	11	Furman	0 Athens
10/25	0	Georgia Tech	0Atlanta
11/1	5	Alabama	0Birmingham, AL
11/8	0	Clemson	36Clemson, SC
11/14	27	Davidson	0 Athens
11/18	0	Sewanee	11Atlanta
11/27	12	Auburn	5Atlanta

1903 (3-4-0) Coach: M. M. Dickinson Capt.: Harold Ketron, C

10/10	0	Clemson	29 Athens
10/17	0	S. Carolina	17 Athens
10/24	38	Georgia Tech	0Atlanta
10/31	0	Vanderbilt	33 Athens
11/7	5	Tennessee	0 Knoxville, TN
11/14	0	Savannah	6Savannah
11/26	22	Auburn	13Atlanta

1904 (1-5-0) Coach: Charles A. Barnard Capt.: H. I. Killorain, FB

10/15	52	Florida	0Macon
10/22	0	Clemson	10Clemson, SC
10/26	0	S. Carolina	2Columbia, SC
11/5	5	Alabama	16Tuscaloosa, AL
11/12	6	Georgia Tech	23Atlanta
11/24	5	Auburn	17Macon

1905 (1-5-0) Coach: M. M. Dickinson Capt.: Dan Sage, HB

10/3	0	Cumberland	39 Athens
10/21	0	Clemson	35 Athens
11/4	0	Alabama	36Birmingham, AL
11/11	16	Dahlonega	12 Athens
11/18	0	Georgia Tech	46Atlanta
11/30	0	Auburn	29Macon

1906 (2-4-1) Coach: W. S. Whitney Capt.: J. D. Lowndes, QB

10/13	0	Davidson	15	Athens
10/20	0	Clemson	6	Clemson, SC
11/3	55	Mercer	0	Macon
11/10	0	Georgia Tech	17	Atlanta
11/21	0	Tennessee	0	Athens
11/29	4	Auburn	0	Macon
12/1	0	Savannah AC	12	Savannah

1907 (4-3-1) Coach: W. S. Whitney Capt.: Kyle Smith, HB

	Capt Kyle Sillitii, HD				
10/5	57	Dahlonega	0Athens		
10/12	0	Tennessee	15 Athens		
10/19	26	Mercer	6Macon		
10/26	0	Alabama	0 Montgomery, AL		
11/2	6	Georgia Tech	10Atlanta		
11/7	8	Clemson	0 Augusta		
11/11	0	Sewanee	16 Athens		
11/28	6	Auburn	0Macon		

1908 (5-2-1) Coach: Branch Bocock Cant : Horman Dol aPorrioro G

Ca	pι.	. nemian	DeLareniere, G
10/10	16	Dahlonega	0 Athens
10/17	29	S. Carolina	6 Athens
10/24	0	Tennessee	10 Knoxville, TN
10/31	11	Mercer	0Macon
11/5	8	Clemson	0 Augusta
11/14	6	Alabama	6. Birmingham, AL
11/20	2	Davidson	0 Athens
11/26	0	Auburn	23Montgomery,AL
	10/10 10/17 10/24 10/31 11/5 11/14 11/20	10/10 16 10/17 29 10/24 0 10/31 11 11/5 8 11/14 6 11/20 2	10/10 16 Dahlonega 10/17 29 S. Carolina 10/24 0 Tennessee 10/31 11 Mercer 11/5 8 Clemson 11/14 6 Alabama 11/20 2 Davidson

1909 (1-4-2) Coach: J. Coulter Capt.: Hugh Bostwich, FB

•	/u	pu Hugh L	ostwich, i b
10/9	0	Citadel	0 Charleston, SC
10/16	0	Davidson	0 Athens
10/23	3	Tennessee	0 Knoxville, TN
10/30	0	Alabama	14Atlanta
11/10	0	Clemson	5 Augusta
11/20	6	Georgia Tech	12Atlanta
11/25	5	Auburn	16 Montgomery, AL

1910 (6-2-1) Coach: W. A. Cunningham Capt.: Omer W. Franklin, G-T

U	apı	Oillei vv.	i rankiin, G-i
10/1	101	Locust Grove	0Athens
10/8	79	Gordon	0Athens
10/15	22	Alabama	0Birmingham, AL
10/22	35	Tennessee	5 Athens
10/29	21	Mercer	0Athens
11/5	12	Sewanee	15 Sewanee, TN
11/10	0	Clemson	0 Augusta
11/19	11	Georgia Tech	6Atlanta
11/24	0	Auburn	26Savannah

1911 (7-1-1) Coach: W. A. Cunningham Capt.: George Woodruff, QB

_	~ [,
9/30	51	Ala. Presb.	0 Athens
10/7	38	S. Carolina	0 Athens
10/14	11	Alabama	3Birmingham, AL
10/21	12	Sewanee	3 Athens
10/28	8	Mercer	5 Athens
11/4	0	Vanderbilt	17 Nashville, TN
11/7	22	Clemson	0 Augusta
11/18	5	Georgia Tech	0Atlanta
11/29	0	Auburn	0Savannah

1912 (6-1-1) Coach: W. A. Cunningham Capt.: D. R. Peacock, G

10/5	33	Chattanooga	0 Athens
10/12	33	Citadel	0 Athens
10/19	0	Vanderbilt	46Atlanta
10/26	13	Alabama	9Columbus
11/2	13	Sewanee	13 Athens
11/7	27	Clemson	6 Augusta
11/16	20	Georgia Tech	0Atlanta
11/28	12	Auburn	6 Athens

1913 (6-2-0) Coach: W. A. Cunningham Capt.: Bob McWhorter, HB

10/4 108	Ala. Presb.	0 Athens
10/11 51	Dahlonega	0 Athens
10/18 20	Alabama	0Birmingham, AL
10/25 6	Virginia	13Atlanta
11/1 19	North Carolina	6 Athens
11/6 18	Clemson	15 Augusta
11/15 14	Georgia Tech	0Atlanta
11/22 7	Auburn	21 Atlanta

1914 (3-5-1) Coach: W. A. Cunningham Capt.: Dave Paddock, QB

9/26	81	Dahlonega	0 Athens
10/3	13	Citadel	0 Athens
10/10	7	Sewanee	6 Sewanee. TN

10/17	6	N. Carolina	41Atlanta
10/24	0	Virginia	28 Charlottesville, VA
10/31	0	Miss. A&M	9 Athens
11/7	13	Clemson	35 Athens
11/14	0	Georgia Tech	7Atlanta
11/21	0	Auburn	0Atlanta

1915 (5-2-2) Coach: W. A. Cunningham Capt.: J. G. Henderson, 0

,	Capt J. G. nenderson, C							
9/25	79	Newberry	0 Athens					
10/1	64	Dahlonega	0 Athens					
10/9	6	Chattanooga	6 Chattanooga,TN					
10/16	39	Citadel	0 Charleston, SC					
10/23	7	Virginia	9 Athens					
10/30	0	Auburn	12 Athens					
11/6	37	Florida	0 Jacksonville, FL					
11/13	0	Georgia Tech	0Atlanta					
11/25	13	Clemson	0 Athens					

1916 (6-3-0) Coach: W. A. Cunningham Capt.: T. A. Thrash, T

9/30	6	Citadel	0 Athens
10/7	26	Clemson	0 Anderson, SC
10/14	21	Florida	0 Athens
10/21	13	Virginia	7Charlottesville,VA
10/28	3	Navy	27Annapolis, MD
11/4	0	Auburn	3Columbus
11/11	49	Furman	0 Athens
11/18	0	Georgia Tech	21 Athens
11/30	3	Alabama	0. Birmingham, AL

(1917-1918) - no games

1919 (4-2-3) Coach: W. A. Cunningham Capt.: Artie Pew. T

Capt At the Few, 1					
10/4	28	Citadel	0 Athens		
10/11	14	S. Carolina	0 Athens		
10/18	13	Sewanee	0 Athens		
10/25	16	Florida	0 Tampa, FL		
11/1	0	Auburn	7Columbus		
11/7	7	Virginia	7 Athens		
11/15	7	Tulane	7 Augusta		
11/22	0	Alabama	6Atlanta		
11/27	0	Clemson	0 Athens		

1920 (8-0-1) SOUTHERN INTERCOLLEGIATE ATHLETIC ASSN. CHAMPIONS Coach: H. J. Stegeman Capt.: A. M. Day, C

10/2	40	Citadel	0Athens
10/9	37	S. Carolina	0 Columbia, SC
10/16	7	Furman	0Greenville, SC
10/23	27	Oglethorpe	3 Atlanta
10/30	7	Auburn	0Columbus
11/6	0	Virginia	0.Charlottesville,VA
11/13	56	Florida	0Athens
11/20	21	Alabama	14 Atlanta
11/25	55	Clemson	0Athens

1921 (7-2-1) Coach: H. J. Stegeman Capt.: Owen Reynolds, E

	υa	pt Owen	iteyiioida, E
10/1	28	Mercer	0 Athens
10/8	27	Furman	7 Athens
10/15	7	Harvard	10Cambridge, MA
10/22	14	Oglethorpe	0 Athens
10/29	7	Auburn	0Columbus
1/5	21	Virginia	0 Athens
1/12	7	Vanderbilt	7 Nashville, TN
1/19	22	Alabama	0Atlanta
1/24	28	Clemson	0 Athens
1/26	0	Dartmouth	7Atlanta







1922 (5-4-1) Coach: H. J. Stegeman Capt.: Hugh Whelchel, G

9/23	82	Newberry	13 Athens
9/30	41	Mercer	0 Athens
10/7	0	Chicago	20Chicago, IL
10/14	7	Furman	0Greenville, SC
10/21	7	Tennessee	3 Athens
10/27	26	Oglethorpe	6 Athens
11/4	3	Auburn	7Columbus
11/11	6	Virginia	6Charlottesville,VA
11/18	0	Vanderbilt	12 Athens
11/25	6	Alabama	10. Montgomery, AL

1923-(5-3-1) Coach: George Woodruff Capt.: Joe Bennett, T

9/29	7	Mercer	0 Athens
10/6	20	Oglethorpe	6 Athens
10/13	0	Yale	40 New Haven, CT
10/20	17	Tennessee	0 Knoxville, TN
11/3	7	Auburn	0Columbus
11/10	13	Virginia	0 Athens
11/17	7	Vanderbilt	35 Nashville, TN
11/24	0	Alabama	36. Montgomery, AL
12/1	3	Centre	3 Athens

1924 (7-3-0) Coach: George Woodruff Capt.: John Fletcher, E

9/27	26	Mercer	7 Athens
10/4	18	S. Carolina	0 Athens
10/11	6	Yale	7New Haven, CT
10/18	23	Furman	0 Augusta
10/25	3	Vanderbilt	0Nashville, TN
11/1	33	Tennessee	0 Athens
11/8	7	Virginia	0.Charlottesville, VA
11/15	6	Auburn	0Columbus
11/27	0	Alabama	33. Birmingham, AL
11/29	7	Centre	14 Danville, KY

1925 (4-5-0) Coach: George Woodruff Capt.: Ralph Thompson. E

,	Jap	ı Kaipii i	nompson, E
9/26	32	Mercer	0Macon
10/3	6	Virginia	7 Athens
10/10	7	Yale	35 New Haven, CT
10/17	21	Furman	0 Augusta
10/24	26	Vanderbilt	7 Athens
10/31	7	Tennessee	12 Knoxville, TN
11/7	34	Auburn	0Columbus
11/14	0	Georgia Tech	3Atlanta
11/26	0	Alabama	27. Birmingham, AL

1926 (5-4-0) Coach: George Woodruff Capt.: George Morton, HB

,	vap	ii George	William, Tib
9/25	20	Mercer	0 Athens
10/2	27	Virginia	7. Charlottesville, VA
10/9	0	Yale	19New Haven, CT
10/16	7	Furman	14 Athens
10/23	13	Vanderbilt	14 Nashville, TN
10/30	32	Florida	9 Athens
11/6	16	Auburn	6Columbus
11/13	14	Georgia Tech	13Atlanta
11/25	6	Alabama	33.Birmingham, AL

1927 (9-1-0) NATIONAL CHAMPIONS# Coach: George Woodruff Capt.: Chick Shiver, E

10	0/1	32	Virginia	0 Athens		
10	9/8	14	Yale	10 New Haven, CT		
10	0/15	32	Furman	0 Athens		
10	0/22	33	Auburn	3Columbus		
10	0/29	31	Tulane	0.New Orleans, LA		
1	1/5	28	Florida	0 Jacksonville, FL		
1	1/12	32	Clemson	0 Athens		
1	1/19	26	Mercer	7 Athens		
1	1/24	20	Alabama	6. Birmingham, AL		
1:	2/3	0	Georgia Tech	12Atlanta		
#.	#Poling, Boand polls					

1928 (4-5-0) Coach: Harry Mehre Capt.: Glenn Lautzenhiser, T

10/6	52	Mercer	0 Athens
10/13	6	Yale	21New Haven, CT
10/19	7	Furman	0 Athens
10/27	20	Tulane	14 Athens
11/3	13	Auburn	0Columbus
11/10	6	Florida	26Savannah
11/17	12	LSU	13 Athens
11/29	0	Alabama	19. Birmingham, AL
12/8	6	Georgia Tech	20Atlanta

1929 (6-4-0) Coach: Harry Mehre Capt.: Joe Boland, C

		- up	
9/28	7	Oglethorpe	13 Athens
10/5	27	Furman	0 Athens
10/12	15	Yale	0 Athens
10/19	19	N. Carolina	12 Chapel Hill, NO
10/26	6	Florida	18 Jacksonville, FI
11/1	15	Tulane	21 Columbus
11/9	19	NYU	27New York, NY
11/15	24	Auburn	0 Athens
11/28	12	Alabama	0. Birmingham, AI
12/7	12	Georgia Tech	6 Athens

1930 (7-2-1) Coach: Harry Mehre Capt.: Herbert Maffett, E

9/27	31	Oglethorpe	6 Athens
10/4	51	Mercer	0 Athens
10/11	18	Yale	14New Haven, CT
10/18	26	N. Carolina	0 Athens
10/25	39	Auburn	7Columbus
11/1	0	Florida	0Savannah
11/8	7	NYU	6New York, NY
11/15	0	Tulane	25New Orleans,LA
11/27	0	Alabama	13. Birmingham, AL
12/6	13	Georgia Tech	0Atlanta

1931 (8-2-0) Coach: Harry Mehre Capt.: Austin Downs, QB

10/3	40	VPI	0 Athens
10/10	26	Yale	7New Haven, CT
10/17	32	N. Carolina	7Chapel Hill, NC
10/24	9	Vanderbilt	0 Athens
10/31	33	Florida	6Gainesville, FL
11/7	7	NYU	6New York, NY
11/14	7	Tulane	20 Athens
11/21	12	Auburn	6Columbus
11/28	35	Georgia Tech	6 Athens
12/12	0	Southern Cal	60. Los Angeles, CA

1932 (2-5-2) Coach: Harry Mehre Capt.: Vason McWhorter, C

10/1	6	VPI	7 Athens
10/8	25	Tulane	34.New Orleans, LA
10/15	6	N. Carolina	6 Athens
10/22	6	Vanderbilt	12 Nashville, TN
10/29	33	Florida	12 Athens
11/5	7	NYU	13New York, NY
11/11	32	Clemson	18Clemson, SC
11/19	7	Auburn	14Columbus
11/26	0	Georgia Tech	0Atlanta

1933 (8-2-0, 3-1 SEC) Coach: Harry Mehre Capt.: Graham Batchelor, E

	9/30	20	N.C. State	10 Athens
1	10/7	26	Tulane	13 Athens
1	10/14	30	N. Carolina	0Chapel Hill, NC
1	10/20	13	Mercer	12Macon
1	10/28	25	NYU	0 Athens
1	11/4	14	Florida	0 Jacksonville, FL
1	11/11	7	Yale	0New Haven, CT
1	11/18	6	Auburn	14Columbus
1	11/25	7	Georgia Tech	6Atlanta
1	12/2	0	Southern Cal	31 Los Angeles, CA

1934 (7-3-0, 3-2 SEC) Coach: Harry Mehre Capt.: Charlie Tubyville, E

9/29	42	Stetson	0 Athens
10/6	7	Furman	2Greenville, SC
10/13	0	N. Carolina	14 Athens
10/20	6	Tulane	7.New Orleans, LA
10/27	6	Alabama	26. Birmingham, AL
11/3	14	Florida	0 Jacksonville, FL
11/10	14	Yale	7New Haven, CT
11/17	27	NC State	0 Athens
11/24	18	Auburn	0Columbus
12/1	7	Georgia Tech	0 Athens

1935 (6-4-0, 2-4 SEC) Coach: Harry Mehre Capt.: John McKnight, C and John Bond, HB

9/28	31	Mercer	0 Athens
10/5	40	Chattanooga	0. Chattanooga, TN
10/12	31	Furman	7 Athens
10/19	13	NC State	0Raleigh, NC
10/26	7	Alabama	17 Athens
11/2	7	Florida	0 Jacksonville, FL
11/9	26	Tulane	13.New Orleans, LA
11/16	0	LSU	13 Athens
11/23	7	Auburn	19Columbus
11/30	7	Georgia Tech	19Atlanta

1936 (5-4-1, 3-3 SEC) Coach: Harry Mehre Capt.: J.C. Hall, G Harry Harman, G

			, -
9/26	15	Mercer	6 Athens
10/3	13	Furman	0 Athens
10/10	7	LSU	47.Baton Rouge, LA
10/17	6	Rice	13 Athens
10/24	13	Auburn	20 Columbus
10/31	0	Tennessee	46 Athens
11/7	26	Florida	8 Jacksonville, FI
11/14	12	Tulane	6.New Orleans, LA
11/21	7	Fordham	7New York, NY
11/28	16	Georgia Tech	6 Athens

1937 (6-3-2. 1-2-2 SEC) Coach: Harry Mehre Capt.: Bill Hartman, FB

9/25	60	Oglethorpe	0 Athens
10/2	13	S. Carolina	7Columbia, SC
10/9	14	Clemson	0 Athens
10/16	6	Holy Cross	7Boston, MA
10/23	19	Mercer	0 Athens
10/30	0	Tennessee	32 Knoxville, TN
11/6	0	Florida	6 Jacksonville, FL
11/13	7	Tulane	6 Athens
11/20	0	Auburn	0Columbus
11/27	6	Georgia Tech	6Atlanta
12/10	26	Miami	0 Miami, FL *

1938 (5-4-1, 1-2-1 SEC) Coach: Joel Hunt Capt.: Quinton Lumpkin, C

·	apı	Quilitoi	i Lumpkin, O
9/24	20	Citadel	12 Athens
10/1	7	S. Carolina	6Columbia, SC
10/7	38	Furman	7 Athens
10/15	28	Mercer	19 Athens
10/22	6	Holy Cross	29 Worcester, MA
11/5	19	Florida	6 Jacksonville, FL
11/12	6	Tulane	28.New Orleans, LA
11/19	14	Auburn	23Columbus
11/26	0	Georgia Tech	0 Athens
12/2	7	Miami	13 Miami, FL*

1939 (5-6-0, 1-3 SEC) Coach: Wallace Butts Capt.: Vassa Cate, HB

		Citadel	0 Athen
10/7	0	Furman	20 Greenville, SC
10/14	0	Holy Cross	13 Athen

10/21	6	Kentucky	13Louisville, KY
10/28	13	NYU	14New York, NY
11/3	16	Mercer	9 Athens
11/11	6	Florida	2 Jacksonville,FL
11/18	33	S. Carolina	7 Athens
11/25	0	Auburn	7Columbus
12/2	0	Georgia Tech	13Atlanta
12/8	13	Miami	0 Miami, FL *

1940 (5-4-1, 2-3-1 SEC) Coach: Wallace Butts Capt.: James Skipworth, E

			- · · · · · · · · · · · · · · · · · · ·
9/27	53	Oglethorpe	0Atlanta*
10/5	33	S. Carolina	2Columbia, SC
10/12	14	Ole Miss	28 Athens
10/19	13	Columbia	19New York, NY
10/25	7	Kentucky	7 Athens*
11/2	14	Auburn	13Columbus
11/9	13	Florida	18 Jacksonville, FL
11/16	13	Tulane	21 New Orleans, LA
11/30	21	Georgia Tech	19 Athens
12/6	28	Miami	7 Miami, FL*

1941 (9-1-1, 3-1-1 SEC) Coach: Wallace Butts

	Capt.: Heyward Allen, HB							
9/27	81	Mercer	0Macon					
10/4	34	S. Carolina	6 Athens*					
10/10	14	Ole Miss	14 Athens*					
10/18	7	Columbia	3New York, NY					
10/25	14	Alabama	27. Birmingham, AL					
11/1	7	Auburn	0Columbus					
11/8	19	Florida	3 Jacksonville, FL					
11/15	47	Centre	6 Athens					
11/22	35	Dartmouth	0 Athens					
11/29	21	Georgia Tech	0Atlanta					
ORANGE BOWL								
1/1/42	40	TCU	26 Miami, FL					

1942 (11-1-0, 6-1 SEC) NATIONAL CHAMPIONS# SEC CHAMPIONS

Coach: Wallace Butts Capt.: Frank Sinkwich, HB & FB

			- ,
9/19	7	Kentucky	6Louisville, KY
9/25	14	Jax NAS	0Macon
10/3	40	Furman	7 Athens
10/10	48	Ole Miss	13 Memphis, TN
10/17	40	Tulane	0 Athens
10/24	35	Cincinnati	13 Cincinnati, OH
10/31	21	Alabama	10Atlanta
11/7	75	Florida	0 Jacksonville, FL
11/14	40	Chattanooga	0Chattanooga,TN
11/21	13	Auburn	27Columbus
11/28	34	Georgia Tech	0Athens
		ROSE B	OWL
1/1/43	3 9	UCLA	0 Pasadena, CA
#con	sens	sus	

1943 (6-4-0, 0-3 SEC) Coach: Wallace Butts Capt.: Mike Castronis, G

	Ca	pt.: wiike C	astronis, G
9/17	25	Presbyterian	7 Athens*
9/25	27	LSU	34Baton Rouge, LA
10/1	67	Tenn. Tech	0 Athens*
10/8	7	Wake Forest	0 Athens*
10/16	7	Daniel Field	18 Augusta
10/23	6	LSU	27 Columbus
10/29	39	Howard	0 Athens*
11/5	40	Presbyterian	12 Athens*
11/13	46	VMI	7Atlanta
11/27	0	Georgia Tech	48 Atlanta

*denotes night game

2015 GEORGIA



1944 (7-3-0, 4-2 SEC) **Coach: Wallace Butts** Capt.: Billy Rutland, HB

9/29	7	Wake Forest	14 Athens*
10/6	67	Presbyterian	0 Athens*
10/13	13	Kentucky	12 Athens*
10/20	53	Daniel Field	6 Athens*
10/28	7	LSU	15Atlanta
11/4	14	Alabama	7. Birmingham, AL
11/11	38	Florida	12 Jacksonville, FL
11/18	49	Auburn	13 Columbus
11/24	21	Clemson	7 Athens
12/2	0	Georgia Tech	44Athens

1945 (9-2-0, 4-2 SEC) Coach: Wallace Butts Capt.: Charles Eaves, G

9/22	49	Murray State	0 Athens
9/29	20	Clemson	0 Athens
10/5	27	Miami	21 Miami, FL*
10/13	48	Kentucky	6 Lexington, KY*
10/20	0	LSU	32 Athens
10/27	14	Alabama	28. Birmingham, AL
11/3	34	Chattanooga	7Chattanooga,TN
11/10	34	Florida	0 Jacksonville, FL
11/17	35	Auburn	0Columbus
12/1	33	Georgia Tech	0Atlanta
		OIL BO	OWL
1/1/46	20	Tulsa	6Houston, TX

1946 (11-0-0, 5-0 SEC) **NATIONAL CHAMPIONS# SEC CHAMPIONS** Coach: Wallace Butts Capt.: Charley Trippi, HB

Clemson	12 Athens*
Temple	7. Philadelphia, PA*
Kentucky	13 Athens*
Okla. A&M	13 Athens
Furman	7Greenville, SC
Alabama	0 Athens
Florida	14 Jacksonville, FL
Auburn	0Columbus
Chattanooga	27Chattanooga,TN
Georgia Tech	7 Athens
SUGAR	BOWL
N. Carolina	10. New Orleans, LA
	Temple Kentucky Okla. A&M Furman Alabama Florida Auburn Chattanooga Georgia Tech SUGAR

1947 (7-4-1. 3-3 SEC) Coach: Wallace Butts Capt.: Dan Edwards, E

#Williamson poll

9/19	13	Furman	7 Athens*
9/27	7	N. Carolina	14Chapel Hill, NC
10/4	35	LSU	19 Athens
10/11	0	Kentucky	26 Lexington, KY*
10/18	20	Okla. A&M	7Stillwater, OK
10/25	7	Alabama	17 Athens
10/31	21	Clemson	6 Athens*
11/8	34	Florida	6 Jacksonville, FL
11/15	28	Auburn	6Columbus
11/22	27	Chattanooga	0Chattanooga,TN
11/29	0	Georgia Tech	7Atlanta
		GATOR	BOWL

1/1/48 20 Maryland 20.. Jacksonville, FL 1948 (9-2-0, 6-0 SEC)

SEC CHAMPIONS Coach: Wallace Butts Capt.: Weyman Sellers, E and Bernie Reid. G

		una Denni	, itola, o
9/25	14	Chattanooga	7 Athens
10/2	14	N. Carolina	21 Athens
10/9	35	Kentucky	12 Athens
10/16	22	LSU	0Baton Rouge,LA*
10/22	42	Miami	21 Miami, FL*
10/30	35	Alabama	0. Birmingham, AL
11/6	20	Florida	12 Jacksonville, FL
11/13	42	Auburn	14Columbus
11/20	33	Furman	0 Athens
11/27	21	Georgia Tech	13 Athens
		ORANGE	BOWL
1/1/49	28	Texas	41 Miami, FL

1949 (4-6-1, 1-4-1 SEC) **Coach: Wallace Butts** Capt.: Porter Payne, G

9/16	25	Furman	0 Athens*
9/23	42	Chattanooga	6 Athens*
10/1	14	N. Carolina	21 Chapel Hill, NC
10/8	0	Kentucky	25 Lexington, KY*
10/14	7	LSU	0 Athens*
10/21	9	Miami	13 Miami, FL*
10/29	7	Alabama	14Athens
11/5	7	Florida	28 Jacksonville, FL
11/12	40	Duquesne	0Athens
11/19	20	Auburn	20Columbus
11/26	6	Georgia Tech	7Atlanta

1950 (6-3-3, 3-2-1 SEC) Coach: Wallace Butts Cant · Mike Merola F

Capt Wilke Weldia,				
9/23	27	Maryland	7 Athens	
9/29	7	St. Mary's	7San Fran., CA*	
10/7	0	N. Carolina	0 Athens	
10/14	27	Miss. State	0 Athens	
10/21	13	LSU	13 Baton Rouge,LA*	
10/27	19	Boston Coll.	7Boston, MA*	
11/4	7	Alabama	14. Birmingham, AL	
11/11	6	Florida	0 Jacksonville, FL	
11/18	12	Auburn	10Columbus	
11/25	40	Furman	0 Athens	
12/2	0	Georgia Tech	7 Athens	
		PRESIDENT	TIAL CUP	
12/9	20	Texas A&M	40 College Park.MD	

1951 (5-5, 2-4 SEC) **Coach: Wallace Butts** Capt.: Claude Hipps, HB

	capair ciadac imppo, iib				
9/22	33	G. Washingto	n 0 Athens ³		
9/29	28	N. Carolina	16Chapel Hill, NO		
10/6	0	Miss. State	6 Starkville, MS		
10/13	7	Maryland	43 Athens ³		
10/20	0	LSU	7 Athens ³		
10/27	35	Boston Coll.	28 Athens		
11/3	14	Alabama	16 Athens		
11/10	7	Florida	6 Jacksonville, FI		
11/17	46	Auburn	14Columbus		
12/1	6	Georgia Tech	48Atlanta		

1952 (7-4, 4-3 SEC) **Coach: Wallace Butts** Capt.: Robert West, E

9/20	19	Vanderbilt	7 Nashville, TN
9/27	21	Tulane	16New Orleans, LA
10/4	49	N.C. State	0 Athens
10/11	0	Maryland	37 Athens
10/18	27	LSU	14Baton Rouge, LA*
10/25	0	Florida	30 Jacksonville, FL
11/1	19	Alabama	34Birmingham, AL
11/8	34	Penn	27Philadelphia
11/15	13	Auburn	7Columbus
11/29	9	Georgia Tech	23 Athens
12/5	35	Miami	13 Miami, FL*

1953 (3-8-, 1-5 SEC) **Coach: Wallace Butts**

Capt.: Zeke Bratkowski, QB

9/19	32	Villanova	19 Philadelphia, PA
9/26	16	Tulane	14Athens
10/3	12	Texas A&M	14 Dallas, TX
10/10	13	Maryland	40College Park, MD
10/17	6	LSU	14Athens
10/24	27	N. Carolina	14 Athens
10/31	12	Alabama	33 Athens
11/7	7	Florida	21 Jacksonville, FL
11/14	18	Auburn	39Columbus
11/21	0	Miss. Sou.	14 Jackson, MS
11/28	12	Georgia Tech	28Atlanta

1954 (6-3-1, 3-2-1 SEC) Coach: Wallace Butts Capt.: Joe O'Malley, E

9/18	14 Florida State	0Tallahassee, FL3
9/25	14 Clemson	7Athen
10/2	0 Texas A&M	6Athen

10/9	21	N. Carolina	7Chapel Hill, NC
10/16	16	Vanderbilt	14Athens
10/23	7	Tulane	0.New Orleans, LA
10/30	0	Alabama	0. Birmingham, AL
11/6	14	Florida	13 Jacksonville, FL
11/13	0	Auburn	35Columbus
11/27	3	Georgia Tech	7 Athens

1955 (4-6, 2-5 SEC) Coach: Wallace Butts Cant : Bobby Garrard EB

	·aμ	iii bobby	Garraru, FD
9/17	13	Ole Miss	26Atlanta,*
9/24	14	Vanderbilt	13 Athens
10/1	7	Clemson	26Clemson, SC
10/8	28	N. Carolina	7 Athens
10/15	47	Florida State	14 Tallahassee, FL*
10/22	0	Tulane	14 Athens
10/29	35	Alabama	14 Athens
11/5	13	Florida	19 Jacksonville, FL
11/12	13	Auburn	16Columbus
11/26	3	Georgia Tech	21Atlanta

1956 (3-6-1, 1-6 SEC) Coach: Wallace Butts

Cap	ot.:	Knox Culpepper, Sr., FB		
9/22	0	Vanderbilt	14Nashville, TN*	
9/29	3	Florida State	0 Athens	
10/6	7	Miss. State	19 Athens	
10/13	26	N. Carolina	12Chapel Hill, NC	
10/19	7	Miami	7 Miami, FL*	
10/27	7	Kentucky	14 Athens	
11/3	16	Alabama	13. Birmingham, AL	
11/10	0	Florida	28Jackson ville, FL	

1957 (3-7, 3-4 SEC) Coach: Wallace Butts

0 Georgia Tech 35..... Athens

20Columbus

11/17 0 Auburn

	С	apt.: J.B.	Davis, HB
9/21	7	Texas	26Atlanta*
9/28	6	Vanderbilt	9 Athens
10/5	0	Michigan	26Ann Arbor, MI
10/11	13	Tulane	6. New Orleans, LA*
10/19	14	Navy	27Norfolk, VA*
10/26	33	Kentucky	14 Lexington, KY*
11/2	13	Alabama	14Athens
11/9	0	Florida	22 Jacksonville, FL
11/16	0	Auburn	6Columbus
11/30	7	Georgia Tech	0Atlanta

1958 (4-6, 2-4 SEC) Coach: Wallace Butts Capt.: Theron Sapp. FB

		Pt	oapp, . <u>o</u>
9/20	8	Texas	13Austin, TX*
9/27	14	Vanderbilt	$21Nashville, TN\ast$
10/4	14	S. Carolina	24 Athens
10/11	28	Florida State	13 Jacksonville, FL*
10/25	28	Kentucky	0 Athens
11/1	0	Alabama	12Tuscaloosa, AL
11/8	6	Florida	7 Jacksonville, FL
11/15	6	Auburn	21Columbus
11/22	76	The Citadel	0 Athens
11/29	16	Georgia Tech	3 Athens

1959 (10-1, 7-0 SEC) **SEC CHAMPIONS** Coach: Wallace Butts

Capt.: Don Soberdash, HB 9/19 17 Alabama Athens 3 9/26 21 Vanderbilt

10/3	14	S. Carolina	30 Columbia, SC
10/10	35	H. Simmons	6 Athens
10/17	15	Miss. State	0Atlanta*
10/24	14	Kentucky	7 Lexington, KY*
10/31	42	Florida State	0 Athens
11/7	21	Florida	10 Jacksonville, FL
11/14	14	Auburn	13 Athens
11/28	21	Georgia Tech	14Atlanta
		ORANGE	BOWL

1/1/60 14 Missouri 0...... Miami, FL

1960 (6-4, 4-3 SEC)

Coach: Wallace Butts Capt.: Francis Tarkenton, QB

9/1/	U	Alaballia	21. Dillilligham, AL
9/24	18	Vanderbilt	7Nashville, TN*
10/1	38	S. Carolina	6Athens
10/7	3	Southern Cal	10. Los Angeles, CA*
10/15	20	Miss. State	17 Athens
10/22	17	Kentucky	13 Lexington, KY*
10/29	45	Tulsa	7 Athens
11/5	14	Florida	22 Jacksonville, FL
11/12	6	Auburn	9 Auburn, AL
11/26	7	Georgia Tech	6 Athens

1961 (3-7, 3-4 SEC)

Coach: Johnny Griffith Capt.: Pete Case, LT

9/23	6	Alabama	32 Athens
9/30	0	Vanderbilt	21 Athens
10/7	17	S. Carolina	14 Athens
10/14	0	Florida State	3Tallahassee, FL*
10/21	10	Miss. State	7Atlanta*
10/28	16	Kentucky	15 Athens
11/3	7	Miami	32 Miami, FL*
11/11	14	Florida	21 Jacksonville, FL
11/18	7	Auburn	10 Athens
12/2	7	Georgia Tech	22Atlanta
_			

1962 (3-4-3, 2-2-2 SEC) Coach: Johnny Griffith

	(Capt.: Ray	Clark, E
/22	0	Alabama	35. Birmingham, AL*
/29	10	Vanderbilt	0Nashville, TN*
0/6	7	S. Carolina	7Columbia, SC*
0/13	24	Clemson	16Clemson, SC
0/20	0	Florida State	18 Athens
0/27	7	Kentucky	7 Athens
1/3	10	N. C. State	10 Athens
1/10	15	Florida	23 Jacksonville, FL
1/17	30	Auburn	21 Auburn, AL
2/1	6	Georgia Tech	37 Athens

1963 (4-5-1, 2-4 SEC) Coach: Johnny Griffith

Capt.: Billy Knowles, HB 9/21 32..... Athens 7 Alabama 20 VanderbiltAthens 9/28 7.....Athens 10/5 27 S. Carolina 10/12 7 Clemson 7.....Clemson, SC 10/18 31 Miami 14 Miami, FL* 10/26 17 Kentucky 14.....Lexington, KY 28...Chapel Hill, NC 11/2 7 N. Carolina 28 ...Cnaper r...., 21 .. Jacksonville, FL 11/9 14 Florida 11/16 0 Auburn 14.....Athens

1964 (7-3-1, 3-2 SEC) Coach: Vince Dooley

11/30 3 Georgia Tech 14......Atlanta

	Ca	pt.: Barry	Wilson, DE	
9/19	3	Alabama	31Tuscaloosa, AL*	
9/26	7	Vanderbilt	0Nashville, TN*	
10/3	7	S. Carolina	7Columbia, SC	
10/10	19	Clemson	7 Athens	
10/17	14	Florida State	17 Athens	
10/24	21	Kentucky	7 Athens	
10/31	24	N. Carolina	8 Athens	
11/7	14	Florida	7 Jacksonville, FL	
11/14	7	Auburn	14 Auburn, AL	
11/28	7	Georgia Tech	0 Athens	
SUN BOWL				
12/26	7	Texas Tech	0 El Paso, TX	

1965 (6-4, 2-3 SEC) Coach: Vince Dooley Cant : Doug McFalls DR

	Cap	n Doug	WICEALIS, DD
9/18	18	Alabama	17 Athens
9/25	24	Vanderbilt	10 Athens
10/2	15	Michigan	7Ann Arbor, MI
10/9	23	Clemson	9 Athens
10/16	3	Florida State	10Tallahassee, FL*
10/23	10	Kentucky	28 Lexington, KY*
10/30	47	N. Carolina	35Chapel Hill, NC
11/6	10	Florida	14 Jacksonville, FL
11/13	19	Auburn	21 Athens
11/27	17	Georgia Tech	7Atlanta







1966 (10-1, 5-0 SEC) **SEC CHAMPIONS** Coach: Vince Dooley Capt.: George Patton, T

		P	,, -
9/17	20	Miss. State	17 Jackson, MS*
9/24	43	VMI	7Roanoke, VA*
10/1	7	S. Carolina	0Columbia, SC*
10/8	9	Ole Miss	3 Athens
10/14	6	Miami	7 Miami, FL*
10/22	27	Kentucky	15 Athens
10/29	28	N. Carolina	3 Athens
11/5	27	Florida	10 Jacksonville, FL
11/12	21	Auburn	13 Auburn, AL
11/26	23	Georgia Tech	14 Athens
		COTTON	BOWL
12/31	24	SMU	9Dallas, TX

1967 (7-4, 4-2 SEC) Coach: Vince Dooley Capt.: Kirby Moore, QB

9/23	30	Miss. State	0 Athens		
9/30	24	Clemson	17Clemson, SC		
10/7	21	S. Carolina	0Athens		
10/14	20	Ole Miss	29 Jackson, MS*		
10/21	56	VMI	6Athens		
10/28	31	Kentucky	7 Lexington, KY*		
11/4	14	Houston	15Houston, TX*		
11/11	16	Florida	17 Jacksonville, FL		
11/18	17	Auburn	0 Athens		
11/25	21	Georgia Tech	14Atlanta		
LIBERTY BOWL					
12/16	7	N.C. State	14 Memphis TN		

1968 (8-1-2, 5-0-1 SEC) **NATIONAL CHAMPIONS# SEC CHAMPIONS Coach: Vince Dooley**

Capts.: Bill Stanfill, T; Brad Johnson (Off.); Mark Stewart (Def.)

9/14	17	Tennessee	17 Knoxville, TN	
9/28	31	Clemson	13 Athens	
10/5	21	S. Carolina	20Columbia, SC*	
10/12	21	Ole Miss	7 Athens	
10/19	32	Vanderbilt	6Athens	
10/26	35	Kentucky	14 Lexington, KY*	
11/2	10	Houston	10 Athens	
11/9	51	Florida	0 Jacksonville, FL	
11/16	17	Auburn	3 Auburn, AL	
11/30	47	Georgia Tech	8 Athens	
SUGAR BOWL				
1/1/69	2.	Arkansas	16 New Orleans LA*	

#Litkenhous Poll

1969 (5-5-1, 2-3-1 SEC) **Coach: Vince Dooley**

Cap	ts.:	Steve Greer, D	G; Daniei Lee (Det.)	
9/20	35	Tulane	0 Athens	
9/27	30	Clemson	0Clemson, SC	
10/4	41	S. Carolina	16 Athens	
10/11	17	Ole Miss	25 Jackson, MS	
10/18	40	Vanderbilt	8Nashville, TN*	
10/25	30	Kentucky	0 Athens	
11/1	3	Tennessee	17 Athens	
11/8	13	Florida	13 Jacksonville, FL	
11/15	3	Auburn	16 Athens	
11/29	0	Georgia Tech	6Atlanta	
SUN BOWL				
12/20	6	Nebraska	45 El Paso, TX	
	9/20 9/27 10/4 10/11 10/18 10/25 11/1 11/8 11/15 11/29	9/20 35 9/27 30 10/4 41 10/11 17 10/18 40 10/25 30 11/1 3 11/8 13 11/15 3 11/29 0	9/27 30 Clemson 10/4 41 S. Carolina 10/11 17 Ole Miss 10/18 40 Vanderbilt 10/25 30 Kentucky 11/1 3 Tennessee 11/8 13 Florida 11/15 3 Auburn 11/29 0 Georgia Tech	

1970 (5-5, 3-3 SEC) **Coach: Vince Dooley**

Capt.: Tommy Lyons, C; Charley Whittemore (Off.); Billy Darby (Def.)

9/19	14	Tulane	17New Orleans, LA*
9/26	38	Clemson	0 Athens
10/3	6	Miss. State	7 Jackson, MS
10/10	21	Ole Miss	31 Athens
10/17	37	Vanderbilt	3 Athens
10/24	19	Kentucky	3 Lexington, KY*

10/31	52	S. Carolina	34 Athens
11/7	17	Florida	24 Jacksonville, FL
11/14	31	Auburn	17 Auburn, AL
11/28	7	Georgia Tech	17 Athens

1971 (11-1, 5-1 SEC) **Coach: Vince Dooley**

Capt.: Royce Smith, OG; Kendall Keith (Off.); Mixon Robinson (Def.)

9/11	56	Oregon State	25 Athens		
9/18	17	Tulane	7 Athens		
9/25	28	Clemson	0Clemson, SC		
10/2	35	Miss. State	7Athens		
10/9	38	Ole Miss	7Jackson, MS		
10/16	24	Vanderbilt	0Nashville, TN*		
10/23	34	Kentucky	0Athens		
10/30	24	S. Carolina	0Columbia, SC*		
11/6	49	Florida	7 Jacksonville, FL		
11/13	20	Auburn	35 Athens		
11/25	28	Georgia Tech	24Atlanta*		
GATOR BOWL					

12/31 7 N. Carolina 3.. Jacksonville, FL

1972 (7-4, 4-3 SEC)

Coach: Vince Dooley Capts.: Robert Honeycutt, FB; Lynn Hunnicutt (Off.); Steve Sleek (Def.)

9/16	24	Baylor	14 Athens
9/23	13	Tulane	24 New Orleans, LA
9/30	28	N.C. State	22 Athens
10/7	7	Alabama	25 Athens
10/14	14	Ole Miss	13Jackson, MS
10/21	28	Vanderbilt	3 Athens
10/28	13	Kentucky	7Lexington, KY
11/4	0	Tennessee	14 Athens
11/11	10	Florida	7 Jacksonville, FL
11/18	10	Auburn	27 Auburn, AL
12/2	27	Georgia Tech	7 Athens

1973 (7-4-1, 3-4 SEC) Coach: Vince Dooley Capts.: Bob Burns. FLK: Mac McWhorter (Off.)

	9/15	7	Pittsburgh	7 Athens	
	9/22	31	Clemson	14 Athens	
	9/29	31	N.C. State	12 Athens	
	10/6	14	Alabama	28Tuscaloosa, AL	
	10/13	20	Ole Miss	0 Athens	
	10/20	14	Vanderbilt	18 Nashville, TN	
	10/27	7	Kentucky	12 Athens	
	11/3	35	Tennessee	31 Knoxville, TN	
	11/10	10	Florida	11 Jacksonville, FL	
	11/17	28	Auburn	14 Athens	
	12/1	10	Georgia Tech	3Atlanta	
PEACH BOWL					
	12/20	17	M1 1	16 Atlanta*	

1974 (6-6, 4-2 SEC) **Coach: Vince Dooley**

Capts.: Keith Harris, LB; Craig Hertwig (Off.); Abb Ansley (Def.)

9/14	48	Oregon State	35 Athens	
9/21	14	Miss. State	38Jackson, MS*	
9/28	52	S. Carolina	14 Athens	
10/5	24	Clemson	28Clemson, SC	
10/12	49	Ole Miss	0Athens	
10/19	38	Vanderbilt	31 Athens	
10/26	24	Kentucky	20Lexington, KY	
11/2	24	Houston	31 Athens	
11/9	17	Florida	16 Jacksonville, FL	
11/16	13	Auburn	17 Auburn, AL	
11/30	14	Georgia Tech	34 Athens	
TANGERINE BOWL				
12/21	10	Miami (Ohio)	21Orlando, FL*	

1975 (9-3, 5-1 SEC) Coach: Vince Dooley Capt.: Glynn Harrison, RB; David Schwak (Def.)

9/6	9 Pittsburgh	19	Athens

	0.00	•		
	9/20	28	Miss. State	6 Athens
1	9/27	28	S. Carolina	20 Columbia, SC*
	10/4	35	Clemson	7 Athens
	10/11	13	Ole Miss	28 Oxford, MS
	10/18	47	Vanderbilt	3 Nashville, TN
	10/25	21	Kentucky	13 Athens
	11/1	28	Richmond	24 Athens
	11/8	10	Florida	7 Jacksonville, FL
	11/15	28	Auburn	13 Athens
	11/27	42	Georgia Tech	26Atlanta*
			COTTON	BOWL
	1/1/76	10	Arkansas	31Dallas, TX*

1976 (10-2, 5-1 SEC) **SEC CHAMPIONS**

Coach: Vince Dooley Capts.: Ray Goff, QB; Kevin McLee (Off.); Dicky Clark (Def.)

l	9/11	36	California	24 Athen:
ı	9/18	41	Clemson	0Clemson, SC
l	9/25	20	S. Carolina	12 Athens
l	10/2	21	Alabama	0 Athens
ı	10/9	17	Ole Miss	21 Oxford, MS
l	10/16	45	Vanderbilt	0 Athens
			Kentucky	7 Lexington, KY
			Cincinnati	17 Athen
l	11/6	41	Florida	27 Jacksonville, FI
l	11/13	28	Auburn	0 Auburn, AI
l	11/27	13	Georgia Tech	10 Athen
l			SUGAR I	BOWL
ı	1/1/77	3	Pittsburgh	27 New Orleans I A

1977 (5-6, 2-4 SEC) Coach: Vince Dooley Capts.: Ben Zambiasi, LB; Ronnie Swoopes, Jeff Lewis (Def.); George Collins (Off)

9/10	27	Oregon	16 Athens
9/17	6	Clemson	7 Athens
9/24	15	S. Carolina	13 Columbia, SC*
10/1	10	Alabama	18 Tuscaloosa, AL
10/8	14	Ole Miss	13 Athens
10/15	24	Vanderbilt	13 Nashville, TN
10/22	0	Kentucky	33 Athens
10/29	23	Richmond	7 Athens
11/5	17	Florida	22 Jacksonville, FL
11/12	14	Auburn	33 Athens
11/26	7	Georgia Tech	16Atlanta
_			

1978 (9-2-1, 5-0-1 SEC) Coach: Vince Dooley

Capt.: Willie McClendon, TB Mark Hodge, Mack Guest (Off.); Ricky McBride, Steve Dennis (Def.) 9/16 16 Baylor

9/10	10	Dayioi	14Autciis
9/23	12	Clemson	0 Athens
9/30	10	S. Carolina	27 Columbia, SC*
10/7	42	Ole Miss	3 Athens
10/14	24	LSU	17. Baton Rouge, LA*
10/21	31	Vanderbilt	10 Athens
10/28	17	Kentucky	16 Lexington, KY*
11/4	41	VMI	3 Athens
11/11	24	Florida	22 Jacksonville, FL
11/18	22	Auburn	22 Auburn, AL
12/2	29	Georgia Tech	28 Athens
		BLUEBONN	ET BOWL
12/31	22	Stanford	25Houston, TX*

1979 (6-5, 5-1 SEC)

Coach: Vince Dooley Capts.: Gordon Terry, DE

9/15	21	Wake Forest	22 Athens
9/22	7	Clemson	12Clemson, SC
		S. Carolina	27 Athens
10/6	24	Ole Miss	21 Oxford, MS
10/13	21	LSU	14 Athens
10/20	31	Vanderbilt	10 Nashville, TN
		Kentucky	6 Athens
11/3	0	Virginia	31 Athens
11/10	33	Florida	10 Jacksonville, FL

11/17	13	Auburn	33	Athens
11/24	16	Georgia Tech	3	Atlanta

1980 (12-0, 6-0 SEC) NATIONAL CHAMPIONS# **SEC CHAMPIONS**

Coach: Vince Dooley Capt.: Frank Ros, LB; Nat Hudson (Off.); Jeff Hipp (Def.)

9/6	16	Tennessee	15 Knoxville, TN*
9/13	42	Texas A&M	0Athens
9/20	20	Clemson	16 Athens
9/27	34	TCU	3 Athens
10/11	28	Ole Miss	21 Athens
10/18	41	Vanderbilt	0Athens
10/25	27	Kentucky	0 Lexington, KY*
11/1	13	S. Carolina	10 Athens
11/8	26	Florida	21 Jacksonville, FL
11/15	31	Auburn	21 Auburn, AL
11/29	38	Georgia Tech	20 Athens
		SUGAR I	BOWL
1/1/81	17	Notre Dame	10.New Orleans, LA

1981 (10-2, 6-0 SEC) **SEC CHAMPIONS** Coach: Vince Dooley

Capts: Buck Belue, QB: Lindsay Scott. WP (Off). Stove Kelly DR (Def)

VV	т (OII.); Steve	Kelly, DB (Del.)	
9/5	44	Tennessee	0 Athens	
9/12	27	California	13 Athens	
9/19	3	Clemson	13Clemson, SC	
9/26	24	S. Carolina	0 Athens	
10/10	37	Ole Miss	7 Oxford, MS	
10/17	53	Vanderbilt	21 Nashville, TN	
10/24	21	Kentucky	0 Athens	
10/31	49	Temple	3 Athens	
11/7	26	Florida	21 Jacksonville, FL	
11/14	24	Auburn	13 Athens	
12/5	44	Georgia Tech	7Atlanta	
SUGAR BOWL				
1/1/82	20	Pittsburgh	24. New Orleans, LA*	

1982 (11-1, 6-0 SEC) SEC CHAMPIONS

Coach: Vince Dooley Capts: Wayne Radloff, C; Herschel Walker (Off.); Tim Crowe, Dale Carver (Def.)

9/6	13	Clemson	7 Athens*
	17	Brigham Your	ng14 Athens
9/25	34	S. Carolina	18Columbia, SC*
10/2	29	Miss. State	22 Starkville, MS
10/9	33	Ole Miss	10 Athens
10/16	27	Vanderbilt	13 Athens
10/23	27	Kentucky	14 Lexington, KY*
10/30	34	Memphis Stat	e 3 Athens
11/6	44	Florida	0 Jacksonville, FL
11/13	19	Auburn	14 Auburn, AL
11/27	38	Georgia Tech	18 Athens
		SUGAR I	BOWL
1/1/02	22	Down Ctoto	27 Navy Oulsons I A*

1983 (10-1-1, 5-1 SEC) **Coach: Vince Dooley**

Capts.: Freddie Gilbert, DE; Guy Mc-

inty	re	(Ott.); Iomm	y inurso	n (Det.)
9/3	19	UCLA	8	Athens*
9/17	16	Clemson	16Cl	emson, SC
9/24	31	S. Carolina	13	Athens
10/1	20	Miss. State	7	Athens
10/8	36	Ole Miss	11C	Oxford, MS
10/15	20	Vanderbilt	13 Nasł	nville, TN*
10/22	47	Kentucky	21	Athens
10/29	31	Temple	14	Athens
11/5	10	Florida	9 Jacks	onville, FL
11/12	7	Auburn	13	Athens
11/26	27	Georgia Tech	24	Atlanta
		COTTON	BOWL	
1/2/8/	10	Tayne	0	Dollar TV

GEORGIA





1984 (7-4-1, 4-2 SEC) Coach: Vince Dooley Capt.: Knox Culpepper, LB; Scott Williams (Off.); Donald Chumley (Def.); Kevin Butler (ST)

9/8	26	Southern Miss	s. 19 Athens
9/22	26	Clemson	23 Athens
9/29	10	S. Carolina	17Columbia, SC*
10/6	24	Alabama	14. Birmingham, AL
10/13	18	Ole Miss	12Athens
10/20	62	Vanderbilt	35 Athens
10/27	37	Kentucky	7Lexington, KY
11/3	13	Memphis St.	3 Athens
11/10	0	Florida	27 Jacksonville, FL
11/17	12	Auburn	21 Auburn, AL*
12/1	18	Georgia Tech	35 Athens
CITRUS BOWL			

12/22 17 Florida State 17......Orlando, FL

Vince Dooley served in 1985 as President of the American Football Coaches Association. He served 10 years as chairman of the AFCA Ethics Committee.

1985 (7-3-2, 3-2-1 SEC) **Coach: Vince Dooley** Capt.: Peter Anderson, C

9/2	16	Alabama	20A thens *
9/14	17	Baylor	14 Athens
9/21	20	Clemson	13Clemson, SC
9/28	35	S. Carolina	21 Athens
10/12	49	Ole Miss	21 Jackson, MS*
10/19	13	Vanderbilt	13Nashville, TN
10/26	26	Kentucky	6Athens
11/2	58	Tulane	3 Athens
11/9	24	Florida	3 Jacksonville, FL
11/16	10	Auburn	24 Athens
11/30	16	Georgia Tech	20Atlanta*
		SUN B	OWL
12/28	13	Arizona	13 El Paso TX

1986 (8-4, 4-2 SEC) **Coach: Vince Dooley** Capt.: John Little, SAF; Wilbur Strozier (Off.); Steve Boswell (Def.)

9/13	31	Duke	7 Athens
9/20	28	Clemson	31 Athens
9/27	31	S. Carolina	26Columbia, SC*
10/4	14	Ole Miss	10 Athens
10/11	14	LSU	23Baton Rouge,LA*
10/18	38	Vanderbilt	16 Athens
10/25	31	Kentucky	9 Lexington, KY*
11/1	28	Richmond	13 Athens
11/8	19	Florida	31 Jacksonville, FL
11/15	20	Auburn	16Auburn, AL*
11/29	31	Georgia Tech	24 Athens
		HALL OF FA	ME BOWL
12/23	24	Boston Coll.	27Tampa, FL*

1987 (9-3, 4-2 SEC) Coach: Vince Dooley Capt.: Kim Stephens, OG; John Brantley (Def.); Cassius Osborn (ST)

9/5	30	Virginia	22 Athens
9/12	41	Oregon State	7Athens
9/19	20	Clemson	21Clemson, SC
9/26	13	S. Carolina	6 Athens
10/3	31	Ole Miss	14 Oxford, MS
10/10	23	LSU	26 Athens
10/17	52	Vanderbilt	24 Nashville, TN*
10/24	17	Kentucky	14 Athens
11/7	23	Florida	10 Jacksonville, FL
11/14	11	Auburn	27 Athens
11/28	30	Georgia Tech	16Atlanta*
		LIBERTY	BOWL
12/29	20	Arkansas	17 Memphis, TN*

1988 (9-3, 5-2 SEC) **Coach: Vince Dooley** Capts.: Todd Wheeler, C Wycliffe Lovelace (Def.); David Guthrie (ST)

9/10 38 TCU 10					(,
9/17 42 Miss. State 35 Starkville, MS³ 9/24 10 S. Carolina 23Columbia, SC 10/1 36 Ole Miss 12Athens 10/8 41 Vanderbilt 22Athens 10/29 59 Wm. & Mary 24Athens 11/5 26 Florida 3 .Jacksonville, Fl 11/12 10 Auburn 20Auburn, AI 11/26 24 Georgia Tech 3		9/3	28	Tennessee	17 Athens
9/24 10 S. Carolina 23 Columbia, SC 10/1 36 Ole Miss 12 Athens 10/8 41 Vanderbilt 22 Athens 10/22 10 Kentucky 16		9/10	38	TCU	10 Athens
10/1 36 Ole Miss 12 Athens 10/8 41 Vanderbilt 22 Athens 10/22 10 Kentucky 16 Lexington, KY 10/29 59 Wm. & Mary 24 Athens 11/5 26 Florida 3 Jacksonville, FI 11/12 10 Auburn 20 Auburn, AI 11/26 24 Georgia Tech 3 Athens		9/17	42	Miss. State	35 Starkville, MS*
10/8 41 Vanderbilt 22 Athens 10/22 10 Kentucky 16 Lexington, KY 10/29 59 Wm. & Mary 24 Athens 11/5 26 Florida 3 Jacksonville, FI 11/12 10 Auburn 20 Auburn, AI 11/26 24 Georgia Tech 3 Athens		9/24	10	S. Carolina	23Columbia, SC
10/22 10 Kentucky 16 Lexington, KY 10/29 59 Wm. & Mary 24		10/1	36	Ole Miss	12 Athens
10/29 59 Wm. & Mary 24 Athens 11/5 26 Florida 3 Jacksonville, FI 11/12 10 Auburn 20 Auburn, AI 11/26 24 Georgia Tech 3 Athens		10/8	41	Vanderbilt	22 Athens
11/5 26 Florida 3 Jacksonville, FI 11/12 10 Auburn 20 Auburn, AI 11/26 24 Georgia Tech 3 Athense		10/22	10	Kentucky	16Lexington, KY
11/12 10 Auburn 20 Auburn, AI 11/26 24 Georgia Tech 3 Athens		10/29	59	Wm. & Mary	24 Athens
11/26 24 Georgia Tech 3 Athens		11/5	26	Florida	3 Jacksonville, FL
		11/12	10	Auburn	20Auburn, AL
		11/26	24	Georgia Tech	3 Athens
MAZDA GATOR BOWL					

1/1/89 34 Michigan St. 27 Jacksonville, FL*

1989 (6-6, 4-3 SEC) Coach: Ray Goff Capt.: Ben Smith, FS; Rodney Hampton (Off.); Bill Goldberg (Def.)

(20)			
9/16	15	Baylor	3 Athens
9/23	23	Miss. State	6 Athens
9/30	20	S. Carolina	24 Athens
10/7	14	Tennessee	17 Knoxville, TN*
10/14	13	Ole Miss	17 Oxford, MS
10/21	35	Vanderbilt	16Nashville, TN
10/28	34	Kentucky	23 Athens
11/4	37	Temple	10 Athens
11/11	17	Florida	10 Jacksonville, FL
11/18	3	Auburn	20 Athens
12/2	22	Georgia Tech	33Atlanta
PEAG	CH	BOWL	
12/30	18	Syracuse	19Atlanta

1990 (4-7, 2-5 SEC) Coach: Ray Goff Capts.: Brian Cleveland, TB; William Wynn (Off.); Mo Lewis (Def.); John Kasay (ST)

9/8	13	LSU	18Baton Rouge, LA*
9/15	18	Southern Miss	17 Athens
9/22	17	Alabama	16 Athens
9/29	19	East Carolina	15 Athens
10/6	3	Clemson	34Clemson, SC
10/13	12	Ole Miss	28 Athens
10/20	39	Vanderbilt	28 Athens
10/27	24	Kentucky	26 Lexington, KY*
11/10	7	Florida	38 Jacksonville, FL
11/17	10	Auburn	33 Auburn, AL*
12/1	23	Georgia Tech	40 Athens

1991 (9-3, 4-3 SEC) Coach: Ray Goff

Capts: Greg Talley, QB; Larry Ware, TB (Off.); Dwayne Simmons, LB; (Def.); Chuck Carswell, CB (ST)

0/31	40	w. Caronna	U Athens
9/7	31	LSU	10 Athens
9/21	0	Alabama	10Tuscaloosa, AL*
9/28	27	Cal StFull.	14 Athens
10/5	27	Clemson	12 Athens*
10/12	37	Mississippi	17 Oxford, MS
10/19	25	Vanderbilt	27 Nashville, TN
10/26	49	Kentucky	27 Athens
11/9	13	Florida	45 Jacksonville, FL
11/16	37	Auburn	27 Athens
11/30	18	Georgia Tech	15Atlanta
	I	NDEPENDEN	ICE BOWL
12/29	24	Arkansas	15Shreveport, LA

1992 (10-2, 6-2 SEC)

Coach: Ray Goff Capts.: Alec Millen, OT (Off); Mack Strong, FB; Jack Swan, C; Greg Jackson, LB (Def.); Todd Peterson, PK (ST)

9/5	28	S. Carolina	6Columbia, SC*	
9/12	31	Tennessee	34 Athens	
9/19	56	Cal St. Full.	0 Athens	
9/26	37	Mississippi	11 Athens	
10/3	27	Arkansas	3 Fayetteville, AR	
10/10	34	Ga. Southern	7 Athens	
10/17	30	Vanderbilt	20 Athens	
10/24	40	Kentucky	7 Lexington, KY*	
10/31	24	Florida	26 Jacksonville, FL	
11/14	14	Auburn	10 Auburn, AL	
11/28	31	Georgia Tech	17 Athens	
CITRUS BOWL				

1/1/93 21 Ohio State 14......Orlando, FL

1993 (5-6, 2-6 SEC) Coach: Ray Goff

Capt.: Eric Zeier, QB; Off: Bernard Williams, Shannon Mitchell; Def: Mitch Davis, Charlie Clemons

		Olcillo	110
9/4	21	S. Carolina	23 Athens
9/11	6	Tennessee	38 .Knoxville, TN*
9/18	52	Texas Tech	37 Athens
9/25	14	Ole Miss	31 Oxford, MS*
10/2	10	Arkansas	20 Athens
10/9	54	Southern Miss	24 Athens
10/16	41	Vanderbilt	3 Nashville, TN
10/23	33	Kentucky	28 Athens
10/30	26	Florida	33 Jacksonville, FL
11/13	28	Auburn	42 Athens
11/25	43	Georgia Tech	10Atlanta

1994 (6-4-1, 3-4-1 SEC) Coach: Ray Goff

Capts.: Eric Zeier, QB, Hason Graham (Off.), Def: Will Muschamp, Travis Jones; Drew David(ST)

		Daviu	(31)
9/3	24	S. Carolina	21 Columbia, S.C.*
9/10	23	Tennessee	41 Athens
9/17	70	NE Louisiana	6 Athens
9/24	17	Ole Miss	14Athens
10/1	28	Alabama	29Tuscaloosa, AL*
10/8	40	Clemson	14 Athens
10/15	30	Vanderbilt	43 Athens
10/22	34	Kentucky	30 Lexington, KY*
10/29	14	Florida	52Gainesville, FL*
11/12	23	Auburn	23 Auburn, AL*
11/25	48	Georgia Tech	10 Athens

1995 (6-6, 3-5 SEC) Coach: Ray Goff Capts.: Whit Marshall, MLB; Off:

Brice Hunter, WR, David Weeks, C, Paul Taylor, OG; Def: Phillip Daniels, OLB

9/2	42	S. Carolina	23 Athens	
9/9	27	Tennessee	30 Knoxville, TN*	
9/16	40	N. Mexico St	. 13 Athens	
9/23	10	Ole Miss	18 Oxford, MS*	
9/30	0	Alabama	31 Athens	
10/7	19	Clemson	17Clemson, SC*	
10/14	17	Vanderbilt	6Nashville, TN	
10/21	12	Kentucky	3 Athens	
10/28	17	Florida	52 Athens	
11/11	31	Auburn	37 Athens	
11/23	18	Georgia Tech	17Atlanta	
PEACH BOWL				

12/30	27	Virginia	34Atlanta*
12/50	41	viigiina	J-T Itiania

1996 (5-6, 3-5 SEC)

Coach: Jim Donnan Capts.: Mike Bobo, QB; Robert Edwards, TB; Jason Ferguson, DT; Corey Johnson, FS; Adam Meadows, OT; Gene Toodle, BK

8/31	7	Southern Miss	11 Athens
9/14	14	S. Carolina	23 Columbia, SC*
9/21	15	Texas Tech	12 Athens
10/5	38	Miss. State	19 Starkville, MS*
10/12	17	Tennessee	29 Athens*
10/19	13	Vanderbilt	2 Athens
10/26	17	Kentucky	24 Lexington, KY*
11/2	7	Florida	47 Jacksonville, FL
11/16	56	Auburn (OT)	49 Auburn, AL
11/23	27	Ole Miss	31Athens
11/30	19	Georgia Tech	10 Athens

1997 (10-2, 6-2 SEC) Coach: Jim Donnan Capts.: Hines Ward, WR; Bran-

don Tolbert, LB; Mike Bobo, QB; Greg Bright, LB

8/30	38	Arkansas St.	/ Ather	ıs
9/13	31	S. Carolina	15 Ather	ıs
9/20	42	Northeast La.	3 Ather	ıs
10/4	47	Miss. State	0 Ather	ns
10/11	13	Tennessee	38 Knoxville, T	N
10/18	34	Vanderbilt	13 Nashville, TN	[*
10/25	23	Kentucky	13 Ather	ns
11/1	37	Florida	17 Jacksonville, F	L
11/15	34	Auburn	45 Ather	ns
11/22	21	Ole Miss	14 Oxford, M	S
11/19	27	Georgia Tech	24Atlan	ta
		OUTBACK	BOWL	
1/1/08	33	Wisconsin	6 Tampa F	т

1998 (9-3, 6-2 SEC) Coach: Jim Donnan

Capts.: "Champ" Bailey, CB; Matt Stinchcomb, OT; Olandis Gary, TB; Chris Terry, OT; Paul Snellings, DT; Kirby Smart DB

9/5	56	Kent State	3 Athens	
9/12	17	S. Carolina	3Columbia, SC*	
9/19	16	Wyoming	9 Athens	
10/3	28	LSU	27 Baton Rouge, LA*	
10/10	3	Tennessee	22 Athens	
10/17	31	Vanderbilt	6Athens	
10/24	28	Kentucky	26Lexington, KY	
10/31	7	Florida	38 Jacksonville, FL	
11/14	28	Auburn	17 Auburn, AL*	
11/21	24	Ole Miss	17 Athens	
11/28	19	Georgia Tech	21 Athens	
		PEACH I	BOWL	
10/21	25	x 7	22 4414.	

12/31 35 Virginia 33Atlanta

1999 (8-4, 5-3 SEC) Coach: Jim Donnan Capts.: Quincy Carter, QB;

Steve Herndon, OG; Orantes Grant, LB; Richard Seymour, DT

9/4	38	Utah State	7 Athens	
9/11	24	S. Carolina	9 Athens	
9/25	24	Central Florid	la 23 Athens	
10/2	23	LSU	22 Athens	
10/9	20	Tennessee	37Knoxville, TN3	
10/16	27	Vanderbilt	17 Nashville, TN	
10/23	49	Kentucky	34 Athens	
10/30	14	Florida	30 Jacksonville, FI	
11/13	21	Auburn	38 Athens	
11/20	20	Ole Miss	17 Oxford, MS	
11/27	48	Georgia Tech	51 Atlanta	
OUTBACK ROWL				

1/1/00 28 Purdue (OT) 25......Tampa, FL

*denotes night game





_

2000 (8-4, 5-3 SEC) Coach: Jim Donnan Capts.: Quincy Carter, QB; Jonas Jennings, OT; Brett Millican, FB; Richard Seymour, DT; Marcus Stroud, DT

9/2	29	Ga. Southern	7 Athens*
9/9	10	S. Carolina	21Columbia, SC
9/23	37	N. Mexico St.	. 0 Athens
9/30	38	Arkansas	7 Fayetteville, AR
10/7	21	Tennessee	10 Athens*
10/14	29	Vanderbilt	19 Athens
10/21	34	Kentucky	30Lexington, KY
10/28	23	Florida	34 Jacksonville, FL
11/11	26	Auburn (OT)	29Auburn, AL*
11/18	32	Ole Miss	14 Athens*
11/25	15	Georgia Tech	27 Athens
		JEEP O'AH	U BOWL
12/24	37	Virginia	14Hawaii

2001 (8-4, 5-3 SEC) Coach: Mark Richt Capts.: Verron Haynes, TB (overall); Tim Wansley, CB (ST) Jermaine Phillips, DB (Def.); Curt McGill, C (Off.)

			. ()
9/1	45	Arkansas St.	17 Athens
9/8	9	S. Carolina	14 Athens*
9/29	34	Arkansas	23A thens *
10/6	26	Tennessee	24 Knoxville, TN
10/13	30	Vanderbilt	14Nashville, TN
10/20	43	Kentucky	29 Athens
10/27	10	Florida	24 Jacksonville, FL
11/10	17	Auburn	24 Athens
11/17	35	Ole Miss	15 Oxford, MS
11/24	31	Georgia Tech	17Atlanta*
12/1	35	Houston	7 Athens
		MUSIC CIT	Y BOWL
12/28	16	Boston Coll.	20 Nashville, TN*

2002 (13-1, 7-1 SEC) **SEC CHAMPIONS** Coach: Mark Richt

Capts.: Boss Bailey, LB (overall); Tony Gilbert, LB (Def.); Jon Stinchcomb, OT (Off.); Burt Jones, ROV (ST)

GEORGIA

			(,
8/31	31	Clemson	28 Athens*
9/14	13	S. Carolina	7Columbia, SC
9/21	45	Northwestern St	t. 7 Athens
9/28	41	N. Mexico St.	10 Athens
10/5	27	Alabama	25 Tuscaloosa, AL
10/12	18	Tennessee	13 Athens
10/19	48	Vanderbilt	17 Athens
10/26	52	Kentucky	24Lexington, KY
11/2	13	Florida	20 Jacksonville, FL*
11/9	31	Ole Miss	17 Athens*
11/16	24	Auburn	21 Auburn, AL
11/30	51	Georgia Tech	7 Athens
	SE	C CHAMPIO	NSHIP GAME
12/7	30	Arkansas	3Atlanta*
		NOKIA SUG	AR BOWL

NOKIA SUGAR BOWL					
1/1/03 26	Florida State	13 New Orleans, LA*			

2003 (11-3, 6-2 SEC) SEC EASTERN CHAMPIONS Coach: Mark Richt

Capts.: Bruce Thornton, DB (overall); David Greene, QB (Off.); Sean Jones, ROV (Def.); Billy Bennett, PK (ST)

			(/
8/30	30	Clemson	0Clemson, SC
9/6	29	M. Tenn. St.	10 Athens
9/13	31	S. Carolina	7 Athens
9/20		LSU	17Baton Rouge, LA
10/4	37	Alabama	23 Athens
10/11	41	Tennessee	14 Knoxville, TN*
10/18	27	Vanderbilt	8Nashville, TN
10/25	16	UAB	13 Athens
11/1	13	Florida	16 Jacksonville, FL
11/15	26	Auburn	7 Athens

	11/22	30	Kentucky	10Athens		
ı				17Atlanta		
١		SE	C CHAMPIO	NSHIP GAME		
١	12/6	13		34Atlanta*		
١	CAPITAL ONE BOWL					
١	1/1/04	34	Purdue OT	27Orlando, FL		

2004 (10-2, 6-2 SEC) Coach: Mark Richt Capts.: David Greene, QB (overall); David Pollack, DE (Def.); Thomas Davis, LB (ST); Reggie Brown, WR (Off.)

			,		
9/4	48	Ga. Southern	28 Athens		
9/11	20	S. Carolina	16Columbia, SC		
9/18	13	Marshall	3 Athens		
10/2	45	LSU	16 Athens		
10/9	14	Tennessee	19 Athens		
10/16	33	Vanderbilt	3 Athens		
10/23	20	at Arkansas	14 Fayetteville, AR		
10/30	31	Florida	24 Jacksonville, FL		
11/6	62	at Kentucky	17Lexington, KY		
11/13	6	at Auburn	24 Auburn, AL		
11/27	19	Georgia Tech	13 Athens		
	OUTBACK BOWL				
1/1/05	24	Wisconsin	21 Tampa, FL		

2005 (10-3, 6-2 SEC) **SEC CHAMPIONS** Coach: Mark Richt

Capts.: D.J. Shockley, QB (over-

all); Greg Blue, FS (Def.); Kedric Golston, DT (Def.); Max Jean-Gilles, OG (Off.) Mike Gilliam, CB (ST) 9/3 48 Boise State 13......Athens 9/10 17 S. Carolina 15.....Athens

- 1	27.20		o. caronna	15			
١	9/17	44	LA-Monroe	7 Athens			
	9/24	23	Miss. State	10 Starkville, MS*			
١	10/8	27	Tennessee	14 Knoxville, TN			
١	10/15	34	Vanderbilt	17 Nashville, TN*			
١	10/22	23	Arkansas	20 Athens			
١	10/29	10	Florida	14 Jacksonville, FL			
١	11/12	30	Auburn	31 Athens*			
١	11/19	45	Kentucky	13 Athens			
١	11/26	14	Georgia Tech	7Atlanta*			
١		SE	C CHAMPIO	NSHIP GAME			
١	12/3	34	LSU	14Atlanta*			
١	NOKIA SUGAR BOWL						
١	1/2/06	35	West Virginia	38Atlanta*			

2006 (9-4, 4-4 SEC) Coach: Mark Richt

Capts.: Tony Taylor, LB (overall); Nick Jones, C (Off.); Quentin Moses, DE (Def); Tra Battle, CB (ST); Gordon Ely-Kelso, P (ST)

,	,,		,,		
9/2	48	Western Ky.	12 Athens		
9/9	18	S. Carolina	0Columbia, SC*		
9/16	34	UAB	0 Athens		
9/23	14	Colorado	13 Athens		
9/30	14	Ole Miss	9 Oxford, MS*		
10/7	33	Tennessee	51 Athens*		
10/14	22	Vanderbilt	24 Athens		
10/21	27	Miss. State	24 Athens		
10/28	14	Florida	21 Jacksonville, FL		
11/4	20	Kentucky	24Lexington, KY		
11/11	37	Auburn	15 Auburn, AL		
11/25	15	Georgia Tech	12 Athens		
	CHICK-FIL-A BOWL				
12/30	31	Virginia Tech	24Atlanta*		

2007 (11-2, 6-2 SEC) Coach: Mark Richt

Capts.: Fernando Velasco, C (overall); Thomas Brown, TB (Off.); Kelin Johnson, SS (Def.); Brandon Coutu, PK (ST)

		unaon oo	,	(,
9/1	35	Okla. State	14	Athens*
9/8	12	S. Carolina	16	Athens
9/15	45	W. Carolina	16	Athens
9/22	26	Alabama (OT) 23Tuso	caloosa, AL*

	9/29	45	Ole Miss	17 Athens
ı	10/6	14	Tennessee	35 Knoxville, TN
ı	10/13	20	Vanderbilt	17 Nashville, TN
I	10/27	42	Florida	30 Jacksonville, FL
I	11/3	44	Troy	34 Athens
I	11/10	45	Auburn	20 Athens
I	11/17	24	Kentucky	13 Athens
I	11/24	31	Georgia Tech	17Atlanta
I			SUGAR I	BOWL
I	1/1/08	41	Hawai'i	10 New Orleans, LA*
		2	2008 (10-3, Coach: Ma	,
		pts	Coach: Ma : Mohame	ark Richť ed Massaquoi,
	WR	pts (o	Coach: Ma s.: Mohame verall); Bra	ark Richt ed Massaquoi, innan Souther-
	WR lan	pts (o d, F	Coach: Ma s.: Mohame verall); Bra FB (Off.), C	ark Richt ed Massaquoi, innan Souther- orvey Irvin, DT
	WR land	pts (o d, F	Coach: Ma s.: Mohame verall); Bra FB (Off.), C	ark Richt ed Massaquoi, innan Souther-
	WR land	pts (o d, F	Coach: Ma s.: Mohame verall); Bra B (Off.), C Andrew W	ark Richt ed Massaquoi, innan Souther- orvey Irvin, DT
	WR land (Def	pts (o d, F .),	Coach: Ma s.: Mohame verall); Bra B (Off.), C Andrew W Ga. Southern	ark Richt ed Massaquoi, innan Souther- orvey Irvin, DT illiams, DB (ST)
	WR land (Def 8/30 9/6 9/13	pts (o d, F .), 45 56 14	Coach: Ma a.: Mohame verall); Bra B (Off.), C Andrew W Ga. Southern Central Mich. S. Carolina	ark Richt ad Massaquoi, annan Souther- orvey Irvin, DT illiams, DB (ST) 21
	WR land (Def 8/30 9/6 9/13 9/20	pts (o, F 45 56 14 27	Coach: Mas.: Mohame verall); Bra B (Off.), C Andrew W Ga. Southern Central Mich. S. Carolina Ariz. State	ark Richt ad Massaquoi, annan Souther- orvey Irvin, DT illiams, DB (ST) 21
	WR land (Def 8/30 9/6 9/13 9/20 9/27	pts (o, F .), 45 56 14 27 30	Coach: Ma s.: Mohame werall); Bra B (Off.), C Andrew W Ga. Southern Central Mich. S. Carolina Ariz. State Alabama	ark Richt ad Massaquoi, annan Souther- orvey Irvin, DT illiams, DB (ST) 21
	WR land (Def 8/30 9/6 9/13 9/20 9/27	pts (o, F .), 45 56 14 27 30	Coach: Ma s.: Mohame werall); Bra B (Off.), C Andrew W Ga. Southern Central Mich. S. Carolina Ariz. State Alabama	ark Richt ad Massaquoi, annan Souther- orvey Irvin, DT illiams, DB (ST) 21

9/20 2	27	Ariz. State	10 Tempe, AZ		
9/27 3	30	Alabama	41 Athens*		
10/11 2	26	Tennessee	14 Athens		
10/18 2	24	Vanderbilt	14 Athens		
10/25 5	52	LSU	38Baton Rouge, LA		
11/1 1	10	Florida	49 . Jacksonville, FL		
11/8 4	12	Kentucky	38Lexington, KY		
11/15 1	17	Auburn	13 Auburn, AL		
11/29 4	12	Georgia Tech	45 Athens		
CAPITAL ONE BOWL					
1/1/09 2	24	Mich. State	12Orlando, FL		

2009 (8-5, 4-4 SEC) Coach: Mark Richt

Capts.: Joe Cox, QB (overall), Michael Moore, WR (Off.); Jeff Owens, DT (Def.); Rennie Curran, LB (Def.); Prince Miller, CB (ST)

9/5	10	Okla. State	24Stillwater, OK		
9/12	41	S. Carolina	37 Athens*		
9/19	52	Arkansas	41 Fayetteville, AR3		
9/26	20	Arizona St.	17 Athens		
10/3	13	LSU	20 Athens		
10/10	19	Tennessee	45 Knoxville, TN		
10/17	34	Vanderbilt	10 Nashville, TN		
10/31	17	Florida	41 Jacksonville, FI		
11/7	38	Tenn. Tech	0 Athens		
11/14	31	Auburn	24 Athens ³		
11/21	27	Kentucky	34 Athens		
11/28	30	Ga. Tech	24Atlanta		
INDEPENDENCE BOWL					

12/28 44 Texas A&M 20....Shreveport, LA

2010 (6-7, 3-5 SEC) Coach: Mark Richt

Capts.: Shaun Chapas, FB (overall); Clint Boling, OG (Off.); Akeem Dent (Def.); Drew Butler, P (ST)

9/4	55	LaLafayette	7 Athens		
9/11	6	S. Carolina	16Columbia, SC		
9/18	24	Arkansas	31 Athens		
9/25	12	Miss. State	24 Starkville, MS*		
10/2	27	Colorado	29 Boulder, CO		
10/9	41	Tennessee	14 Athens		
10/16	43	Vanderbilt	0 Athens		
10/23	44	Kentucky	31Lexington*		
10/30	31	Florida	34 Jacksonville, FL		
11/6	55	Idaho St.	7 Athens		
11/13	31	Auburn	49 Auburn, AL		
11/27	42	Ga. Tech	34 Athens*		
LIBERTY BOWL					
12/28	6	UCF	10Memphis		

2011 (10-4, 7-1 SEC) **SEC EASTERN CHAMPIONS** Coach: Mark Richt

Capts: Ben Jones, C (overall); Brandon Boykin, CB (Def.); Jarvis Jones, OLB (Def.); Orson Charles, TE (Off.); Cordy Glenn, OG (Off.); Drew Butler, P (ST

			_				
	9/3	21	Boise State	34Atlanta*			
ı	9/10	42	S. Carolina	45 Athens			
l	9/17	59	Coastal Car.	0 Athens			
l	9/24	27	Ole Miss	13 Oxford, MS			
l	10/1	24	Miss. State	10 Athens			
l	10/8	24	Tennessee	12 Knoxville, TN*			
l			Vanderbilt	28 Nashville,TN*			
l	10/29	24	Florida	20 Jacksonville, FL			
l	11/5	63	New Mex. St	16 Athens			
l	11/12	45	Auburn	7 Athens			
l	11/19	19	Kentucky	10 Athens			
l	11/26	31	Ga. Tech	17Atlanta			
l		SEC	C CHAMPIO	NSHIP GAME			
l	12/3	10	LSU	42Atlanta			
l	OUTBACK BOWL						
	1/2	30	Michigan St.	$33{\rm Tampa}, FL$			

2012 (12-2, 7-1 SEC) SEC EASTERN CHAMPIONS Coach: Mark Richt

Capts: Jarvis Jones, OLB (overall); Shawn Williams, SAF (Def.); Tavarres King, WR (Off.); Aaron Murray OR (Off): Ty Frix SN (ST)

Murr	ay,	QB (Oπ.);	1y Frix, SN (S1)		
9/1	45	Buffalo	23Atlanta		
9/8	41	Missouri	20 Columbia, MO*		
9/15	56	Fla Atlantic	20 Athens*		
9/22	48	Vanderbilt	3 Athens*		
9/29	51	Tennessee	44 Athens		
10//6	7	S. Carolina	35Columbia, SC*		
10/20	29	Kentucky	24 Lexington, KY*		
10/27	17	Florida	9 . Jacksonville, FL		
11/3	37	Ole Miss	10 Athens		
11/10	38	Auburn	0 Auburn, AL*		
			14Athens		
11/24	42	Georgia Tech	10 Athens		
SEC CHAMPIONSHIP GAME					
12/1	28	Alabama	32Atlanta		
CAPITAL ONE BOWL					
1/1/13	45	Nebraska	31Orlando, FL		

2013 (8-5, 5-3 SEC) Coach: Mark Richt Capts: Aaron Murray (overall); Arthur Lynch, TE (Off.); Garrison Smith, DE (Def.);

Connor Norman, FS (ST) 8/31 35 Clemson 38Clemson, SC* 41 S. Carolina 30 Athens 9/21 45 North Texas 21...... Athens 9/28 44 LSU 41 Athens 10/5 34 Tennessee (OT)31.....Knoxville, TN 10/12 26 Missouri 41 Athens 10/19 27 Vanderbilt 31 Nashville, TN 11/2 23 Florida 20 .. Jacksonville, FL 11/9 45 App. State 6..... Athens 11/16 38 Auburn 43 Auburn, AL 11/23 59 Kentucky

11/30 41 Ga. Tech (OT)34...... ...Atlanta TAXSLAYER.COM GATOR BOWL 1/1/14 19 Nebraska 24.. Jacksonville, FL

17 Athens*

2014 (10-4, 6-2 SEC) Coach: Mark Richt

Capts: David Andrews (overall); Hutson Mason, QB (Off.); Amarlo Herrera, LB; Damian Swann, CB (Def.);

Kosta Vavias, LB (ST)						
8/30	45	Clemson	21 Athens*			
9/13	35	S. Carolina	38Columbia, SC			
9/20	66	Troy	0 Athens			
9/27	35	Tennessee	32 Athens			
10/4	44	Vanderbilt	17 Athens			
10/11	34	Missouri	0 Columbia, MO			
10/18	45	Arkansas	32Little Rock, AR			
11/1	20	Florida	38 Jacksonville, FL			
11/8	63	Kentucky	31Lexington, KY			
11/15	34	Auburn	7 Athens*			
11/22	55	Charleston So	o. 9 Athens			
11/29	24	Ga. Tech (OT)30 Athens			
	BELK BOWL					

12/30 37 Louisville 14 Charlotte, NC*



			2333333333
	Δ	LA	BAMA
			37-4
	Won Tie	30 0	6Columbus
	Won	5	0 Montgomery 0Birmingham
1904	Lost	5	16 Tuscaloosa
	Lost	0	36Birmingham
	Tie Tie	0 6	0 Montgomery 6Birmingham
	Lost	0	14 Atlanta
	Won	22	0Birmingham
	Won Won	11 13	3Birmingham 9Columbus
	Won	20	0Birmingham
	Won	3	0Birmingham
	Lost	0	6 Atlanta
	Won Won	21 22	14 Atlanta 0 Atlanta
	Lost	6	10Montgomery
	Lost	0	36 Montgomery
	Lost Lost	0	33Birmingham 27Birmingham
	Lost	6	33Birmingham
1927	Won	20	6Birmingham
	Lost	0	19Birmingham
	Won Lost	12	0Birmingham 13Birmingham
	Lost	6	26Birmingham
	Lost	7	17Athens
	Lost Won	14 21	27Birmingham 10 Atlanta
	Won	14	7Birmingham
	Lost	14	28Birmingham
	Won	14	0Athens
	Lost Won	7 35	17Athens 0Birmingham
1949	Lost	7	14Athens
	Lost	7	14Birmingham
	Lost Lost	14 19	16Athens 34Birmingham
	Lost	12	33Athens
	Tie	0	0Birmingham
	Won Won	35 16	14Athens 13Birmingham
	Lost	13	14Athens
	Lost	0	12Tuscaloosa
	Won Lost	17 6	3Athens 21Birmingham
	Lost	6	32Athens
1962	Lost	0	35Birmingham
	Lost	7	32Athens 31Tuscaloosa
	Lost Won	3 18	17Athens
	Lost	7	25Athens
	Lost	14	28Tuscaloosa
	Won Lost	21 10	0Athens 18Tuscaloosa
1984	Won	24	14Birmingham
	Lost	16	20Athens
	Won Lost	17 0	16Athens 10Tuscaloosa
	Lost	28	29 Tuscaloosa
	Lost	0	31Athens
	Won Won	27 37	25Tuscaloosa 23Athens
	W(OT)		23 Tuscaloosa
	Lost	30	41Athens
2012 TOTA	Lost	28 799	32 Atlanta 1089
	LS at Home:		
Record a	at Sanfor	d Sta	dium: 7-12-0
	at Tuscal at Bryant		2-7-0 ny: 2-7-0
Record a	at Birmir	igham	11-13-2
Record a	at Neutral	Sites	: 16-18-4
Longest	Winning	Strea	oints or less: 10-9-4 ak: 5 (1910-1916)
Longest	Losing S	Streak	: 5 (three times)
	Meetings Win: 35		in 1948)
			in 1905, 1923)
ALA	BAM	A PI	RESBYTERIAN

ALA	ARVIN	IA PF	KESBYTERIAN
		2-	0-0
1911	Won	51	0Athens
1913	Won	108	0Athens

ARIZONA 0-0-1 13 13.....El Paso 1985 Tie **ARIZONA STATE** 2-0-0 2008 Won 27 10.....Tempe 2009 Won 20 17.....Athens

	ARKANSAS			
		10	-4-0	
1969	Lost	2	16 New Orleans	
1976	Lost	10	31Dallas	
1987	Won	20	17Memphis	
1991	Won	24	15Shreveport	
1992	Won	27	3Fayetteville	
1993	Lost	10	20Athens	
2000	Won	38	7Fayetteville	
2001	Won	34	23Athens	
2002	Won	30	3 Atlanta	
2004	Won	20	14Fayetteville	
2005	Won	23	20Athens	
2009	Won	52	41Fayetteville	
2010	Lost	24	31Athens	
2014	Won	45	32Little Rock	
TOTA	LS	359	273	

Record at Home: 1-2-0 Record at Sanford Stadium: 2-2-0 Record at Arkansas: 4-0-0 Record at Razorback Stadium: 4-0-0 Record at War Memorial Stadium: 1-0-0 Record at Fayetteville: 4-0-0 Record at Neutral Sites: 4-2-0

Games Decided by 7 points or less: 3-1-0 Longest Winning Streak: 6 (2000-2009) Longest Losing Streak: 2 (1968, 1975) Last 10 Meetings: 8-2 Biggest Win: 31 (38-7 in 2000)

Biggest Loss: 21 (10-31 in 1975)

APPALACHIAN STATE 1-0-0

2013 Won 45 6.....Athens

ARKANSAS STATE 2-0-0

38 7.....Athens 45 17.....Athens 1997 Won 2001 Won

> ATLANTA A.C. 1-0-0

1898 Won 14 0.....Athens

AUBURN 55-55-8

1894 Won 10 8 Atlanta 1895 Lost 6 16 Atlanta 1896 Won 12 6 Atlanta 1898 Lost 17 18 Atlanta 1899 Tie 0 0 Atlanta 1901 Tie 0 0 Atlanta 1901 Tie 0 0 Atlanta 1902 Won 12 5 Atlanta 1903 Won 22 13 Atlanta 1904 Lost 6 17 Macor 1905 Lost 0 20 Macor	a a a a a a
1896 Won 12 6 Atlanta 1898 Lost 17 18 Atlanta 1899 Tie 0 0 Atlanta 1900 Lost 0 44 Atlanta 1901 Tie 0 0 Atlanta 1902 Won 12 5 Atlanta 1903 Won 22 13 Atlanta 1904 Lost 6 17 Macor 1905 Lost 0 20 Macor	a a a a a
1898 Lost 17 18	a a a a a
1899 Tie 0 0 Atlanta 1900 Lost 0 44 Atlanta 1901 Tie 0 0 Atlanta 1902 Won 12 5 Atlanta 1903 Won 22 13 Atlanta 1904 Lost 6 17 Macor 1905 Lost 0 20 Macor	a a a a
1900 Lost 0 44	a a a a
1901 Tie 0 0 Atlanta 1902 Won 12 5 Atlanta 1903 Won 22 13 Atlanta 1904 Lost 6 17 Macor 1905 Lost 0 20 Macor	a a a
1902 Won 12 5	a a n
1903 Won 22 13	a 1
1904 Lost 6 17Macor 1905 Lost 0 20Macor	1
1905 Lost 0 20Macor	
	1
1906 Won 4 0Macor	1
1907 Won 6 0Macor	
1908 Lost 0 23 Montgomery	y
1909 Lost 5 17 Montgomery	
1910 Lost 0 26Savannal	1
1911 Tie 0 0Savannał	
1912 Won 12 6Athens	S
1913 Lost 7 21 Atlanta	
1914 Tie 0 0 Atlanta	a
1915 Lost 0 12Athens	S
1916 Lost 0 3Columbus	S
1919 Lost 0 7Columbus	S
1920 Won 7 0Columbus	S
1921 Won 7 0Columbus	S
1922 Lost 3 7Columbus	S
1923 Won 7 0Columbus	S
1924 Won 6 0Columbus	S
1925 Won 34 0Columbus	S

1926					
1927 Won 33 3.		1926	Won	16	6Columbus
1929 Won 24 0		1927	Won	33	
1930	١	1928	Won	13	0Columbus
1931 Won 12	١	1929	Won	24	0Athens
1932	١	1930	Won	39	7Columbus
1932	١	1931	Won	12	6Columbus
1933	١	1932	Lost	7	
1934 Won 18	١				
1935	١				
1936	١				
1937 Tie 0 0 Columbus 1938 Lost 14 23 Columbus 1949 Won 14 13 Columbus 1941 Won 7 0 Columbus 1942 Lost 13 27 Columbus 1944 Won 49 13 Columbus 1944 Won 49 13 Columbus 1945 Won 35 0 Columbus 1946 Won 41 0 Columbus 1947 Won 28 6 Columbus 1948 Won 42 14 Columbus 1949 Tie 20 20 Columbus 1950 Won 12 10 Columbus 1951 Won 46 14 Columbus 1952 Won 13 7 Columbus 1952 Won 13 7 Columbus 1954 Lost 0 35 Columbus 1955 Lost 13 16 Columbus 1955 Lost 13 16 Columbus 1955 Lost 13 16 Columbus 1955 Lost 0 6 Columbus 1958 Lost 6 21 Columbus 1959 Won 14 13 Athens 1960 Lost 6 9 Auburn 1961 Lost 7 10 Athens 1964 Lost 7 14 Auburn 1965 Lost 19 21 Athens 1966 Won 21 13 Auburn 1965 Lost 19 21 Athens 1966 Won 21 13 Auburn 1967 Won 17 0 Athens 1968 Won 17 3 Auburn 1969 Lost 3 16 Athens 1970 Won 31 17 Auburn 1971 Lost 10 27 Auburn 1973 Won 28 14 Athens 1974 Lost 13 17 Auburn 1975 Won 28 13 Athens 1976 Won 28 14 Athens 1976 Won 28 13 Athens 1976 Won 28 14 Athens 1976 Won 28 14 Athens 1976 Won 28 14 Athens 1976 Won 28 13 Athens 1978 Lost 10 27 Auburn 1977 Lost 14 33 Athens 1976 Won 28 13 Athens 1976 Won 24 13 Athens 1980 Won 27 Athens 1990 Lost 10 33 Auburn 1981 Won 24 13 Athens 1990 Won 27 Athens 1990 Won 28 17 Auburn 1991 Won 37 27 Athens 1990 Won 45 20 Auburn 1990 Won 45 20 Auburn 1990 Won 45 20 Auburn 2000 Won 45 20 Auburn 2000 Won 45 20 Aubu	١				
1938	١				
1939	١			_	
1940 Won	١				
1941 Won	١			_	
1942	١	12.0			
1944 Won 49 13	١				
1945 Won 35 0	١				
1946 Won 41 0	١				
1947 Won 28 6	١				
1948 Won 42 14	١				
1949 Tie 20 20	١				
1950 Won 12 10	١				
1951 Won 46 14	١				
1952 Won 13 7 Columbus 1953 Lost 18 39 Columbus 1954 Lost 0 35 Columbus 1955 Lost 13 16 Columbus 1957 Lost 0 20 Columbus 1957 Lost 0 6 Columbus 1958 Lost 6 21 Columbus 1958 Lost 6 21 Columbus 1959 Won 14 13 Athens 1960 Lost 6 9 Auburn 1961 Lost 7 10 Athens 1962 Won 30 21 Auburn 1963 Lost 0 14 Auburn 1963 Lost 0 14 Auburn 1965 Lost 19 21 Athens 1966 Won 21 13 Auburn 1967 Won 17 0 Athens 1968 Won 17 3 Auburn 1969 Lost 3 16 Athens 1970 Won 31 17 Auburn 1971 Lost 20 35 Athens 1972 Lost 10 27 Auburn 1973 Won 28 14 Athens 1974 Lost 13 17 Auburn 1975 Won 28 14 Athens 1976 Won 28 0 Auburn 1977 Lost 14 33 Athens 1978 Won 28 13 Athens 1978 Won 28 13 Athens 1978 Won 24 13 Athens 1980 Won 31 21 Auburn 1981 Won 24 13 Athens 1984 Lost 12 21 Auburn 1983 Lost 7 13 Auburn 1984 Lost 12 21 Auburn 1985 Lost 10 24 Athens 1986 Won 20 16 Auburn 1987 Lost 10 24 Athens 1996 Won 27 Athens 1996 Won 28 42 Athens 1996 Won 28 42 Athens 1996 Won 24 21 Auburn 1997 Lost 31 37 Athens 1996 Won 24 24 Athens 1996 Won 25 29 Auburn 1997 Lost 31 37 Athens 1996 Won 26 7 Athens 1996 Won 27 Athens 1996 Won 28 17 Auburn 1997 Lost 31 37 Athens 1996 Won 26 7 Athens 1996 Won 27 Athens 1998 Won 28 17 Auburn 1997 Lost 31 37 Athens 1996 Won 27 Athens 1996 Won 28 17 Auburn 1997 Lost 34 45 Athens 1996 Won 37 37 Athens 1996	١				
1953	١				
1954	١				
1955	١				
1956	١				
1957					
1958	١			_	
1959 Won	١		Lost	0	6Columbus
1960	١				
1961	١				
1962 Won 30 21	١	1960	Lost	6	9Auburn
1963	١		Lost	7	10Athens
1964	١	1962	Won	30	21Auburn
1965	١	1963	Lost	0	14Athens
1966 Won 21 13	١	1964	Lost	7	14Auburn
1967 Won 17 0	١	1965	Lost	19	21Athens
1967 Won 17 0	١	1966	Won	21	13Auburn
1968 Won 17 3	١	1967	Won	17	
1969	١	1968	Won	17	
1970 Won 31 17 Auburn 1971 Lost 20 35 Athens 1972 Lost 10 27 Auburn 1973 Won 28 14 Athens 1976 Won 28 13 Athens 1976 Won 28 0 Auburn 1977 Lost 14 33 Athens 1978 Tie 22 22 Auburn 1979 Lost 13 33 Athens 1980 Won 31 21 Auburn 1981 Won 24 13 Athens 1982 Won 19 14 Auburn 1983 Lost 12 21 Auburn 1984 Lost 12 21 Auburn 1985 Lost 10 24 Athens 1986 Won 20 16 Auburn 1	١	1969	Lost	3	
1971 Lost 20 35 Athens 1972 Lost 10 27 Auburn 1973 Won 28 14 Athens 1974 Lost 13 17 Auburn 1975 Won 28 0 Auburn 1976 Won 28 0 Auburn 1977 Lost 14 33 Athens 1978 Tie 22 22 Auburn 1979 Lost 13 33 Athens 1980 Won 31 21 Auburn 1981 Won 24 13 Athens 1982 Won 19 14 Auburn 1983 Lost 12 21 Auburn 1984 Lost 12 21 Auburn 1985 Lost 10 24 Athens 1986 Won 20 16 Auburn 1	١	1970	Won	31	17Auburn
1972 Lost 10 27 Auburn 1973 Won 28 14 Athens 1974 Lost 13 17 Auburn 1975 Won 28 13 Athens 1976 Won 28 0 Auburn 1977 Lost 14 33 Athens 1978 Tie 22 22 Auburn 1979 Lost 13 33 Athens 1980 Won 31 21 Auburn 1981 Won 24 13 Athens 1982 Won 19 14 Auburn 1983 Lost 7 13 Athens 1984 Lost 12 21 Auburn 1985 Lost 10 24 Athens 1986 Won 20 16 Auburn 1987 Lost 11 27 Athens 1	١	1971	Lost	20	
1974 Lost 13 17 Auburn 1975 Won 28 13 Athens 1976 Won 28 0 Auburn 1977 Lost 14 33 Athens 1978 Tie 22 2 Auburn 1979 Lost 13 33 Athens 1980 Won 31 21 Auburn 1981 Won 24 13 Athens 1982 Won 19 14 Auburn 1983 Lost 7 13 Athens 1984 Lost 12 21 Auburn 1985 Lost 10 24 Athens 1984 Lost 10 24 Athens 1985 Lost 10 20 Auburn 1985 Lost 11 27 Athens 1988 Lost 10 20 Auburn	١				
1974 Lost 13 17 Auburn 1975 Won 28 13 Athens 1976 Won 28 0 Auburn 1977 Lost 14 33 Athens 1978 Tie 22 2 Auburn 1979 Lost 13 33 Athens 1980 Won 31 21 Auburn 1981 Won 24 13 Athens 1982 Won 19 14 Auburn 1983 Lost 7 13 Athens 1984 Lost 12 21 Auburn 1985 Lost 10 24 Athens 1984 Lost 10 24 Athens 1985 Lost 10 20 Auburn 1985 Lost 11 27 Athens 1988 Lost 10 20 Auburn	١				
1975 Won 28 13 Athens 1976 Won 28 0 Auburn 1977 Lost 14 33 Athens 1978 Tie 22 22 Auburn 1979 Lost 13 33 Athens 1980 Won 31 21 Auburn 1981 Won 24 13 Athens 1982 Won 19 14 Auburn 1983 Lost 12 21 Auburn 1984 Lost 12 21 Auburn 1985 Lost 10 24 Athens 1986 Won 20 16 Auburn 1987 Lost 11 27 Athens 1988 Lost 10 20 Auburn 1989 Lost 3 20 Athens 1990 Lost 10 33 Auburn	١				
1976 Won 28 0	١				
1977 Lost 14 33 Athens 1978 Tie 22 22 Auburn 1979 Lost 13 33 Athens 1980 Won 31 21 Auburn 1981 Won 24 13 Athens 1982 Won 19 14 Auburn 1983 Lost 7 13 Athens 1984 Lost 12 21 Auburn 1985 Lost 10 24 Athens 1986 Won 20 16 Auburn 1987 Lost 11 27 Athens 1988 Lost 10 20 Auburn 1989 Lost 3 20 Athens 1999 Lost 3 20 Athens 1999 Won 14 10 Auburn 1993 Lost 28 42 Athens	١	1976			
1978 Tie 22 22 Auburn 1979 Lost 13 33 Athens 1980 Won 31 21 Auburn 1981 Won 24 13 Athens 1982 Won 19 14 Auburn 1983 Lost 7 13 Athens 1984 Lost 12 21 Auburn 1985 Lost 10 24 Athens 1986 Won 20 16 Auburn 1987 Lost 11 27 Athens 1988 Lost 10 20 Auburn 1988 Lost 10 20 Auburn 1989 Lost 10 33 Auburn 1991 Won 37 27 Athens 1992 Won 14 10 Auburn 1993 Lost 28 42 Athens <td< td=""><td>١</td><td></td><td></td><td></td><td></td></td<>	١				
1979	١				
1980 Won 31 21 Auburn 1981 Won 24 13 Athens 1982 Won 19 14 Auburn 1983 Lost 7 13 Athens 1984 Lost 12 21 Auburn 1985 Lost 10 24 Athens 1986 Won 20 16 Auburn 1987 Lost 11 27 Athens 1988 Lost 10 20 Auburn 1989 Lost 3 20 Athens 1990 Lost 10 33 Auburn 1991 Won 37 27 Athens 1992 Won 14 10 Auburn 1993 Lost 28 42 Athens 1994 Tie 23 23 Auburn 1995 Lost 31 37 Athens 1994 Tie 23 23 Auburn 1995 Lost 31 37 Athens 1996 W (OT) 56 49 Auburn 1997 Lost 34 45 Athens 1998 Won 28 17 Auburn 1999 Lost 21 38 Athens 2000 L (OT) 26 29 Auburn 2001 Lost 17 24 Athens 2002 Won 24 21 Auburn 2003 Won 26 7 Athens 2004 Lost 6 24 Auburn 2005 Lost 30 31 Athens 2006 Won 37 15 Auburn 2007 Won 45 20 Athens 2008 Won 17 13 Auburn 2009 Won 31 24 Athens 2010 Lost 31 49 Auburn 2011 Won 45 7 Athens 2011 Won	١	1,,,			
1981 Won 24 13	11				
1982 Won 19 14	Ш				
1983	$\ $				
1984	Ш				
1985	Ш				
1986 Won 20 16 Auburn 1987 Lost 11 27 Athens 1988 Lost 10 20 Auburn 1989 Lost 3 20 Athens 1990 Lost 10 33 Auburn 1991 Won 37 27 Athens 1992 Won 14 10 Auburn 1993 Lost 28 42 Athens 1994 Tie 23 23 Auburn 1995 Lost 31 37 Athens 1996 W (OT) 56 49 Auburn 1997 Lost 34 45 Athens 1998 Won 28 17 Auburn 1999 Lost 21 38 Athens 1998 Won 28 17 Auburn 1999 Lost 21 38 Athens 2000 L (OT) 26 29 Auburn 2001 Lost 17 24 Athens 2002 Won 24 21 Auburn 2003 Won 26 7 Athens 2004 Lost 6 24 Auburn 2005 Lost 30 31 Athens 2006 Won 37 15 Auburn 2007 Won 45 20 Athens 2008 Won 17 13 Auburn 2009 Won 31 24 Athens 2010 Lost 31 49 Auburn 2011 Won 45 7 Athens 2011 Mon 25 7 Athens 2011 Won 45 7 Athens 2011 Won 45 7 Athens 2011 Won 25 7 Athens 2011 Mon 25 7	$\ $				
1987	Ш				
1988	Ш				
1989	П				
1990	П				
1991 Won 37 27 Athens 1992 Won 14 10 Auburn 1993 Lost 28 42 Athens 1994 Tie 23 23 Auburn 1995 Lost 31 37 Athens 1996 W (OT) 56 49 Auburn 1997 Lost 34 45 Athens 1998 Won 28 17 Auburn 1999 Lost 21 38 Athens 2000 L (OT) 26 29 Auburn 2001 Lost 17 24 Athens 2002 Won 24 21 Auburn 2003 Won 26 7 Athens 2004 Lost 6 24 Auburn 2005 Lost 30 31 Athens 2006 Won 37 15 Auburn 2007 Won 45 20 Athens 2008 Won 17 13 Auburn 2009 Won 31 24 Athens 2010 Lost 31 49 Auburn 2011 Won 45 7 Athens 2011 Mon 20 4 Athens 2011 Won 45 7 Athens 2011 Mon 25 7 Athens 2012 Mon 25 7 Athens 2014 Mon 25 7 Athens 2016 Mon 25 7 Athens	П				
1992 Won 14 10	П				
1993	П				
1994 Tie	П				
1995 Lost 31 37 Athens 1996 W (OT) 56 49 Auburn 1997 Lost 34 45 Athens 1998 Won 28 17 Auburn 1999 Lost 21 38 Athens 2000 L (OT) 26 29 Auburn 2001 Lost 17 24 Athens 2002 Won 24 21 Auburn 2003 Won 26 7 Athens 2004 Lost 6 24 Auburn 2005 Lost 30 31 Athens 2006 Won 37 15 Auburn 2007 Won 45 20 Athens 2008 Won 17 13 Auburn 2009 Won 31 24 Athens 2010 Lost 31 49 Auburn 2011	П				
1996 W (OT) 56	П				
1997 Lost 34 45 Athens 1998 Won 28 17 Auburn 1999 Lost 21 38 Athens 2000 L (OT) 26 29 Auburn 2001 Lost 17 24 Athens 2002 Won 24 21 Auburn 2003 Won 26 7 Athens 2004 Lost 6 24 Auburn 2005 Lost 30 31 Athens 2006 Won 37 15 Auburn 2007 Won 45 20 Athens 2008 Won 17 13 Auburn 2009 Won 31 24 Athens 2010 Lost 31 49 Auburn 2011 Won 45 7 Athens	П				
1998 Won 28 17	П				
1999	П				
2000 L (OT) 26 29 Auburn 2001 Lost 17 24 Athens 2002 Won 24 21 Auburn 2003 Won 26 7 Athens 2004 Lost 6 24 Auburn 2005 Lost 30 31 Athens 2006 Won 37 15 Auburn 2007 Won 45 20 Athens 2008 Won 17 13 Auburn 2009 Won 31 24 Athens 2010 Lost 31 49 Auburn 2011 Won 45 7 Athens	П				
2001	П				
2002 Won 24 21 Auburn 2003 Won 26 7 Athens 2004 Lost 6 24 Auburn 2005 Lost 30 31 Athens 2006 Won 37 15 Auburn 2007 Won 45 20 Athens 2008 Won 17 13 Auburn 2009 Won 31 24 Athens 2010 Lost 31 49 Auburn 2011 Won 45 7 Athens	П				
2003 Won 26 7	П				
2004 Lost 6 24 Auburn 2005 Lost 30 31 Athens 2006 Won 37 15 Auburn 2007 Won 45 20 Athens 2008 Won 17 13 Auburn 2009 Won 31 24 Athens 2010 Lost 31 49 Auburn 2011 Won 45 7 Athens	П				
2005 Lost 30 31 Athens 2006 Won 37 15 Auburn 2007 Won 45 20 Athens 2008 Won 17 13 Auburn 2009 Won 31 24 Athens 2010 Lost 31 49 Auburn 2011 Won 45 7 Athens	П				
2006 Won 37 15 Auburn 2007 Won 45 20 Athens 2008 Won 17 13 Auburn 2009 Won 31 24 Athens 2010 Lost 31 49 Auburn 2011 Won 45 7 Athens	П				
2007 Won 45 20Athens 2008 Won 17 13Auburn 2009 Won 31 24Athens 2010 Lost 31 49Auburn 2011 Won 45 7Athens	П				
2008 Won 17 13Auburn 2009 Won 31 24Athens 2010 Lost 31 49Auburn 2011 Won 45 7Athens	П				
2009 Won 31 24Athens 2010 Lost 31 49Auburn 2011 Won 45 7Athens	П				
2010 Lost 31 49Auburn 2011 Won 45 7Athens	П				
2011 Won 45 7Athens	П				
	П				
2012 Won 38 UAuburn					
	l	2012	won	38	UAuburn

2013 Lost	38	43Auburn
2014 Won	34	7Athens
TOTALS	1920	1821
Record at Hon	ne: 13-18	3-0
Record at Sant	ord Stac	lium: 12-17-0
Record at Aub	urn: 15-	11-2
Record at Jord	an Hare	Stadium: 15-11-2
Record at Colu	ımbus:	22-16-2
Record at Neu	tral Sites	s: 27-26-6
Games Decide	d by 7 p	oints or less: 23-19-8
Longest Winni	ng Strea	ık: 9 (1923-1931)
Longest Losin	g Streak	: 6 (1953-58)
Last 10 Meetin	igs: 7-3	
Biggest Win: 4	1 (41-0	in 1946)
Biggest Loss:	44 (44-0	in 1900)

	AUGUSTA A.C.			
		2	-0-0	
1893	Won	24	0Augusta	
1894	Won	66	0Augusta	
		BA	YLOR	
		4	-0-0	
1972	Won	24	14Athens	
1978	Won	16	14Athens	
1985	Won		14Athens	
1989	Won	15	3Athens	

	В	OIS	E STATE
		1	-1-0
2005	Won	48	13Athens
2011	Lost	21	35 Atlanta

BOSTON COLLEGE			
		2	-2-0
1950	Won	19	7Boston

1950	Won	19	7Boston
1951	Won	35	28Athens
1986	Lost	24	27Tampa
2001	Lost	16	20Nashville

BRIGHAM YOUNG 1-0-0 1982 Won 17 14.....Athens

		BUI	FFALO	
		1	-0-0	
2012	Won	45	23At	hens

CALIFORNIA 2-0-0

24Athens	5	3	Won	1976
13Athens	7	2	Won	1981

CAL STATE FULLERTON 2-0-0 1001 Won 27

1992	Won	56	0Athens

CENTRAL FLORIDA 1-1-0

1999	Won	24	23Athen
2010	Lost	6	23Athen 10Memphi

CENTRAL MICHIGAN 1-0-0

2008 Won 56 17.....Athens

CENTRE

1-1-1					
1923	Tie	3	3	Athens	
1924	Lost	7	14I	Danville, KY	
1941	Won	47	6	Athens	

CHARLESTON SOUTHERN 1-0-0

2014 Won 55 9.....Athens

CHATTANOOGA 0 0 1

ı			0	-0-1
l	1912	Won	33	0Athens
l	1915	Tie	6	6Chattanooga
١	1935	Won	40	0Chattanooga
	1942	Won	40	0Chattanooga



SERIES RECORDS



			B	
	1945	Won	34	7Chattanooga
	1946	Won	48	27Chattanooga
	1947	Won	27	0Chattanooga
	1948	Won	14	7Athens
	1949	Won	42	6Athens
			CHIC	CAGO
	1922	Lost	0-	1-0
	1922	Lost		20Chicago
				INNATI 0-0
	1942	Won	35	13 Cincinnati
	1976	Won	31	17Athens
				ADEL 0-1
	1909	Tie	0	0Charleston
	1912	Won	33	0Athens
	1914	Won	13	0Athens
	1915 1916	Won Won	39 6	0Charleston 0Athens
	1919	Won	28	0Athens
	1920	Won	40	0Athens
	1938	Won	20	12Athens
	1939 1958	Won Won	26 76	0Athens 0Athens
	1750	****		MSON
ហ				18-4
H	1897	Won	24	0Athens
50	1898	Won	20	8Athens
	1899 1900	Won Lost	11 5	0Athens
	1900	Lost	5	39Athens 29Athens
Ĺ	1902	Lost	0	36Clemson
Э.	1903	Lost	0	29Athens
5	1904 1905	Lost Lost	0	10Clemson 35Athens
M	1906	Lost	0	6Clemson
	1907	Won	8	0Augusta
	1908	Won	6	0Augusta
	1909 1910	Lost Tie	0	5Augusta 0Augusta
U	1911	Won	23	0Augusta
DRG	1912	Won	27	5Augusta
<u></u>	1913 1914	Won Lost	18 13	15Augusta 35Athens
\mathbf{H}	1914	Won	13	0Athens
Ü	1916	Won	26	0Anderson
0	1919	Tie	0	0Athens
L	1920 1921	Won Won	55 28	0Athens 0Athens
	1927	Won	32	0Athens
	1932	Won	32	18Clemson
2	1937	Won	14	0Athens
	1944 1945	Won Won	21 20	7Athens 0Athens
	1946	Won	35	12Athens
	1947	Won	21	6Athens
//	1954 1955	Won Lost	14 7	7Athens 26Clemson
	1962	Won	24	16Clemson
	1963	Tie	7	7Clemson
	1964	Won	19	7Athens
	1965 1967	Won Won	23 24	9Athens 17Clemson
	1968	Won	31	13Athens
	1969	Won	30	0Clemson
	1970 1971	Won Won	38 28	0Athens 0Clemson
	1973	Won	31	14Athens
	1974	Lost	24	28Clemson
	1975	Won	35	7Athens
	1976 1977	Won Lost	41 6	0Clemson 7Athens
	1978	Won	12	0Athens
	1979 1980	Lost	7 20	12Clemson
	1980	Won Lost	3	16Athens 13Clemson
	1982	Won	13	7Athens
	1983	Tie	16	16Clemson
	1984 1985	Won Won	26 20	23Athens 13Clemson
	1986	Lost	28	31Athens
	1987	Lost	20	21Clemson

N.E	LU	NDS	
	Won Won Lost Won ALS d at Hon	3 34	ens 19 ens 19 on 19 ens 19 on 19 on 19
Record Record Games Longe Longe Last 16 Bigges Bigges	d at Mend at Neus Decide st Winningst Losin 0 Meetingst Win: 5 st Loss:	55 (55-0 in 1920) 36 (36-0 in 1902)	19 19 19 4 19 54) 19 19 19 19
(COAS	STAL CAROLINA 1-0-0	19 19
2011	Won	59 0Athe	ens 19
2006 2010	Won	COLORADO 1-1-0 14 13Athe 27 29Bould	19 19 19 20 19
		COLUMBIA	19
1940 1941	Lost Won	1-1-0 13 19New Yo 7 3New Yo	ork 19
1905	Cl	JMBERLAND 0-1-0 0 39Athe	19 19
	D	AHLONEGA	19
1905 1907 1908 1913 1914 1915	Won Won Won Won Won	6-0-0 16 12 Athe 57 0 Athe 16 0 Athe 51 0 Athe 81 0 Athe 64 0 Athe	ens 19 19 19 19 19 19 19 19 19 19 19 19 19 1
	D/	ANIEL FIELD	19
1943 1944	Lost Won		sta 19 19 2ns 19 19
	D	ARTMOUTH 1-1-0	19
1921 1941	Lost Won	0 7Atlar 35 0Athe	
	!	2-2-1	19 19
1901 1902 1906 1908 1909	Lost Won Lost Won Tie	6 16Athe 27 0Athe 0 15Athe 2 0Athe 0 0Athe	ens 19 ens 19 ens 19 ens 19
		DUKE	19
1986	Won	1-0-0 31 7Athe	19
1949	Won	1-0-0 40 0Athe	19
	EAS	ST CAROLINA	20
1990	Won	1-0-0 19 15Athe	1 1 20

FLORIDA

50-41-2

39

0.....Macon

0...... Jacksonville

0.....A thens

1904 Won

1915 Won

1916 Won

21.....Clemson

1919	Won	16	0Tampa
1920	Won	56	0Athens
1926	Won	32	9Athens
1927	Won	28	0 Jacksonville
1928	Lost	6	26Savannah
1929	Lost	6	18 Jacksonville
1930	Tie	0	0Savannah
1931	Won	33	6Gainesville
1932	Won	33	12Athens
1933	Won	14	0 Jacksonville
1934	Won	14	0 Jacksonville
1935	Won	7	0 Jacksonville
1936	Won	26	8 Jacksonville
1937	Lost	0	6 Jacksonville
1938	Won	19	6 Jacksonville
1939	Won	6	2 Jacksonville
1940 1941	Lost	13 19	18 Jacksonville 3 Jacksonville
1941	Won Won	75	0 Jacksonville
1942	Won	38	12 Jacksonville
1945	Won	34	0 Jacksonville
1946	Won	33	14 Jacksonville
1947	Won	34	6 Jacksonville
1948	Won	20	12 Jacksonville
1949	Lost	7	28 Jacksonville
1950	Won	6	0 Jacksonville
1951	Won	7	6 Jacksonville
1952	Lost	Ó	30 Jacksonville
1953	Lost	7	21 Jacksonville
1954	Won	14	13 Jacksonville
1955	Lost	13	19 Jacksonville
1956	Lost	0	28 Jacksonville
1957	Lost	0	22 Jacksonville
1958	Lost	6	7 Jacksonville
1959	Won	21	10 Jacksonville
1960	Lost	14	22 Jacksonville
1961	Lost	14	21 Jacksonville
1962	Lost	15	23 Jacksonville
1963	Lost	14	21 Jacksonville
1964	Won	14	7 Jacksonville
1965 1966	Lost Won	10 27	14 Jacksonville
1966	Lost	16	10 Jacksonville 17 Jacksonville
1968	Won	51	0 Jacksonville
1969	Tie	13	13 Jacksonville
1970	Lost	17	24 Jacksonville
1971	Won	49	7 Jacksonville
1972	Won	10	7 Jacksonville
1973	Lost	10	11 Jacksonville
1974	Won	17	16 Jacksonville
1975	Won	10	7 Jacksonville
1976	Won	41	27 Jacksonville
1977	Lost	17	22 Jacksonville
1978	Won	24	22 Jacksonville
1979	Won	33	10 Jacksonville
1980	Won	26	21 Jacksonville
1981	Won	26	21 Jacksonville
1982	Won	44	0 Jacksonville
1983	Won	10	9 Jacksonville
1984 1985	Lost	0 24	27 Jacksonville
1985	Won Lost	24 19	3 Jacksonville 31 Jacksonville
1980	Won	23	10 Jacksonville
1988	Won	26	3 Jacksonville
1989	Won	17	10 Jacksonville
1990	Lost	7	38 Jacksonville
1991	Lost	13	45 Jacksonville
1992	Lost	24	26 Jacksonville
1993	Lost	26	33 Jacksonville
1994	Lost	14	52Gainesville
1995	Lost	17	52Athens
1996	Lost	7	47 Jacksonville
1997	Won	37	17 Jacksonville
1998	Lost	7	38 Jacksonville
1999	Lost	14	30 Jacksonville
2000	Lost	23	34 Jacksonville
2001	Lost	10	24 Jacksonville
	Lost	13	20 Jacksonville
2002	_	13	16 Jacksonville
2002 2003	Lost		
2002 2003 2004	Lost Won	31	24 Jacksonville
2002 2003 2004 2005	Lost Won Lost	31 10	24 Jacksonville 14 Jacksonville
2002 2003 2004 2005 2006	Lost Won Lost Lost	31 10 14	24 Jacksonville 14 Jacksonville 21 Jacksonville
2002 2003 2004 2005 2006 2007	Lost Won Lost Lost Won	31 10 14 42	24Jacksonville 14Jacksonville 21Jacksonville 30Jacksonville
2002 2003 2004 2005 2006 2007 2008	Lost Won Lost Lost Won Lost	31 10 14 42 10	24Jacksonville 14Jacksonville 21Jacksonville 30Jacksonville 49Jacksonville
2002 2003 2004 2005 2006 2007	Lost Won Lost Lost Won	31 10 14 42	24Jacksonville 14Jacksonville 21Jacksonville 30Jacksonville

_							
			Won Won	24	20 Jacksonville		
					20 Jacksonville		
					38 Jacksonville		
	Ш	TOTA	LS	1827	1530		
	Ш	Record	at Hom	e: 4-1-0			
	Ш	Record	at Sanfo	ord Stad	lium: 1-1-0		
	Ш	Record	at Gain	esville:	1-1-0		
	Ш	Record at Florida Field: 1-1-0					
	Ш	Record at Jacksonville: 43-39-1					
	Ш	Record at Neutral Sites: 43-37-2					
	Ш	Games Decided by 7 points or less: 16-18-2					
	Ш	Longest Winning Streak: 7 (1941-48), (1904-					
	Ш	27)					
	Ш	Longest Losing Streak: 7 ('90-96)					
	Ш	Last 10 Meetings: 4-6					
	Ш	Bigges	t Win: 7	5 (75-0	in 1942)		
	Ш	Bigges	t Loss: 4	0 (7-47	in 1996)		

FLORIDA ATLANTIC

2012 Won 56 20.....Athens

FLORIDA STATE

	6-4-1					
1954	Won	14	0Tallahassee			
1955	Won	47	14Tallahassee			
1956	Won	3	0Athens			
1958	Won	28	13 Jacksonville			
1959	Won	42	0Athens			
1961	Lost	0	Tallahassee			
1962	Lost	0	18Athens			
1964	Lost	14	17Athens			
1965	Lost	3	10Tallahassee			
1984	Tie	17	17Orlando			
2002	Won	26	13 New Orleans			

FORDHAM 0-0-1

0-0-1 1936 Tie 7 7.....New York

FURMAN

21-2-0					
1893	Won	22	8Augusta		
1902	Won	11	0Athens		
1916	Won	49	0Athens		
1920	Won	7	0Greenville		
1921	Won	27	7Athens		
1922	Won	7	0Greenville		
1924	Won	23	0Augusta		
1925	Won	21	0Augusta		
1926	Lost	7	14Athens		
1927	Won	32	0Athens		
1928	Won	7	0Athens		
1929	Won	27	0Athens		
1934	Won	7	2Greenville		
1935	Won	31	7Athens		
1936	Won	13	0Athens		
1938	Won	38	7Athens		
1939	Lost	0	20 Greenville		
1942	Won	40	7Athens		
1946	Won	70	7Greenville		
1947	Won	13	7Athens		
1948	Won	33	0Athens		
1949	Won	25	0Athens		
1950	Won	40	0Athens		
TOTALS 550 86					
Record at Home: 14-1-0					
Record at Sanford Stadium: 9-0-0					
Record at Greenville: 4-1-0					

Record at Greenville: 4-1-0 Record at Neutral Sites: 3-0-0

Games Decided by 7 points or less: 5-1-0 Longest Winning Streak: 8 (1893-1925) Longest Losing Streak: 1 (1926, 1939)

Longest Losing Streak: 1 (1926, 193 Last 10 Meetings: 9-1 Biggest Win: 63 (70-7 in 1946)

Biggest Win: 63 (70-7 in 1946) Biggest Loss: 20 (20-0 in 1939)

GEORGE WASHINGTON 1-0-01951 Won 33 0.......Athens

1987 Lost



GEORGIA SOUTHERN							
	5-0-0						
1992	Won	34	7Athens				
2000	Won	29	7Athens				
2004	Won	48	28Athens				
2008	Won	45	21Athens				
2012	Won	45	14Athens				
GEORGIA TECH							

2012 Won	45	14Athens
GE	ORO	GIA TECH
		-38-5
1893 Lost	6	28Athens
1897 Won 1898 Won	28 15	0Athens 0Athens
1899 Won	20	0Athens
1900 Won 1902 Tie	12 0	0 Atlanta 0 Atlanta
1902 He 1903 Won	38	0 Atlanta
1904 Lost	6	23 Atlanta
1905 Lost 1906 Lost	0	46 Atlanta 17 Atlanta
1907 Lost	6	10 Atlanta
1909 Lost	6	12 Atlanta
1910 Won 1911 Won	11 5	6 Atlanta 0 Atlanta
1912 Won	20	0 Atlanta
1913 Won 1914 Lost	14 0	0 Atlanta 7 Atlanta
1914 Lost 1915 Tie	0	0 Atlanta
1916 Lost	0	21 Atlanta
1925 Lost 1926 Won	0 14	3 Atlanta 13 Atlanta
1927 Lost	0	12 Atlanta
1928 Lost 1929 Won	6 12	20 Atlanta 6 Athens
1930 Won	13	0Atlanta
1931 Won	35	6 Atlanta
1932 Tie 1933 Won	0 7	0 Atlanta 6 Atlanta
1934 Won	7	0Athens
1935 Lost 1936 Won	7	19 Atlanta 6Athens
1936 Won 1937 Tie	16 6	6 Atlanta
1938 Tie	0	0Athens
1939 Lost 1940 Won	0 21	13 Atlanta 19 Athens
1941 Won	21	0Atlanta
1942 Won	34	0Athens
1943 *Lost 1944 *Lost	0	48 Atlanta 44Athens
1945 Won	33	0 Atlanta
1946 Won 1947 Lost	35 0	7Athens 7 Atlanta
1948 Won	21	13Athens
1949 Lost	6	7 Atlanta
1950 Lost 1951 Lost	0 6	7Athens 48Atlanta
1952 Lost	9	23Athens
1953 Lost 1954 Lost	12 3	28 Atlanta 7Athens
1955 Lost	3	21Atlanta
1956 Lost	0 7	35Athens 0Atlanta
1957 Won 1958 Won	16	0 Atlanta 3Athens
1959 Won	21	14 Atlanta
1960 Won 1961 Lost	7 7	6Athens 22 Atlanta
1962 Lost	6	37Athens
1963 Lost 1964 Won	3 7	14 Atlanta 0 Athens
1964 Won	17	7 Atlanta
1966 Won	23	14Athens
1967 Won 1968 Won	21 47	14 Atlanta 8Athens
1969 Lost	0	6 Atlanta
1970 Lost 1971 Won	7 28	17Athens 24 Atlanta
1971 Won 1972 Won	28 27	7Athens
1973 Won	10	3 Atlanta
1974 Lost 1975 Won	14 42	34Athens 26Atlanta
1976 Won	13	10Athens
1977 Lost 1978 Won	7 29	16 Atlanta 28 Athens
1979 Won	16	3Atlanta
1980 Won	38	20Athens
1981 Won	44	7 Atlanta

1002	***	20	10 A.1			
1982 1983	Won Won	38 27	18Athens			
1984	Lost	18	24 Atlanta 35 Athens			
1985	Lost	16	20 Atlanta			
1986	Won	31	24Athens			
1987	Won	30	16 Atlanta			
1988	Won	24	3Athens			
1989	Lost	22	33 Atlanta			
1990	Lost	23	40Athens			
1991 1992	Won	18	15 Atlanta			
1992	Won Won	31 43	17Athens 10Atlanta			
1994	Won	48	10Atlanta			
1995	Won	18	17 Atlanta			
1996	Won	19	10Athens			
1997	Won	27	24 Atlanta			
1998	Lost	19	22Athens			
1999	L(OT)	48	51 Atlanta			
2000	Lost	15	27Athens			
2001	Won	31	17 Atlanta			
2002	Won Won	51 34	7Athens			
2003 2004	Won	19	17 Atlanta 13 Athens			
2004	Won	14	7 Atlanta			
2006	Won	15	12Athens			
2007	Won	31	17 Atlanta			
2008	Lost	42	45Athens			
2009	Won	30	24 Atlanta			
2010	Won	42	34Athens			
2011	Won	31	17 Atlanta			
2012	Won	42	10Athens 34Atlanta			
2013 2014	W (OT L (OT)		30Atlanta			
TOTA		1903	1617			
	l at Home					
			dium: 27-14-1			
	l at Atlant					
			ım/Grant Field: 29-20-3			
			points or less: 26-14-5 ak: 7 (2001-2007,			
1991-9		gouce	ak. 7 (2001-2007,			
		Streak	:: 8 ('49-56)			
) Meeting					
	t Win: 44 t Loss: 48					
Digges	t LOSS. 40					
			RDON			
		-	-0-0			
1910	Won	79	0Athens			
	HAR	DIN	-SIMMONS			
40.50		-	-0-0			
1959	Won	35	6Athens			
		HAF	RVARD			
		0	-1-0			
1921	Lost	7	10 Cambridge			
		НΔ	WAI'I			
			-0-0			
2007	Won	41	10 New Orleans			
2007	WOII	41	10New Orleans			
	н	OLY	CROSS			
			-3-0			
1937	Lost	6	7Boston			
1938	Lost	6	29 Worcester			
1939	Lost	0	13Athens			
		u O I	ICTON			
			JSTON			
107	Τ - 4		-2-1			
	Lost	14	15Houston			
1968 1974		10 24	10 Athens 31 Athens			
2001		35	7 Athens			
2001		22				
HOWARR						
	,,	НΟ\	NARD			
	.,		NARD -0-0			
1943	Won					
1943		1	-0-0			

JACKSONVILLE NAVAL A.S. 1-0-0

1942 Won 14 0......Macon

KENT STATE UNIV.

1-0-0 1998 Won 56 3......Athens

KENTUCKY

54-12-2					
1939	Lost	6	13Louisville		
1940	Tie	7	7Athens		
1942	Won	7	6Louisville		
1944 1945	Won Won	13 48	12Athens 6Lexington		
1946	Won	28	13Athens		
1947	Lost	0	26Lexington		
1948	Won	35	12Athens		
1949	Lost	0	25Lexington		
1956	Lost	7	14Athens		
1957	Won Won	33 28	14Lexington 0Athens		
1958 1959	Won	28 14	7Lexington		
1960	Won	17	13Lexington		
1961	Won	16	15Athens		
1962	Tie	7	7Athens		
1963	Won	17	14Lexington		
1964 1965	Won	21	7Athens		
1965	Lost Won	10 27	28Lexington 15Athens		
1967	Won	31	7Lexington		
1968	Won	35	14Lexington		
1969	Won	30	0Athens		
1970	Won	19	3Lexington		
1971	Won	34	0Athens		
1972 1973	Won Lost	13 7	7Lexington 12Athens		
1974	Won	24	20Lexington		
1975	Won	21	13Athens		
1976	Won	31	7Lexington		
1977	Lost	0	33Athens		
1978	Won	17	16Lexington		
1979 1980	Won Won	20 27	6Athens 0Lexington		
1981	Won	21	0Athens		
1982	Won	27	14Lexington		
1983	Won	47	21Athens		
1984	Won	37	7Lexington		
1985 1986	Won Won	26 31	6Athens		
1980	Won	17	9Lexington 14Athens		
1988	Lost	10	16Lexington		
1989	Won	34	23Athens		
1990	Lost	24	26Lexington		
1991	Won	49	27Athens		
1992 1993	Won Won	40 33	7Lexington		
1993	Won	34	28Athens 30Lexington		
1995	Won	12	3Athens		
1996	Lost	17	24Lexington		
1997	Won	23	13Athens		
1998	Won	28	26Lexington		
1999 2000	Won Won	49 34	34Athens 30Lexington		
2000	Won	43	29Athens		
2002	Won	52	24Lexington		
2003	Won	30	10Athens		
2004	Won	62	17Lexington		
2005	Won	45	13Athens		
2006	Lost	20	24Lexington		
2007 2008	Won Won	24 42	13Athens 38Lexington		
2009	Lost	27	34Athens		
2010	Won	44	31Lexington		
2011	Won	19	10Athens		
2012	Won	29	24Lexington		
2013	Won	59	17Athens		
2014 TOT A	Won	63 1784	31Lexington 1055		
		17 64 ne: 26-4-			
		Ford Stad			

Longest Winning Streak: 10 (1978-1987) Longest Losing Streak: 2 ('49-56) Last 10 Meetings: 8-2 Biggest Win: 45 (62-17 in 2004) Biggest Loss: 33 (33-0 in 1977)

LOCUST GROVE 1-0-0

1910 Won 101 0......Athens

LOUISIANA-LAFAYETTE

1-0-0 55 7.....Athens 2010 Won

LOUISIANA MONROE (formerly Northeast Louisiana)

3-0-0

1994	Won	70	6Athens
1997	Won	42	3Athens
2005	Won	44	6Athens 3Athens 7Athens

LOUISVILLE

1-0-0 37 14......Charlotte 2014 Won

LSU

13-16-1					
1928	Lost	12	13Athens		
1935	Lost	0	13Athens		
1936	Lost	7	47Baton Rouge		
1943	Lost	27	34 Baton Rouge		
1943	Lost	6	27Columbus		
1944	Lost	7	15 Atlanta		
1945	Lost	0	32Athens		
1947	Won	35	19Athens		
1948	Won	22	0 Baton Rouge		
1949	Won	7	0Athens		
1950	Tie	13	13 Baton Rouge		
1951	Lost	0	7Athens		
1952	Won	27	14 Baton Rouge		
1953	Lost	6	14Athens		
1978	Won	24	17 Baton Rouge		
1979	Won	21	14Athens		
1986	Lost	14	23 Baton Rouge		
1987	Lost	23	26Athens		
1990	Lost	13	18 Baton Rouge		
1991	Won	31	10Athens		
1998	Won	28	27Baton Rouge		
1999	Won	23	22Athens		
2003	Lost	10	17 Baton Rouge		
2003	Lost	13	34 Atlanta		
2004	Won	45	16Athens		
2005	Won	34	14 Atlanta		
2008	Won	52	38 Baton Rouge		
2009	Lost	13	20Athens		
2011	Lost	10	42 Atlanta		
2013	Won	44	41Athens		
TOTA		557	586		
Record		ne: 7-7-0			

Record at Sanford Stadium: 7-7-0

Record at Baton Rouge: 5-5-1 Record at Tiger Stadium: 5-5-1

Record at Neutral Sites: 1-4-0

Games Decided by 7 points or less: 7-7-0 Longest Winning Streak: 3 (1947-1949, '91-'99, '04-05, 08)

Longest Losing Streak: 7 (1928-1945)

Last 10 Meetings: 6-4 Biggest Win: 29 (45-16 in 2004)

Biggest Loss: 40 (47-7 in 1936)

MARSHALL 1-0-0

13 3.....Athens 2004 Won

MARYLAND

2-3-1

1948	Tie	20	20 Jacksonville
1950	Won	27	7Athens
1951	Lost	7	43Athens
1952	Lost	0	37Athens
1953	Lost	13	40 College Park
1973	Won	17	16 Atlanta

1981 Won



Record at Sanford Stadium: 26-4-2

Record at Commonwealth Stadium: 17-4-0 Record at Neutral Sites: 1-1-0

Games Decided by 7 points or less: 16-8-2

Record at Lexington: 26-7-0

2010 Won 55

1-0-0

7.....Athens

> SERIES RECORDS

E			
		MEI	MD
	1002		34
	1982 1984	Won Won	13
			MI
	1892 1906	Won Won	50 55
	1907 1908	Won Won	26 11
	1910 1911	Won Won	21
	1921 1922	Won Won	28 41
	1923 1924	Won Won	7 26
	1925 1926	Won Won	32 20
	1927 1928	Won	26 52
	1930 1933	Won Won Won	51 13
	1935 1936	Won Won	31
	1937 1938	Won Won	19 28
	1939 1941	Won Won	16 81
Ŋ	TOTA		65
U	Record	l at Sanfo	rd S
		l at Maco Decided st Winnin	
	Last 10	Meeting t Win: 81	s: 10
		MIA	MI
m	1937	Won	26
4	1938 1939	Lost Won	7 13
ਰੀ	1940 1945	Won Won	28 27
ř	1948 1949	Won Lost	42 9
	1952 1956	Won Tie	35 7
Ü	1961 1963	Lost Won	7 31
n	1966	Lost	6
		N	IIA
N	1974	Lost	10
			MIC
	1957 1965	Lost Won	0 15
		MIC	HIC
	1989	Won	34
	2008 2011	Won L (OT)	24 30
	MID	DLE 1	ΓEI
	2003	Won	29
		I.	IIS.

	9							
ME	MDL	IIS STATE	1973	Won	20	0Athens		
IVIE			1974	Won	49	0Athens		
1982 Won	34	- 0-0 3Athens	1975	Lost	13	28Oxford		
1982 Won	13	3Athens	1976	Lost	17	21Oxford		
150. ((01			1977 1978	Won Won	14 42	13Athens 7Athens		
	ME	RCER	1979	Won	24	21Oxford		
	22	2-0-0	1980	Won	28	21Athens		
1892 Won	50	0Athens	1981	Won	37	7Oxford		
1906 Won	55	0Macon	1982	Won	33	10Athens		
1907 Won 1908 Won	26 11	6Macon 0Macon	1983 1984	Won Won	36 18	11Oxford 12Athens		
1910 Won	21	0Athens	1985	Won	49	21 Jackson		
1911 Won	8	5Athens	1986	Won	14	10Athens		
1921 Won	28	0Athens	1987	Won	31	14Oxford		
1922 Won	41	0Athens	1988	Won	36	12Athens		
1923 Won 1924 Won	7 26	0Athens 7Athens	1989 1990	Lost Lost	13 12	17Oxford 28Athens		
1925 Won	32	0Macon	1991	Won	37	17Oxford		
1926 Won	20	0Athens	1992	Won	37	11Athens		
1927 Won	26	7Athens	1993	Lost	14	31Oxford		
1928 Won	52	0Athens	1994	Won	17	14Athens		
1930 Won 1933 Won	51 13	0Athens 12Macon	1995 1996	Lost Lost	10 27	18Oxford 31Athens		
1935 Won	31	0Athens	1990	Won	21	14Oxford		
1936 Won	15	6Athens	1998	Won	24	17Athens		
1937 Won	19	0Athens	1999	Won	20	17Oxford		
1938 Won	28	19Athens	2000	Won	32	14Athens		
1939 Won 1941 Won	16 81	9Athens 0Macon	2001 2002	Won Won	35 31	15Oxford		
TOTALS	657	71	2002	Won	14	17Athens 9Oxford		
Record at Hon			2007	Won	45	17Athens		
Record at Sant			2011	Won	27	13Oxford		
Record at Mac Games Decide		oints or less: 4-0-0	2012	Won	37	10Athens		
		ak: 22 (1892-1941)	TOTA Record		1117 e: 18-4			
Last 10 Meetir				Record at Home: 18-4-1 Record at Sanford Stadium: 18-4-1				
Biggest Win: 8	81 (81-0	in 1941)	1	l at Oxfo				
MI	AMI,	FLORIDA		i at Vaug I at Neut		ningway Stadium: 9-5-0 s: 4-3-0		
	7	-4-1	Games	Decided	by 7 po	oints or less: 12-3-0		
1937 Won	26	0 Miami				ak: 12 (1977-1988)		
1938 Lost	7	13 Miami		st Losıng) Meetin		: 2 (4 times)		
1939 Won 1940 Won	13 28	0 Miami 7 Miami				in 1974)		
1940 WOII	20							
1945 Won	2.7					2 in 1990)		
1945 Won 1948 Won	27 42	21 Miami 21 Miami		t Loss: 1	6 (28-1			
1948 Won 1949 Lost	42 9	21 Miami 21 Miami 13 Miami		t Loss: 1	16 (28-1 SISS	IPPI STATE		
1948 Won 1949 Lost 1952 Won	42 9 35	21	Bigges	t Loss: 1	16 (28-1 SISS 17	IPPI STATE '-6-0		
1948 Won 1949 Lost 1952 Won 1956 Tie	42 9 35 7	21	Bigges	t Loss: 1	16 (28-1 SISS	IPPI STATE		
1948 Won 1949 Lost 1952 Won	42 9 35	21	1914 1950 1951	Lost Won Lost	16 (28-1 SISS) 17 0 27 0	IPPI STATE '-6-0 9Athens 0Athens 6Starkville		
1948 Won 1949 Lost 1952 Won 1956 Tie 1961 Lost	42 9 35 7 7	21 Miami 21 Miami 13 Miami 13 Miami 7 Miami 32 Miami	1914 1950 1951 1956	Lost Won Lost Lost Lost Lost	16 (28-1 SISS) 17 0 27 0 7	PPI STATE 7-6-0 9		
1948 Won 1949 Lost 1952 Won 1956 Tie 1961 Lost 1963 Won 1966 Lost	42 9 35 7 7 31 6	21 Miami 21 Miami 13 Miami 13 Miami 7 Miami 32 Miami 14 Miami 7 Miami Miami Miami	1914 1950 1951 1956 1959	Lost Won Lost Lost Lost Lost Lost Won	16 (28-1 SISS) 17 0 27 0 7 15	PPI STATE		
1948 Won 1949 Lost 1952 Won 1956 Tie 1961 Lost 1963 Won 1966 Lost	42 9 35 7 7 31 6	21	1914 1950 1951 1956 1959 1960	Lost Won Lost Lost Won Lost Lost Won Won	16 (28-1 3ISS 17 0 27 0 7 15 20	PPI STATE 7-6-0 9		
1948 Won 1949 Lost 1952 Won 1956 Tie 1961 Lost 1963 Won 1966 Lost	42 9 35 7 7 31 6 WIAM	21	1914 1950 1951 1956 1959	Lost Won Lost Lost Lost Lost Lost Won	16 (28-1 SISS) 17 0 27 0 7 15	PPI STATE Y-6-0 9		
1948 Won 1949 Lost 1952 Won 1956 Tie 1961 Lost 1963 Won 1966 Lost	42 9 35 7 7 31 6	21	1914 1950 1951 1956 1959 1960 1961 1966 1967	Lost Won Lost Won Won Won Won Won	16 (28-1 SISS) 17 0 27 0 7 15 20 10 20 30	PPI STATE 7-6-0 9		
1948 Won 1949 Lost 1952 Won 1956 Tie 1961 Lost 1963 Won 1966 Lost	42 9 35 7 7 31 6 WIAM 0	21	1914 1950 1951 1956 1959 1960 1961 1966 1967	Lost Won Lost Won Won Won Lost	16 (28-1 17 0 27 0 7 15 20 10 20 30 6	PPI STATE 7-6-0 9		
1948 Won 1949 Lost 1952 Won 1956 Tie 1961 Lost 1963 Won 1966 Lost	42 9 35 7 7 31 6 WIAM 0	21	1914 1950 1951 1956 1959 1960 1961 1966 1967 1970	Lost Won Lost Won Won Won Lost Won Lost Won Won Won Won Lost Won Lost Won Lost Won Lost Won Won Lost Won	16 (28-1 17 0 27 0 7 15 20 10 20 30 6 35	PPI STATE 7-6-0 9.		
1948 Won 1949 Lost 1952 Won 1956 Tie 1961 Lost 1963 Won 1966 Lost 1974 Lost 1957 Lost	42 9 35 7 7 31 6 WIAM 0 10 MICI	21	1914 1950 1951 1956 1959 1960 1961 1966 1967	Lost Won Lost Won Won Won Lost	16 (28-1 17 0 27 0 7 15 20 10 20 30 6	PPI STATE 7-6-0 9		
1948 Won 1949 Lost 1952 Won 1956 Tie 1961 Lost 1963 Won 1966 Lost	42 9 35 7 7 31 6 WIAM 0 10	21	1914 1950 1951 1956 1959 1960 1961 1966 1967 1970 1971 1974	Lost Won Lost Won Won Won Lost Won Lost Won Won Won Lost Won Won Lost Won Lost Won Lost Won Won Lost Won Won Won Lost Won Won Won Lost Won Won Won	16 (28-1 17 0 27 0 7 15 20 10 20 30 6 35 14 28 29	PPI STATE 7-6-0 9		
1948 Won 1949 Lost 1952 Won 1956 Tie 1961 Lost 1963 Won 1966 Lost 1974 Lost 1957 Lost 1965 Won	42 9 35 7 7 31 6 WIAM 0 10 MICI 15	21	1914 1950 1951 1956 1959 1960 1961 1966 1967 1970 1971 1974 1975 1982	Lost Won Lost Won Won Won Lost Won Lost Won Won Won Won Lost Won Lost Won Lost Won	16 (28-1 16 (28-1 17 0 27 0 7 15 20 10 20 30 6 35 14 28 29 20	PPI STATE 7-6-0 9		
1948 Won 1949 Lost 1952 Won 1956 Tie 1961 Lost 1963 Won 1966 Lost 1974 Lost 1957 Lost 1965 Won	42 9 35 7 7 31 6 WIAM 0 10 MICI 15 CHIG	21	1914 1950 1951 1956 1959 1960 1961 1966 1967 1970 1971 1974 1975 1982	Lost Won Lost Won Won Won Lost Won	16 (28-1 17 0 27 0 7 15 20 10 20 30 6 35 14 28 29 20 42	PPI STATE		
1948 Won 1949 Lost 1952 Won 1956 Tie 1961 Lost 1963 Won 1966 Lost 1974 Lost 1957 Lost 1965 Won	42 9 35 7 7 31 6 WIAM 0 10 MICI 15 CHIG	21	1914 1950 1951 1956 1959 1960 1961 1966 1967 1970 1971 1974 1975 1982	Lost Won Lost Won Won Won Lost Won Lost Won Won Won Won Lost Won Lost Won Lost Won	16 (28-1 16 (28-1 17 0 27 0 7 15 20 10 20 30 6 35 14 28 29 20	PPI STATE 7-6-0 9		
1948 Won 1949 Lost 1952 Won 1956 Tie 1961 Lost 1963 Won 1966 Lost 1974 Lost 1957 Lost 1965 Won MIC 1989 Won 2008 Won	42 9 35 7 7 31 6 MIAM 0 10 MICI 10 0 15 CHIG ₂ 34 24	21	1914 1950 1951 1956 1959 1960 1961 1966 1967 1970 1971 1974 1975 1982 1983 1988 1989 1996	Lost Won Lost Won	16 (28-16) (16) (28-16) (16) (28-16) (17) (17) (17) (17) (17) (17) (17) (17	PPI STATE 7-6-0 9		
1948 Won 1949 Lost 1952 Won 1956 Tie 1961 Lost 1963 Won 1966 Lost 1974 Lost 1957 Lost 1965 Won MIC	42 9 35 7 7 31 6 MIAM 0 10 MICI 10 0 15 CHIG ₂ 34 24	21	1914 1950 1951 1956 1960 1961 1966 1967 1970 1971 1974 1975 1982 1983 1988 1989 1996	Lost Won Lost Won	16 (28-16) (28-16) (28-16) (28-16) (28-16) (28-16) (28-16) (28-16) (27	PPI STATE 7-6-0 9		
1948 Won 1949 Lost 1952 Won 1956 Tie 1961 Lost 1963 Won 1966 Lost 1974 Lost 1974 Lost 1965 Won MIC 1989 Won 2008 Won 2011 L (OT	42 9 35 7 7 31 6 MIAM 0 10 MICI 1 : 0 15 CHIG 2 34 24 23 30	21	1914 1950 1951 1956 1959 1960 1961 1966 1967 1970 1971 1974 1975 1983 1988 1989 1996 1997 2005 2006	Lost Won Lost Won	16 (28-16) (28-16) (28-16) (28-16) (28-16) (28-16) (27-16) (27-16) (20	PPI STATE 7-6-0 9		
1948 Won 1949 Lost 1952 Won 1956 Tie 1961 Lost 1963 Won 1966 Lost 1974 Lost 1974 Lost 1965 Won MIC 1989 Won 2008 Won 2011 L (OT	42 9 35 7 7 31 6 MIAM 0 10 MICI 1 : 0 15 CHIG 2 34 24 23 30 TENI	21	1914 1950 1951 1956 1960 1961 1966 1967 1970 1971 1974 1975 1982 1983 1988 1989 1996	Lost Won Lost Won	16 (28-16) (28-16) (28-16) (28-16) (28-16) (28-16) (28-16) (28-16) (27	PPI STATE 7-6-0 9		
1948 Won 1949 Lost 1952 Won 1956 Tie 1961 Lost 1963 Won 1966 Lost 1974 Lost 1974 Lost 1965 Won MIC 1989 Won 2008 Won 2011 L (OT	42 9 35 7 7 31 6 MIAM 0 10 MICI 1 : 0 15 CHIG 2 34 24 23 30 TENI	21	1914 1950 1951 1956 1960 1961 1966 1967 1970 1971 1974 1975 1982 1983 1988 1989 1996 2006 2010 2011	Lost Won Lost Won	16 (28-11) 17 (27) 0 (27) 0 (7) 15 (20) 10 (20) 30 (6) 35 (14) 28 (29) 20 (42) 23 (38) 47 (23) 27 (12) 24 (474)	PPI STATE		
1948 Won 1949 Lost 1952 Won 1956 Tie 1961 Lost 1963 Won 1966 Lost 1974 Lost 1974 Lost 1989 Won 2008 Won 2011 L(OT MIDDLE 2003 Won	42 9 35 7 7 7 31 6 MIAM 0 10 15 MICI 15 2 34 42 34 29	21	1914 1950 1951 1956 1959 1960 1961 1970 1971 1974 1975 1983 1988 1989 1996 2005 2010 2011 TOT Z	Lost Won Lost Won	16 (28-16) (16 (28-16) (17 (18 (18 (18 (18 (18 (18 (18 (18 (18 (18	PPI STATE 7-6-0 9		
1948 Won 1949 Lost 1952 Won 1956 Tie 1961 Lost 1963 Won 1966 Lost 1974 Lost 1974 Lost 1989 Won 2008 Won 2011 L(OT MIDDLE 2003 Won	42 9 35 7 7 7 31 6 WIAM 0 10 10 MICI 15 2 34 24 29 MISS	21	1914 1950 1951 1956 1959 1960 1961 1966 1967 1971 1974 1975 1983 1988 1989 1996 2010 2011 TOTA Recore Recore	Lost Won Lost Won	16 (28-16) (16 (28-17) (17 (18) (18	PPI STATE 7-6-0 9		
1948 Won 1949 Lost 1952 Won 1956 Tie 1961 Lost 1963 Won 1966 Lost 1974 Lost 1974 Lost 1989 Won 2008 Won 2011 L(OT MIDDLE 2003 Won	42 9 35 7 7 7 31 6 WIAM 0 10 10 MICI 15 2 34 24 29 MISS 32	21	1914 1950 1951 1956 1960 1961 1966 1967 1970 1971 1974 1975 1982 1983 1988 1989 1996 2010 2011 TOTA Record Record Record Record Record Record	Lost Won Lost Won	16 (28-16 (28-17) 17) 18 18 18 18 18 18 18 18	PPI STATE 7-6-0 9		
1948 Won 1949 Lost 1952 Won 1956 Tie 1961 Lost 1963 Won 1966 Lost 1974 Lost 1974 Lost 1989 Won 2008 Won 2011 L(OT MIDDLE 2003 Won	42 9 35 7 7 7 31 6 WIAM 0 10 10 MICI 15 2 34 24 29 MISS	21	1914 1950 1951 1956 1959 1960 1961 1970 1971 1974 1975 1983 1988 1989 1996 2005 2010 2011 TOTI Record Record Record Record	Lost Won Lost Won	16 (28-16) (28-16) (28-16) (28-16) (28-16) (28-16) (27-16) (27-16) (20	PPI STATE 7-6-0 9		
1948 Won 1949 Lost 1952 Won 1956 Tie 1961 Lost 1963 Won 1966 Lost 1974 Lost 1957 Lost 1965 Won MIC 1989 Won 2008 Won 2011 L (O) MIDDLE 2003 Won 1940 Lost 1941 Tie 1942 Won	42 9 35 7 7 7 31 6 MICM 0 10 MICI 1 2 34 44 2 30 TENII 1 29 MISS 32 14 48	21	1914 1950 1951 1956 1959 1960 1961 1966 1970 1971 1974 1975 1982 1983 1988 1989 1996 1997 2005 2006 2010 2011 TOTA Record	Lost Won Lost Won	16 (28-11 16 (28-11 17 18 18 18 18 18 18 18 18 18 18 18 18 18	PPI STATE 7-6-0 9		
1948 Won 1949 Lost 1952 Won 1956 Tie 1961 Lost 1963 Won 1966 Lost 1974 Lost 1957 Lost 1965 Won MIC 1989 Won 2011 L (O) MIDDLE 2003 Won 1940 Lost 1941 Tie 1942 Won 1955 Lost 1955 Lost	42 9 35 7 7 7 31 6 MIAM 0 10 MICI 15 20 34 44 17) 30 TENI 29 MISS 32 14 14 14 48 13	21	1914 1950 1951 1956 1959 1960 1961 1966 1967 1970 1971 1974 1975 1982 1983 1988 1989 1996 2010 2011 TOTA Record Re	Lost Won Lost Lost Won Won Won Lost Won Won Won Won Won Won Won Won Lost Lost Lat Start Lat Scott Lat Neut Lost Losingst Losin	16 (28-16 16 17 17 18 18 18 18 18 18	PPI STATE 7-6-0 9		
1948 Won 1949 Lost 1952 Won 1956 Tie 1961 Lost 1963 Won 1966 Lost 1974 Lost 1974 Lost 1965 Won MIC 1989 Won 2008 Won 2011 L (O) MIDDLE 2003 Won 1940 Lost 1941 Tie 1942 Won 1955 Lost 1966 Won	42 9 35 7 7 7 31 6 WIAM 0 10 10 15 CHIG. 2 34 44 29 WISS 32 14 14 14 48 13 9	21	1914 1950 1951 1956 1959 1960 1961 1966 1967 1970 1971 1974 1975 1982 1983 1988 1989 1996 2010 2011 TOTT Record Record Record Record Record Record Longe: Longe: Last 10	Lost Won Lost Won	16 (28-16) 17 (28-16) 18 (28-16) 18 (28-16) 18 (28-16) 18 (28-16) 18 (29-16)	PPI STATE 7-6-0 9		
1948 Won 1949 Lost 1952 Won 1956 Tie 1961 Lost 1963 Won 1966 Lost 1974 Lost 1957 Lost 1965 Won MIC 1989 Won 2008 Won 2011 L (O) MIDDLE 2003 Won 1940 Lost 1941 Tie 1942 Won 1955 Lost 1966 Won Lost 1966 Won 1967 Lost	42 9 35 7 7 7 31 6 MICAI 0 15 MICHIGA 24 24 27 30 TENII 12 29 MISS 32 14 14 48 13 9 20	21	1914 1950 1951 1956 1959 1960 1961 1966 1967 1970 1971 1974 1975 1982 1983 1988 1989 1996 1997 2005 2006 2010 2011 TOTA Record R	Lost Won Lost Won	16 (28-11 16 (28-11 17 (28-11 18 18 18 18 18 18 18 18 18 18 18 18 1	PPI STATE 7-6-0 9		
1948 Won 1949 Lost 1952 Won 1956 Tie 1961 Lost 1963 Won 1966 Lost 1974 Lost 1974 Lost 1965 Won MIC 1989 Won 2008 Won 2011 L (O) MIDDLE 2003 Won 1940 Lost 1941 Tie 1942 Won 1955 Lost 1966 Won	42 9 35 7 7 7 31 6 WIAM 0 10 10 15 CHIG. 2 34 44 29 WISS 32 14 14 14 48 13 9	21	1914 1950 1951 1956 1959 1960 1961 1966 1967 1970 1971 1974 1975 1982 1983 1988 1989 1996 1997 2005 2006 2010 2011 TOTA Record R	Lost Won Lost Won	16 (28-16) (28-16) (28-16) (28-17) (27-16) (20-17) (20	PPI STATE 7-6-0 9		
1948 Won 1949 Lost 1952 Won 1956 Tie 1961 Lost 1963 Won 1966 Lost 1974 Lost 1974 Lost 1989 Won 2008 Won 2011 L (OT MIDDLE 2003 Won 1940 Lost 1941 Tie 1942 Won 1955 Lost 1966 Won 1967 Lost 1968 Won 1969 Lost 1968 Won 1969 Lost 1968 Won 1969 Lost 1970 Lost	42 9 35 7 7 7 31 6 MIAM 0 10 MICI 15 CHIG. 22 34 44 29 MISS 32 14 14 48 13 9 20 21 17 21 21 21 21 21 21 21 21 21 21	21	1914 1950 1951 1956 1959 1960 1961 1966 1967 1970 1971 1974 1975 1982 1983 1988 1989 1996 1997 2005 2006 2010 2011 TOTA Record R	Lost Won Lost Won	16 (28-16) 17 (28-16) 18 18 18 18 18 18 18 18 18 18 18 18 18	PPI STATE 7-6-0 9		
1948 Won 1949 Lost 1952 Won 1956 Tie 1961 Lost 1963 Won 1966 Lost 1974 Lost 1974 Lost 1989 Won 2011 L (O) MIDDLE 2003 Won 1940 Lost 1941 Tie 1942 Won 1955 Lost 1966 Won 1967 Lost 1968 Won 1967 Lost 1968 Won 1969 Lost	42 9 35 7 7 7 31 6 MIAM 0 10 10 MICI 1 2 34 4 29 MISS 32 14 14 48 13 9 20 21 17	21	1914 1950 1951 1956 1959 1960 1961 1966 1967 1970 1971 1974 1975 1982 1983 1988 1989 1996 1997 2005 2006 2010 2011 TOTA Record Record Record Record Record Record Record Record Record Longe: L	Lost Won Lost Won	16 (28-16	PPI STATE 7-6-0 9		

	Won		20Columbia	Big
2013 2014	Lost Won	26 34	41Athens 0Columbia	I
2014			-	
	MU		AY STATE	19 19
1045	Won	49	-0-0 0Athens	19
1743	WOII	77	OAutens	19
		N	AVY	19 19
		0	-2-0	19
	Lost	3	27Annapolis 27Norfolk	19
1957	Lost			
	ı		RASKA	20
1969	Lost	6	-2-0 45El Paso	20
2012	Won	45	31Orlando	
2014	Lost	19	24 Jacksonville	20
	1	NEW	BERRY	20
1015	***		-0-0	
1915 1922	Won Won	79 82	0Athens 13Athens	19
	NFW	MF	CICO STATE	
		4	-0-0	1.0
1995	Won	40	13Athens	19 19
2000 2002	Won Won	40 37 41	0Athens 10Athens	19
2011	Won	63	16Athens	19 19
	-14/3/	~ ~ . .	/ IIIII/EDOIT/	19
N	EW Y	_	UNIVERSITY	19
1929	Lost	3 19	-3-0 27New York	19
1930	Won		6New York 6New York	
1931	Won	7	6New York	
1932 1933	Lost Won	25	13New York 0Athens 14New York	19
1939	Lost	13	14New York	(
	NOF	RTH	CAROLINA	19
1005			-12-2	19
1895 1895	Lost Lost	0 6	6 Atlanta 10 Atlanta	20
1896	Won	24	16 Atlanta	20
1898 1899	Lost Lost	0	44Macon 5Atlanta	
1899	Lost	0	55 Raleigh	19
1901	Lost	0	27 Atlanta	19
1913 1914	Won Lost	19 6	6Athens 41 Atlanta	
1929	Won	19	12Chapel Hill	
1930	Won	26	0Athens	19 19
1931 1932	Won Tie	32 6	7Chapel Hill 6Athens	19
1933	Won	30	0Chapel Hill	
1934	Lost	0	14Athens	
1947 1947	Won Lost	20 7	10 New Orleans 14Chapel Hill	19
1948	Lost	14	21Athens	17
1949 1950	Lost	14 0	21Chapel Hill	
1951	Tie Won	28	0Athens 16Chapel Hill	1.0
1953	Won	27	14Athens	19
1954 1955	Won Won	21 28	7Chapel Hill 7Athens	
1955	Won	26	12Chapel Hill	
1963	Lost	7	28Chapel Hill	19
1964 1965	Won Won	24 47	8Athens 35Chapel Hill	19 19
1966	Won	28	3Athens	19
1971 TOT	Won	7	3 Jacksonville	
TOTA Record	ALS l at Hom	466 e: 6-2-1	448 2	
			dium: 5-2-2	19

Record at Chapel Hill: 7-3-0 Record at Kenan Stadium: 7-3-0 Record at Neutral Sites: 3-7-0

Last 10 Meetings: 9-1 Biggest Win: 30 (30-0 in 1933)

Games Decided by 7 points or less: 2-6-2 Longest Winning Streak: 5 (1951-1956) Longest Losing Streak: 4 (1898-1901)

D:	4 I 5	E (EE O	in 1900)
ыgges			
	ľ		STATE 1-1
1933	Won	20	10Athens
1934 1935	Won Won	27 13	0Athens 0Raleigh
1952	Won	49	0Athens
1962	Tie	10	10Athens
1967 1972	Lost Won	7 28	14Memphis 22Athens
1973	Won	31	13Athens
	NC		I TEXAS
2013	Won	1- 45	0-0 21Athens
NO	ORTH	WES	TERN STATE
2002	Won	1-	0-0 7Athens
	N	OTRI	E DAME
1001	***	-	0-0
1981	Won	17	10 New Orleans
	O		THORPE 1-0
1920	Won	27	3 Atlanta
1921 1922	Won Won	14 26	0Athens 6Athens
1923	Won	20	6Athens
1929	Lost	7	13Athens
1930 1937	Won Won	31 60	6Athens 0Athens
1940	Won	53	0 Atlanta
	O		STATE
1993	Won	1- 21	0-0 14Orlando
OK	CLAHO	AMC	STATE (A&M)
			1-0
1946 1947	Won Won	33	13Athens
2007	Won	20 35	7Stillwater 14Athens
2009	Lost	10	24Stillwater
			GON
1977	Won	1-	0-0 16Athens
			N STATE
		3-	0-0
1971 1974	Won Won	56 48	25Athens 35Athens
1987	Won	41	7Athens
	PE	NNS	YLVANIA
1952	Won	1-	0-0 27 Philadelphia
	Р	FNN	STATE
	•		1-0
1983	Lost	23	27 New Orleans
	PI		BURGH
1973	Tie	7	3-1 7Athens
1975	Lost	9	19Athens
1977 1982	Lost Lost	3 20	27New Orleans 24New Orleans
- 32			YTERIAN
1042	Won	3-	0-0 7Athens
1943 1943	Won	25 40	12Athens
1944	Won	67	0Athens
		_	RDUE 0-0
2000	W (OT		25 Tampa, Fla 27 Orlando, Fla.
2003	W (OI	Γ) 34	27Orlando, Fla.

20

•	
	RICE
	0-1-0

1936 Lost 6 13.....Athens

RICHMOND 3-0-0

1975	Won	28	24Athens
1977	Won	23	7Athens
1986	Won	28	13Athens

ST. MARY'S

0-0-1 7San Francisco 1950 Tie

SAVANNAH A.C.

	1	-2	-1	

1893	Tie	U	0Savannah
1894	Won	22	0Savannah
1903	Lost	0	6Savannah
1906	Lost	0	12Savannah

SEWANEE

5-7-1

	0 1 1					
1894	Lost	8	12Athens			
1895	Won	22	0 Atlanta			
1896	Won	26	0Athens			
1899	Lost	0	12 Atlanta			
1900	Lost	6	21 Atlanta			
1901	Lost	0	47Sewanee			
1902	Lost	0	11 Atlanta			
1907	Lost	0	16Athens			
1910	Lost	12	15Sewanee			
1911	Won	12	3Athens			
1912	Tie	13	13Athens			
1914	Won	7	6Sewanee			
1919	Won	13	0Athens			

SOUTH CAROLINA

		47-	18-2
1894	Won	40	0Columbia
1900	Won	5	0Athens
1901	Won	10	5Augusta
1903	Lost	0	17Athens
1904	Lost	0	2Columbia
1908	Won	29	6Athens
1911	Won	39	0Athens
1919	Won	14	0Athens
1920	Won	37	0Columbia
1924	Won	18	0Athens
1937	Won	13	7Columbia
1938	Won	7	6Columbia
1939	Won	33	7Athens
1940	Won	33	2Columbia
1941	Won	34	6Athens
1958	Lost	14	24Athens
1959	Lost	14	30Columbia
1960	Won	38	6Athens
1961	Won	17	14Athens
1962	Tie	7	7Columbia
1963	Won	27	7Athens
1964	Tie	7	7Columbia
1966	Won	7	0Columbia
1967	Won	21	0Athens
1968	Won	21	20Columbia
1969	Won	41	16Athens
1970	Won	52	34Athens
1971	Won	24	0Columbia
1974	Won	52	14Athens
1975	Won	28	20Columbia
1976	Won	20	12Athens
1977	Won	15	13Columbia
1978	Lost	10	27 Columbia
1979	Lost	20	27Athens
1980	Won	13	10Athens
1981	Won	24	0Athens
1982	Won	34	18Columbia
1983	Won	31	13Athens
1984	Lost	10	17Columbia
1985	Won	35	21Athens
1986	Won	31	26Columbia
1987	Won	13	6Athens
1988	Lost	10	23 Columbia

1992	Won	28	6Columbia			
1993	Lost	21	23Athens			
1994	Won	24	21Columbia			
1995	Won	42	23Athens			
1996	Lost	14	23Columbia			
1997	Won	31	15Athens			
1998	Won	17	3Columbia			
1999	Won	24	9Athens			
2000	Lost	10	21Columbia			
2001	Lost	9	14Athens			
2002	Won	13	7Columbia			
2003	Won	31	7Athens			
2004	Won	20	16Columbia			
2005	Won	17	15Athens			
2006	Won	18	0Columbia			
2007	Lost	12	16Athens			
2008	Won	14	7Columbia			
2009	Won	41	37Athens			
2010	Lost	6	17Columbia			
2011	Lost	42	45Athens			
2012	Lost	7	35Columbia			
2013	Won	41	30Athens			
2014	Lost	35	38Columbia			
TOTA	ALS	1443	878			
Record	d at Hom	ne: 26-8-	-0			
Record	l at Sanf	ord Stac	lium: 21-8-0			
Record at Columbia: 19-10-2						
Record at Williams-Brice Stadium: 17-9-2						
Record at Neutral Sites: 1-0-0						
Games Decided by 7 points or less: 17-9-2						
Longest Winning Streak: 10 (twice: 1908 41						
	and 1966-77)					
Longest Losing Streak: 3 (2010-2012) Last 10 Meetings: 5-5						
			. 1004)			
Biggest Win: 40 (40-0 in 1894)						
Biggest Loss: 28 (35-7 in 2012)						

SOUTHERN CALIFORNIA 0-3-0

1931	Lost	0	60 Los Angeles			
1933	Lost	0	31 Los Angeles			
1960	Lost	3	10 Los Angeles			

SOUTHERN METHODIST

1-0-0 1966 Won 24 9......Dallas

SOUTHERN MISSISSIPPI

3-2-0				
1953	Lost	0	14	Jackson
1984	Won	26	19	Athens
1990	Won	18	17	Athens

1,01	11011		17
1990	Won	18	17Athens
1993	Won	54	24Athens
1996	Lost	7	11Athens

STANFORD 0-1-0

1978	Lost	22	25Houston	

STETSON

1-0-0					
1934	Won	42	0Athens		

SYRACUSE	
0-1-0	

18 19..... Atlanta

1989 Lost

TEMPLE 1_0_0

	7-0-0					
1946	Won	35	7Phil:	adelphia		
1981	Won	49	3	Atĥens		
1983	Won	31	14	Athens		
1989	Won	37	10	Athens		

TENNESSEE

21-21-2

1899	Lost	0	5Knoxville
1903	Won	5	0Knoxville
1906	Tie	0	0Athens
1907	Lost	0	15Athens
1908	Lost	0	10Knoxville
1909	Won	3	0Knoxville
1910	Won	35	5Athens

1922	Won	7	3Athens		
1923	Won	17	0Knoxville		
1924	Won	33	0Athens		
1925	Lost	7	12Knoxville		
1936	Lost	0	46Athens		
1937	Lost	0	32Knoxville		
1968	Tie	17	17Knoxville		
1969	Lost	3	17Athens		
1972	Lost	0	14Athens		
1973	Won	35	31Knoxville		
1980	Won	16	15Knoxville		
1981	Won	44	0Athens		
1988	Won	28	17Athens		
1989	Lost	14	17Knoxville		
1992	Lost	31	34Athens		
1993	Lost	6	38Knoxville		
1994	Lost	23	41Athens		
1995	Lost	27	30Knoxville		
1996	Lost	17	29Athens		
1997	Lost	13	38Knoxville		
1998	Lost	3	22Athens		
1999	Lost	20	37Knoxville		
2000	Won	21	10Athens		
2001	Won	26	24Knoxville		
2002	Won	18	13Athens		
2003	Won	41	14Knoxville		
2004	Lost	14	19Athens		
2005	Won	27	14Knoxville		
2006	Lost	33	51Athens		
2007	Lost	14	35Knoxville		
2008	Won	26	14Athens		
2009	Lost	19	45Knoxville		
2010	Won	41	14Athens		
2011	Won	20	12Knoxville		
2012	Won	51	44Athens		
2013	W (O	T) 34	31Knoxville		
2014	Won	35	32Athens		
TOTALS 805 885					
Record at Home: 11-10-1					
Record at Sanford Stadium: 8-9-0					
Record at Knoxville: 10-11-1					

TENNESSEE TECH 2-0-0

Games Decided by 7 points or less: 8-5-2 Longest Win Streak: 5 (1909-1924, 2010-14) Longest Losing Streak: 9 ('89,92-99)

Record at Neyland Stadium: 8-9-1

Last 10 Meetings: 7-3 Biggest Win: 44 (44-0 in 1981) Biggest Loss: 46 (46-0 in 1936)

1943	won	6/	UAthens
2009	Won	38	0Athens

TEXAS

	1-3-0					
1949	Lost	28	41	Miami		
1957	Lost	7	26	Atlanta		
1958	Lost	8	13	Austin		
1984	Won	10	9	Dallas		

TEXAS A&M

1950	Lost	20	40 College Park
1953	Lost	12	14Dallas
1954	Lost	0	6Athens
1980	Won	42	0Athens
2009	Won	44	20Shreveport

TEXAS CHRISTIAN 3-0-0

1941	Won	40	26 Miami
1980	Won	34	3Athens
1988	Won	38	10Athens

TEXAS TECH 3-0-0

			•	~ ~	
	1964	Won	7	0	El Paso
	1993	Won	52	37	Athens
	1996	Won	15	12	Athens
TROY					

2007 Won 44 34.....Athens

2-0-0

ens
sta
ans

			-10-1	
1919	Tie	7	7Augusta	
1927	Won	31	0 New Orleans	
1928	Won	20	14Athens	
1929	Lost	15	21Columbus	
1930	Lost	0	25 New Orleans	
1931	Lost	7	20Athens	
1932	Lost	25	34 New Orleans	
1933	Won	26	13Athens	
1934	Lost	6	7 New Orleans	
1935	Won	26	13 New Orleans	
1936	Won	12	6 New Orleans	
1937	Won	7	6Athens	
1938	Lost	6	28 New Orleans	
1940	Lost	13	21 New Orleans	
1942	Won	40	0Athens	
1952	Won	21	16 New Orleans	
1953	Won	16	14Athens	
1954	Won	7	0 New Orleans	
1955	Lost	0	14Athens	
1957	Won	13	6 New Orleans	
1969	Won	35	0Athens	
1970	Lost	14	17 New Orleans	
1971	Won	17	7Athens	
1972	Lost	13	24 New Orleans	
1985	Won	58	3Athens	
	ALS		316	
Record at Home: 8-2-0				

Record at Sanford Stadium: 7-2-0 Record at New Orleans: 6-7-0 Record at Neutral Sites: 0-1-1 Games Decided by 7 points or less: 7-3-1 Longest Winning Streak: 4 (1942-1954) Longest Losing Streak: 4 (1929-1932)

Last 10 Meetings: 7-3

Biggest Win: 55 (58-3 in 1985) Biggest Loss: 22 (28-6 in 1938)

1960 Won

2-0-0 20 6.....Houston 45 7.....Athens 1946 Won

UAB 2-0-0					
2003	Won	_		Athens	
2006	Won	3.4	Λ	A thong	

TULSA

2006	Won	34	0Athens
		U	CF
		^	4.0

2010 Lost 6 10......Memphis **UCLA**

2-0-0 9 0......Pasadena 19 8.....Athens 1943 Won

1983 Won **UTAH STATE**

1-0-0 1999 Won 38 7.....Athens

VANDERBILT

П			54-	19-2
П	1893	Lost	0	35Nashville
П	1895	Lost	0	6Nashville
П	1898	Won	4	0 Atlanta
П	1901	Lost	0	47Nashville
П	1903	Lost	0	32Athens
П	1911	Lost	0	17Nashville
П	1912	Lost	0	46 Atlanta
П	1921	Tie	7	7Nashville
П	1922	Lost	0	12Athens
П	1923	Lost	7	35Nashville
П	1924	Won	3	0Nashville
П	1925	Won	26	7Athens
П	1926	Lost	13	14Nashville
П	1931	Won	9	0Athens
П	1932	Lost	6	12Nashville
1	1952	Won	19	7Nashville
1	1954	Won	16	14Athens

.....Athens

1989 Lost 20 24....

14

0

6

18

0

10

20

32

13.....Athens

14.....Nashville 9....Athens

21.....Nashville

6.....Athens

7.....Nashville

21.....Athens

0.....Nashville

0.....Athens

0.....Nashville

10.....Athens

6.....Athens

1955 Won

1956 Lost

1957

1958

1959

1960 Won

1961 Lost

1962 Won

1964

1965

1968

Lost

Lost

Won

1963 Won

Won

Won

Won

SERIES RECORDS



8.....Nashville 1969 Won 40 3.....Athens 1970 Won 37 1971 Won 0.....Nashville 1972 28 Won 3.....Athens 1973 Lost 18.....Nashville 1974 Won 47 1975 Won 3.....Nashville 1976 Won 0.....Athens 1977 Won 13.....Nashville 1978 Won 10.....Athens 1979 Won 10.....Nashville 1980 Won 0.....Athens 1981 21.....Nashville Won 1982 27 Won 13.....Athens 1983 20 13.....Nashville Won 1984 Won 35.....Athens 62 1985 13.....Nashville Tie 13 1986 Won 16.....Athens 1987 52 24.....Nashville Won 1988 Won 41 22.....Athens 1989 Won 35 16.....Nashville 1990 39 Won 28.....Athens 1991 Lost 25 27.....Nashville 30 1992 Won 20.....Athens 1993 Won 3.....Nashville 1994 Lost 30 43.....Athens 6.....Nashville 1995 Won 17 1996 Won 13 2.....Athens 1997 Won 13.....Nashville 1998 Won 31 6.....Athens 17.....Nashville 1999 Won 27 2000 Won 19.....Athens 2001 Won 30 14.....Nashville 2002 Won 48 17.....Athens 2003 Won 8.....Nashville 2004 Won 33 2005 Won 17.....Nashville 2006 Lost 24.....Athens 20 17.....Nashville Won 2008 Won 14.....Athens Won 10.....Nashville 2010 Won 0.....Athens 2011 Won 28.....Nashville Won 48 2012 3.....Athens 31.....Nashville 2013 Lost 2014 Won 17.....Athens TOTALS 1768 1029 Record at Home: 29-6-0 Record at Sanford Stadium: 28-4-0

Record at Nashville: 24-12-2 Record at Vanderbilt Stadium: 24-8-1 Record at Neutral Sites: 1-1-0 Games Decided by 7 points or less: 9-9-2 Longest Winning Streak: 11 (1974-1984),

(1995-2005)			
Longes	st Losin	g Streak	: 4 (1901-1912)
Last 10) Meetii	ngs: 8-2	
Bigges	t Win: 4	15 (1976	and 2012)
Bigges	t Loss:	47 (47-0	in 1901)
		VILL	ANOVA
			-0-0
1052	***	•	• •
1953	Won	32	19Philadelphia
		VIR	GINIA
		9.	-7-3
1897	Lost	4	17 Atlanta
1913	Lost	6	13 Atlanta
1914	Lost	0	28Charlottesville
1915	Lost	7	9Athens
1916	Won	13	7Charlottesville
1919	Tie	7	7Athens
1920	Tie	0	0 Charlottesville

	1921 Won 21 0	ns le ns le ns le ns ta
l	VMI	
	4-0-0 1943 Won 46 7	ie is
l	VIRGINIA TECH	
	2-1-0 1931 Won 40 0Ather 1932 Lost 6 7Ather 2006 Won 31 24Atlant	ıs
l	WAKE FOREST	
l	1-2-0 1943 Won 7 0Ather	
	1943 Won 7 0Ather 1944 Lost 7 14Ather 1979 Lost 21 22Ather	
l	WESTERN CAROLINA 2-0-0	
	1991 Won 48 0Ather 2007 Won 45 16Ather	
l	WESTERN KENTUCKY	
l	1-0-0 2006 Won 48 12Ather	ıs
l	WEST VIRGINIA	
l	0-1-0	
l	2005 Lost 35 38 Atlant	a
l	WILLIAM AND MARY	
l	1-0-0 1988 Won 59 24Ather	ıs
l	WISCONSIN	
l	2-0-0 1998 Won 33 6Tamr	
l	1998 Won 33 6Tamp 2004 Won 24 21Tamp	
l	WOFFORD	
l	3-0-0 1894 Won 10 0Spartanbur	·σ
l	1895 Won 34 0Ather 1896 Won 26 0Spartanbur	ıs
l		g
l	WYOMING 1-0-0	
l	1998 Won 16 9 Ather	ıs
	YALE 6-5-0 1923 Lost 0 40	en en en en en en
	1931 Won 26 7New Have 1933 Won 7 0New Have 1934 Won 14 7New Have	n

Bullpups vs. Baby Jackets

For 60 years, Thanksgiving Day was a special day in the history of the Georgia - Georgia Tech rivalry. It was on that day that the Georgia and Georgia Tech freshman football teams, and in later years the junior varsity teams, met at Tech's Grant Field. The game, played from 1933 to '93, annually benefited the Scottish Rite Children's Hospital and became a nationally-recognized event.

During those years, freshmen were ineligible and each school played an annual freshman or junior varsity schedule. As such, many who would become the greatest players for both schools were showcased in this annual game.

Among the many who played in the annual classic were legendary Georgia players like Fran Tarkenton, Bill Stanfill, Frank Sinkwich, and Charley Trippi and Tech greats like Ray Beck, Buck Martin, Pepper Rodgers and Kim King.

The charity game had its origin in 1930 when teams representing the northern and southern divisions of the old Southern Conference played an all-star game. In 1933, Georgia coach H.J. Stegeman and Tech coach William Alexander convinced a group of Atlanta businessmen to serve on a committee for the purpose of selling tickets to a freshman game between the two schools. The proceeds were designated to Scottish Rite. The Governor's Cup was presented each year to the winning team.

The game became a southern tradition and prospered for decades. However, scholarship and roster limitations caused discontinuation of the game in 1993; but in 1994, a "Legends Game" was held to maintain the tradition of the game.

The NCAA, at the schools' request, agreed to recognize the varsity rivalry and beginning in 1995, the Children's Healthcare of Atlanta annually presents the Governor's Cup to the winning team.

Overall Record: 28-30-1			1963	L W	3-14
77 D 14 C		C	1964 1965	W	7-6
Year	Result	Score			18-0 17-6
1933	W	13-0	1966	W	
1934	L	14-20	1967	Ļ	0-14
1935	W	7-6	1968	L	18-19
1936	W	20-12	1969	W	28-20
1937	Ļ	12-20	1970	Ļ	9-20
1938	L	0-8	1971	Ĺ	12-17
1939	W	33-0	1972	L	10-21
1940	W	36-0	1973	L	19-27
1941	W	29-13	1974	W	38-25
1942	W	21-6	1975	W	23-6
1945	L	12-20	1976	L	7-13
1946	L	6-7	1977	W	20-12
1947	W	20-13	1978	W	29-0
1948	L	7-9	1979	L	6-16
1949	W	18-0	1980	W	24-6
1950	L	6-54	1981	L	14-15
1951	L	26-38	1982	L	17-18
1952	L	13-33	1983	W	21-16
1953	L	7-12	1984	W	27-24
1954	L	6-26	1985	W	23-19
1955	W	23-0	1986	L	14-20
1956	L	12-14	1987	L	0-25
1957	W	13-7	1988	W	40-6
1958	L	0-21	1989	L	0-45
1959	W	8-7	1990	L	24-38
1960	Ť	22-22	1991	L	14-21
1961	Ĺ	7-13	1992	W	38-12
1962	W	18-0	1993	W	21-14



TEAM CAPTAINS «



YEAR		COACH	
1892	1-1-0	Dr. Charles Herty	
1893	2-2-1	Ernest Brown	
1894 1895	5-1-0 3-4-0	Robert Winston	
1896	4-0-0	Glenn Warner	
1897	2-1-0	Charles McCarthy	
1898	4-2-0	Charles McCarthy	
1899	2-3-1	Gordon Saussy	W.A. Ritchie, T
1900	2-4-0	E.E. Jones	
1901	1-5-2	Billy Reynolds	
1902	4-2-1	Billy Reynolds	
1903 1904	3-4-0 1-5-0	M.M. Dickinson	
1904	1-5-0	M.M. Dickinson	
1906	2-4-1	W.S. Whitney	
1907	4-3-1	W.S. Whitney	
1908	5-2-1	Branch BocockI	
1909	1-4-2	J. Coulter/Frank Dobson	
1910	6-2-1	W.A. Cunningham	
1911	7-1-1	W.A. Cunningham	George Woodruff, QB
1912 1913	6-1-1 6-2-0	W.A. Cunningham	
1913	3-5-1	W.A. Cunningham	
1915	5-2-2	W.A. Cunningham	
1916	6-3-0	W.A. Cunningham	
1919	4-2-3	W.A. Cunningham	
1920	8-0-1	H.J. Stegeman	
1921	7-2-1	H.J. Stegeman	Owen Reynolds, E
1922	5-4-1	H.J. Stegeman	Hugh Whelchel, G
1923	5-3-1	George Woodruff	
1924 1925	7-3-0 4-5-0	George Woodruff	
1926	5-4-0	George Woodruff	
1927	9-1-0	George Woodruff	Chick Shiver, E
1928	4-5-0	Harry MehreGlenn Lautzenhi	
1929	6-4-0	Harry Mehre	Joe Boland, C
1930	7-2-1	Harry Mehre	
1931	8-2-0	Harry Mehre	
1932 1933	2-5-2 8-2-0	Harry Mehre	
1934	7-3-0	Harry Mehre	
1935	6-4-0	Harry MehreJohn McKni	ght, C: John Bond, HB
1936	5-4-1	Harry Mehre J.C. Hall	, G; Harry Harman, G
1937	6-3-2	Harry Mehre	Bill Hartman FB
1938	5-4-1	Joel Hunt	Quinton Lumpkin, C
1939	5-6-0	Wallace Butts	
1940 1941	5-4-1 9-1-1	Wallace Butts	
1942	11-1-0	Wallace Butts	
1943	6-4-0	Wallace Butts	
1944	7-3-0	Wallace Butts	
1945	9-2-0	Wallace Butts	
1946	11-0-0	Wallace Butts	
1947	7-4-1	Wallace Butts	
1948 1949	9-2-0 4-6-1	Wallace Butts Weyman Sel Wallace Butts	
1950	6-3-3	Wallace Butts	
1951	5-5-0	Wallace Butts	
1952	7-4-0	Wallace Butts	
1953	3-8-0	Wallace Butts	Zeke Bratkowski, QB
1954	6-3-1	Wallace Butts	Joe O'Malley, E
1955	4-6-0	Wallace Butts	Bobby Garrard, FB
1956	3-6-1	Wallace Butts	Knox Culpepper, FB
1957 1958	3-7-0 4-6-0	Wallace Butts	
1959	10-1-0	Wallace Butts	
1960	6-4-0	Wallace Butts	
1961	3-7-0	Johnny Griffith	
1962	3-4-3	Johnny Griffith	Ray Clark, E
1963	4-5-1	Johnny Griffith	
1964	7-3-1	Vince Dooley	
1965 1966	6-4-0 10-1-0	Vince Dooley	
1700	10-1-0	Jack Davis, C (Off.); L	vnn Hughes SAF (Def)
1967	7-4-0	Vince Dooley	
		Edgar Chandler, OG (Off.);Tomr	

ı	1968	8-1-2	Vince DooleyBill Stanfill, TBrad Johnson, FB (Off.); Mark Stewart, DB (Def.)
	1969	5-5-1	Vince Dooley Steve Greer, G;Bruce Kemp, RB (Off.); Lee Daniel, DT (Def.)
	1970	5-5-0	Vince DooleyTommy Lyons, C
	1971	11-1-0	Charley Whittemore, WR (Off.); Billy Darby, DB (Def.) Vince Dooley
	1972	7-4-0	Vince DooleyRobert Honeycutt, FB
	1973	7-4-1	Lynn Hunnicutt, WR (Off.); Steve Sleek, LB (Def.) Vince Dooley
	1974	6-6-0	
	1975	9-3-0	Vince Dooley
	1976	10-2-0	Vince Dooley
	1977	5-6-0	Vince Dooley
	1978	9-2-1	Vince Dooley Willie McClendon, TB; Mark Hodge, TE, Mack Guest, OT (Off.); Ricky McBride, LB, Steve Dennis, DB (Def.)
	1979 1980	6-5-0 12-0-0	Vince Dooley Gordon Terry, DE Vince Dooley Frank Ros, LB;
	1500	1200	Nat Hudson, OG (Off.); Jeff Hipp, SAF (Def.)
	1981	10-2-0	Vince Dooley
	1982	11-1-0	Vince Dooley
	1983	10-1-1	Vince DooleyFreddie Gilbert, DEGuy McIntyre, OG (Off.); Tommy Thurson, LB (Def.)
	1984	7-4-1	Vince Dooley
	1985 1986	7-3-2 8-4-0	Vince Dooley
	1987	9-3-0	Wilbur Strozier, OT (Off.); Steve Boswell, LB (Def.) Vince Dooley
	1988	9-3-0	John Brantley, LB (Def.); Cassius Osborn, WR (ST) Vince DooleyTodd Wheeler, CWycliffe Lovelace, DE (Def.); David Guthrie (ST)
	1989	6-6-0	Ray Goff
	1990	4-7-0 William	Ray GoffBrian Cleveland, TB; 1 Wynn, OG (Off.); Mo Lewis, DE (Def.); John Kasay, PK (ST)
	1991	9-3-0	Ray Goff
	1992	10-2-0	Ray GoffAlec Millen, OT (Off); Mack Strong, FB;
	1993	5-6-0	Jack Swan, C; Greg Jackson, LB (Def.); Todd Peterson, PK(ST) Ray GoffEric Zeier, QB, Off: Bernard Williams, OT;
	1994	Shanno 6-4-1	n Mitchell, TE; Def: Mitch Davis, LB; Charlie Clemons, LB Ray GoffEric Zeier, QB, Hason Graham, WR (Off.),
	1995	6-6-0	Def: Will Muschamp, DB; Travis Jones, LB; Drew David (ST) Ray GoffWhit Marshall, MLB; Off: Brice Hunter, WR,
	1996	5-6-0	David Weeks, C, Paul Taylor, OG; Def: Phillip Daniels, OLB Jim DonnanMike Bobo, QB, (Off);
			Robert Edwards, TB; Adam Meadows, OT; (Def): Jason Ferguson, DT; Corey Johnson, FS; Gene Toodle, BK
	1997	10-2	Jim DonnanOff: Mike Bobo, QB, Hines Ward, WR; Def: Greg Bright, LB; Brandon Tolbert, LB
	1998	9-3-0	Jim DonnanOff: Olandis Gary, RB,Matt Stinchcomb, OT, Chris Terry, OT;
	1999	8-4-0	Def: Champ Bailey, CB, Paul Snellings, DE, Kirby Smart, FS Jim DonnanOff: Steve Herndon, OG,
	2000	8-4-0	Quincy Carter, QB; Def: Orantes Grant, LB, Richard Seymour, DT Jim DonnanOff: Quincy Carter, QB, Brett Millican, RB;
	2001	8-4-0	ennings, OT; Def: Richard Seymour, DT, Marcus Stroud, DT Mark RichtVerron Haynes, TB
	2002		cGill, C (Off.); Jermaine Phillips, DB (Def.); Tim Wansley (ST) Mark RichtBoss Bailey, LB; Jon Stinchcomb, OT (Off.);
	2003	11-3-0	Tony Gilbert, LB (Def.); Burt Jones, ROV (ST) Mark RichtBruce Thornton, CB; David Greene, QB (Off.);
	2004	10-2-0	Sean Jones, ROV (Def.); Billy Bennett, PK, (Spec. Teams) Mark Richt
			David Pollack, DE, (Def); Reggie Brown, WR (Off.);Thomas Davis, LB (Spec. Teams)



2005	10-3-0	Mark Richt	2010	6-7	Mark RichtShaun Chapas, FB;
		Max Jean-Gilles, OG (Off.); Greg Blue, FS (Co-Def.);			
					Drew Butler, P (ST)
2006	9-4-0	Mark RichtTony Taylor, LB (Co-Capt), Nick Jones, C	2011	10-3	Mark Richt
		(Co-Capt, Off. Capt)			Brandon Boykin, CB (Def.); Jarvis Jones, OLB (Def.);
		Quentin Moses, DE (Def Capt),			Orson Charles, TE (Off.); Cordy Glenn, OT (Off.);
		Tra Battle, (ST Co-Capt), Gordon Ely-Kelso, ST Co-Capt)			
2007	11-2-0	Mark RichtFernando Velasco, C;	2012	12-2	Mark RichtJarvis Jones, OLB;
		Thomas Brown, TB (Off. Capt), Kelin Johnson, SS (Def. Capt),			Shawn Williams, SAF (Def.); Tavarres King, WR (Off.);
		Brandon Coutu, PK (Spec. Team Capt)			
2008	10-3-0	Mark RichtMohamed Massaquoi, WR;	2013	8-5	Mark Richt
		Brannan Southerland, FB (Off Capt.), Corvey Irvin, DT (Def. Capt.),			Arthur Lynch, TE (Off.); Garrison Smith, DE (Def.)
2009	8-5 N	fark RichtJoe Cox, QB;	2014	10-3	Mark Richt
		Michael Moore, WR Off. Capt.); Jeff Owens, DT (Def. Co-Capt):			
		LB Rennie Curran	l		
		(Def. Co-Capt.), Prince Miller, CB (Spec. Team Capt.)			, - (- ·), (~ F)
		• • • • • • • • • • • • • • • • • • • •			

ALL TIME ASSISTANT COACHES

Adkins, Greg: 1996, Defensive Line: 1997-2000, Offensive Line/Tight Ends Anderson, Frank: 1910-11, Asst. Coach

Ayers, Howard: 1964-80, Asst. Coach, Adm. Asst.

Ball, Tony: 2006-08, Running Backs; 2009-14, Wide Receivers

Barnard, Charles: 1905, Assistant Coach Baskin, Weems: 1932-38, Asst. Coach Belin, Warren: 2010, Inside Linebackers Bell. Richard: 1989-93. Def. Coord./Secondary Bennett, Tiger: 1935, Assistant Coach Bobo, Mike: 2001-07, Quarterbacks; 2008-14,

Offensive Coord./Ouarterbacks Bocock, Branch: 1909, Assistant Coach Bradberry, Rex: Asst. Strength Briner, Greg: 1996, Quarterbacks; 1997 Ouarterbacks/Wide Receivers

Broadnax, Johnny: 1931-38, 1946, Asst. Coach Brown, Thomas: 2011-12, Asst Strength

2015 — Running Backs

Butts, Wallace: 1938 Assistant Coach***

Callaway, Neil: 2001-06, Off, Coord., Off, Line Campbell, Marion: 1994, Def. Coordinator Castronis, Michael: 1956, 1961-63, 1969-86,

Asst Coach LV Coach

U

Cavan, Mike: 1977-85, Offensive Backs Clark, Dicky: 1981-1995, Def. Ends, OLB's Conover, Larry: 1922-32, Assistant Coach Cooper, Ken: 1963-70, Assistant Coach Coulter, James: 1910, Assistant Coach Crowley, James: 1927-29, Assistant Coach Cunningham, Alec: 1920, Assistant Coach

Davis, Greg: 1994-1995, Quarterbacks DeHart, Jimmy: 1921-22, Assistant Coach Dennis, Steve: 1994-1995, Secondary Dobson, Frank: 1910. Assistant Coach Donaldson, John: 1964-68, 71-72 Off. Backs

Donnan, Todd: 2000, Quarterbacks Dooley, Bill: 1964-66, Offense Drake, Darryl: 1992-1996, Wide Receivers Dudley, Frank: 1930, Assistant Coach **Dupree, Sterling:** 1950-60, 64-76, Asst.

Coach, Recruiting Coordinator

Durning, Jim: 1997-99, Asst. Strength

Eason, John: 2001-04, Asst. Head Coach/ Wide Receivers; 2005-08, Assoc. Head Coach/Wide Receivers; 2009 Dir. of FB Operations;

2010-14 Dir. of Player Development Edwards, George: 1997, Defensive Line Ekeler, Mike: 2014 - , Inside Linebackers 2015 — ILB / Def. Special Teams Enright, Rex: 1932-1938, Assistant Coach Ensminger, Steve: 1991-93, Quarterbacks

Fabris, Jon: 2001-09, Defensive Ends Fears, Eric: 1996-00, Strength Ford, Robert: 1961, Assistant Coach Friend, Will: 2011-14, Offensive Line

Garner, Rodney: 1998-2004, Defensive Line, Recruiting Coord; 2005-12 Asst. Head Coach/ Defensive Line/Recruiting Coordinator

Gibbs, Alex: 1982-83, Off. Line Gibbs, Gary: 2000, Defensive Coordinator Gilbert Tony: 2011-12 Asst. Strength Goff, Ray: 1981-88, Recruiting Coord., Tight Ends, Running Backs*

Grantham, Todd: 2010-13, Def. Coord/OLBs Gray, Keith: 1999-2012, Asst. Strength Greer, Steve: 1979-2008, Recruiting Coord., Def. Line, Dir. of FB Operations Gregory, John: 1956-63, Asst. Coach Griffith, Johnny: 1956-60, Asst. Coach*

Haffner, George: 1980-90, Off. Coord. Harrison, Bob: 1988-91 Receivers Hartman, Bill: 1939-42, 1946-56, Asst. Coach, 1974-1994, Kicking Coach Henderson, J.G.: 1917-18, Assistant Coach Hodgson, Pat: 1972-77, Quarterbacks/Receivers Hollis, Joe: 1985-90, Off. Line Hollis, Howell: 1938-56, Asst. Coach

Howell, Hornsby: 1983-91, Adm. Assistant

Ingram, Cecil: 1964-65, Asst. Coach Inman, Frank: 1964-78, Recruiting, Off. Backfield

Jancek, John: 2005-09, Linebackers Johnson, David: 2001-07, Tight Ends

Jones, Phil: 1998-2000, Special Teams/ Defensive Ends Jordan, Ralph: 1946-50, Assistant Coach

Kasay, John: 1970-95, Strength, Off. Coach 2011-12, Asst. Strength

Kelly, David: 1994-1995, Running Backs Kines, Joe: 1995-98, Defensive Coord.; 1999, Asst. Head Coach

Assistant Coach

Krichbaum, Mark: 1998-02, Asst. Strength

Lakatos, Scott: 2010-13, Secondary Lambert, Brad: 1996-97-Def. Ends/Spec. Teams; 1998-2000, Linebackers; Secondary Lampe, Elmer: 1940-42, 1946, Asst. Coach Landrum, James "Spec": 1952-55, Freshman Coach, Assistant Coach, Recruiting Coord. Lilly, John: 2008 —, Tight Ends / Off. Special Teams Lewis, Bill: 1980-88, Def. Coord./Secondary Lumpkin, James Quinton: 1939-41, 1946-60,

Marrone, Doug: 2000, Offensive Line Martinez, Willie: 2001-04, Secondary; 2005-09, Def. Coord./Secondary Matthews, Mickey: 1996-97, Linebackers; 1998, Secondary McClendon, Bryan: 2009-14, Running Backs $2015-Asst.\,HC/Recruiting\,Coord./Passing\,Game\,Coord.$ McClendon, Willie: 1989-93, Running Backs McDuffie, Wayne: 1977-81, Off. Line; 1991-1995 Asst Head Coach Off Coord/OL McWhorter, Mac: 1991-95, Off. Line/ Tight Ends Mehre Harry: 1921-27, Assistant Coach** Mitchell, Sam: 1975-78, Defensive Secondary Mrvos, Sam: 1968-77, Defensive Line Olivadotti, Kirk: 2011-13, Inside Linebackers

Orgel, Frank: 1989-1995, Inside Linebackers

Pace, Bill: 1974-79, Offensive Coordinator Pancoast, Fred: 1970-71, Off. Coordinator Pearce, Leroy: 1962-63, Asst. Head Coach Perry, Leon: 1996-2000, Running Backs Pierce, Tony: 2001-02, Running Backs Pittard, Bob: 1986-93, Recruiting Coord. Posey, James Wyatt: 1956-63, Asst. Coach Proctor, Robert: 1961-63, Assistant Coach Pruitt, Jeremy: 2014 - , Def. Coordinator/ Secondary

Pyburn, Jim: 1964-79, Defensive Line, Linebackers, Secondary Coach

Ramsey, Kevin: 1999, Def Coord./ Secondary Rauch, John: 1955-58, Assistant Coach Reynolds, W.A.: 1903, Assistant Coach Rocker, Tracy: 2014 - , Defensive Line 2015 - Assoc. HC / DL / WLBRucker, Ken: 2003-04, Running Backs Russell, Erskine: 1964-80, Def. Coord. Russell, Rusty: 1979-80, Assistant Coach

Sale, Rob: 2015 - Offensive Line Searels, Stacy: 2007-08, Offensive Line; 2009-11, Running Game Coord./OL Scelfo, Chris: 1996-98, Asst. H.C./Off. Line Schottenheimer, Brian: 2015 — Off. Coord./QB Sherman, Ray: 1986-87, Receivers Sherrer, Kevin: 2014 -, SAM Linebackers / Star Shoemaker, Perron: 1951-56, Asst. Coach Sikes, J.V.: 1939-46, Assistant Coach Smart, Kirby: 2005, Running Backs Stegeman, H.J.: 1919, Assistant Coach** Stoll, Calvin: 1957-58, Assistant Coach Strahm, Dale: 1981-88, Linebackers Stewart, Robby: 1993-1995, Asst. Strength

Tereshinski, Joe: 1982-2010, Asst. Strength/ Video Coord.; 2011-12, Head Strength Thomas, Carol: 1950, Assistant Coach Thomas, Frank: 1924-26 Backfield Coach Tillitski, John: 1961-62, Assistant Coach Towney, Ted: 1932-38, Assistant Coach Towns, Spec: 1940-60, Assistant Coach Trippi, Charley: 1958-62, Assistant Coach

VanGorder, Brian: 2001-04, Defensive Coord., Linebackers VanHalanger, Dave: 2001-10, Strength Vickers, Jimmy: 1971-76, Offensive Line

Walker, Clay: 2003-10, Asst. Strength Watson, Pat: 1998-99, Def. Ends/Off. Line Whatley, James: 1950-61, Assistant Coach

Whittemore, Charles: 1978-90, Receivers, Tight Ends Whitworth, J.B.: 1939-49, 1959 Asst. Coach

Williams, Greg: 1996-97, Secondary; 1998-2000, Wide Receivers

Williamson, Eddie: 1984, Offensive Line Wilson, Barry: 1971-73, Defensive Ends Wilson, Chris: 2013, Defensive Line Wisdom, Woodrow: 1975-80, Inside Linebackers Wright, Harry: 1951-56, Assistant Coach Wyant, Gary W.: 1970, Secondary

^{*} later became head coach



Dr. Charles Herty (Georgia), 1892

Herty was Georgia's first coach, but in those days he was referred to as the "trainer." Commonly known as the father of Georgia football, he was a member of the University's

faculty working as a professor in the chemistry department. Herty was a graduate of Georgia and received his Ph.D. at John Hopkins University. While at the Baltimore school he saw a different version of the sport of Rugby, referred to as football. Herty returned to Athens in the fall of 1891 as a member of the faculty. He gathered some students and told them of the games that he had seen. Herty initiated the formation of a team by helping the students prepare a field of play or "gridiron". The University's Glee Club contributed the princely sum of \$50.00 to finance the removal of rocks and the filling of holes on the field. Goal posts were set up and Herty became the first coach of a Georgia football team. Herty later earned national fame as a scientist in the development of the turpentine and pine pulpwood industry. Georgia's football field was later renamed in his honor.

Ernest Brown (Georgia), 1893

Brown was a Georgia graduate student who volunteered to coach the Bulldogs during the 1893 season. Brown led the Bulldogs to a 2-2-1 season, and also played halfback that season.

Robert Winston (Georgia), 1894

Winston was an Englishman and former Rugby player and coach who had coached Yale, Amherst, Rochester and Syracuse prior to arriving in Athens in the fall of 1894. Winston was Georgia's first "paid coach" and was known to put Georgia's players through some rigorous training prior to the season. He coached Georgia to a 10-8 win over Auburn and four other victories during that 5-1-0 season.



Glen "Pop" Warner (Cornell), 1895-1896

Warner is a name that is synonymous with the game of football. Warner, a Cornell graduate, came to Athens in September of 1895. He was signed to a \$34-a-week salary for ten

weeks in his first season and received an increase to \$40 for his second season. He coached the Bulldogs, then known as the Red and Black, for two seasons, and led Georgia to one of its three undefeated seasons -4-0 in 1896. Warner later went on to coach at the Carlisle Indian School, where he coached the legendary Jim Thorpe, and later at Pittsburgh and Stanford.

Charles McCarthy (Brown), 1897-1898

McCarthy, a Brown University graduate, became Georgia's fifth head football coach and was almost the school's last. McCarthy inherited a fine Georgia team from Warner, including an outstanding quarterback named Richard "Von" Gammon. Gammon was critically injured in a game against Virginia, and died later that day. Although many called for the abolishment of football, the sport survived after a plea to state government officials by Gammon's mother. In 1898 McCarthy coached the Georgia squad to victories over Tech and Vanderbilt, but suffered a controversial and disputed 18-17 loss

Gordon Saussy (Cornell), 1899

Saussy was a former Cornell player who came to Athens from Savannah and at the age of 26, coached Georgia for one season. During the 1899 season his Bulldogs defeated both Georgia Tech and Clemson and played Auburn to a controversial 0-0 tie. The Tigers led 11-6 with a minute to play when the contest was disrupted by an unruly mob that prevented the official conclusion of the game. Saussy went on to become Mayor of Savannah and Chairman of the State of Georgia Bicentennial Celebration (1933), bringing President Roosevelt to Savannah. He was awarded the first Lucas Trophy by the City of Savannah and later brought to Savannah Dr. Charles Herty, the father of pulp paper production and Georgia's first coach. Dr. Herty was living in Saussy's home when he passed away.

E.E. Jones (Princeton), 1900

Jones succeeded Saussy at the helm of Georgia's program but didn't fare much better. He was a Princeton graduate that came to Athens on the recommendation of university benefactor Arthur Poe. His team finished 2-4, lacked offensive output, and was outscored 159 to 28 in their six contests.

Billy Reynolds (Princeton), 1901-1902

Reynolds came to the University from the University of North Carolina, where he had coached the previous four years. Reynolds, a Princeton graduate like his predecessor, inherited a below average team, but in two seasons he was able to turn the Georgia program around. After a woeful 1-5-2 season in 1901, his 1902 squad went 4-2-1, with victories over Alabama and Auburn.

M.M. Dickinson (Georgia), 1903, 1905

Dickinson came to UGA at the turn of the century as a transfer from Mercer University. While at Georgia he played football and baseball on the 1900, 1901 and 1902 teams. In football he was a halfback and baseball a catcher. He was captain of the 1901 baseball team. After graduation he coached both sports at the University in 1903, leading the football team to a 3-4 record with wins over Tech and Auburn. He played professional baseball in the Texas League in 1904 and returned to Athens in 1905 to coach football and baseball. The 1905 team won only one game against Dahlonega, 16-12, and lost five. Dickinson left Athens in 1905 and entered the newspaper business, where he worked until his death in 1950.

Charles A. Barnard (Harvard), 1904

Barnard, a native Bostonian, was none too popular with his players and became more and more unpopular to fans as his team lost five consecutive games after their opening 52-0 win over Florida.



W.S. "Bull" Whitney (Syracuse), 1906-1907

Whitney was a Syracuse graduate that came to the University in 1906 from North Carolina A & M where he had gone undefeated the previous season. He did not achieve the same success, however. During the 1906 season, the forward pass was legalized. Whitney tried to take advantage of this new play, but it was an errant pass that led to Georgia's first defeat of that season. His 1906 team went 2-4-1 and was part of the "Ringer" controversy in the 1907 Tech game that forced his vacating the coaching duties to interim coach Branch Bocock who coached the final three games of that season. Whitney was very superstitious and would not reveal his starting lineup until just before kickoff.

Branch Bocock (Georgetown), 1908

Bocock was a Georgetown graduate and former player who took the reins of the Georgia program after Whitney. Bocock worked in the law office of Judge Hamilton McWhorter, and it was McWhorter that allowed Bocock to leave the office in the afternoons to train the Georgia team. Bocock led Georgia to a 5-2-1 record in 1908. Perhaps his biggest coaching win was when his Georgia team upset Auburn 6-0 in 1907 when he was the interim coach after Whitney left Georgia after the Tech game.

J. Coulter and Frank Dobson (Brown), 1909

Coulter and Dobson served almost as "co-coaches" of the Georgia team in 1909. Coulter, a Brown University graduate, had no previous head coaching experience and was unable to get the Georgia offense in gear. So he hired Frank Dobson, a Roanoke, Va., native who had assisted John W. Heisman at Tech. He inserted several trick plays into the Georgia offense, and they became the talk of Athens, but that still didn't prevent UGA from going 1-4-2. Dobson moved on to Clemson in 1910, where he was its first paid football coach and also the school's baseball and first basketball coach.

W.A. Cunningham (Vanderbilt), 1910-1919

Cunningham gave the Georgia program what it had so desperately needed at that juncture in its history- continuity and a



winner. Until Cunningham, a Vanderbilt graduate, arrived in Athens, the Georgia coaching post had been held by 13 coaches in 18 years. Cunningham was hired by Dr. Steadman Vincent Sanford and remained coach for nine years. He coached Georgia's first All-American, Bob McWhorter, and the legendary George "Kid" Woodruff. He led Georgia







to seven winning seasons, and an overall record of 43-18-9. Cunningham entered the Army when the United States entered World War I, and came back to coach one more year, before re-entering the Army where he reached the rank of General.

Herman J. Stegeman (Chicago), 1920-1922



Stegeman was a 1919 graduate of the University of Chicago, where he played under the legendary Amos Alonzo Stagg. He was sent to Athens by the Army to install a physical training program for the University's R.O.T.C.

students. Stegeman also doubled as an assistant under W.A. Cunningham and later assumed his role as head coach of the program in 1920. Stegeman was the coach of the original "Bulldogs" of 1920 that went 8-0-1 and won the Southern Conference Championship. Stegeman coached two more years and had a 20-6-3 career mark at the helm of the Georgia program. Stegeman's contributions to the University were not solely limited to coaching the football team. He also coached baseball, basketball, track, and held the positions of Athletic Director and Dean of Male Students. Stegeman remained at Georgia for 18 more years as Athletic Director and Dean of Male Students. Stegeman Coliseum on the Georgia campus is named in his honor.

George Cecil "Kid" Woodruff (Georgia), 1923-1927



BUL

GEORGIA

Woodruff, a captain and star on the 1911 Georgia team, returned to his alma mater in 1923 as its head football coach. Woodruff introduced the Notre Dame "Box 4" shift offense to southern football. He had witnessed the effectiveness of the offense when the Fightin' Irish destroyed

Tech 35-7 in 1923. He decided that he wanted to implement the same system at Georgia. Woodruff brought three of Rockne's disciples, Frank Thomas and Harry Mehre, and later Jim Crowley to tutor the Georgia men about the finer points of the most popular offense of the day. Woodruff, an extremely successful businessman from Columbus drew a salary of only a dollar per year, and Georgia got more than its money's worth from him. Woodruff's 1927 squad went 9-1 and won the Southern Conference Championship, and he went on to compile a 32-16-1 record over his five seasons at the helm. His most notable accomplishment might be that he gave three legendary coaches their start in the profession: Thomas of Alabama, Mehre of Georgia and Ole Miss and Crowley of Michigan State and Fordham. The football practice fields behind the Butts-Mehre building are named for Woodruff.



Harry Mehre (Notre Dame), 1928-1937

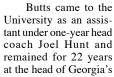
Mehre came to UGA as an assistant coach on the recommendation of Knute Rockne. Mehre took over

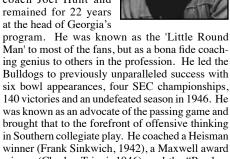
the head coaching duties in 1928 and led Georgia to a 59-34-6 record in his ten years as coach. He was a master at getting his team prepared for the big game, and perhaps none bigger than Georgia's 15-0 victory over Yale in the dedication game of Sanford Stadium in 1929. Mehre was the only coach in the country to knock off Yale five straight times when Yale was at its height. These victories over Yale and other eastern schools brought Georgia to national prominence. Mehre also led the Bulldogs to a 7-7 tie against the "Seven Blocks of Granite," undefeated Fordham, and knocked them out of the Rose Bowl. Mehre left Georgia in 1937 to assume the head coaching duties at Ole Miss where he remained for eight seasons and compiled a 39-26-1 record. Mehre left Ole Miss in 1945 and became a soft drink wholesaler and football analyst for the ATLANTA JOURNAL for 22 years. The Butts-Mehre Heritage Hall on the University of Georgia campus is named for him.

Joel Hunt (Texas A&M), 1938

Hunt came to the University in the winter of 1938 and remained for only one season. He was a star player at Texas A&M and won that school's award for being the top athlete in 1929 when he scored 19 touchdowns for the Aggies. After serving an assistantship at LSU he came to Athens and guided the Bulldogs, captained by Quinton Lumpkin, to a 5-4-1 record in the 1938 season. Hunt never captured the favor of Georgia's fans and alumni and left Athens after just one season. Perhaps Hunt's greatest accomplishment was leaving a little-known line coach behind to succeed him, Wally Butts. Hunt went on to coach at the University of Wyoming and later returned to LSU.

Wally Butts (Mercer), 1939-1960






six bowl appearances, four SEC championships, 140 victories and an undefeated season in 1946. He was known as an advocate of the passing game and brought that to the forefront of offensive thinking in Southern collegiate play. He coached a Heisman winner (Frank Sinkwich, 1942), a Maxwell award winner (Charley Trippi, 1946), and the "Peerless Pilot" Francis Tarkenton. Butts resigned in 1960, but stayed on at Georgia as Athletic Director until his retirement in 1963. He later went on to a highly successful career in the insurance business until his death in 1973. The Butts-Mehre Heritage Hall on the University of Georgia campus is named in

Johnny Griffith (Georgia), 1961-1963

Griffith was a former Bulldog player and member of the undefeated 1946 team, and succeeded the legendary Butts by taking the reins of the Georgia program on January 6, 1961. Griffith was known



as an excellent recruiter in his days as a Georgia assistant from 1956-1960. He was unable to establish a winning program in those years after Butts, and was a combined 1-8 against Florida, Auburn, and Tech. His biggest coaching victory was a 30-21 upset win over

Auburn in 1962. He did coach one of Georgia's all-time greatest passers, Larry Rakestraw, who is still prominent in the Bulldog record books. Griffith resigned his coaching duties in December,1963, and later went on to establish a successful construction business in Atlanta. He became a tireless worker in behalf of the State of Georgia Sports Hall of Fame and was selected for induction into the Hall in 1997.

Vince Dooley (Auburn), 1964-1988



Dooley is the most successful coach in Georgia history. He guided the Bulldogs to over 200 victories in a quarter century at the helm of the Georgia program and is one of the best known and most highly regarded coaches in the country. He was

hired in January 1964 by then Athletic Director Joel Eaves to bring life back to the Georgia program and succeeded beyond all expectations. His teams became known for their outstanding toughness, sound fundamentals, and finding a way to win en route to a career record of 201-77-10. He became only the ninth coach in NCAA Division I history to win over 200 games. The Bulldogs won one national championship (1980) and six SEC Championships under his direction. He took his teams to 20 Bowl games and coached a Heisman Trophy winner (Herschel Walker, 1982), a Maxwell Award Winner (Walker, 1982), an Outland Award Winner (Bill Stanfill, 1968), 40 First Team All-Americans and 10 Academic All-Americans. He was named NCAA National Coach of the Year by every major poll in 1980 and by Chevrolet-WTBS in 1982. A former president of the American Football Coaches Association, Dooley was named SEC Coach of the Year seven times and NCAA District Coach of the Year on six occasions. During his tenure, seven of his players earned the prestigious National Football Foundation post-graduate scholarship and 11 former players received the equally-coveted NCAA post-graduate scholarship. Seventy-seven of his players earned Academic All-SEC recognition. He holds the unique distinction of being inducted into the Sports Hall of Fame in two different states, Georgia and Alabama. Dooley is a 1994 inductee into the National College Football Hall of Fame.





Ray Goff (Georgia), 1989-1995

Goff succeeded Vince Dooley in 1988. He was a former player and All-SEC quarterback under Dooley from 1973-1976, and captain of the Southeastern Conference Champions in 1976 when he was named SEC Player of the Year. After serving three years as an assistant coach at South Carolina, he became one of Dooley's assistants at Georgia from 1981-1988. In seven seasons, Goff coached the Bulldogs to a 46-34-1

record, four bowls (with victories over Arkansas in the 1991 Independence Bowl and Ohio State in the 1993 Citrus Bowl), and an eighth place national ranking following the 10-2 campaign in 1992.



Jim Donnan (N.C. State), 1996-2000

In Jim Donnan's five years as head coach, he compiled a 40-19 overall record including 25-15 in SEC play (5-6 in '96, 10-2 in '97, 9-3 in '98, 8-4 in '99, and 8-4 in 2000). The eight wins or more in four straight seasons set a school record. And for the first time in school history, the Bulldogs won four bowl games in four consecutive seasons (def. Wisconsin, 33-6, in '98 Outback Bowl; def. Virginia, 35-33, in '98 Peach Bowl;

def. Purdue, 28-25, in 2000 Outback Bowl; and def. Virginia, 37-14, in the 2000 Oahu Bowl).

Under his direction, Georgia also finished in the nation's top 20 a schoolrecord four consecutive seasons — 10th in '97; 14th in '98, 16th in '99, and 17th in 2000. In addition, Georgia set two home game attendance marks averaging 85,618 per game in 1998 and in 1999 and 2000 sold out every home game for an average of 86,117 in 1999 — fifth best in the country—and 86,520 in 2000. A native of Burlington, N.C., and graduate of N.C. State, Donnan came to Georgia following a record-setting run at Marshall. In his six years with the Thundering Herd, Donnan's teams won 64 games, one national championship (1992), three national runner-up finishes (1991, '93, '95), and earned five consecutive trips to the post-season playoffs. He was named national 1-AA Coach of the Year twice (1992,'95). He had previously been the architect of Oklahoma's high powered offenses from 1985-89 where the Sooners won 49 games in those five years including 27 straight Big Eight contests and the 1985 national championship. He was inducted into the College Football Hall of Fame in 2009.

Coache	es Records	
Coach	Years Coached	Record
Dr. Charles Herty	1892	1-1-0
Ernest Brown	1893	2-2-1
Robert Winston	1894	5-1-0
Glenn "Pop" Warner	1895-1896	7-4-0
Charles McCarthy	1897-1898	6-3-0
Gordon Saussy	1899	2-3-1
E.E. Jones	1900	2-4-0
Billy Reynolds	1901-1902	5-7-3
M.M. Dickinson	1903, 1905	4-9-0
Charles A. Barnard	1904	1-5-0
W.S. Whitney	1906-1907	6-7-2
Branch Bocock	1908	5-2-1
J. Coulter, Co-Coach		
Frank Dobson, Co-Coach	1909	1-4-2
W.A. Cunningham	1910-1919	43-18-9
H.J. Stegeman	1920-1922	20-6-3
George Woodruff	1923-1927	30-16-1
Harry Mehre	1928-1937	59-34-6
Joel Hunt	1938	5-4-1
Wallace Butts	1939-1960	140-86-9
Johnny Griffith	1961-1963	10-16-4
Vince Dooley	1964-1988	201-77-10
Ray Goff	1989-1995	46-34-1
Jim Donnan	1996-2000	40-19-0
Mark Richt	2001 - present	136-48-0
TOTAL	777-410-54	(.648%)

UGA DIRECTOR OF ATHLETICS

ADs FROM 1910 - present

Steadman Vincent SanfordFaculty Chairman of Athletics, 1910	-20
Herman J. StegemanDean of Men/Faculty Chair, 1920	-36
W.O. PayneHead Faculty Chair, 1936	-43
Alfred W. ScottHead Faculty Chair, 1943	-48
Wallace Butts	-63
Howell Tharpe HollisActing AD, March 1963-Nov. 19	963
Joel EavesNov. 1963-19	979
Reid Parker (AD-Administration)1979-19	981
Vincent Joseph Dooley 1979-June 20	004
Damon Evans	010
Greg McGarityAugust 2010 - pres	ent

Vince Dooley The University of Georgia Director of Athletics, 1979-2004

There may be no more decorated director of athletics in the country than Georgia's Vince Dooley who served as head football coach at UGA from December, 1963, to Jan. 1, 1988, and as Director of Athletics from 1979-2004. He was a man of great foresight in times of charting the future, stability in times of change, and vision in critical times that shaped the path of college athletics.



His national stature is evident by his most recent honors: 2010 Bear Bryant

Lifetime Achievement Award; 2004 James J. Corbett Memorial Award presented annually by the National Association of Collegiate Directors of Athletics (NACDA), the highest honor one can achieve in collegiate athletics administration; the 2004 John L. Toner Award presented annually by the National Football Foundation and College Hall of Fame for superior administrative abilities and outstanding dedication to college athletics; 2005 Francis J. "Reds" Bagnell Award Contributions to the Game of Football by the Maxwell Club; and the 2004 Contributions to College Football Award presented by National College Football Awards Association and ESPN. He was also selected to the Georgia Trend Magazine Hall of Fame in 2004 and was named by the magazine one of the Top 100 Georgians of the Century in 2000.

Under his watch as athletic director, Georgia teams won 20 national championships (ten in his final six years) including an unprecedented four during the 1998-99 year (women's swimming, gymnastics, men's tennis, men's golf). During Dooley's tenure Georgia athletic teams won 78 SEC team championships and numerous individual national titles in both men's and women's sports. In the annual Directors' Cup national all-sports competition, Georgia teams earned top ten finishes in five of his final seven years as Director of Athletics.

He was also a standard-bearer for academic excellence. Under his leadership, more than 100 Georgia student-athletes were named first team Academic All-America, more than 50 received NCAA Post-Graduate Scholarships, seven were named recipients of the SEC's Boyd McWhorter Scholar-Athlete of the Year award, seven NCAA Top Eight Award winners, three NCAA Woman of the Year recipients, two Walter Byers Award winners, and well over \$275,000 was awarded to the University's general scholarship fund through performances by Georgia student-athletes.





Faculty Athletics Representatives

Dr. S. V. Sanford	1914-1934
Dr. W. O. Payne	1934-1943
Dr. Alfewd W. Scott	
Professor Bishop S. Grant	1963-1965
Dr. H. Boyd McWhorter	1965-1972
Professor J. Reid Parker	1972-1979
Dr. William Powell	1979-1993
Dr. Gary Couvillion	1993-2003
Prof. Jere Morehead	2003-2010
Professor David Shipley	2010-present



Boyd McWhorter Faculty Representative (1965-1972)

Joel Eaves Athletic Director (1963-1979)



ALL-SOUTHERN INTERCOLLIGIATE ATHLETIC ASSOCIATION

1902 Harold Ketron, C Sandy Beaver, G Frank Ridley, E Marvin Dickinson, LH J.E. Lucas, C Bob McWhorter, RH Bob McWhorter, LH D.R. Peacock, G

1912 Bob McWhorter, LH Bob McWhorter, LH 1913 Dave Paddock, QB 1914 Tom Thrash, T 1919 Owen Reynolds, E 1920 Owen Reynolds, E Bum Day, C Artie Pew, T

Joe Tereshinski, AP 2t

ALL SOUTHERN CONFERENCE

Owen Reynolds, E Bum Day, T; Artie Pew, T Hugh Whelchel, G Hugh Whelchel, G Joe Bennett, T; John Fletcher, FB Joe Bennett, T Jim Taylor, T Ralph Thompson, E 1926

Curtis Luckey, T George Morton, LH

1927 Tom Nash, E, Chick Shiver, E Gene Smith, Hertis McCrary, FB Vernon Smith, E Vernon Smith, E; Herb Maffett, E; Milton Leathers, G; Ralph Maddox, G; Jack Roberts, FB Vernon Smith, E

Austin Downes, QB

ALL-SOUTHEASTERN CONFERE

Graham Batchelor, AP Е G LeRoy Moorehead, AP Cv Grant, AP 2t Homer Key, AP 3t В George Chapman, AP 3t 1934..... G John Brown, AP 2t John McKnight AP 2t George Chapman, AP 3t 1935..... Frank Johnson, AP Otis Meffett, AP 2t Pete Tinsley AP 3t 1937..... Bill Hartman, AP Quinton Lumpkin AP 2t Pete Tinsley AP 3t 1938..... Quinton Lumpkin, AP Jim Fordham, AP 3t 1941..... Frank Sinkwich, AP Walter Ruark, AP 3t George Poschner, AP 3t Cliff Kimsey, AP 3t 1942..... George Poschner, AP Ε G Walter Ruark, AP В Frank Sinkwich, AP T Gene Ellenson AP 3t В Lamar Davis, AP 3t 1943..... R Johnny Cook, AP В Charlie Smith AP 2t G Mike Castronis, Ap 3t В Bobby Hague, Ap 3t 1944.....

Herb St. John, AP

Andy Perhach AP 2t

Reid Moseley AP 2t

Mike Castronis, AP 3t 1945..... Charley Trippi, AP

Reid Moseley, AP 2t

Herb St. John, AP 3t

1946.....

Herb St. John, AP

Charley Trippi, AP

Mike Castronis, AP 2t

U

EOR

U

L	JUE TEIESIIIISKI, AF 2t
В	John Rauch, AP 2t
T	Jack Bush, AP 3t
194	7
Е	Dan Edwards, AP
G	Herb St. John, AP 2t
В	John Rauch, AP 2t
	8
В	John Rauch, AP
T	Porter Payne, AP 2t
G	Homer Hobbs, AP 3t
В	Joe Geri, AP 3t
194	9
E	Bob Walston, AP 2t
T	Marion Campbell, AP 3t
В	Floyd Reid, AP 3t
	0
	Rocco Principle, AP 2t,
G	•
-	UPI 2t
T	Marion Campbell, AP 3t,
	UPI 3t
В	Billy Mixon, AP 3t, UPI 3t
195	1
E	Harry Babcock, AP
QB	Zeke Bratkowski, AP 2t
_	· ·
R	Claude Hipps AP
В	Claude Hipps, AP
T	Marion Campbell, AP 3t
T 195	Marion Campbell, AP 3t
T 195 E	Marion Campbell, AP 3t 2 Harry Babcock, AP, UPI 3t
T 195 E QB	Marion Campbell, AP 3t 2 Harry Babcock, AP, UPI 3t Zeke Bratkowski, AP 2t,
T 195 E QB UI	Marion Campbell, AP 3t 2 Harry Babcock, AP, UPI 3t Zeke Bratkowski, AP 2t, PI 3t
T 195 E QB	Marion Campbell, AP 3t 2
T 195 E QB UI	Marion Campbell, AP 3t 2
T 195 E QB UI S	Marion Campbell, AP 3t 2
T 195 E QB UI S E G	Marion Campbell, AP 3t 2 Harry Babcock, AP, UPI 3t Zeke Bratkowski, AP 2t, Pl 3t Art Decarlo, AP Joe O'Malley, AP 2t Chris Filipkowski, AP 3t
T 195 E QB UI S E G 195	Marion Campbell, AP 3t 2 Harry Babcock, AP, UPI 3t Zeke Bratkowski, AP 2t, PI 3t Art Decarlo, AP Joe O'Malley, AP 2t Chris Filipkowski, AP 3t 3
T 195 E QB UH S E G 195 E	Marion Campbell, AP 3t 2 Harry Babcock, AP, UPI 3t Zeke Bratkowski, AP 2t, Pl 3t Art Decarlo, AP Joe O'Malley, AP 2t Chris Filipkowski, AP 3t 3 John Carson, AP, UPI
T 195 E QB UI S E G 195 E QB	Marion Campbell, AP 3t 2
T 195 E QB UF S E G 195 E QB 195	Marion Campbell, AP 3t 2
T 195 E QB UF S E G 195 E QB 195 G	Marion Campbell, AP 3t 2
T 195 E QB UF S E G 195 E QB 195 G E	Marion Campbell, AP 3t 2
T 195 E QB UH S E G 195 E QB 195 G E T	Marion Campbell, AP 3t 2
T 195 E QB UH S E G 195 E QB 195 G E T B	Marion Campbell, AP 3t 2
T 195 E QB UH S E G 195 E QB 195 G E T B	Marion Campbell, AP 3t 2
T 195 E QB UH S E G 195 E QB 195 G E T B	Marion Campbell, AP 3t 2
T 195 E QB UH S E G 195 G E T B 195 E	Marion Campbell, AP 3t 2
T 195 E QB UH S E G 195 G E T B 195 E	Marion Campbell, AP 3t 2
T 195 E QB UH S E G 195 G E T B 195 E 195 E	Marion Campbell, AP 3t 2
T 195 E QB UH S E G 195 G E T B 195 E G G G G E T G G E T G G E T G G E G G G G	Marion Campbell, AP 3t 2
T 195 E QB UH S E G 195 G E T B 195 E G 195 C G C G T G G G T G G G T G G G T G G G G T G G G G G G G G G G G G G G G	Marion Campbell, AP 3t 2
T 195 E QB UH S E G 195 G E T B 195 E G G G G E T G G E T G G E T G G E G G G G	Marion Campbell, AP 3t 2

Theron Sapp, AP 3t

195	8	196
G	Nat Dye, AP 2t	Е
В	Theron Sapp, AP 2t, UPI	OT
T	Pat Dye, UPI 2t	DE
195	9	DT
T	Jimmy Vickers, AP, UPI	DB
QB	Francis Tarkenton, AP, UPI	P
Ť	Pat Dye, AP 2t, UPI 2t	QB
В	Bobby Walden, AP 2t	FL
G	Billy Roland, AP 3t	PK
В	Charley Britt, UPI 3t	LB
196	0	1969
QB	Francis Tarkenton, AP, UPI	DG
Ġ	Pat Dye, AP 2t, UPI	LB
В	Fred Brown, AP 2t, UPI 2t	P
G	Pete Case, AP 3t	1970
196.	1	OG
C	Pete Case, AP 2t, UPI 2t	DB
В	Billy McKinny, AP 2t, UPI 2t	C
196	2	PK
OВ	Larry Rakestraw, AP 2t, UPI 2t	DE
B	Mickey Babb, UPI 2t	Т
196.	3	LB
T	Ray Rissmiller, AP 2t, UPI 2t	OT
OВ	Larry Rakestraw, AP 2t, UPI 2t	197.
È	Pat Hodgson, AP 3t	OT
196	4	OG
T	Jim Wilson, AP, UPI	C
DB	Wayne Swinford, AP	DB
OT	Ray Rissmiller, AP 2t, UPI 2t	QB
DT	George Patton, Ap 2t	DE
E	Barry Wilson, Ap 2t	DT
196	5	LB
DT	George Patton, AP, UPI	197
DB	Lynn Hughes, AP, UPI	C
E	Pat Hodgson, AP 2t	197
196	6	OG
OT	Edgar Chandler, AP, IUP	DG
C	Don Hayes, AP	197
E	Larry Kohn, AP	OT
DT	George Patton, AP, UPI	RB
DB	Lynn Hughes, AP, UPI	WR
RB	Ronnie Jenkins, AP 2t, UPI	TE
DT	Bill Stanfill, AP 2t	RB
196	7	Е
OT	Edgar Chandler, AP, UPI	LB
FB	Ronnie Jenkins, AP	OG
DT	Bill Stanfill, AP, UPI	197
DB	Jake Scott, AP	OG
OG	Don Hayes, AP 2t	RB
	Larry Kohn	OT

	104	o
	1900 E	Dannis Hughas AP
		Dennis Hughes, AP
	OT DE	David Rholetter, AP, UPI Billy Payne, AP, UPI
		Bill Stanfill, AP, UPI
	DT DB	Jake Scott, AP, UPI
	P	Spike Jones, AP
	OB	Mike Cavan, AP 2t
	FL	Kent Lawrence, AP 2t
	PK	Jin McCullough, AP 2t
	LB	Happy Dicks, AP 2t
	l .	9
	DG	Steve Greer, AP, UPI
	LB	Chip Wisdom, AP 2t
	P	Spike Jones, AP
	l .	0
	OG	Royce Smith, AP
	DB	Buzy Rosenberg, AP
	C	Tommy Lyons, AP 2t, UPI
	PK	Kim Braswell, AP 2t
2t	DE	Chuck Heard, AP 2t
	T	Larry Brasher, AP 2t
	LB	Chip Wisdom, AP 2t
t	OT	Tom Nash, UPI
	197.	1
	OT	Tom Nash, AP, UPI
	OG	Royce Smith, AP, UPI
	C	Kendall Keith, AP
	DB	Buzy Rosenberg, AP, UP
:	QB	Andy Johnson, AP 2t
	DE	Mixon Robinson, AP 2t, UPI
	DT	Chuck Heard, AP 2t
	LB	Chip Wisdom, AP 2t, UP
		2
	C	Chris Hammond, AP 2t
	l .	3
	OG	Mac McWhorter, AP
	DG	Danny Jones, AP 2t
	l .	4
	OT	Craig Hertwig, AP, UPI
	RB	Glynn Harrison, AP
	WR	
	TE	Richard Appleby, AP 2t
	RB	Horace King, AP 2t
	E	David McKnight, AP 2t
	LB	Sylvester Boler, AP 2t
	OG	Randy Johnson, UPI
		5 AD UDI
	OG	Randy Johnson, AP, UPI
	RB	Gylnn Harrison, AP, UPI

N	CE
RB	Kevin McLee, AP 2t
LB	Ben Zambiasi, AP 2t
DB	Bill Krug, AP 2t
	6
OT	Mike Wilson, AP, UPI
OG	Joel Parrish, AP, UPI
OB	Ray Goff, AP, UPI
RB	Kevin McLee, AP, UPI
PK	Allen Leavitt, AP
LB	Ben Zambiasi, AP, UPI
DB	Bill Krug, AP, UPI
WR	Gene Washington, AP 2t
DE	Dicky Clark, UPI
	7
DT	Ronnie Swoopes, AP
LB	Ben Zambiasi, AP, UPI
OG	George Collins, AP 2t, UPI
DB	Bill Krug, AP 2t, UPI
	88
G	Mack Guest, AP
RB	Willie McClendon, AP, UPI
LB	Ricky McBride, AP
G	Matt Braswell, AP 2t, UPI
PK	Rex Robinson, AP 2t, UPI
	9
OG.	Matt Braswell, AP, UPI
C	Ray Donaldson, AP
PK	Rex Robinson, AP, UPI
	9
OT	Tim Morrison, AP, UPI
QB	Buck Belue, AP
RВ	
DB	Herschel Walker, AP, UPI
PК	Jeff Hipp, AP, UPI
DB	Rex Robinson, AP, UPI Scott Woerner, AP, UPI
DG	Eddie Weaver, AP
OG	Nat Hudson, AP 2t, UPI
DT	Jimmy Payne, UPI
	Jillilly Paylie, UP1 1
	Lindsay Scott, AP, UPI
WR QB	Buck Belue, AP, UPI
-	
RB	Herschel Walker, AP, UPI
DT OT	Jimmy Payne, AP
	Jimmy Harper, AP 2t
C	Joe Happe, AP 2t
RB	Ronnie Stewart, AP 2t
PK	Kevin Butler, AP 2t, UPI
DG	Eddie Weaver, AP 2t, UPI

LB Tommy Thurson, AP 2t

1982.....

Wayne Radloff, AP, UPI

G Т

Ε

T

В

Е T

G

G

Mike Wilson, AP 2t



ALL-CONFERENCE HONORS



RB	Herschel Walker, AP, U
DE	Freddie Gilbert, AP, UP
LB	Tommy Thurson, AP, UPI
DB	Terry Hoage, AP, UPI
DB	Jeff Sanchez, AP, UPI

OG Guy McIntyre, AP 2t

PΚ Kevin Butler, AP 2t Jimmy Harper, UPI Jimmy Payne, UPI

1983..... OG Guy McIntyre, AP, UPI

PK Kevin Butler, AP, UPI Freddie Gilbert, AP, UPI

DB Terry Hoage, AP, UPI TE Clarence Kay, AP 2t

OGWinfrod Hood, AP 2t LB

Knox Culpepper, AP 2t LB Tommy Thurson, AP 2t, UPI

1984..... PK Kevin Butler, AP, UPI, Coaches

Knox Culpepper, AP, LB UPI, Coaches Jeff Sanchez, AP, UPI,

Coaches Pete Anderson, AP

DT Kenny Sims, AP 2t

1985..... Peter Anderson, AP, Coaches Greg Waters, AP, Coaches

DB John Little, AP, UPI, Coaches DB Tony Flack, UPI

1986.....

OT Wilber Strozier, AP, UPI, Coaches

DB John Little, AP, UPI RB

Lars Tate, AP 2t, UPI Henry Harris, AP 2t, UPI

John Brantley, AP 2t LB

Cris Carpenter, AP 2t

1987..... OG Kim Stephens, AP, Coaches

John Brantley, AP

RB Lars Tate, AP 2t, UPI

1988..... Todd Wheeler, AP, UPI, Coaches

Tim Worley, AP, UPI, Coaches

Trov Sadowski, AP 2t TE

OT Scott Adams, AP 2t RR Rodney Hampton, AP 2t

Terrie Webster, AP 2t LB

OLB Richard Tardits, AP 2t, UPI

DB Ben Smith, AP 2t, Coaches

DT Bill Goldberg, UPI, Coaches

1989..... Bill Goldberg, AP DT

Ben Smith, AP, UPI, Coaches OT Curt Mull, AP 2t

Rodney Hampton, AP 2t, UPI RB

1990..... PK John Kasav, AP 2t

LB Morris Lewis, AP 2t 1991.....

LB Dwayne Simmons, AP, Coaches

Andre Hastings, AP 2t

RB Garrison Hearst, AP 2t DB Chuck Carswell, AP 2t

WR Andre Hastings, AP, Coaches

Alec Millen, AP, Coaches 2t RB Garrison Hearst, AP, Coaches

OLB Mitch Davis, AP, Coaches

DB Greg Tremble, AP

QB Eric Zeier, AP 2t, Coaches 2t Greg Jackson, Coaches 2t

1993.....

WR Brice Hunter, AP, Coaches 2t

Shannon Mitchell, AP,

Mitch Davis, AP, Coaches 2t

Bernard Williams, AP 2t. Coaches Eric Zeier, AP 2t,

Coaches 2t ILB Randall Godfrey, Coaches

1994..... WR Brice Hunter AP 2t

WR Hason Graham, AP 2t, Coaches 2t

OG Steve Roberts, AP 2t QB Eric Zeier, AP 2t,

Coaches 2t

LB Randall Godfrey, AP 2t 1995.....

Troy Stark, AP 2t, Coaches 2t OG Paul Taylor, AP 2t

LB Whit Marshall, AP 2t DB Corey Johnson, Coaches 2t

OLB Phillip Daniels, Coaches 2t 1996.....

OT Adam Meadows, AP, Coaches WR Hines Ward, AP 2t, Coaches 2t

Robert Edwards, AP 2t

Jason Ferguson, AP 2t LB Greg Bright, AP 2t, Coaches 2t DB Corey Johnson, AP 2t,

Coaches 2t OT Matt Stinchcomb, Coaches 2t OLB Brandon Tolbert, Coaches 2t

1997..... OT Matt Stinchcomb, AP, Coaches

WR Hines Ward, AP 2t, Coaches

TE Larry Brown, AP 2t Greg Bright, AP 2t, Coaches 2t

Champ Bailey, AP 2t, Coaches CB

SAF Kirby Smart, AP 2t.

Robert Edwards, Coaches 2t RB 1998.....

Matt Stinchcomb, AP, Coaches CBChamp Bailey, AP, Coaches

Larry Brown, AP 2t, Coaches 2t TE

FS Kirby Smart, AP, Coaches 2t DE Antonio Cochran, AP 2t

Chris Terry, Coaches LB Orantes Grant, Coaches 2t

OB Quincy Carter, Coaches 2t 1999.....

DT Richard Seymour, AP, Coaches 2t

Miles Luckie, AP, Coaches 2t OG Steve Herndon, AP LB Kendrell Bell, AP 2t, ...

Coaches 2t LB Orantes Grant, AP 2t, Coaches 2t

OB Quincy Carter, AP 2t 2000.....

MLB Kendrell Bell, Coaches 2t,

OG Kevin Breedlove, AP hm OT Jonas Jennings, Coaches, AP 2t

ΤE Randy McMichael, AP hm Richard Seymour, AP, Coaches

Jon Stinchcomb, Coaches 2t DT Marcus Stroud, AP 2t,

Coaches 2t CB Tim Wansley, Coaches, AP 2t 2001.....

TE Randy McMichael, AP, Coaches

OT Jon Stinchcomb, AP, CB Tim Wansley, AP, Coaches

OLB Boss Bailey, Coaches 2t DE Charles Grant, AP 2t,

Curt McGill, AP 2t, Coaches 2t 2002.....

QB David Greene, AP, Coaches

Jon Stinchcomb, AP, Coaches Terrence Edwards, AP. Coaches

DE David Pollack, AP, Coaches Boss Bailey, AP, Coaches

Billy Bennett, AP, Coaches Musa Smith AP Coaches 2t

DT Johnathan Sullivan, AP, Coaches 2t

LB Tony Gilbert, Coaches 2t Rov Kentrell Curry, Coaches 2t OG Kevin Breedlove, AP 2t, Coaches 2t

2003..... DE David Pollack, AP, Coaches Rov Sean Jones, AP, Coaches MLB Odell Thurman, AP, Coaches

Thomas Davis, AP, Coaches 2t David Greene, Coaches 2t

Billy Bennett, AP 2t, Coaches 2t Max Jean-Gilles, Coaches 2t Ben Watson, AP 2t

2004..... DE David Pollack, AP, Coaches Thomas Davis, AP, Coaches Odell Thurman, Coaches, ... LB

AP2t TE Leonard Pope, AP, Coaches WR Reggie Brown, AP, Coaches WR Fred Gibson, Coaches, AP2t

OG Max Jean-Gilles, Coaches, AP2t OB Davis Greene, Coaches 2t 2005.....

OG Max Jean-Gilles, AP, Coaches Greg Blue, AP, Coaches

Leonard Pope, AP, Coaches TE Brandon Coutu, AP, Coaches

Ouentin Moses, AP, Coaches OB D.J. Shockley, AP, Coaches 2t

DeMario Minter, AP, Coaches 2t Tim Jennings, AP

Daniel Inman, AP 2t, Coaches 2t Gordon Ely-Kelso, AP 2t, Coaches 2t

2006..... TE Martrez Milner, Coaches, AP 2t Rov Tra Battle, Coaches, AP 2t OT Daniel Inman, AP

Nick Jones, AP 2t, Coaches 2t Charles Johnson, AP 2t,

Coaches 2t Tony Taylor, AP 2t, Coaches 2t PR Mikey Henderson, Coaches 2007

DT Geno Atkins, AP MI.B Dannell Ellerbe, AP 2t, .. Coaches 2t

TB Knowshon Moreno, AP,

Fernando Velasco, AP 2t, Coaches 2t

2008 Knowshon Moreno, AP,

Rennie Curran, Coaches, AP 2t Clint Boling, AP

WR Mohamed Massaguoi, Coaches, AP 2t

A.J. Green, AP

Reshad Jones, AP 2t Brian Mimbs, AP 2t, Coaches 2t

QB Matthew Stafford, AP 2t, ... Coaches 2t

LB Rennie Curran, Coaches, AP WR A.J. Green, Coaches, AP

Drew Butler, Coaches, AP Clint Boling, AP 2t

Blair Walsh, Coaches 2t, AP 2t Justin Houston, Coaches 2t, AP 2t

Ben Jones, Coaches 2t DT Geno Atkins, Coaches 2t, AP 2t

OLB Justin Houston, Coaches, AP Blair Walsh, Coaches, AP 2t

2010

Clint Boling, Coaches, AP 2t A.J. Green, Coaches 2t, AP 2t

TE Orson Charles, Coaches 2t

Akeem Dent, AP 2t LB P Drew Butler, Coaches 2t

2011 TE Orson Charles, Coaches, AP OT Cordy Glenn, Coaches, AP OLB Jarvis Jones, Coaches, AP SAF Bacarri Rambo, Coaches, AP

Ben Jones, Coaches 2t, AP 2t QB Aaron Murray, Coaches 2t, AP 2t

CB Brandon Boykin, Coaches 2t 2012

OLB Jarvis Jones, Coaches, AP TB Todd Gurley, AP, Coaches 2t

FS Bacarri Rambo, Coaches 2t AP 2t

ILB Alec Ogletree, Coaches 2t, AP 2t

John Jenkins, Coaches 2t. AP 2t OG Chris Burnette, Coaches 2t

2013 PK Marshall Morgan, Coaches,

AP ILB Ramik Wilson, Coaches, AP

TE Arthur Lynch, Coaches, AP

QB Aaron Murray, AP 2t Todd Gurley, AP 2t

OLB Jordan Jenkins, Coaches 2t 2014

TB Nick Chubb, Coaches, AP LB Amarlo Herrera, AP, Coaches 2t

David Andrews, AP 2t OG Greg Pyke, AP 2t

CB Damian Swann, AP 2t, Coaches 2t ILB Ramik Wilson, AP 2t,

Coaches 2t

Georgia's All-SEC Freshman Team Selections

1986 Andy Dotson, DL
1987Rodney Hampton, RB
1988Arthur Marshall, WR
Chuck Carswell, DB
1989Jack Swan, OL
George Brown, DL
Mike Jones, DB
1990 Andre Hastings, WR
Shannon Mitchell, TE
Garrison Hearst, RB
(Offensive Freshman of the Year)
Willie Jennings, DL
Bernard Williams, DL
Ralph Thompson, DB
1991 Steve Roberts, OL
Eric Zeier, QB
(Offensive Freshman of the Year)
Damon Ward, LB
1992 Jeff Kaiser, DL
Randall Godfrey
(Defensive Freshman of the Year)
1993 Adam Meadows, OL
Walter Rouse, DL 1994Hines Ward, RB
Travis Stroud, DL
Greg Bright, LB
1995 Torin Kirtsey, RB

	Armin Love, Di
1996	Hap Hines, Pk
	Champ Bailey, DI
1997	Marcus Stroud, DI
1998	Quincy Carter, QI
	(Freshman of the Year)
1999	TE Kevin Breedlove, OI
	Terrance Edwards, WI
	Randy McMichael, TI
	Jon Stinchcomb, Ol
	Charles Grant, DI
	Billy Bennett, Pk
	Fred Gibson, WI
	David Greene, QI
	(Freshman of the Year)
	David Pollack, DI
2002	Darrius Swain, DI
	Tim Jennings, DI
	Daniel Inman, OI
	Michael Cooper, RI
	Ouentin Moses, DI
	Quentin Moses, DI
2004	Chester Adams, OI
2004	Chester Adams, OI Thomas Brown, RI
2004	Chester Adams, OI Thomas Brown, RE Danny Ware, RE
2004	Chester Adams, OIThomas Brown, RFDanny Ware, RFAndy Bailey, PF
2004	Chester Adams, OI Thomas Brown, RE Danny Ware, RE

Knowshon Moreno, RB (Freshman of the Year) 2008
(Freshman of the Year) 2008
2008
Ben Jones, C A J. Green, WR (Freshman of the Year) DeAngelo Tyson, DL Blair Walsh, PK 2009 Orson Charles, TE Montez Robinson, DL 2010 Aaron Murray, QB Kwame Geathers, DL Alec Ogletree, DB 2011 Malcolm Mitchell, WR Isaiah Crowell, RB 2012 John Theus, OT Todd Gurley, TB (Freshman of the Year) 2014 Nick Chubb, TB (Freshman of the Year)
(Freshman of the Year)
2009Orson Charles, TEMontez Robinson, DL 2010Aaron Murray, QBKwame Geathers, DLAlec Ogletree, DB 2011Malcolm Mitchell, WRIsaiah Crowell, RB 2012John Theus, OTTodd Gurley, TB (Freshman of the Year) 2013Leonard Floyd, OLB 2014Nick Chubb, TB (Freshman of the Year)
2010Aaron Murray, QB
2011 Malcolm Mitchell, WR Isaiah Crowell, RB 2012 John Theus, OT Todd Gurley, TB (Freshman of the Year) 2013 Leonard Floyd, OLB 2014 Nick Chubb, TB (Freshman of the Year)
2012John Theus, OTTodd Gurley, TB (Freshman of the Year) 2013Leonard Floyd, OLB 2014Nick Chubb, TB (Freshman of the Year
Todd Gurley, TB (Freshman of the Year) 2013Leonard Floyd, OLB 2014Nick Chubb, TB (Freshman of the Year
(Freshman of the Year) 2013 Leonard Floyd, OLB 2014 Nick Chubb, TB (Freshman of the Year
2013 Leonard Floyd, OLB 2014 Nick Chubb, TB (Freshman of the Year
2014 Nick Chubb, TB (Freshman of the Year
(Freshman of the Year
Jeb Blazevich, TE
Lorenzo Carter, OLB





ALL-AMERICA HONORS



#36 Bob McWhorter, HB Lexington, Ga. - 1913 (Parke Davis, NY Herald)

Georgia's first All-American, he was a four-time All-Southern halfback and the first person to captain both the football and base-

ball teams at UGA. McWhorter earned Phi Beta Kappa honors while attending the university. He declined pro baseball offers to study law at the University of Virginia. McWhorter was inducted into the College Football Hall of Fame in 1954, the State of Georgia Sports Hall of Fame in 1964, and the UGA Circle of Honor in 1996. Bob McWhorter, one of Georgia's most revered athletes, died June 29, 1960. UGA's McWhorter residence hall is named in his honor.



#18 David Paddock, QB Brooklyn, N.Y. - 1914 (Parke Davis, NY Herald)

The University of Georgia's second All-American, the New York native played quarterback and captained the 1914 UGA football

team. He played under Coach Alex Cunningham and was a teammate of Georgia's first All-American Bob McWhorter. Paddock, a member of the 1914 All-Southern team and the Georgia all-time team, is the only player in school history to have a petition circulated by the student body requesting that he play for the Bulldogs.



Joe Bennett, T Statesboro, Ga. 1922 (Walter Camp) 1923 (NEA, Billy Evans)

Joseph Bennett, Jr. made the first team as a freshman, was a four-year starter at tackle for

the Bulldogs and captain of the 1923 squad. Coach H. J. Stegeman's 1920-22 teams were outstanding and Joe Bennett's play was a major reason why. During his playing days Georgia compiled a record of 25-9-4 and Bennett was selected to the All-Southern first team in 1922 and 1923. He is also a member of Georgia's all-time team. Bennett also starred on the Georgia basketball team from 1922 to 1924. After leaving the university he became an executive with Coca Cola in Atlanta and Los Angeles. Joe Bennett was inducted into the State of Georgia Sports Hall of Fame in 1984.



I.M. (Chick) Shiver, E Sylvester, Ga. 1927 (AP)

Ivy M. Shiver captained both the football and baseball teams in 1927. Shiver was selected to the Associated Press All-America first team at end and was also an

exceptional punter. He served as ends coach at Georgia from 1928-1936 while pursuing a pro baseball career. After retiring from baseball Shiver enjoyed a successful career in coaching at the junior college and high school levels. He served as president of the Georgia Athletic Coaches Association and was voted an Honorary Life Member in the Georgia Athletic Coaches Association in recognition of his contributions to the Association and to the coaching profession. He was inducted into the State of Georgia Sports Hall of Fame in 1966.

#79 Tom A. Nash, E Washington, Ga.- 1927 (AAB, Rice, Walter Camp)

Tom Nash played on the 1927 "Dream and Wonder" team before playing five seasons in the NFL for the Green Bay Packers, winning championships in 1929, '30, and '31.



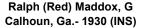
Nash returned to the university in 1943 as an assistant line coach. He later became the head coach at Washington High School and the principal of the elementary school. Nash also played Double A and Triple A baseball. Tom Nash, Sr. was inducted into the State of Georgia Sports Hall of Fame in 1972.



Herb Maffett, E Atlanta, Ga., 1930 (NY Sun)

Herbert Maffett was a four year starter at end for the Bulldogs from 1927 to 1931. He played both offense and defense. Legendary coach Wally Butts said that Maffett was one of the greatest ends he ever coached

at UGA. Maffett was voted captain of the 1930 football team after leading the Bulldogs to a 15-0 victory over Yale in the 1929 Sanford Stadium dedication game. He is a member of the Georgia Bulldog Hall of Heroes and the State of Georgia Sports Hall of Fame.



Ralph Maddox became recognized as the University of Georgia's eighteenth All-American 32 years after his playing days were over. Former Georgia publicist Dan Magill uncovered information that indicated that Maddox had made the



International News Service All-American team in 1930. However, this honor had never been recorded. Unfortunately, Maddox was not able to enjoy this recognition of his accomplishments. He was killed during the Normandy Invasion of World War II.

#13 Vernon "Catfish" Smith, E Macon, Ga. 1931 (AP, Rice, Collier)

Vernon Smith entered the University of Georgia in 1928 after a stellar career as a high school athlete. He was an All-Southern end from 1929-1931 and captained the 1932



Southern Conference Championship team. He also played basketball and baseball while attending UGA. Smith later coached ends and baseball for the University of Georgia, the University of South Carolina, and the University of Mississippi. In 1979, Smith, a member of the Georgia all-time team and State of Georgia Sports Hall of Fame, was inducted into the National College Football Hall of Fame.

#26 John Bond, HB Toccoa, Ga.- 1935 (All-American Board of FB)

While attending UGA, Bond participated in both football and track for the Bulldogs. Captain of the 1935 football team, Bond led a class that went 21-9 from 1933-1935.



He was also very involved with groups and organizations on campus. Bond served as president of the Campus Y.M.C.A., and the "G" Club, and held memberships in prestigious organizations like Sphinx, Gridiron, and Scabbard and Blade. In the 1935 Pandora, Bond was voted the most popular young man on campus. After graduation, he attended the State Medical College at Augusta and later served as surgeon in World War II. Bond was inducted in to the State of Georgia Sports Hall of Fame in 1992.

#25 Bill Hartman, FB Thomaston, Ga. 1937 (All-American Board of Football)

Inducted into the National College Football Hall of Fame in 1984, Hartman earned All-America honors at UGA in 1937 before playing



two seasons with the Washington Redskins. In 1938, while filling in for Redskins tailback Sammy Baugh, he completed 13 consecutive passes against Brooklyn. He returned to Georgia in 1939 under head coach Wally Butts as backfield coach and served in that capacity until 1956. Hartman also served as volunteer kicking coach for the Bulldogs from 1970 to 1994. He was inducted in to the State of Georgia Sports Hall of Fame in 1981 and the UGA Circle of Honor in 1999.



#21 Frank Sinkwich, HB McKees Rock, Pa./ Youngstown, Ohio 1941 (AP, CP, UP, AAB, Colliers, Look, Liberty, Esquire, Post, Time, Spt. News) 1942 (AP, UP, CP, INS, NEA, Colliers, Look, Liberty, Post, Time, Spt. News, Walter

Camp)

A unanimous All-American selection in 1942, Frank Sinkwich was the University of Georgia's first Heisman Trophy winner that same year. In his junior and senior seasons, Sinkwich captained the Bulldogs to bowl victories over Texas Christian (Orange Bowl) and UCLA (Rose Bowl). He also led Georgia's "Point-A-Minute" Freshman team to an undefeated season in 1939. Sinkwich was a first round selection in the NFL draft and enjoyed two All-Pro seasons with the Detroit Lions. He was inducted in to the National College Football Hall of Fame in 1954, the State of Georgia Sports Hall of Fame in 1964, and the UGA Circle of Honor in 1996.



#41 George Poschner, E Youngstown, Ohio 1942 (Look)

George Poschner was an All-SEC end for the University of Georgia from 1939 to 1942. However, his greatest distinction comes from

his service in the Army during World War II. Poschner received The Bronze Star, Purple Heart and the Distinguished Service Cross for extraordinary service to his country. George Poschner was inducted into the State of Georgia Sports Hall of Fame in 1982.

#39 Mike Castronis, T Jacksonville, Fla. 1945 (INS)

One of Georgia's most beloved players and coaches, Mike Castronis wore many hats during his care as a player, coach and administrator at the UGA. He was an All-SEC lineman from 1943-45 and stayed



on as a graduate assistant in 1946. After, a successful career as a high school coach, Castronis returned to the university in 1961 as head coach of the freshman team and coached the varsity offensive linemen from 1962-63. He later served as head freshman and JV coach under Vince Dooley.

BUL

#62 Charley Trippi, TB Pittston, Pa. 1946 (AP, UP, INS, NEA, Colliers, Life, Look, Post, Walter Camp)

Still regarded by many as the

greatest all-around athlete ever

to play at Georiga, he was named the game's outstanding player after rushing for 130 yards in the 1943 Rose Bowl victory over UCLA. After the war, he returned to college and in 1946 led the 'Dogs to an 11-0 record, SEC championship, and victory over North Carolina in the Sugar Bowl. As a senior he led the SEC in scoring with 84 points and finished with 1,366 yards total offense. He won the Maxwell Award as the country's most valuable player and was runnerup for the Heisman Trophy. Following his collegiate career, he led the NFL's Chicago Cardinals to the world championship as a rookie. He has been inducted into the College Football Hall of Fame, Pro Football Hall of Fame, Rose Bowl Hall of Fame, and State of Georgia Sports Hall of Fame. He is one of only four Georgia players to have his jersey retired.

#28 Herb St. John, G Jacksonville, Fla., 1946 (NCAA Guide)

Herb St. John was a four-time All-SEC selection for the Bulldogs from 1944 to 1947. After his senior season, St. John was named to play in the 1944 and



1946 Blue-Gray All-Star game. He went on to play two years of professional football. In 1948 he began his pro career with the Brooklyn Dodgers and played for the Chicago Hornets in 1949.



#55 Dan Edwards, E Gatesville, Texas 1947 (Coaches)

Dan Edwards was captain of the 1947 Gator Bowl team. During his years in Athens the Texas native's career was characterized by big plays. He is

remembered best for the 67-yard touchdown pass he caught from Charley Trippi in the 1947 Gator Bowl. Edwards went on to play nine seasons in the NFL and CFL. Upon retiring Dan Edwards returned home to Gatesville, Texas and started a successful oil company.



#18 John Rauch, QB Philadelphia, Pa. 1948 (Rice, AAB)

Johnny Rauch started 45 consecutive games at QB from 1945-48, including four straight bowl games. Rauch led Coach Wallace Butts' Bulldogs to a

36-8-1 record during that four year span. As a senior, he was selected as the SEC Player of the Year. After his playing career, Rauch embarked on an ultrasuccessful coaching career. He became head coach of the Oakland Raiders in 1966 and led the team to the Super Bowl in 1967. In three seasons under Rauch's leadership the Raiders posted a record of 33-8-1. He was inducted into the State of Georgia Sports Hall of Fame in 1979.



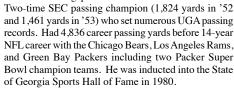
#56 Harry Babcock, E Ocala, Fla. 1952 (Post, Collier)

An All-America and All-SEC end for the Bulldogs, Harry Babcock led the conference in receptions in 1951. He had 80 career receptions at UGA between 1950-52

and finished his career with 1,199 receiving yards. He was the first player selected in the 1953 NFL draft (San Francisco 49ers) and was inducted into the Georgia Sports Hall of Fame in 1992. He passed away in 1996.

#12 Zeke Bratkowski, QB Danville, III. 1952 (Coaches); 1953 (Focus)

All-America QB in 1952 and '53, he was the nation's leading college passer in 1952 and the nation's leading punter in '53.





#50 Johnny Carson, E Atlanta, Ga., 1953 (FWAA, Paramount News)

Johnny Carson was a four-letter athlete at UGA lettering in football, golf, basketball and baseball. In 1953 Carson led the

nation in receiving with 46 receptions and was a first round selection in the 1954 NFL draft by the Washington Redskins where he played from 1954-59. Carson is a member the Georgia all-time team and was inducted into the State of Georgia Sports Hall of Fame in 1957.



#60 Pat Dve. G Blythe, Ga. 1959 (FWAA-Look) 1960 (FB News)

A two-time All-American, Pat Dye helped lead Georgia to the 1959 SEC championship and

1960 Orange Bowl victory over Missouri (14-0). He is a member of both the Georgia and Alabama Sports Halls of Fame. Dye played two seasons in the Canadian Football League before being hired as an assistant coach for the University of Alabama. Dye's greatest success came as head coach at Auburn from 1981-1992. During his tenure the Tigers won four Southeastern Conference titles.




#10 Fran Tarkenton, QB Athens, Ga., 1960 (AP)

Raised in Athens, Ga., Tarkenton led Georgia to the 1959 SEC championship and Orange Bowl victory over Missouri (14-0) as a junior. In his 1960 senior season, he led the SEC in total offense

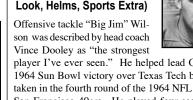
(1,274 yards) and in passing offense (1,189 yards). He was also named an Academic All-American. After graduation, Tarkenton played 18 seasons in the National Football League with the Minnesota Vikings and New York Giants and set numerous NFL passing records

during his career. He led the Vikings to the Super Bowl three times: 1973, 1974, and 1976. When he retired following the 1978 season at age 39, Tarkenton had gained 47,003 yards passing and threw 342 TD passes as a professional. He held NFL records with 3,686 completed passes and 6,467 attempted passes. He has been inducted into both the College and Pro Football Halls of Fame.

#79 Jim Wilson, T Pittsburgh, Pa. 1964 (AP, NEA, FWAA-Look, Helms, Sports Extra)




into the State of Georgia Sports Hall of Fame in 2001.





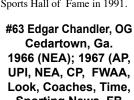
Winner of the 1964 Jenkins Award as Georgia's best lineman, Ray Rissmiller was an all-star tackle for the Bulldogs. He

helped lead Georgia to a 1964 Sun Bowl victory over Texas Tech before being taken in the second round of the 1965 NFL draft by the Philadelphia Eagles. He was an accomplished singer. Rissmiller released his first single "Big Ray" on GRC Records. Scott Rissmiller, Ray's son, also played tackle for Georgia from 1988-1992.



"General" George Patton was captain of the 1966 SEC Championship team. A three-time All-SEC selection, Patton won the Jenkins Award and the LB.

Whitworth Award as the Bulldogs' best lineman. He also played quarterback—a lifelong dream—in the 1966 Cotton Bowl victory over Southern Methodist. Patton played one season in the NFL with the Atlanta Falcons. He was inducted into the State of Georgia Sports Hall of Fame in 1991.



Sporting News, FB News, NY NEA, Playboy, Kodak, Walter Camp)

A two-time All-American, Chandler played a key role in Georgia's three-year record of 23-9-0 from 1965-67 including a 10-1 SEC and Cotton Bowl Championship season of '66. Chandler went on to an NFL career with the Buffalo Bills and was converted to linebacker to utilize his great speed. He was inducted into the State of Georgia Sports Hall of Fame in 1988. He died in 1992 after a long illness at the age of 46.









#16 Lynn Hughes, SAF Atlanta, Ga. 1966 (Playboy)

Also an Academic All-American, Hughes played quarterback at Georgia before being switched to safety in 1965. As a quarterback in 1964, he helped lead Georgia



to a 7-3-1 record, the school's first winning season since 1960. After being switched to safety, Hughes played a huge role in leading the Bulldogs to a 10-1 record in 1966, including an SEC championship and Cotton Bowl victory. Hughes went on to play in the NFL with the New York Giants as a safety and later took coaching positions at Georgia and Vanderbilt.



#77 Bill Stanfill, DT Cairo, Ga. 1968 (AP, UPI, CP, FW AA-Look. Coaches. Sporting News, FB News, NY News, Walter Camp, Playboy, Kodak)

From 1966-1968, Stanfill led the Bulldogs to a 25-6-2 record, two SEC championships in '66 and '68, and trips to the Cotton ('66), Liberty ('67), and Sugar ('68) Bowls. In 1968, he was a consensus All-American, Academic All-American, team captain, and recipient of the Outland Trophy, presented annually to the nation's most outstanding lineman. Stanfill went on to an All-Pro career in the NFL with the Miami Dolphins from 1969-1976. He was a starter on the Dolphins 1972 and 1973 Super Bowl championship teams and still holds the team record for career quarterback sacks (67.5). Stanfill was inducted into the National College Football Hall of Fame in 1998 and State of Georgia Sports Hall of Fame in 1984.



13 Jake Scott, SAF Arlington, Va. 1968 (AP, UPI, NEWS, FW AA-Look, Coaches, FB News, NY News, Walter Camp, Playboy, Kodak)

Scott was one of the leaders of the 1967 Liberty Bowl team and also

helped the Bulldogs to the 1968 SEC championship which included an 8-0-2 regular season and a trip to the Sugar Bowl. Scott led the SEC in interceptions in 1967 and '68, and also led the SEC in punt returns and punt return yardage in '68. He still holds the Georgia record for career interceptions and return yards with 16 for 315 yards. Scott went on to a brilliant professional career including five consecutive Pro Bowl appearances from 1971-75. During his six years with the Miami Dolphins, he played in three Super Bowls and was named Super Bowl VII MVP in 1972. Scott played his final three NFL seasons with the Washington Redskins and was inducted into the State of Georgia Sports Hall of Fame in 1986.



#60 Steve Greer, DG Greer, S.C., 1969 (FB News, Sports Extra)

Greer was a three-year standout defensive right guard from 1967-1969. He helped lead the Bulldogs to the 1968 SEC championship. Greer earned All-America honors

in 1969 and received the Atlanta Touchdown Club's Alexander Memorial trophy in 1970 which recognizes the outstanding lineman of the year in the South. After graduation, Greer played professional football in Canada for the Toronto Argonauts.

#50 Tommy Lyons, C Atlanta, Ga. 1969 (Sports Extra) 1970 (Sports Extra)

Lyons was a three-year starting center for the Bulldogs from 1968-1970. He helped Georgia to an 8-1-2 season and an SEC

championship in 1968, and was named team captain in 1970. He was twice named to the Academic All-SEC team and received NCAA and National Football Foundation post-graduate scholarships. In 1971, he became an NFL standout guard with the Denver Broncos and started 49 consecutive games before suffering a broken leg in 1975. While in the NFL, Lyons earned his medical degree from the Colorado Medical School. He was the winner of the 1996 NCAA Silver Anniversary Award, and in 1999, he was inducted as a member of the UGA's Circle of Honor which recognizes those studentathletes who have exhibited excellence in athletic performance and personal achievement. He was inducted into the State of Georgia Sports Hall of Fame in 1987.



#66 Royce Smith, OG Savannah, Ga. 1971 (AP, UPI, NEW, CP, FWAA, Coaches, Walter Camp), Spt. News, FB News, Time, Playboy, Kodak)

Smith was a three-year starter at offensive guard for the Bulldogs from 1969-1971. He earned All-SEC honors as a sophomore and junior before becoming an All-American his senior season. Smith was named team captain in 1971 and helped the Bulldogs to a 10-1-0 record that season and a trip to the Gator Bowl, where Georgia defeated the University of North Carolina. Smith received the Jacobs Blocking Trophy in 1971 as the best blocker in the SEC. Smith was drafted by the New Orleans Saints in the first round of the 1972 NFL draft and later joined the Atlanta Falcons where he played two seasons.



#74 Craig Hertwig, OT Macon, Ga.- 1974 (AP)

Hertwig, also nicknamed "Sky" by his fellow teammates for his 6-8 frame, surprisingly did not become a starter for Georgia until his junior year. But after moving to offense in 1972, he made an immediate impact. During Hertwig's tenure on the

Georgia line, the Bulldogs garnered a collective record of 20-14-1 with visits to the Peach ('73) and Tangerine (1974) Bowls. In 1974 Hertwig was honored with the William Jenkins Award that recognizes the team's most outstanding lineman and also the J.B Whitworth Award that goes to the lineman of the year. Hertwig was drafted in the third round by the NFL Detroit Lions in 1975.

#63 Randy Johnson, OG Rome, Ga. 1975 (AP, UPI, Coaches, Walter Camp, Family Weekly, Kodak)

A three-year letterman (1973-74-75), he was elected the team's offensive captain in 1975 after helping the Bulldogs to a 9-2 regular season record and berth in the Cotton Bowl. All-SEC first team in 1974 and '75. In 1976, he was drafted by the Seattle Seahawks where he played in '76 before go-

ing to the Tampa Bay Buccaneers in '77 and '78.



77 Mike "Moonpie" Wilson, OT Gainesville, Ga. 1976 (AP, NEA)

"Moonpie" was a three-year letterman (1974-75-76) who helped lead the 'Dogs to three consecutive bowl games (Tangerine, Cot-



ton, Sugar) and the 1976 SEC Championship. He was drafted by the Cincinnati Bengals in the fourth round of the '77 NFL draft. He played with the Bengals from 1979-85 which included the 1982 Super Bowl. He finished his career with the Seattle Seahawks in 1986-87. He was inducted into the State of Georgia Sports Hall of Fame in 2001.

#67 Joel Parrish, OG Douglas, Ga. 1976 (UPI, FWAA, Coaches, Walter Camp, FB News, Kodak, Playboy)



After being drafted to play professional baseball for the Los


Angeles Dodgers out of high school, Parrish decided to return to football to join the Bulldogs from 1973-1976. Known for his great speed at 232 pounds, Parrish was selected pre-season All-SEC as a senior and helped lead Georgia to an SEC championship and a berth to the Sugar Bowl. Parrish received the award for most outstanding lineman in the SEC by the Atlanta Touchdown Club in 1977. After graduation, Parrish played professionally for the Toronto Argonauts in Canada.



#44 Ben Zambiasi, LB Macon, Ga. 1976 (Family Weekly)

Zambiasi was a standout linebacker for the Bulldogs and led the team in total tackles for three straight years (1975-77). In those three years, Zambiasi recorded 465 tackles-

247 solo- and earned All-SEC honors his sophomore through senior seasons. He helped lead the Bulldogs to a 10-1 regular season mark and an SEC championship in 1976. Zambiasi was an Academic All-American in 1976 and received the 1977 William Jenkins Award as Georgia's top lineman. Also that year, Zambiasi was given the Wallace Butts Memorial Award and the Wallace Butts Family Scholarship given annually to the player who best combines athletic and academic skills. Zambiasi went on to play professionally for the Canadian Football League's Hamilton TigerCats from 1978-1991. In that time, he was named runner-up CFL Rookie of the Year ('78), CFL Defensive MVP ('79), and All-CFL for five straight seasons.



#9 Allan Leavitt, PK Brooksville, Fla. 1976 (FB Digest)

Leavitt, a place-kicker from 1973 to 1976, is most remembered for his kick against Georgia Tech in the final regular season game

of 1976. Tied 10-10 with 9 seconds remaining, and needing a win to remain in contention for the national championship, Leavitt hit a 33-yard field goal in drizzly, dreary weather to win the game. Leavitt is second in the UGA record book for most field goals over 50 yards in a career (6) and ranks first in Career PAT's with 125. After graduation, he went on to play in the NFL for three years with the Atlanta Falcons and the New York Giants.





#66 George Collins, OG Warner Robins, Ga. 1977 (Sporting News)

As an offensive guard for the Bulldogs, Collins was selected to theBirmingham News preseason All-SEC team in 1977 and as the best offensive lineman in

the SEC. Collins was a two-year starter and was part of Georgia's 1976 SEC championship team. Following his senior season, he was selected to play in the East-West Shrine Game in California and the Senior Bowl in Alabama. After graduation, Collins was drafted by the NFL St. Louis Cardinals, where he played for five seasons before moving to Jacksonville to play for the Bulls in the USFL.

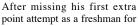
#42 Bill Krug, ROV Washington, D.C. 1977 (Playboy)

Krug, who played a position known as a"rover", lettered at Georgia from 1975-1977. He received All-SEC honors all three years and helped lead his



team to a 10-2 record in 1976 and a trip to the Sugar Bowl. During this season, he was named Defensive Player of the Week" by Sports Illustrated for his performance in Georgia's 21-0 victory over Alabama. In 1977, Krug was a pre-season All-American selection by Playboy and Southeastern Football magazine, and was named to the Atlanta Journal-Constitution "Deep South Best 11" list.

#5 Rex Robinson, PK Marietta, Ga. 1979 (Playboy, 1980 (UPI, FWAA, Playboy, FB News, NEA, Walter Camp)



the Bulldogs, Robinson went on to convert his next 101 consecutive PAT's the second best ever in NCAA history. Robinson lettered at Georgia from 1977-1980 and was a member of the 1980 National Championship team. His 101x102 Career PAT mark is best in school history and his 15x17 field goals in 1978 is second best in the UGA record book. Robinson was the leading scorer for the Bulldogs his sophomore and junior years and is most remembered for his last second field goal against Kentucky in 1978 to secure Georgia's 17-16 come from behind victory. Robinson was drafted to play in the NFL for the Cincinnati Bengals in 1981.



#19 Scott Woerner, CB Jonesboro, Ga. 1980 (UPI, Kodak, Walter Camp, FB News)

Lettering at Georgia from 1977-1980, Woerner set the school record for most punt return yards in a career, tied for second on all-time Georgia list for 13 career


interceptions, and led the nation in 1980 in punt return average. He was the only defensive player in the SEC to be listed in the top ten in All-Purpose Yardage in 1980, and was selected "Defensive Player of the Week" by Sports Illustrated for this performance against Clemson. Woerner went on to play for the Atlanta Falcons who drafted him in the third round of the 1981 NFL draft. He signed with the Philadelphia Stars (later the Baltimore Stars) of the USFL in 1982 where he became First Team All-USFL as a safety.



#34 Herschel Walker, TB Wrightsville, Ga. 1980 (AP, UPI, Kodak, FWAA, Walter Camp, FB News. Spt. News. NEA): 1981 (AP, UPI, Kodak, FWAA, Walter Camp, FB News, Sporting News, NEA,

Playboy); 1982 (AP, UPI, Kodak, FWAA, Walter Camp, FB News, Sporting News, , NEA, Playboy)

Perhaps the most decorated player in Bulldog history, Walker led Georgia to a three-year record of 33-3-1, a national championship in 1980, three SEC titles, and three consecutive Sugar Bowl appearances. He won the Heisman Trophy in 1982 after finishing second as a sophomore and third as a freshman. He set the NCAA freshman rushing record in 1980 with 1,616 yards. At the end of his college career, Walker held 10 NCAA rushing records, 15 SEC marks, and 30 Georgia records. After three seasons with the Bulldogs, Walker went on to a long and successful professional career. He played with the New Jersey Generals of the USFL before moving to the NFL to play with the Minnesota Vikings, Philadelphia Eagles, New York Giants, and the Dallas Cowboys. In 1999, Walker was named by CBS as the College Offensive Player of the Century and was named to the Walter Camp Football Foundation All-Century First Team. He was inducted into the National College Football Hall of Fame in 1999, and The State of Georgia Sports Hall of Fame in 2000.



#14 Terry Hoage, ROV **Huntsville, Texas** 1982 (AP, Kodak, Walter Camp. Sporting News. NEA, UPI); 1983 (NEA, UPI, Kodak, FWAA, Walter Camp, FB News, Sporting News, Playboy)

A two-time consensus All-American, Hoage played a key role in Georgia's four year record of 43-4-1 from 1980-83, including one national championship, three SEC championships, and four major bowl appearances. He finished fifth in the 1983 Heisman Trophy balloting- at that time the highest finish ever by a defensive back. In addition to being a two-time Academic All-American, Hoage was named a recipient of an NCAA and National Football Foundation Post Graduate Scholarship Awards. He went on to a 13-year career in the NFL highlighted by membership on the Washington Redskins Super Bowl Championship team in 1992. Hoage was inducted into the College Football Hall of Fame in Dec., 2000, and elected to the UGA Circle of

Honor in 2001.



#87 Jimmy Payne, DT Athens, Ga. 1982 (Playboy, Walter Camp)

A three-time All-SEC performer, Payne led Georgia in sacks three of his four years, including the 1980 National Championship season. He combined great size and speed that allowed him to contribute as a linebacker and as a defensive tackle. Payne's 28 career sacks and 12 single season sacks in 1981 still both rank second in the all-time Georgia record book. Payne went on to play several years for the Buffalo Bills of the National Football League. He died in 1998 after a long illness at the age of 38.



#90 Freddie Gilbert, DE Griffin, Ga. 1983 (UPI)

A two-time All-SEC performer and four-year starter, Gilbert was part of Georgia's greatest four-year period in school history posting an overall record of 43-4-1 from 1980-83). He

helped lead the 'Dogs to the 1980 national championship, three SEC championship, and four major bowl games. Gilbert helped solidify Georgia's defensive line with the uncanny ability to put pressure on opposing quarterbacks. His 26 career sacks still rank fourth in Georgia's all-time record book. He went on to play with Herschel Walker in the U.S.F.L. in 1983 before returning to the NFL's Denver Broncos.



#5 Kevin Butler. PK Stone Mountain, Ga. 1983 (FB News) 1984 (Kodak, UPI, FWAA, Walter Camp, FB News, Sporting News, NEA)

A two-time All-American, and four time All-SEC member, Butler is Georgia's all-time leading scorer with 353 points (122 PAT's, 77 field goals). During Butler's tenure at Georgia, he helped lead the 'Dogs to a 38-8-2 record, two SEC titles, and berths in two Sugar Bowls, one Cotton Bowl, and one Citrus Bowl. Butler also holds the school record for most field goals in a career and longest field goal (60 yards). He set the NCAA record with 27 multiple field-goal games. Butler went on to a stellar NFL career with Chicago Bears (1985-1995) and the Arizona Cardinals (1996- 1997) of the NFL including the 1985 Super Bowl championship Bears team. He ended his professional career with 1,208 points, sixth-most in the NFL history among kickers. Butler was recently named to the Consensus College Football Team of the Century and was elected to the College Football Hall of Fame in 2001.

#31 Jeff Sanchez, SAF Yorba Linda, Calif. 1984 (Kodak, UPI, FWAA, Walter Camp)

A two-time All-SEC member, Sanchez helped solidify Georgia's secondary from 1982-1984. Sanchez came to Georgia by way



of Fullerton Junior College, where he was a two-time Junior College All-American. He finished second in the nation in interceptions in 1982 with nine (behind teammate Terry Hoage). Sanchez also had two interceptions against three different opponents his junior season. He missed 1983 with an injury but came back strong his senior year and led team in interceptions and was third in tackles.



#64 Peter Anderson, C Vineland, N.J. 1985 (AP, UPI, Kodak Sporting News)

A two-year starter, Anderson provided a lot of versatility to Georgia by playing every position on the offensive line. Playing against Clemson his senior

year, Anderson recovered a fumble in the end zone for a touchdown, a rarity for an offensive lineman. He made Georgia history when he became the first Vince Dooley-coached player to be named a permanent captain at mid-season (a tradition that was usually reserved for after the season).









#19 John Little, SAF Lynn Haven, Fla. 1985 (Football News); 1986 (Walter Camp, FB News)

A two-time All-American, Little replaced Georgia legend Terry Hoage at roverback. One of his most outstanding per-

formances came against Clemson in 1985 on national television as he intercepted two passes in the fourth quarter to preserve a Bulldog victory. Besides being a two-time Academic All-SEC selection, Little was one of a few players selected by the College Football Association to record a television spot that centered around the importance of obtaining an education.



#79 Wilbur Strozier, OT LaGrange, Ga. 1986 (Football News)

One of Georgia's most versatile players in history, he was a standout at defensive tackle, tight end, and finally, as an offensive tackle. After moving to offensive tackle,

Strozier developed into one of the Bulldogs' most consistent offensive lineman, starting all but one game his junior and senior seasons. Following his college career, Strozier played with the Denver Broncos and Seattle Seahawks of the NFL.



38 Tim Worley, TB Lumberton, N.C. 1988 (Kodak, Walter Camp, FWAA)

A consensus All-American his junior year, Worley completed his three year career with 2,038 rushing yards on 353 attempts

(5.8 avg.) and 27 touchdowns, and 22 receptions for 221 yards and two touchdowns. He led the SEC in rushing in 1988, accumulating a career-high 1,216 yards on the ground. He was selected in the first round of the 1989 NFL draft by the Pittsburgh Steelers.



#98 Troy Sadowski, TE Chamblee, Ga. 1988 (Walter Camp)

A four-year starter, Sadowski played an instrumental role in helping Georgia to a 33-13-2 record from 1985-88 with appearances in the Sun, Hall of Fame, Liberty, and

Gator Bowls. Sadowski primarily cleared running holes for many of Georgia's great backs. When called on to catch the ball, Sadowski responded with 42 career receptions for 493 yards, 11.7 average with four touchdowns. Sadowski was drafted by the Atlanta Falcons and went on to a lengthy NFL career with several teams

#5 Garrison Hearst, TB Lincolnton, Ga. 1992 (Kodak, AP, Walter Camp, FWAA, Football News, Sporting News, UPI)

A consensus All-American, Hearst led the Bulldogs in rushing

each of his three seasons. As a junior in 1992, he carried 228 times for 1,547 yards and 19 TD's and caught 22 passes for 324 yards and two TD's. His 1,910 allpurpose yards in '92 was second best in SEC and school history. He finished third in the 1992 Heisman Trophy balloting and won the Doak Walker award which goes annually to the country's outstanding junior or senior RB. Hearst stands second on Georgia's career rushing list with 3,232 total yards. He was the first round draft choice of the Arizona Cardinals in 1993.



#73 Bernard Williams, OT Memphis, Tenn. 1993 (Playboy, FB News)

A dominating offensive lineman who anchored Georgia's line from 1991-1993. Williams started at left tackle for the Bulldogs in all

but two games in his last three seasons after switching from defense following his freshman year. He paved the way for Georgia record-setting tailback Garrison Hearst and quarterback Eric Zeier. He was the first round draft choice of the Philadelphia Eagles in 1994.



#10 Eric Zeier, QB Marietta, Ga. 1994 (AFCA Coaches, Playboy)

The most prolific QB to ever play at Georgia, Zeier finished his career with 67 school records and 18 SEC marks. In four years, he

set the all-time SEC career passing record with 11,153 yards, which was later broken only by Peyton Manning. Zeier's best game came against Southern Miss his junior season, where he threw for 544 yards on 47 attempts, completing 30 passes and accounting for four touchdowns. Zeier became Georgia's first quarterback in 34 years to be named to the American Football Coaches Association Coaches All-American first team. He was selected by the Cleveland Browns in the 1995 NFL draft and later played for the Baltimore Ravens, Tampa Bay Bucs, and Atlanta Falcons.



#79 Matt Stinchcomb, OT Lilburn, Ga. 1997 (AFCA Coaches) 1998 (AFCA Coaches, Playboy, AP, Walter Camp, FB News, Sporting News)

A two-time All-American, Stinchcomb was a three-year starter for the Bulldogs who started 32 consecutive games and was a finalist for the Rotary Lombardi Award in 1998 which goes to the nation's top lineman. He finished his academic career with a 3.96 grade point average majoring in business. Besides being a two-time Academic All-American, Stinchcomb received several academic and community service awards including the 1998 NCAA Top Eight Award, 1999 GTE Football Academic All-American of the Year; 1998 AFCA National Good Works Team (one of 11 players nationally); NCAA Post-Graduate Scholarship; National Football Foundation Post-Graduate Scholarship; and the Woody Hayes National Scholar-Athlete Award. Stinchcomb was the first round draft choice of the Oakland Raiders in 1999.

#4 Champ Bailey, CB/WR Folkston, Ga. 1998 (AFCA Coaches AP, Walter Camp, FWAA, FB News, Sporting News)

Considered the most versatile player at Georgia since the inception of two-platoon football, the consensus All-



American performed on offense (wide receiver), defense (cornerback), and special teams (kickoff and returns). Bailey played more than 1,000 plays during the 1998 season including more than 100 in seven different games. On the season, he recorded 52 tackles, three interceptions, 744 receiving yards, five TD's, 261 kickoff return yards, and 49 punt return yards. In addition, Bailey won the 1998 Bronko Nagurski Award presented annually by the Football Writers Association of America to the nation's best defensive player He was a first round draft choice of the Washington Redskins in 1999.



#93 Richard Seymour, DT Gadsden, S.C. 2000 (Playboy, Walter Camp, AFCA)

One of the most dominating defensive players ever at Georgia, he filled the middle of the

defensive front for four years and 25 starts. In 1999, he was one of the few defensive linemen in college football that led his team in tackles (74). In his career he recorded 223 tackles, 10 sacks, and 26 tackles-for-loss. He was a semi-finalist for national defensive player of the year by Football News.



#45 Boss Bailey, OLB Folkston, Ga. 2002 (AFCA, Walter Camp)

Brother of former UGA players Ronald and Champ, he led the team in tackles in 2002 with 114 while also recording six QB sacks

and 9.5 tackles-for-loss. Voted the team's overall team captain, he was selected as a semi-finalist for both the Butkus Award (nation's outstanding LB) and the Lombardi Award (nation's outstanding lineman). Boss was a major part of the 2002 defense that finished first in the SEC and fourth nationally in scoring defense (15.4 ppg) and led 'Dogs to a 13-1 record, SEC and Nokia Sugar Bowl Championships, and final national ranking of No. 3.



#47 David Pollack, DE Snellville, Ga. 2002 (AP, FWAA, The Sporting News); 2003 (AFCA); 2004 (AP, FWAA, AFCA, Walter Camp)

David Pollack in 2004 joined

Herschel Walker as Georgia's only three-time All-America first-team selections. After winning the Ted Hendricks Award as the nation's top defensive end in 2003, he became Georgia's most decorated defensive player in history in 2004 winning the Rotary Lombardi Award (nation's top lineman), Chuck Bednarik Award (nation's top defensive player), and the Lott Trophy (nation's top impact defensive player), in addition to the Hendricks Award for the second time. After setting the Georgia record for career QB sacks in 2004 with 36, he was named the SEC Player of the Year by the league coaches and the Associated Press SEC Defensive Player of the Year for the second time.





#78 Jon Stinchcomb, OT Lilburn, Ga. 2002 (Playboy, Walter Camp)

In the footsteps of his older brother, Matt, Jon was also one of

Georgia's most decorated players. In addition to All-America honors, he was a two-time first team Verizon/ CoSIDA Academic All-American, AFCA National Good Works Team member, semi-finalist for the Rotary Lombardi Award, and graduated with a 3.75 GPA in Microbiology. He also received an \$18,000 National Football Foundation Post-Graduate Scholarship. He helped pave the way for a 2002 offense that led the SEC in scoring (32.6 ppg) and was voted the offensive captain of a team that led the 'Dogs to a 13-1 record, SEC and Nokia Sugar Bowl Championships, and final national ranking of No. 3.



#6 Sean Jones, ROV Atlanta, Ga. 2003 (AFCA)

Sean Jones was a consensus All-SEC selection in 2003 in addition to being named first team All-America by the AFCA. The team's second leading tackler

with 111 stops, he was a big play maker who blocked three kicks, intercepted five passes, recorded five tackles-for-loss, and recovered two fumbles including one for a 92-yard TD return vs. Tennessee. Part of Georgia defense that ranked second nationally in scoring defense (14.5 ppg), fourth in total defense (276.86 ypg), and fourth in scoreless quarters (25) among the AP's top ten teams.



#10 Thomas Davis, FS Shellman, Ga. 2004 (AFCA, Walter Camp, The Sporting News)

One of Georgia's most active defensive players in history, Davis led the team in tackles in 2003

(130) and in 2004 (81). In addition to first team All-America honors, he was a consensus All-SEC first team selection in 2003 and '04 and had 29 career starts. In addition to his 272 career tackles, he also recorded 10.5 sacks, 17 tackles-for-loss, and 27 QB pressures. Part of team that posted 42-10 record from 2001-04), three straight seasons of 10 or more wins, three straight bowl victories, and three consecutive national top six finishes.



Greg Blue, FS College Park, Ga. 2005 (AP, AFCA, Walter Camp, The Sporting News)

Greg Blue of Banneker High School in College Park became Georgia's third consecutive All-

America FS after leading the team in tackles with 96 and being named consensus All-America and All-SEC first team. A semi-finalist for the Jim Thorpe Award, he was elected a permanent co-captain of the Georgia defense after recording 260 career tackles. Played in the 2006 Senior Bowl game.



Max Jean-Gilles. OG Miami, Fla. 2005 (AP. AFCA, Walter Camp, The Sporting News)

A graduate of North Miami Beach H.S., Miami, Fla., Jean-Gilles was a consensus All-America and All-

SEC first team selection in 2005 and started 40 career games for the Bulldogs. He was elected the team's permanent offensive captain at the conclusion of the 2005 season. He was also first team All-SEC in 2004 and played in the 2006 Senior Bowl game.



#24 Knowshon Moreno, TB Belford, N.J. 2008 (AFCA Coaches)

A graduate of Middletown South High in Belford, N.J., Moreno was one of three finalists for the 2008 Doak Walker Award

and was a unanimous All-SEC first team selection. Moreno played in 26 career games including 19 starts and rushed for 2,734 yards on 498 career carries. He scored 30 touchdowns rushing and two more receiving. In 2008, he carried 250 times for 1,400 yards and 16 TD1s and was drafted by the Denver Broncos with the 12th pick of the first round in the 2009 NFL draft.



#13 Drew Butler, P Duluth, Ga. 2009 (AFCA Coaches, AP, Walter Camp, FWAA, **Sporting News)**

Son of Georgia All-America placekicker Kevin Butler (1984), sophomore Drew Butler of Du-

luth became Georgia's first true punter to be named first team All-America. A graduate of Peachtree Ridge High School, he was named winner of the Ray Guy Award as the nation's most outstanding punter after averaging 48.1 yards per kick-more than two yards per punt better than any other kicker in the country.



#18 Bacarri Rambo, FS Donalsonville, Ga. 2011 (AP, Rivals)

A graduate of Seminole County High School, Rambo's eight interceptions led the SEC and ranked second nationally. A consensus All-SEC first team

selection, he was fifth on the team in tackles with 55.



#42 Justin Houston, **OLB** Statesboro, Ga. 2010 (FWAA)

A Butkus and Nagurski Award finalist, he was a consensus All-SEC first team selection and the team's third leading tackler

in 2010 with 67 tackles. He also was second in the SEC in sacks with 10 (average .77 per game). For

his career, he recorded 125 total tackles, 20 sacks and 38 tackles for loss.



#7 Orson Charles, TE Tampa, Fla. 2011 (AFCA)

A consensus All-SEC first team selection, he started all 14 games for the Bulldogs in 2011. He was a finalist for the Mackey Award as the nation's top TE.

Finished first among all Georgia TE's in receiving yards with 1,370 and TD's with 10.



#60 Ben Jones, C Centreville, Ala. 2011 (Sporting News, ESPN.com, Rivals)

A four-year starter who posted 49 career starts at center. A graduate of Bibb County High School, he was named SEC Offensive

Lineman of the Week two consecutive weeks during the 2011 season including the 'Dogs' 45-7 win over Auburn.



#29 Jarvis Jones, OLB Columbus, Ga. 2011 (AP, Walter Camp, AFCA, FWAA, Sporting News, ESPN.com, si.com) 2012 (AP, Walter Camp,

OR

A

AFCA, FWAA, Sporting News, ESPN.com, si.com)

After transferring from Southern Cal, led the SEC in sacks with 13.5 and in tackles-for-loss with 19.5 in '11. A graduate of Carver High School, was a finalist for the Lombardi, Nagurski, Bednarik, Butkus and Lott in 2012. Set school record for sacks in a season with 14.5 in 2012.

Freshman All-Americans

	riesiillali A	II-AIIIEI ICAIIS
Year	Player	Team(s)
2003	Daniel Inman	Sporting News
	Kedric Golston	Sporting News
	Darrius Swain	Sporting News
	Tim Jennings	Sporting News
2005	Jeff Owens	Sporting News
2007	Knowshon Moreno	FWAA, Sporting
		News, Rivals/Yahoo
	Trenton Sturdivant	Sporting News,
		Rivals/Yahoo
	Rennie Curran	Rivals/Yahoo
2008	A.J. Green	FWAA, Sporting
		News, Rivals/Yahoo
2009	Orson Charles	FWAA, Sporting News
2010	Aaron Murray	Sporting News, Phil Steel
2011	Isaiah Crowell	CBS
2012	Todd Gurley	FWAA, Sporting News,
		Fox, CBS, Phil Steele
2013	Leonard Floyd	Phil Steele
2014	Nick Chubb	FWAA, Phil Steele
	Lorenzo Carter	Sporting News





) HERSCH





#34 1982 Heisman Trophy Winner

Jersey Retired in 1985

GEORGIA RECORDS SET (41)

GEORGIA RECORDS SET (41)
Most Yards Rushing in One Game:
Most Yards Rushing in One Season: 1,891 in 1981
Most Yards Rushing in a Career:
Most Touchdowns Rushing in One Season:
Most Touchdowns Rushing in a Career:
Most Yards Rushing in Three Seasons:
Most Carries in a Game: 47 vs. Florida in 1981
Most Carries in a Season: 385 in 1981
Most Carries in a Career:
Most Carries per Game in a Season:
Most Carries per Game in a Career:
Average Yards per Game Rushing in a Season:
Average Yards per Game Rushing in a Career:
Average Gain per Rush in a Game (Min. 40 Rushes): 6.5 Ole Miss 1981 (41x265)
Average Gain per Rush in a Season (Min. 250 Rushes):5.9 in 1980 (274x1,616)
Average Gain per Rush in a Career (Min. 800 Rushes):5.3 (1980-82)
Most Yards Rushing by a Freshman: 1,616 in 1980
Most Yards Rushing by a Sophomore:
Most Yards Rushing by a Junior:
Most Points Scored in a Game:24 vs. Fla., Temple, Ga. Tech 1981
Most Points Scored in a Season:
Most Points Scored in a Career:
Most Touchdowns Scored in a Game:4 vs. Fla., Temple, Ga. Tech. 1981
Most Touchdowns Scored in a Season:
Most Touchdowns Scored in a Career:
Average Gain per Play in a Game:12.3 yards vs. Vanderbilt, 1980 (23x83)
Most Offensive Plays in a Season:
Most Offensive Plays in a Career:968 in 1980-82 (967 rush, 1 pass)
Most All-Purpose Yards in a Game:283 vs. Vanderbilt, 1980 (283 rush, 0 rec., 0 ret.)
Most All-Purpose Yards in a Season: 2,067 in 1981 (1,891 rush, 84 rec., 92 KO ret.)
Most All-Purpose Yards in a Career: 5,749 (1980-82) (5,259 rush, 243 rec., 247 KO ret.)
Most All-Purpose Plays in a Game: 53 vs. Fla., 1981 (47 rush, 4 rec., 2 ret.)
Most All-Purpose Plays in a Season:405 in 1981 (385 rush, 14 rec., 6 KO ret.)
Most All-Purpose Plays in a Career: 1,034 (1980-82) 994 rush, 26 rec., 14 KO ret.)
Most Total Off. Yards in a Career:
Most Games Gaining 200 Yards or More by a Freshman:
Most Games Gaining 100 Yards or More in one Season:
Games Gaining 200 Yards or More:
Games Gaining 100 Yards or More:
Seasons Gaining 1,500 Yards or More:
Seasons Gaining 1,000 Yards or More:

SEC RECORDS SET (16)

W W I D II I O G	1.001: 1001
Most Yards Rushing in One Season:	1,891 in 1981
Most Yards Rushing in a Career:	5,259 (1980-82)
Most Carries in a Game:	.47 vs. Florida in 1981
Most Carries in a Season:	385 in 1981
Most Carries in a Career:	994 (1980-82)
Most Carries per Game in a Season:	35.0 in 1981
Most Carries per Game in a Career:	30.1 (1980-81)
Average Yards per Game Rushing in a Season:	
Average Yards per Game Rushing in a Career:	159.4 (1980-82)
Average Gain per Rush in a Game (Min. 40 rushes):6.5 vs. Ole	
Average Gain per Rush in a Career (Min. 800 rushes):	5.3 (994x5,259)
Most Points Scored in One Season:	120 in 1981
Most Points Scored in a Career:	314 (1980-82)
Most Touchdowns Scored in One Season:	20 (1981)
Most Touchdowns Scored in a Career:	52 (1980-82)
Most All-Purpose Yards in a Career: 5,749 in 1980-82 (5,259 rush	, 243 rec., 247 KO ret.)

GAME-BY-GAME STATISTICS

1980						1st Down	Runs Over
Opponent	Att.	Yds.	Avg.	TD	LG	Runs	10 Yds
at Tennessee	24	84	3.5	2	16	3	1
TEXAS A&M	21	145	6.9	3	76	4	3
CLEMSON	23	121	5.3	0	20	5	4
T.C.U.	9	69	7.7	0	41	2	1
OLE MISS	11	44	4.0	0	25	1	1
VANDERBILT	23	283	12.3	3	60	10	7
at Kentucky	31	131	4.2	1	18	5	1
SOUTH CAROLINA	43	219	5.1	1	76	7	3
Florida (Jax.)	37	238	6.4	1	72	11	6
at Auburn	27	77	2.9	1	18	3	2
GEORGIA TECH	25	205	8.2	3	65	7	6
TOTALS	274 Avg.	1,616 Yds. Pe	5.9 r Game	15 : 146.9	76)	58	35
1981		Vds.		 TD	_	1st Down	Runs Over

Opponent	Att.	Yds.	Avg.	TD	LG	Down Runs	Over 10 Yds	
TENNESSEE	30	161	5.4	1	22	8	8	
CALIFORNIA	35	167	4.8	0	21	7	5	
at Clemson	28	111	4.0	0	21	5	4	
SOUTH CAROLINA	36	176	4.9	2	16	9	5	
at Ole Miss	41	265	6.5	1	32	12	9	
at Vanderbilt	39	188	4.8	2	17	16	9	
KENTUCKY	33	129	4.0	1	15	5	5	
TEMPLE	23	112	4.9	4	14	7	4	
Florida (Jax.)	47	192	4.1	4	18	12	6	
AUBURN	37	165	4.5	1	19	12	5	
at Georgia Tech	36	225	6.3	4	20	15	12	
TOTALS 385 1,891 4.9 20 32 108 72 Avg. Yds. Per Game: 171:9								

1902						1st Down	Over
Opponent	Att.	Yds.	Avg.	TD	LG	Runs	10 Yds
*CLEMSON	11	20	1.82	0	10	1	1
*BRIGHAM YOUNG	31	124	4.0	1	23	7	3
*at S. Carolina	32	143	4.5	1	14	9	7
at Miss. State	39	215	5.5	1	21	14	6
OLE MISS	24	149	6.2	3	19	7	6
VANDERBILT	38	172	4.5	1	26	8	4
at Kentucky	34	152	4.5	#1	21	10	6
MEMPHIS STATE	33	219	6.6	2	21	13	8
Florida (Jax.)	35	219	6.3	3	30	13	5
at Auburn	31	177	5.7	2	47	10	5
GEORGIA TECH	27	162	6.0	2	59	8	4
TOTALS	335	1,752	5.2	17	59	100	55
	Avs	y. Yds. Per	r Game: :	159.3			

*Broken Thumb, immobilized in playing cast #reception (64-yd. TD)

CAF	REE	R		A /	A			1st	Runs
Year	G	Att.	Yards	Avg/ Att.	Avg/ Gm	TD	LG	Down Runs	Over 10 Yds
1980	11	274	1,616	5.9	146.9	15	76	58	35
1981	11	385	1,891	4.9	172.0	20	32	108	72
1982	11	335	1,752	5.2	159.3	17	59	100	55
Total	33	994	5,259	5.3	159.4	52	76	266	162

NCAA RECORDS SET (11)

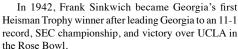
` '	
Most Yards Rushing by a Freshman in One Season	
Most Yards Rushing by a Sophomore in One Season	
Most Yards Rushing in Three Seasons	
Most Games Gaining 100 Yards or More in One Season11 in 1981 (tied with 5)	
Most Games Gaining 200 Yards or More by a Freshman	
Average Yards per Game by a Freshman146.9 in 1980	
Most Carries in Three Seasons	
Most All-Purpose Yards Gained as a Freshman	
Most Seasons Gaining 1,500 Yards or More 3 in 1980, 1981, 1982	
Most All-Purpose Yards in 3 Seasons 5,749 in 1980-82 (5,259, 243 rec., 247 KO ret.)	
Most Touchdowns scored Rushing by a Freshman	

2015 GEORGIA BULLDOGS



#21 FRANK SINKWICH

1942 Heisman Trophy Winner Jersey Retired in 1943 1940, '41, '42 (Capt.)



It was the culmination of a great college career highlighted by the Heisman Trophy and All-America selection two consecutive years. In his three-year career (1940-42), Sinkwich rushed for 2,271 yards, passed for 2,331, and accounted for 60 touchdowns - 30 rushing and 30 passing.

Born in McKees Rock, Pa., Sinkwich was an outstanding high school star at Cheney High School in Youngstown, Ohio. In his record setting senior season with the Bulldogs, Sinkwich gained 795 yards rushing and set the SEC passing record with 1,392 yards, a mark that stood for eight years. He set the SEC total offense record of 2,187 yards that same season. Sinkwich led Georgia to another SEC record — 4,725 yards of team total offense. Although playing with two sprained ankles, he scored Georgia's only TD in 9-0 victory over UCLA in the Rose Bowl.

In 1941, Sinkwich set an SEC rushing record with 1,103 yards which stood for eight years, and gained 713 yards passing for a new SEC total offense record of 1,816 yards. He led Georgia to a 40-26 victory over TCU in the Orange Bowl New Year's Day in 1942 with a performance still considered by many as the best in all bowl history. Sinkwich gained 139 yards, completed 9 of 13 passes for 243 yards and three touchdowns — a total offensive effort of 382 yards. That season, Sinkwich played from the third game on with a broken jaw in a protective mask.

Sinkwich was All-Pro with Detroit in 1943-44, but a knee injury received in the Air Force game in 1945 ended his playing career. He was inducted into the National Football Hall of Fame in 1954.

			RUSHI	NG		
Year	A	tt.	Yards	Avg	ζ.	TD
1940		63	373	5		5
1941	2	09	1103	5	.28	8
1942	1	75	795	4	.54	17
Totals	4	47	2271	5	.08	30
			PASSII	NG		
Year	Att.	Comp.	Pct.	Yds.	TD	Int.
1940	44	21	.477	226	6	2
1941	115	52	.452	713	14	7
1942	166	84	.506	1392	10	7
Totals	325	157	.483	2331	30	16

RETIRED JERSEYS



On Sept. 2, 1985, the jersey (#34) of 1982 Heisman Trophy winner Herschel Walker (L) was retired during halftime ceremonies of the season-opening Georgia-Alabama game. In a rare gathering of former UGA superstars, Walker was joined by the other three former Bulldogs who have retired jerseys: #40 Theron Sapp, #62 Charley Trippi, and #21 Frank Sinkwich.

#62 CHARLEY TRIPPI

1946 Maxwell Award Winner Jersey Retired in 1947 1942, '45, '46



Charley Trippi is still regarded by many as the greatest all-around athlete ever to play for the University of Georgia.

Trippi began earning Hall of Fame distinction as a sophomore by leading the Bulldogs to a 9-0 victory over U.C.L.A. in the 1943 Rose Bowl game in which he was named the game's outstanding player after rushing for 130 yards.

Born Dec. 14, 1922, in Pittston, Pa., Trippi was a unanimous All-America selection in 1946 after leading Georgia to a perfect 11-0 record, SEC championship, and victory over North Carolina in the Sugar Bowl game. His senior season, he led the SEC in scoring with 84 points and finished the year with 1,366 yards total offense (744 rushing and 622 passing). He was runnerup for the Heisman Trophy in '46 and won the Maxwell Award, given annually to the most valuable player in the country.

He signed with the Chicago Cardinals following his collegiate career and in his rookie season, led them to the world championship. In the championship game, he scored twice on a 44-yard rush and 75-yard punt return. He played with the Cardinals for nine seasons.

Following his playing career, Trippi was selected to the National College Football Hall of Fame, National Pro Football Hall of Fame, Rose Bowl Hall of Fame, and State of Georgia Sports Hall of Fame. He is one of only four Georgia players to have his jersey retired.

Trippi became a regular halfback on the 1942 SEC championship team that finished 11-1 and earned the Rose Bowl invitation. He gained 1,239 total yards (672 rushing on 98 carries and another 567 passing completing 30 of 58).

He spent 1943-45 serving in the Air Force, but following his discharge, he returned to Georgia to play the final six games of the 1945 season. One of his most memorable performances was leading the 'Dogs to a 33-0 victory over Georgia Tech—a game in which he set the SEC record for yards gained passing (323) and also total offense (384 yards on 323 passing and 61 rushing). Against Florida that same year, he set the SEC record for rushing in a single game with 239 yards. In his junior season, he led Georgia to a 20-6 victory over Tulsa in the Oil Bowl at Houston, Jan. 1, 1946.

Trippi was also an All-America baseball player in 1946 and played with the Atlanta Crackers in 1947. He later served as an assistant coach at Georgia (1958-62) and with the St. Louis Cardinals.

RUSHING

Year	Att.	Yds	. A	lvg.	TD	LG
1942	98	672	6	5.9	8	86
1945	47	253	5	.4	10	
1946	115	744	6	5.4	14	
Totals	260	1669) 6	5.4	32	
			PASSIN	1G		
Year	Att.	Comp.	Pct.	Yds.	TD	Int.
1942	58	30	.517	567	_	_
1945	42	17	.425	377	10	2
1946	70	40	.571	622	5	3

#40 THERON SAPP, FB

Jersey Retired in 1959 1956, '57, '58 (Captain)

He will always be known as "The Drought Breaker" for his great touchdown against Georgia Tech in 1957. His score was the difference in a 7-0 Georgia victory which ended an eight-year losing streak to the Yellow Jackets. But that single score sometimes overshadows a great career at Georgia which included being named All-SEC in 1958 and his election as team captain.

He was drafted by Philadelphia in 1960, and was in the lineup when the Eagles defeated Vince Lombardi's up-and-coming Green Bay Packers in the NFL championship game. He was traded to Pittsburgh in 1963 and responded by rushing for over 500 yards and helping the Steelers to the eastern division title.



Totals

BULLDOGS & NFL DRAFT

Atlanta Falcons

20113/27/91	Akeem Dent, LB
20086/6/172	Thomas Brown, TB
20074/34/133	Martrez Milner, TE
20067/15/223	D.J. Shockley,QB
19944/15/118	Mitch Davis, LB
19896/6/145	Troy Sadowski, TE
1981 3/24/80	Scott Woerner, DB
1977 4/6/90	Allan Leavitt, K
19688/2/194	Ray Jeffords, TE

Arizona/Phoenix/St. Louis/ Chicago Cardinals

Cilicago	Carumais
20063/8/72	Leonard Pope,TE
20036/37/210	Tony Gilbert, LB
19947/10/204	Frank Harvey,RB
19931/3/3	.Garrison Hearst, RB
19895/11/123	Richard Tardits,LB
19859/20/244	.Scotty Williams, TE
197912/6/309	Rick McBride, LB
	George Collins, G
197413/7/319	Jim Poulos, RB
19667/7/102	Charley Arkwright, T
196011/1/67	Bobby Towns, HB
19529/2/99	Malcolm Cook, B
194829/10/275	Bernie Reid, G
194716/7/142	Charlie Smith, B
19451/1/1	Charley Trippi, B
194523/3/233	Johnny Cook, B
194524/2/243	Ardie McClure, T
	Bill Godwin, C
194323/3/213	Cliff Kimsey, B

Baltimore Ravens

2012....7/29/236..... DeAngelo Tyson, DE 2003....3/13/77.......Musa Smith, RB

Buffalo Bills

2012	2/9/41	Cordy Glenn, T
2001	3/33/95	Jonas Jennings, T
1983	4/28/112	Jimmy Payne, DE
1980	5/9/119	Jeff Pyburn, DB
1968	4/3/86	Edgar Chandler, T
1967	13/22/337	Randy Wheeler, RB

Carolina Panthers

20093/29/93	Corvey Irvin, DT
20073/19/83	Charles Johnson, DE
20051/14/14	Thomas Davis, DB
20023/8/73	Will Witherspoon,LB
19992/3/34	Chris Terry, T
	-

GEORGIA

Chicago Bears

20136/20/188 C. Washington, OLB
20087/15/222Chester Adams, OT
19854/21/105 Kevin Butler, K
19793/10/66Willie McClendon. RB
197810/21/271 Ben Zambiasi,LB
19668/12/122Doug McFalls, DB
19648/14/112Larry Rakestraw, QB
196419/14/266 Jim Whitehead, T
196019/7/223Lloyd Roberts, T
19554/10/47 Joe O'Malley, E
19542/4/17Zeke Bratkowski, QB
19536/4/65Art DeCarlo, B
19509/2/107 Floyd (Breezy) Reid, B
194824/9/224Jimmy Gatewood, B
19477/10/55Reid Moseley, E
194629/4/274Johnny Cook, B
19448/7/67Jim Fordham, B

Cincinnati Bengals

•	
20133/22/84S	Shawn Williams, SS
20124/21/116	Orson Charles, TE
20111/4/4	A.J. Green, WR
20114/4/101	Clint Boling, G
20104/22/120	Geno Atkins, DT
20051/ 17/17	David Pollack, DE
20052/16/48	Odell Thurman, LB
20044/21/117R	obert Geathers, DE
198710/18/269	David McCluskey, RB
19816/8/146	Rex Robinson, K
19774/19/103	
197711/13/292	Joel Parrish, G
196911/5/265	Mark Stewart, DB

Cleveland Browns

2009	2/18/50 .Moh	named Massaquoi, WF
2006	5/20/152	DeMario Minter, DI
2004	2/27/59	Sean Jones, DI
1995	3/20/84	Eric Zeier, QI
1969	14/20/358	Jiggy Smaha, Di

196813/21/348	Terry Sellers, DB
196316/9/219	Dick Kelly, G
19594/11/47	Dave Lloyd, LB
195528/12/337	Ed Tokus, E
19548/11/96	Charlie Harris, B
195315/10/179	Johnny Carson, E

Dallas Cowboys

20117/17/220 Shaun Chapas, RB
20044/25/121Bruce Thornton, DB
20012/22/53 Quincy Carter, QB
20007/13/219Orantes Grant, LB
19987/38/227 Antonio Fleming, G
19962/19/49 Randall Godfrey, LB
198612/17/322Tony Flack, DB
19855/2/114Herschel Walker, RB
198111/26/302Tim Morrison, G
196219/4/256Paul Holmes, T

Denver Broncos

20135/28/161	. Tavarres King, WR
20091/12/12 K	nowshon Moreno, TB
20031/20/20	George Foster, T
19994/32/127	Olandis Gary, RB
19956/25/196	Terrell Davis, RB
19877/26/194	. Wilbur Strozier, TE
19841/19/19	.Freddie Gilbert, DE
19847/18/186	Clarence Kay, TE
19848/11/207	Winford Hood, T
19754/6/84	Steve Taylor, DB
197114/12/350	Tommy Lyons, C
19677/6/165	Frank Richter, G

Detroit Lions

20091/1/1N	Matthew Stafford, QB
20032/2/34	Boss Bailey, LB
198511/6/286	Kevin Harris, DB
198512/6/314	Mike Weaver, G
19794/6/88	Ulysses Norris, TE
19754/16/94	Craig Hertwig, T
19756/11/141	Horace King, RB
195623/1/266	Bob Garrard, B
195215/9/178	John Burgamy, G
19491/2/2	Johnny Rauch, QB
194520/7/204	Mike Castronis, G
19431/1/1	Frank Sinkwich, RB
19438/1/61	George Poschner, E

Green Bay Packers

· · · · · · · · · · · · · · · · ·	.,
20096/9/182	Jarius Wynn, DE
19974/30/126	Jermaine Smith, DT
19847/12/180	Daryll Jones, DB
196212/14/168	Tom Pennington, B
19557/4/77	Bob Clemens, B
19538/6/91	Lauren Hargrove, B
195011/3/134	Gene Lorendo,E
19485/6/31	Weyman Sellers, E
194821/6/191	Herb St. John,G
194724/5/220	Herb St. John, G
194729/6/271	Ray Sellers, E
194617/6/156	J.P. Miller, G
19456/11/54	Don Wells, T
194312/8/108	Van Davis, E
	Bill Badgett, T
	Pete Tinsley, G
	3, -

Houston Texans

2012....4/4/99......Ben Jones, C

Indianapolis/Baltimore Colts
20156/31/207Amarlo Herrera, LB
20127/1/208Justin Anderson, T
20085/28/161 Marcus Howard, DE
20062/30/62 Tim Jennings, DB
20027/9/220 Josh Mallard, DE
19972/18/48Adam Meadows, T
198911/17/296 Wayne Johnson, QB
198610/17/266Peter Anderson, G
19802/4/32Ray Donaldson, C
19778/25/220 Ken Helms, T
197517/1/417 David McKnight, LB
195818/8/213Dave Lloyd, C

Jacksonville Jaguars

20011/13/13	Marcus Stroud, DT
19996/13/182	Emarlos Leroy, DT
19987/25/214	Brandon Tolbert, LB

Kansas City Chiefs

	langus	Oity Officia
2015	3/12/76	Chris Conley, WR
2015	4/10/110	Damils Wilson I D

20145/23/163	Aaron Murray, QB
20135/1/134 San	ders Commings, CB
20113/6/70	.Justin Houston, LB

Miami Dolphins

20145/15/155	Arthur Lynch, TE
20105/32/163	Reshad Jones, SS
20024/16/114Ra	andy McMichael, TE
20007/26/232	Jeff Harris, DB
19967/42/251	Brice Hunter, WR
197516/23/413	Vernon Smith, C
19707/3/159	Jake Scott, DB
19691/11/11	Bill Stanfill, DE

Minnesota Vikings

2012	6/5/175	Blair Walsh, PK
2009	3/22/86	Asher Allen, CB
2006	5/17/149	Greg Blue, DB
1983	8/17/213	Norris Brown,TE
1961	3/1/29	Fran Tarkenton, QB

New England Patriots

20107/4	41/248	Kade Weston, DT
20041/	32/32	Ben Watson, TE
20011/0	6/61	Richard Seymour, DT
20007/	33/239	Patrick Pass, RE
19981/	18/18	Robert Edwards, RE
19957/	26/234	Carlos Yancy, DE
198912	/17/324	Aaron Chubb, LE
19745/3	8/112	Andy Johnson, RE

New Orleans Saints

20155/31/167	Damian Swann, DB
20133/20/82	John Jenkins, DT
20031/6/6	Johnathan Sullivan, DT
20032/5/37	Jon Stinchcomb, T
20021/25/25	Charles Grant, DE
19843/12/68	Terry Hoage, DB
19821/13/13	Lindsay Scott, WR
19816/1/139	Nat Hudson, G
197314/3/341	Paul Fersen, T
19721/8/8	Royce Smith, G

New York Giants

19937/9/177	Todd Peterson, K
19901/24/24	Rodney Hampton, RB
197213/3/315	Chuck Heard, DE
196817/15/450	Larry Kohn, TE
195720/12/241	Laneair Roberts, E
195123/11/278	Dick Yelvington, T
19504/6/46	Porter Payne, G
195030/6/384	Hampton Tanner, T
194919/5/186	Ken McCall, B
194411/5/103	Carl Grate, G

New York Jets

20014/6/101	Jamie Henderson, DE
19977/28/229	Jason Ferguson, DT
19937/3/171	Alec Millen, T
19913/8/63	Mo Lewis, LE
19779/4/227	Matt Robinson, QE
197513/12/324	Dan Spivey, DT
19749/6/214	Robert Burns, RE
197410/5/239	Sam Baker, C
197215/10/374	Phil Sullivan, DE

New York Yanks

/ '	1	11/5/10	 Letino, L

Oakland/L.A. Raiders

2007....3/1/65Quentin Moses, DE 1999....1/18/18Matt Stinchcomb, T

Philadelphia Eagles

20124/28/123Brandon Boykin, CB
20107/36/243 Jeff Owens, DT
20064/2/99 Max Jean-Gilles, G
20052/3/35Reggie Brown, WR
19965/15/147 Whit Marshall, LB
19941/14/14Bernard Williams, T
19901/22/22Ben Smith, DB
19745/4/108 Jim Cagle, DT
197217/14/430Tom Nash, T
19699/3/211Kent Lawrence, WR
19652/6/20Ray Rissmiller, T
19645/2/58 Mickey Babb, E
19622/6/18Pete Case, T
196016/9/189Larry Lancaster, T
195810/3/112 Theron Sapp, B
195816/3/184.Mike Meatheringham, T
195418/8/213Sam Mrvos, G
195229/4/341Zippy Morocco, B

Georgia's First-Round Draft Picks

	· ·		
Year	Player	Overall Pick	
1943	Frank Sinkwich	1	Detroit Lions
1945	Charley Trippi	1	Chicago Cardinals
1948	Dan Edwards	9	Pittsburgh Steelers
1949	Johnny Rauch	2	Detroit Lions
1953	Harry Babcock	1	San Francisco 49ers
1969	Bill Stanfill	11	Miami Dolphins
1972	Royce Smith	8	New Orleans Saints
1982	Lindsay Scott	13	New Orleans Saints
1984	Freddie Gilbert	19	Denver Broncos
1989	Tim Worley	7	Pittsburgh Steelers
1990	Ben Smith	22	Philadelphia Eagles
	Rodney Hampton	24	New York Giants
1993	Garrison Hearst	3	Phoenix Cardinals
1994	Bernard Williams	14	Philadelphia Eagles
1998	Robert Edwards	18	New England Patriots
1999	Champ Bailey	7	Washington Redskins
	Matt Stinchcomb	18	Oakland Raiders
2001	Richard Seymour	6	New England Patriots
	Marcus Stroud	13	Jacksonville Jaguars
2002	Charles Grant	25	New Orleans Saints
2003	Johnathan Sullivan	6	New Orleans Saints
	George Foster	20	Denver Broncos
2004	Ben Watson	32	New England Patriots
2005	Thomas Davis	14	Carolina Panthers
	David Pollack	17	Cincinnati Bengals
2009	Matthew Stafford	1	Detroit Lions
	Knowshon Moreno	12	Denver Broncos
2011	A.J. Green	4	Cincinnati Bengals
2013	Jarvis Jones	17	Pittsburgh Steelers
	Alec Ogletree	30	St. Louis Rams
2015	Todd Gurley	10	St. Louis Rams

195114/7/166	Bobby Walston, E
194627/7/257	Sam Bailey, E
19432/2/12	Lamar Davis, B

Pittsburgh Steelers

20131/17/17	Jarvis Jones, LB
20054/30/131	Fred Gibson, WR
20037/28/242	J.T. Wall, RB
20025/31/166	Verron Haynes, RB
20012/8/39	Kendrell Bell, LB
19983/31/92	Hines Ward, WR
19933/20/76	. Andre Hastings, WR
19891/7/7	Tim Worley, RB
198512/19/327	Jeff Sanchez, DB
195910/7/115	Riley Gunnels, T
19527/5/78	Claude Hipps, B
195221/5/246	Harry Babcock, E
195118/5/212	Pat Field, B
195017/7/216	Al Bodine, B
	Joe Geri, B
194921/4/205	Joe Jackura, C
19481/9/9	Dan Edwards, E.

St. Louis / L.A. / Cleveland Rams 1/10/10

20131/10/10	rodd Guriey, Kb
20131/30/30	Alec Ogletree, LB
20076/16/190	Ken Shackleford, OT
199011/25/301	Bill Goldberg, DT
	Charley Britt, QB
195926/9/309	Bill Strumke, B
19576/3/64	Roy Wilkins, E
195716/3/184	John Luck, T
195725/2/291	Jimmy Orr, B
19467/10/60	Lafayette King, E
194616/10/150	Larry Bouley, B
194630/10/290	Frank Plant, C
194430/10/317	Dick McPhee, B
194317/5/155	Walt Ruark, G
194214/2/122	Tom Greene, T

San Diego Chargers

19779/12/235	Gene Washington, WR
19769/14/251	Glynn Harrison, RB
19758/21/203	Barry Collier, T
1960Gordon Kel	lley, E
1960Larry Lanca	aster, G-T

San Francisco 49ers

l	1989.	3/28/84	Keith Henderson, R
I	1985.	12/28/336	Donald Chumley, D
•	1984.	3/17/73	Guy McIntyre,
	1972.	5/19/123	Mike Greene, L
	1966.	11/11/166	Preston Ridlehuber, R

19659/2/114	Wayne Swinford, RB
19644/1/43	Jim Wilson, G
196114/10/192	Bill Worrell, T
195420/10/239	Frank DePietro, B
19531/1/1	Harry Babcock, E
19524/9/46	Marion Campbell, T
19513/2/28	Bill Mixon, B
195110/2/112	Nick Feher, G

Seattle Seahawks

Kris Durham, WR	4/10/107	2011
Brandon Coutu, PK	7/28/235	2008
David Greene, QB	3/21/85	2005
Terreal Bierria, DB	4/22/120	2002
Antonio Cochran,DE	4/20/115	999
Phillip Daniels, DE	4/4/99	996
John Kasay, K	4/15/98	991
Randy Johnson, G	4/30/122	976
Andy Reid, RB	13/2/349	976

Tampa Bay Buccaneers

2002	.5/22/157	Jermaine Phillips, DB
.002	.7/22/233	Tim Wansley, DB
988	.2/26/53	Lars Tate, RB
978	.12/2/308	Kevin McLee, RB
976	.4/29/121	Richard Appleby, WR
976	.5/30/154	Steve Wilson, T

Houston Oilers/Tennessee Titans

20103/33/97	Rennie Curran, LB
198812/20/325	John Brantley, LB
19778/3/198	Steve Davis, WR
19704/14/92	Spike Jones, F
1961	Bobby Walden, HB

Washington Redskins

Bacarri Rambo, S	36/23/191	2013.
Kedric Golston, D'	56/27/196	2006.
Champ Bailey, DI)1/7/7	1999.
George Patton,	57/6/101	1966.
Joe Burson, Rl	518/5/265	1966.
Len Hauss, 0	9/3/115	1964.
Len Velia,	215/1/197	1962.
Bill Herron, l)13/4/148	1960.
Billy Roland, O)17/4/196	1960.
Don Shea, 0	517/3/196	1955.
Homer Hobbs, C	11/7/108	1949.
Joe Tereshinski, l	513/9/119	1946.
	19/7/193	1944.
Quinton Mumpkin, ()7/8/58	1939.
Rill Hartman I	8/0/60	1038



BULLDOGS IN THE PROS



The roster includes former Georgia players in the National Football League (1920-2014), the American Football League (1960-69), and the All-America Football Conference (1946-49). To qualify a player need not have played in a game, but must have been on an active

need not have played in a game, but must have been on an active
roster during the regular season or playoffs.
Α
Adams, Scott, CMinnesota Vikings 1991-93;
New Orleans Saints 1994; Chicago Bears 1995; Tampa Bay
Buccaneers 1996; Denver Broncos 1997; Atlanta Falcons 1997
Allen, Asher, DBMinnesota Vikings 2009-11
Anderson, Justin, OTIndianapolis Colts 2012
Arnaud, Robert, RBSeattle Seahawks 2002
Atkins, Geno, DTCincinnati Bengals 2010-14
В
Babcock, Harry, ESan Francisco 49ers 1953-55
Bailey, Boss, LB Detroit Lions 2003-07;
Bailey, Champ, CB Washington Redskins 1999-2003;
Bailey, Sam, EBoston Yanks 1946
Battle, Tra, CBSan Diego Chargers 2008;
Dallas Cowboys 2008
Bell, Kendrell, LBPittsburgh Steelers 2001-04;
Bierria, Terreal, DBSeattle Seahawks 2002-04
Blue, Greg, DBMinnesota Vikings 2006; Detroit Lions 2007
Boling, Clint, OG Cincinnati Bengals 2011-14
Bowie, Larry, FBWashington Redskins 1996-1999;
St. Louis Rams 2001
Boykin, Brandon, CB Philadelphia Eagles 2012-14
Bratkowski, Zeke, QB Chicago Bears 1954, 1957-60, 73;
L.A. Rams 1961-63; Green Bay Packers 1963-68, 71
Brantley, John, LB
Breedlove, Kevin, OLSan Diego Chargers 2003;
Tampa Bay Buccaneers 2004
Britt, Charley, SLos Angeles Rams 1960-63;
Minnesota Vikings 1964; San Francisco 49ers 1964
Brown, Fred, HBBuffalo Bills 1961, 63
Brown, Larry, TETennessee Titans 1999-2000
Brown, Marlon, WRBaltimore Ravens 2013-14 Brown, Norris, TEMinnesota Vikings 1983
Brown, Reggie, WR Philadelphia Eagles 2005-09
Brown, Thomas, RBCleveland Browns 2009
Burns, Bob, RBNew York Jets 1974
Butler, Drew, P Pittsburgh Steelers 2012
Butler, Kevin, K
Arizona Cardinals 1996-97
C
Cagle, Jim, DT Philadelphia Eagles 1974
Campbell, Marion San Francisco 49ers 1954-55
Carson, Johnny, SE Washington Redskins 1954-59
Carter, Quincy, QBDallas Cowboys 2001-03;
Carver, Dale, LB
Case, Pete, GPhiladelphia Eagles 1962-64;
Chandler, Edgar, LBBuffalo Bills 1968-72;
Chapas, Shaun, FB
Detroit Lions 2012 Charles, Orson, TECincinnati Bengals 2012-13
Detroit Lions 2012 Charles, Orson, TECincinnati Bengals 2012-13New Orleans Saints 2014
Charles, Orson, TE
Clemens, Bob, HB Green Bay Packers 1955 Clemons, Charlie, LB St. Louis Rams 1997-99;
Clemens, Bob, HB
Clarles, Orson, TE
Clemens, Charlie, LB
Clemens, Bob, HB
Clemons, Chris DE
Clemons, Chris DE Washington Redskins 2010-13; John New Orleans Saints 2014 Clemons, Charlie, LB Washington Redskins, 2003-05; Washington Redskins, 2003-05; Seattle Seahawks 2010-13; Jacksonville Jaguars 2014 Clemons, Nic, DE Washington Redskins, 2005-9; Washington Redskins, 2005-9; Denver Broncos 2008
Clemons, Chris DE

Conn, Dick, SPittsburgh Steelers 1974;
Coutu, Brandon, PK Seattle Seahawks 2008;
Buffalo Bills 2011
Curran, Rennie, LBTennessee Titans 2010
D
Daniels, Phillip, DESeattle Seahawks 1996-99;
.Chicago Bears 2000-03; Washington Redskins 2004-10
Davis, Mitch, OLBAtlanta Falcons 1994;
New York Giants 1995
Davis, Terrell, RBDenver Broncos 1995-2002
Davis, Thomas, LBCarolina Panthers 2005-14
Davis, Van, ENew York Yankees 1947-49
DeCarlo, Art, HB-SE-DBPittsburgh Steelers 1953;
Washington Redskins 1956-57; Baltimore Colts 1957-60 Dent, Akeem, LBAtlanta Falcons 2011-13
Dilts, Bucky, P Denver Broncos 1977-78;
Baltimore Colts 1979
Dobbs, Demarcus, DESan Francisco 49ers 2011-13
Seattle Seahawks 2014
Donaldson, John, HBChicago Hornets 1949;
Los Angeles Dons 1949
Donaldson, Ray, CBaltimore/Indianapolis Colts 1980-92
Seattle Seahawks 1993-94; Dallas Cowboys 1995-96
Dudish, Andy, HBBuffalo Bisons 1946;
Baltimore Colts 1947; Detroit Lions 1948
Durham, Kris, WR Seattle Seahawks 2011 Detroit Lions 2012-13; Tennessee Titans 2014
Edwards Dan E
Edwards, Dan, E
Dallas Texans 1952; Baltimore Colts 1953-54
Edwards, Robert, RB New England Patriots 1998-2000;
Miami Dolphins 2002
Edwards, Terrence, WRAtlanta Falcons 2003
Ehrhardt, Clyde, C Washington Redskins 1946, 48-49
Ellenson, Gene, TMiami Seahawks (AAFC) 1946
Ellerbe, Dannell, LBBaltimore Ravens 2009-12
Etter, Bobby, PK Atlanta Falcons 1968-69
Evans, Demetric, DL
Washington Redskins 2004-08; San Francisco 49ers 2009-10
F
Feher, Nick, G
Ferguson, Jason, DL
Dallas Cowboys 2005-07; Miami Dolphins 2008-09
Fersen, Paul, TNew Orleans Saints 1973-74
Fleming, Antonio, OGDallas Cowboys 1998
Fordham, Jim, FBChicago Bears 1944-45
Foster, George, OL Denver Broncos, 2003-06;
G
Gamble, Darryl, LBSan Diego Chargers 2011;
Washington Redkins 2012
Garrett, Mike, PBaltimore Colts 1981
Gary, Olandis, RB Denver Broncos 1999-02;
Detroit Lions 2003-04
Geathers, KwameSan Diego Chargers 2013Cincinnati Bengals 2014
Geathers, Robert, DECincinnati Bengals 2004-14
Geri, Joe, HBPittsburgh 1949-51;
Chicago Cardinals 1952
Gibson, FredMiami Dolphins 2006
Gilbert, Freddie, DE Denver Broncos 1986-88;
Phoenix Cardinals, 1989
Gilbert, Tony, LBJacksonville Jaguars 2003-06;
Atlanta Falcons 2008-09
Glenn, Cordy, OTBuffalo Bills 2012-14
Godfrey, Randall, LB Dallas Cowboys 1996-99; Tennessee Titans 2000-02; Seattle Seahawks 2003;
San Diego Chargers 2004-06; Washington Redskins 2007
Goldberg, Bill, DT Atlanta Falcons 1992-94
Golston, Kedric, DL Washington Redskins 2006-14
Goodwin, Bill, CBoston Yanks 1947-48
Graham, Hason, WRNew England Patriots 1995-96
Grant, Charles, DENew Orleans Saints 2002-09
Grant, Orantes, LB

Grate, Carl	New York Giants 1945
Green, A.J, WR	Cincinnati Bengals 2011-14
Greene, David, QB	Seattle Seahawks 2005-06;
	Kansas City Chiefs 2007
Gunnels, Riley, DT	.Philadelphia Eagles 1960-64;
	Pittsburgh Steelers 1965-66
Н	
	New York Giants 1990-97
	New Orleans Saints, 1981
	ttsburgh Steelers 2006-07, 09;
	Cleveland Browns 2009
	Kansas City Chiefs 1976 Washington Redskins 1938
	Arizona Cardinals 1993-94;
	Cleveland Browns 1994-95
	Pittsburgh Steelers, 1993-96;
	9; Tampa Bay Buccaneers 2000
	Washington Redskins 1964-77
Haynes, Verron, RB	Pittsburgh Steelers 2002-07;
	Atlanta Falcons 2009
Hearst, Garrison, TBPheor	nix/Arizona Cardinals 1993-95;
	als 1996; San Francisco 49ers
199	7-2003; Denver Broncos 2004
Helms, Ken, OT	New York Jets 1978
Henderson, Jamie, DB	New York Jets 2001-04
	San Francisco 49ers 1989-92;
	Minnesota Vikings 1992 Denver Broncos 2001-03;
	Denver Broncos 2001-03; Atlanta Falcons 2004
	Detroit Lions 1975-77;
	Buffalo Bills 1978
	Pittsburgh Steelers 1952-53
	.New Orleans Saints 1984-85;
	90; Washington Redskins 1991
92; Houston Oilers 1993;	San Francisco 49ers 1993;
	Arizona Cardinals 1994-96
	. San Francisco 49ers 1949-50
	Washington Redskins 1966
	Denver Broncos 1984-88
	Kansas City Chiefs 2011-14
	Indianapolis Colts 2008; Tennessee Titans 2009-10
	.New Orleans Saints 1981-82;
	Baltimore Colts 1982
Hughes, Dennis, TE	Pittsburgh Steelers 1970-71
	mpa Bay Buccaneers 1997-98
1	
Irvin, Corvey, DT	Carolina Panthers 2009-10;
Jacksonville Jaguars 2011:	Tampa Bay Buccaneers 2012
	Dallas Cowboys 2013
J	
	Philadelphia Eagles 1994;
	Jacksonville Jaguars 1995
Jackson, Alex, OL	Jacksonville Jaguars 2003
	Philadelphia Eagles 2006-10
	New Orleans Saints 2013-14
	Buffalo Bills 2001-04;
	San Francisco 49ers 2005-08
	Indianapolis Colts 2006-09; Chicago Bears 2010-14
Johnson Andy RRNew Fr	ngland Patriots 1974-76, 78-82
	Carolina Panthers 2007-14
	Green Bay Packers 1940-41
	mpa Bay Buccaneers 1977-78
	Jacksonville Jaguars 2013-14
	Houston Texans 2012-14
Jones, Daryll, S	Green Bay Packers 1984-85;
	Denver Broncos 1987
	Pittsburgh Steelers 2013-14
	Philadelphia Eagles 1993
	Miami Dolphins 2010-14
Jones, Sean, DB	Cleveland Browns 2004-08; Tampa Bay Buccaneers 2010-11
Iones Spike P	Houston Oilers 1970;
Buffalo Rills 1971-74	; Philadelphia Eagles 1975-77
K	, Iacipina Dagies 17/5=11
• •	Seattle Seahawks 1991-94;
	010; New Orleans Saints 2011
Tr G1	D D 1004.00

Kay, Clarence, TEDenver Broncos 1984-92

Kelley, Gorden San Francisco 49ers 1960-61;



Collins, George, GSt. Louis Cardinals 1978-82

Collins, Odell, RB......Baltimore Ravens 1997

Commings, Sanders, DBK.C. Chiefs, 2013-14



Washington Redskins 2002-03; Cleveland Browns 2003



BULLDOGS IN THE PROS

......Washington Redskins 1962-63



	Washington Redskins 1962-63
	King, Caleb, RBMinnesota Vikings 2011
	King, Horace, RB Detroit Lions 1975-83
	King, Lafeyette, E Buffalo Bisons 1946; Buffalo Bills 1947
	Chicago Rockets 1948; Chicago Hornets 1949
	King, Tevarres, WR Carolina Panthers 2013
	Jacksonville Jaguars 2014; Tampa Bay Buccaneers 2014
	L
	
	Lawrence, Kent, WRPhiladelphia Eagles 1969;
	Atlanta Falcons 1970
	Leathers, Milt, GPhiladelphia Eagles 1933
	Leavitt, Allan, KAtlanta Falcons 1977;
	Leroy, Emarlos, NGJacksonville Jaguars 1999-2000
	Lewis, Morris, LBNew York Jets 1991-2003
	Lewis, Nate, WR/KR San Diego Chargers 1990-93;
	Lloyd, Dave, LB-KCleveland Browns 1959-61;
	Detroit Lions 1962; Philadelphia Eagles 1963-70
	Lumpkin, Kregg, TBGreen Bay Packers 2008;
	Tampa Bay Buccaneers 2010-11;
	Seattle Seahawks 2012; New York Giants 2012
	Lynch, ArthurMiami Dolphins 2014
	Lyons, Tommy, G-CDenver Broncos 1971-76
	M
	Mallard, Josh, DLIndianapolis Colts 2002;
•	Atlanta Falcons 2006-07; Denver Broncos 2007;
10	
U	Marshall, Arthur, WR Denver Broncos 1992-93;
BULLDOGS	
Ă	Marshall, Kareem, OL Philadelphia Eagles, 2003
	Marshall, Whit, LBPhiladelphia Eagles 1996;
	Indianapolis Colts 1998; Atlanta Falcons 1999
-	Massaquoi, Mohamed, WRCleveland Browns 2009-12
\equiv	McClendon, Bryan, WRChicago Bears 2006
	McClendon, Willie, RBChicago Bears 1979-82
	McCrary, Herdis, HB-FB Green Bay Packers 1929-33
4.4	McIntyre, Guy, G San Francisco 49ers 1984-93;
	Green Bay Packers 1994; Philadelphia Eagles 1995-96
4	McMichael, Randy, TE Miami Dolphins 2002-06;
	St. Louis Rams 2007-09; San Diego Chargers 2010-12
U	Meadows, Adam, OT Indianapolis Colts 1997-2003;
2	Meadows, Adam, OT Indianapolis Colts 1997-2003; Denver Broncos 2006
RG	Meadows, Adam, OT Indianapolis Colts 1997-2003; Denver Broncos 2006 Millen, Alec, OT San Francisco 49ers 1993
ORG	Meadows, Adam, OT Indianapolis Colts 1997-2003; Denver Broncos 2006 Millen, Alec, OT San Francisco 49ers 1993 Miller, Brandon, DTIndianapolis Colts 2000
EORG	Meadows, Adam, OT Indianapolis Colts 1997-2003;
GEORG	Meadows, Adam, OT Indianapolis Colts 1997-2003;
GEORGIA	Meadows, Adam, OT Indianapolis Colts 1997-2003; Denver Broncos 2006 Millen, Alec, OT San Francisco 49ers 1993 Miller, Brandon, DT Indianapolis Colts 2000 Miller, Brandon, LB Atlanta Falcons 2008; Seattle Seahawks 2008 Miller, Prince, DB Baltimore Ravens 2010;
5 GEORG	Meadows, Adam, OT Indianapolis Colts 1997-2003;
15 GEORG	Meadows, Adam, OT Indianapolis Colts 1997-2003;
015 GEORG	Meadows, Adam, OT Indianapolis Colts 1997-2003;
2015 GEORG	Meadows, Adam, OT Indianapolis Colts 1997-2003;
2015 GEORG	Meadows, Adam, OT Indianapolis Colts 1997-2003;
7 2015 GEORG	Meadows, Adam, OT Indianapolis Colts 1997-2003;
▼ 2015 GEORG	Meadows, Adam, OT Indianapolis Colts 1997-2003;
2015 GEORG	Meadows, Adam, OT Indianapolis Colts 1997-2003;
2015 GEORG	Meadows, Adam, OT Indianapolis Colts 1997-2003;
2015 GEORG	Meadows, Adam, OT Indianapolis Colts 1997-2003;
/// 2015 GEORG	Meadows, Adam, OT Indianapolis Colts 1997-2003;
2015 GEORG	Meadows, Adam, OT Indianapolis Colts 1997-2003;
2015 GEORG	Meadows, Adam, OT Indianapolis Colts 1997-2003;
2015 GEORG	Meadows, Adam, OT Indianapolis Colts 1997-2003; Denver Broncos 2006 Millen, Alec, OT San Francisco 49ers 1993 Miller, Brandon, DT Indianapolis Colts 2000 Miller, Brandon, LB Atlanta Falcons 2008; Seattle Seahawks 2008 Miller, Prince, DB Baltimore Ravens 2010; Detroit Lions 2010; Indianapolis Colts 2011 Milner, Martrez, TE Atlanta Falcons 2007-08 Minter, DeMario, DB Cleveland Browns 2006 Mitchell, Shannon, TE San Diego 1994-97 Mixon, Billy, HB San Francisco 49ers 1953-54 Moore, Michael, WR Detroit Lions 2010 Moreno, Knowshon, RB Denver Broncos 2009-13 Miami Dolphins 2014 Moses, Quentin, DE Arizona Cardinals 2007; Miami Dolphins 2007-10 Mott, Norm, HB Green Bay Packers 1933; Pittsburgh Pirates 1934; Cincinnati Reds 1934 Murray, Aaron Kansas City Chiefs 2014
/// 2015 GEORG	Meadows, Adam, OT Indianapolis Colts 1997-2003;
/// 2015 GEORG	Meadows, Adam, OT Indianapolis Colts 1997-2003;
/// 2015 GEORG	Meadows, Adam, OT Indianapolis Colts 1997-2003;
/// 2015 GEORG	Meadows, Adam, OT Indianapolis Colts 1997-2003;
/// 2015 GEORG	Meadows, Adam, OT Indianapolis Colts 1997-2003;
// 2015 GEORG	Meadows, Adam, OT Indianapolis Colts 1997-2003;
// 2015 GEORG	Meadows, Adam, OT Indianapolis Colts 1997-2003; Denver Broncos 2006 Millen, Alec, OT San Francisco 49ers 1993 Miller, Brandon, DT Indianapolis Colts 2000 Miller, Brandon, LB Atlanta Falcons 2008; Seattle Seahawks 2008 Miller, Prince, DB Baltimore Ravens 2010; Detroit Lions 2010; Indianapolis Colts 2011 Milner, Martrez, TE Atlanta Falcons 2007-08 Minter, DeMario, DB Cleveland Browns 2006 Mitchell, Shannon, TE San Diego 1994-97 Mixon, Billy, HB San Francisco 49ers 1953-54 Moore, Michael, WR Detroit Lions 2010 Moreno, Knowshon, RB Denver Broncos 2009-13 Miami Dolphins 2014 Moses, Quentin, DE Arizona Cardinals 2007; Miami Dolphins 2007-10 Mott, Norm, HB Green Bay Packers 1933; Pittsburgh Pirates 1934; Cincinnati Reds 1934 Murray, Aaron Kansas City Chiefs 2014 N Nash, Tom, E Green Bay Packers 1928-32; Brooklyn Dodgers 1933-34 Norris, Ulysses, TE Detroit Lions 1979-83; Buffalo Bills 1984-85 O Ogletree, Alec, LB St. Louis Rams 2013-14 O'Malley, Joe, E Pittsburgh Steelers 1955-56
// 2015 GEORG	Meadows, Adam, OT Indianapolis Colts 1997-2003;
/// 2015 GEORG	Meadows, Adam, OT Indianapolis Colts 1997-2003;
/// 2015 GEORG	Meadows, Adam, OT Indianapolis Colts 1997-2003;
/// 2015 GEORG	Meadows, Adam, OT Indianapolis Colts 1997-2003;
/// 2015 GEORG	Meadows, Adam, OT Indianapolis Colts 1997-2003;
// 2015 GEORG	Meadows, Adam, OT Indianapolis Colts 1997-2003;

Pennington, Durwood, K................Dallas Texans 1962 Peterson, Todd, K.................Arizona Cardinals 1994; -Seattle Seahawks 1995-99; Kansas City Chiefs 2000-01;

Pittsburgh Steelers 2002; San Francisco 49ers 2003-04;

4.4	2005
Atlanta Falcons Phillips, Jermaine, DB .Tampa Bay Buccaneers 20 Pollack, David, LB	002-09
Pope, Leonard, TB Arizona Cardinals 200	06-08;
Kansas City Chiefs 2009-11; Pittsburgh Steelers	
R	
Radloff, Wayne, C Atlanta Falcons 19	985-89
Rakestraw, Larry, QB Chicago Bears 19	
Rambo, Bacarri, S Washington Redskins	
Buffalo Bills	
Rauch, Johnny, QB New York BulldogsNew York Yanks 1950-51; Philadelphia Eagles	1949;
Reed, Andy, RBBuffalo Bills	
Reid, Floyd, HBGreen Bay Packers 19	
Reynolds, Owen, E-FB New York Giants	
Brooklyn Lions	s 1926
Richter, Frank, LBDenver Broncos 19	67-69
Ridlehuber, Preston, RBAtlanta Falcons	
Oakland Raiders 1968; Buffalo Bills	
Rissmiller, Ray, TPhiladelphia Eagles	
New Orleans Saints 1967; Buffalo Bills	
Roberts, Jack, HB/FBBoston Braves 1932; Staten	Island
Stapletons 1932; Philadelphia Eagles 1933-34;	- 1024
Robinson, Matt, QB	
Denver Broncos 1980; Buffalo Bills 19	
Robinson, Rex, KNew England Patriots	
Roland, Dennis, OL Tampa Bay Buccaneers 200	
S	
St. John, Herb, GBrooklyn Dodgers	1948
Chicago Hornets	s 1949
Sadowski, Troy, TEAtlanta Falcons 1990	
Chiefs 1991; New York Jets 1992-93; Cincinnati E	
1994-96; Pittsburgh Steelers 1997-98; Jacksonville	e
Jaguars	s 1998
Sapp, Theron, FBPhiladelphia Eagles 19:	59-63;
Pittsburgh Steelers 19	963-65
Scott, Jake, S-KR Miami Dolphins 19	
Washington Redskins 19	76-78
Scott, Lindsay, WRNew Orleans Saints 19	
Sedlock, Bob, TBuffalo Bills Seymour, Richard, DT. New England Patriots, 200	s 1960
Seymour, Richard, D1 : New England Patriots, 200	
Shockley, D.J., QBAtlanta Falcons 20	
Sinkwich, Frank, HB	
New York Yankees 1946-47; Baltimore Colts	1947
Smith, Ben, CBPhiladelphia Eagles 19	
Denver Broncos 1994; Arizona Cardinals 19	95-96
Smith, Charles, HB Chicago Cardinals	
Smith, Gene, GPortsmouth Spartans	1930;
Frankford Yellow Jackets	
Smith, Jermaine, DLGreen Bay Packers, 19	
Smith, Musa, TBBaltimore Ravens 20	
Smith, Royce, GNew Orleans Saints 19	
Snellings, Paul, OL Cleveland Browns	
Stafford, Matthew, QB Detroit Lions 20	
Stanfill, Bill, DE Miami Dolphins 19	
Stark, Troy, OL	
Stinchcomb, Jon, OLNew Orleans Saints 20 Stinchcomb, Matt, OTOakland Raiders, 1999	
Tampa Bay Buccaneers 20	
Storm, Matt, DTNew York Giants 19	
Pittsburgh Steelers	
Strong, Mack, FBSeattle Seahawks 19	
Stroud, Marcus, DTJacksonville Jaguars 200	01-07:
Buffalo Bills 20	
Strozier, Wilbur, TESeattle Seahawks	
San Diego Chargers	
Sullivan, Johnathan, DLNew Orleans Saints 200	03-05;
New England Patriots	
Sullivan, Phil, DBNew York Jets	
Swinford, Wayne, DB San Francisco 49ers 19	965-67
T	
Tanner, Hamp, TSan Francisco 49ers	
Dallas Texans	
	190_92
Tarkenton, Fran, OR Minnesota Vikings, 1961-66	

Tarkenton, Fran, QB Minnesota Vikings 1961-66, 72-78;

N Vd. C:t- 1067 71
Taylor, Steve
Taylor, Tony, LBAtlanta Falcons 2007
Tereshinski, Joe, E-DE Washington Redskins 1947-54 Terry, Chris, OT
Seattle Seahawks 2002-04; Kansas City Chiefs 2006-07
Thornton, Bruce, CBDallas Cowboys 2004; San Francisco 49ers 2005
Thurman, Odell, LBCincinnati Bengals 2005-06
Tinsley, Pete, GGreen Bay Packers 1938-45 Tolbert, Brandon, LB Dallas Cowboys, 1998-2000
Towns, Bobby, DB-HB St. Louis Cardinals 1960;
Tremble, Greg, DBBoston Patriots 1961 Cleveland Browns 1994;
Dallas Cowboys 1995; Philadelphia Eagles 1995
Tripp, Kiante, DE
Tyson, DeAngelo, DEBaltimore Ravens 2012-14
Velasco, Fernando, OL Tennessee Titans 2009-12
Pittsburgh Steelers 2013; Carolina Panthers 2014
Walden, Bobby, P Minnesota Vikings 1964-67; Pittsburgh Steelers 1968-77
Walker, Herschel, RBDallas Cowboys 1986-89, 96-97
Minnesota Vikings 1989-91; Philadelphia Eagles 1992-94; New York Giants 1995
Wall, J.T., FBPittsburgh Steelers 2003-04
Walsh, Blair, PK Minnesota Vikings 2012-14 Walston, Bobby, E-TE-K Philadelphia Eagles 1951-62
Wansley, Tim, DBTampa Bay Buccaneers 2002-03
Ward, Hines, WRPittsburgh Steelers 1998-11 Ware, D.J., RBNew York Giants 2007-11;
Tampa Bay Buccaneers 2012
Warner, Kirk, TENew England Patriots 1990-91 Washington, Cornelius, DEChicago Bears 2013-14
Washington, Gene, WR Detroit Lions 1978;
Watson, Ben, TE New England Patriots 2004-09;
Cleveland Browns 2010-12; N.O. Saints 2013-14 Weston, Kade, DLNew England Patriots 2010
Wheeler, Todd, CNew Orleans Saints 1989-90 Whire, John, FBPhiladelphia Eagles 1933
White, Gene, DE Green Bay Packers 1954
Wiggins, Jermaine, TENew York Jets 2000; New
England Patriots 2000-01; Indianapolis Colts 2002; Carolina Panthers 2002-03; Minnesota Vikings 2004-06
Williams, Bernard, OT. Phila. Eagles 1994-95, 2003, 05 Williams, Garland, TBrooklyn Dodgers 1947-48
Williams, Scott, FB Detroit Lions 1986-88
Williams, Shawn, S
Atlanta Falcons 1967; Los Angeles Rams 1968
Wilson, Mike, TCincinnati Bengals 1978-85; Seattle Seahawks, 1986-89
Wilson, Steve, C-T Tampa Bay Buccaneers 1976-85
Witherspoon, Will, LBCarolina Panthers 2002-05;St. Louis Rams 2006-09-2013; Phila. Eagles 2009
Tennessee Titans 2012; Buffalo Bills 2013-14
Yancy, Carlos, DBNew England Patriots 1995
Yelvington, Dick, TNew York Giants 1952-57 Young, George, DECleveland Browns 1946-53
Z Zeier, Eric, QB



BULLDOGS IN THE PROS



BULLDOGS IN THE SUPER BOWL

BULLDUGS	IN THE SUPER BOWL
Champ Bailey, DB	Denver Broncos 2014
Zeke Bratkowski, OB	
Charlie Clemons, LB	St. Louis Rams 2000*
Chris Clemons, DE	Seattle Seahawks 2014*
Dick Conn, DB	Pittsburgh Steelers 1975*
Terrell Davis, RB	Denver Broncos 1998*, 1999*
Bucky Dilts, P	Denver Broncos 1978
Demarcus Dobbs, DE	San Francisco 49ers 2013, Seattle Seahawks 2015
Ray Donaldson, C	Dallas Cowboys 1996*
Dannell Ellerbe, LB	Baltimore Ravens 2013*
Freddie Gilbert, DE	Denver Broncos 1987
Hason Graham, WR	New England Patriots 1997
Charles Grant, DE	New Orleans Saints 2010*
	Seattle Seahawks 2006
Arnold Harrison, LB	Pittsburgh Steelers 2006*
	Pittsburgh Steelers 1996
Len Hauss, C	
	Pittsburgh Steelers 2006*
	San Francisco 49ers 1990*
	Denver Broncos 1987, 1988
	Indianapolis Colts 2007*, 2010
	Denver Broncos 1988
	Denver Broncos 1987, 1988, 1989
	San Francisco 49ers 1985*, 1989*, 1990*
	San Diego Chargers 1995
	Denver Broncos 2014
	Baltimore Colts 1969, 1971*
	New England Patriots 2002*, 2004*, 2005*
	Tampa Bay Buccaneers 2003*
	Arizona Cardinals 2009
Jake Scott, SAF	
Richard Seymour, D1	New England Patriots 2002*, 2004*, 2005*, 2008 Green Bay Packers 1998
Mack Strong ED	Seattle Seahawks 2006
Eron Torkonton OP	
	Baltimore Ravens 2013*
	Pittsburgh Steelers 1975*, 1976*
	Tampa Bay Buccaneers 2003*
	Pittsburgh Steelers 2006*, 2009*, 2011
	Green Bay Packers 2011*
* Indicates Super Bowl champi	
, , , , , , , , , , , , , , , , , , ,	

BULLDOGS ON NFL CHAMPIONSHIP TEAMS (1929-1965)

•	•
Zeke Bratkowski, QB	Green Bay Packers 1959
Marion Campbell, DE	Philadelphia Eagles 1960
Art DeCarlo, E/DB	Baltimore Colts 1958, 1959
Riley Gunnels, DT	Philadelphia Eagles, 1960
Tom Nash, E	Green Bay Packers 1929, 1930, 1931
Theron Sapp, FB	Philadelphia Eagles 1960
Charles Smith, HB	Chicago Cardinals 1947
Pete Tinsley, G	Green Bay Packers 1939, 1944
Charley Trippi, HB	Chicago Cardinals 1947
Bobby Walston, E	Philadelphia Eagles 1960
	New York Giants, 1956
	Cleveland Browns, 1950
C	

BULLDOGS IN THE PRO BOWL

Come Adlatina	Cincinnoti Donosla	2012 2012 2015
		2001, 2002, 2003, 2004
		2005, 2006, 2007, 2008, 2010, 2011, 2012, 2013
		2002
		1960, 1961
		1958
		1997, 1998, 1999
		1987, 1988, 1989, 1990
		1996, 1997
		1951
Bobby Etter	Atlanta Falcons	1970
		1951, 1952
A.J. Green	Cincinnati Bengals	2012, 2013, 2014, 2015
Rodney Hampton .	New York Giants	
Len Hauss	Washington Redskins	1967, 1969, 1970, 1971, 1973
Garrison Hearst	San Francisco 49ers	1999, 2002
		2013, 2014, 2015
		2013, 2014
		1970
		1990, 1991, 1992, 1993, 1994
Iimmy Orr	Pittsburgh Steelers	1960
		1972, 1973, 1974, 1975, 1976
		2003, 2004, 2005, 2006, 2007
		2003, 2004, 2003, 2000, 2007
		2011, 2012
		1970, 1972, 1973, 1974, 1975
		2010
		2010
	Mınnesota Vıkıngs	1965, 1966, 1975, 1976, 1977
		1940
		1953, 1954
		1970
		1988, 1989
		2013
		1961, 1962
		2002, 2003, 2004, 2005
Dates listed are fro	m the calendar year in wh	ich the Pro Bowl was held.

GEORGIA'S ALL-PROS

Geno Atkins, DT	Cincinnati Bengals	2012
	Washington Redskins	
	Denver Broncos	2005, 2006, 2007, 2012
Marion Campbell, DE	Philadelphia Eagles	1960
Terrell Davis, RB	Denver Broncos	1996, 1997, 1998
Ray Donaldson, C	Indianapolis Colts	1988
	New York Giants	
Joe Geri, HB	Pittsburgh Steelers	1950
A.J. Green, WR	Cincinnati Bengals	2012
Lynn Hauss, C	Washington Redskins	1971,1972,1974
Justin Houston, LB	Kansas City Chiefs	2014
Tim Jennings, CB	Chicago Bears	2012
John Kasay, PK	Carolina Panthers	1996
Guy McIntyre, OG	San Francisco 49ers	1992
Tom Nash, E	Green Bay Packers	1920,1921
Jimmy Orr, E	Pittsburgh Steelers	1959
-	Baltimore Colts	1965
Jake Scott, SAF	Miami Dolphins	1971,1972,1973,1974
Richard Seymour, DT	New England Patriots	2003, 2004, 2005
Frank Sinkwich, HB	Detroit Lions	1943
Bill Stanfill, DE	Miami Dolphins	1971,1972,1973,1974
Mack Strong, FB	Seattle Seahawks	2005
Marcus Stroud, DT	Jacksonville Jaguars	2003
Fran Tarkenton, QB	Minnesota Vikings	1973,1974,1975
Charley Trippi, HB	Chicago Cardinals	1947
Bobby Walden, P	Pittsburgh Steelers	1974
	Minnesota Vikings	
Bobby Walston, E	Philadelphia Eagles	1954

Fran TarkentonMinnesota Vikings 1975

NFL Most Valuable Player

Terrell Davis......Denver Broncos1998

NFL Offensive Player of the Year

Fran TarkentonMinnesota Vikings 1975 Terrell Davis......Denver Broncos 1996, 1998

NFL Offensive Rookie of the Year

Jimmy OrrPittsburgh Steelers......1960

NFL Defensive Rookie of the Year Kendrell Bell......Pittsburgh Steelers......2002





ALL OF FAME INDUCTEES





Glenn "Pop" Warner Inducted in 1951

Glenn "Pop" Warner began his coaching career at Georgia compiling a 7-4 record in 1895 and '96. He went on to coach at several other

schools recording 319 career victories.



Bob McWhorter Inducted in 1954

Bob McWhorter, who was inducted into the Hall in 1954, was Georgia's first All-American (1913). He was All-Southern four consecutive years (1910-13).



BULLDOGS

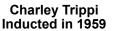
GIA

EOR

Frank Sinkwich Inducted in 1954

Frank Sinkwich was Georgia's first Heisman Trophy winner in 1942 and led UGA to wins in the Rose and Orange Bowls. He earned All-

America honors in 1941 and 1942. He was inducted into the College Football Hall of Fame in 1954.

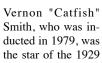


Named All-American in 1946 Charley Trippi captained Georgia's undefeated, untied Sugar Bowl championship team



of 1946. He went on to a great career in the NFL as a halfback with the Chicago Cardinals where he earned All-Pro honors in 1947. He played on their 1947 NFL championship team as well.

Vernon "Catfish" Smith Inducted in 1979





Georgia-Yale game which dedicated Sanford Stadium. He scored all 15 points in that game won by the Bulldogs, 15-0. He later went on to All-America honors for the Bulldogs in 1931.



Bill Hartman Inducted in 1984

Bill Hartman, inducted in 1984, captained the Bulldogs in 1937 when he was named All-SEC and All-America. After



playing with the Washington Redskins, Hartman served on the Georgia coaching staff with Wally Butts and as a volunteer kicking coach under Vince Dooley.



Fran Tarkenton Inducted in 1987

Fran Tarkenton, inducted in 1987, was an All-American quarterback who led Georgia to the SEC championship and Orange Bowl victory in 1959. He

went on to an All-Pro career in the NFL with the Minnesota Vikings and New York Giants and still holds several pro passing records.



Vince Dooley Inducted in 1994

Vince Dooley coached the Bulldogs for 25 years (1964-88) leading UGA to a consensus national championship in 1980 and another national title

recognized by one poll in 1968, six SEC titles (1966,'68,'76,'80,'81,'82), 20 bowl games and 201 victories.

Wally Butts Inducted in 1997

Wally Butts coached the Bulldogs from 1939-60 leading Georgia to a 22-year record of 140-86-9, six bowl games,



four SEC championships, a consensus national championship in 1942 and another national title recognized by some polls in 1946.

Herschel Walker Inducted in 1999

Herschel Walker was inducted into the Hall of Fame in December, 1999. He was a three-time consensus All-America, 1982 Heisman Trophy winner, and led Georgia to three SEC titles (1980-81-82)



and the 1980 national championship.


Bill Stanfill Inducted in 1998

Bill Stanfill was inducted in December, 1998. and was a consensus All-American and winner of the Outland Trophy in 1968. He went on to an All-Pro career with the Miami Dolphins winning two Super Bowls.



Terry Hoage Inducted in 2000

Terry Hoage was a twotime consensus All-American and Academic All-American (1982-83) and finished fifth in the 1983



Heisman Trophy Balloting. He went on to a 13-year NFL career.



Kevin Butler Inducted in 2001

An All-American in 1983 and 1984. Kevin Butler became the first kicker ever inducted into the Hall of Fame. He is most remembered for his

60-yard field goal with 11 seconds left to beat Clemson, 26-23 in 1984. He went on to a record setting career with the Chicago Bears including a 1986 Super Bowl Championship.

John Rauch Inducted in 2003

Rauch started every game at QB for four years (1945-48) and his 4,044 career passing yards set an NCAA record. He led UGA to two SEC



titles (1946 and '48) and was a first team All-American in '48.

Jim Donnan Inducted in 2009

Jim Donnan posted a 40-19 record at UGA from 1996-2000 including four consecutive eight-win seasons, four top 20 finishes,

and four straight bowl victories (1997-2000). He previously coached six years at Marshall University where he won a national championship 1992.



Jake Scott Inducted in 2011

An All-America safety in 1968, Scott led the SEC in interceptions, punt returns and punt return yardage and was named the SEC Player

of the Year. He went on to an all-star NFL career with the Miami Dolphins and Washington Redskins in which he played in three Super Bowls including his selection in 1972 as the MVP of Super Bowl VII.





Fans everywhere remember freshman sensation Herschel Walker leading the 1980 Georgia Bulldogs to a perfect 12-0 record and the undisputed national championship. However, most don't realize that over the more than 100-year history of Georgia football, five Bulldog teams have actually been declared national champions at season's end by at least one of the national polls recognized by the National College Football Hall of Fame and included in the official NCAA Football Record Book.

Two of those, 1980 and 1942, were consensus selections being chosen by at least half of the recognized polls. Three other Georgia teams – 1927, 1946, and 1968, were recognized by polls such as the Williamson, based on a power ratings system, and the Litkenhous, a difference-by-score formula.

The Consensus National Champions

1980 - Vince Dooley's 1980 national championship team was the most compelling after a perfect 12-0 record, including a 17-10 victory over Notre Dame in the Sugar Bowl. Freshman sensation Herschel Walker helped the Bulldogs ascend the polls after being virtually unranked before to the season.

Georgia had moved up to number two after defeating South Carolina, 13-10, in a battle of top 10 teams in the season's eighth game. The next week, it appeared Georgia's run was over when Florida led the 'Dogs, 21-20, with 90 seconds to play and UGA set for a final possession on its own seven yard line. But quarterback Buck Belue, on third down and 10, hit receiver Lindsay Scott on a 93-yard TD pass with 1:04 to play to lift the 'Dogs to a 26-21 victory. The next day, Georgia was elevated to number one in the polls.

After victories over Auburn and Georgia Tech in the final two regular season games, Georgia met perhaps the most storied program in college football history-Notre Dame-in the Sugar Bowl. Led by Walker's two touchdowns, Georgia defeated the Irish, 17-10, to lay claim to its undisputed national crown. Virtually every major poll declared the Bulldogs No. 1 after a season in which Georgia was the only undefeated, untied Division 1-A team in the country.

1942 - In 1942, James Wallace Butts of Milledgeville, Ga., molded what was regarded as the Bulldogs' most powerful team in the first fifty years of Georgia football. Georgia was led by All-Americans Frank Sinkwich, who would win the Heisman Trophy following the season, and end George Poschner along with a young back named Charley Trippi who would years later be called perhaps the greatest all-around athlete ever to play for the Bulldogs.

Georgia knocked off nine consecutive opponents and ranked No. 1 in the nation. But Auburn ambushed the 'Dogs in Columbus, 27-13. Georgia, however, came back to win a Rose Bowl bid by blanking previously unbeaten Georgia Tech in Athens, 34-0, in the regular season finale. Georgia then edged U.C.L.A., 9-0, in the Rose Bowl to finish the season 11-1. In the final polls, Georgia was declared national champion in six polls recognized by the NCAA—DeVold, Houlgate, Litkenhous, Williamson, Poling, and Berryman.

The other three....

1927 - Georgia's famous "dream and wonder team" of Coach George "Kid" Woodruff won its first nine games, including the Bulldogs' first win ever over Yale, a college football power of the 1920's, in New Haven, Conn. It ranked No. 1 in the nation with one regular season game remaining. However, Georgia Tech spoiled the perfect season by upsetting the 'Dogs in the rain, 12-0, in Atlanta. But the '27 'Dogs were still voted number one in two final recognized polls — Boand and Poling. This team marked the culmination of five year's work by Woodruff who had brought in several Knute Rockne proteges to install the Notre Dame box formation: line coach Harry Mehre; Jim Crowley, one of the four horsemen; and Frank Thomas. All later became great head coaches (Mehre at Georgia and Ole Miss, Crowley at Fordham, and Thomas at Alabama).

1946 - The 1942 juggernaut was dismantled by the events of World War II. But Charley Trippi and several of his Rose Bowl teammates returned to school in 1946 and led Georgia to a perfect 10-0 regular season and 20-10 victory over North Carolina in the Sugar Bowl. But despite Georgia's perfect record, Notre Dame was declared national champion by the majority of the polls; however, the Bulldogs were voted No. 1 in the final Williamson poll.

1968 - In 1968, another of Vince Dooley's teams went through the regular season undefeated, but tied twice, finishing 8-0-2 and earning an invitation to the Sugar Bowl. Despite suffering a 16-2 loss in the bowl game to Arkansas, Georgia was still voted No. 1 in the Litkenhous poll.

Some that came close....

Several other Georgia teams have flirted with a national title. Following the 1980 national championship season, Georgia had a magnificent run that produced three straight teams that had a shot at winning the national title—1981, '82, and '83. Two of Mark Richt's teams also came close.

1981 - Despite an early season loss to Clemson, 13-3, in which the 'Dogs had nine turnovers, Georgia fought its way back to a No. 2 national ranking by winning the final eight regular season games. But a loss to Pitt in the Sugar Bowl in the final 20 seconds extinguished any chance at a second consecutive national title.

1982 - Led by Heisman Trophy winner Herschel Walker, Georgia marched through the 11-game regular season undefeated and untied and was ranked No. 1 heading into the bowl games. But second-ranked Penn State upended the Bulldogs, 27-23, in the Sugar Bowl to claim the national crown.

1983 - One of Georgia's favorite teams, the defensive-minded Bulldogs headed into the bowl games with a 9-1-1 record but faced undefeated, untied, and second-ranked Texas in the Cotton Bowl classic at Dallas. Despite being heavy underdogs, Georgia's defense stymied the Longhorns and the opportunistic offense scored a touchdown with 3:22 to play to give the 'Dogs a 10-9 upset. The nation's top-ranked team also lost that day but the final polls ranked Georgia fourth.

2002 - Head coach Mark Richt's second team won more games than any team in UGA history--13--and won Georgia's first SEC championship in 20 years. Only a 7-point loss to Florida in Jacksonville kept the Dogs out of a shot at the national championship game. The 13-1 Bulldogs, after defeating FSU in the Nokia Sugar Bowl, still finished the season ranked No. 3 in all major polls.

2007 - Although not selected for the national championship game, the 'Dawgs finished 11-2 with a No. 2 final national ranking.

And some others that had a shot....

1976 - The SEC champion 'Dogs finished 10-1 in the regular season and went into the bowl games ranked fourth but had a shot by playing No. 1 Pitt in the Sugar Bowl. But the Panthers, led by Heisman Trophy winner Tony Dorsett, defeated Georgia, 27-3, to claim the national crown.

1971 - Sophomore quarterback Andy Johnson led Georgia to nine straight victories before undefeated Auburn ended the 'Dogs hopes of a national title with a 35-20 victory in Athens. Despite the loss, Georgia still finished 11-1 by beating Georgia Tech in the final regular season game and defeating North Carolina in the Gator Bowl.

1966 - Georgia soundly defeated SMU in the Cotton Bowl but could not overcome a single regular season defeat to Miami by a single point as the 'Dogs finished the season 10-1 and ranked No. 4.





GEOR

2015 GEORGIA BULLDOGS



By Percentage

		•		_					
		Overall					Bowls		
	Years	Won	Lost	Tied	Pct.	\mathbf{W}	L	T	Games
 Notre Dame 	126	882	310	42	.732	17	17	0	1,234
Michigan	135	915	328	36	.729	20	23	0	1,279
3. Boise State (1996)	46	408	155	2	.724	10	5	0	565
4. Ohio State	125	863	319	53	.721	21	24	0	1,234
Oklahoma	120	850	317	53	.718	28	19	1	1,220
6. Alabama	120	850	323	43	.716	35	24	3	1,218
7. Texas	122	881	346	33	.712	27	24	2	1,260
Southern California	121	805	327	54	.702	34	17	0	1,186
Nebraska	125	874	361	40	.701	25	26	0	1,275
10. Penn State	128	849	376	41	.687	28	15	2	1,266
11. Tennessee	118	811	367	53	.680	26	24	0	1,231
12. Florida State	68	512	238	17	.679	26	14	2	767
13. LSU	121	761	401	47	.649	23	22	1	1,209
14. GEORGIA	121	777	410	54	.648	28	19	3	1,241
15. Miami (Fla.)	89	596	342	19	.633	18	18	0	957
16. Auburn	122	734	421	47	.630	22	15	2	1,202
17. Florida	108	691	400	40	.629	21	20	0	1,131
19. Arizona State	102	589	368	24	.613	14	13	1	981
21. Washington	125	696	434	50	.611	16	17	1	1,180
18. Virginia Tech	121	711	452	46	.607	11	16	0	1,209
20. Miami (Ohio)	126	670	432	44	.604	7	3	0	1,146
						<u>'</u>			1 7

By Victories

	•	
	School	Wins
1.	Michigan	915
2.	Notre Dame	
3.	Texas	881
4.	Nebraska	874
5.	Ohio State	863
6.	Alabama	850
	Oklahoma	850
8.	Penn State	849
9.	Tennessee	811
10.	Southern California	805
11.	GEORGIA	777
12.	LSU	761
13.	Auburn	734
14.	West Virginia	719
16.	Georgia Tech	711
17.	Texas A&M	
15.	Syracuse	708
18.	Pittsburgh	
	Washington	
20.	Arkansas	694

Georgia's Milestone Victories

Win#	Score	Opponent	Date	Site
1	50-0	Mercer	Jan. 30, 1892	Athens
100	27-7	Furman	Oct. 8, 1921	Athens
150	12-6	Georgia Tech	Dec. 7, 1929	Athens
169	26-13	Tulane	Oct. 7, 1933	Athens
200	20-0	The Citadel	Sept. 27, 1938	Athens
205	26-0	The Citadel	Sept. 30, 1939	Athens
250	27-21	Miami	Oct. 5, 1945	Miami
300	21-16	Tulane	Sept. 27, 1952	New Orleans
350	30-21	Auburn	Nov. 17, 1962	Auburn
355	7-0	Vanderbilt	Sept. 26, 1964	Nashville
400	19-3	Kentucky	Oct. 24, 1970	Lexington
450	41-27	Florida	Nov. 6, 1976	Jacksonville
484	17-10	Notre Dame	Jan. 1, 1981	New Orleans
500	27-13	Vanderbilt	Oct. 16, 1982	Athens
550	36-12	Ole Miss	Oct. 1, 1988	Athens
600	12-3	Kentucky	Oct. 21, 1995	Athens
650	31-28	Clemson	Aug. 31, 2002	Athens
700	37-15	Auburn	Nov. 11, 2006	Auburn
750	56-20	Fla. Atlantic	Sept. 15, 2012	Athens

Nation's Top Bowl Teams All-Time

		All Bowl	
Tea	m	Games	W - L - T
1.	Alabama	62	35-23-3
2.	Texas	53	27-24-2
3.	Nebraska	51	25-26-0
5.	Southern Cal	51	34-17-0
	Tennessee	50	26-24-0
6.	GEORGIA	50	28-19-3
7.	Oklahoma	48	28-19-1
8.	LSU	46	23-22-1
9.	Penn State	45	28-15-2
	Ohio State	45	21-24-0
11.	Michigan	43	20-23-0

UGA'S CONFERENCE CHAMPIONS

	O	vera	11	5	SEC		Poi	ints		
Year	\mathbf{W}	\mathbf{L}	T	W	\mathbf{L}	T	Ga.	Opp.	Bowl Results	
1942	10	1	0	6	1	0	367	76	Rose - Georgia	9
									UCLA	0
1946	10	0	0	5	0	0	372	100	Sugar – Georgia	20
									N. Carolina	10
1948	9	1	0	6	0	0	278	100	Orange –Georgia	28
									Texas	41
1959	9	1	0	7	0	0	214	89	Orange –Georgia	14
									Missouri	0
1966	9	1	0	6	0	0	211	89	Cotton – Georgia	24
									SMU	9
1968	8	0	2	5	0	1	282	98	Sugar – Georgia	2
									Arkansas	16
1976	10	1	0	5	1	0	324	118	Sugar – Georgia	3
									Pittsburgh	27
1980	11	0	0	6	0	0	316	127	Sugar –Georgia	17
									Notre Dame	10
1981	10	1	0	6	0	0	352	98	Sugar – Georgia	20
									Pittsburgh	24
1982	11	0	0	6	0	0	315	133	Sugar – Georgia	23
									Penn State	27
2002	13	1	0	8	1	0	450	212	Sugar– Georgia	26
									Florida State	13
2005	10	3	0	6	2	0	384	213	Sugar – Georgia	35
ı			_						West Virginia	38

SEC TITLES BY TEAMS

SchoolChampionsh	nips
Alabama – 1933-'341-'37-'45-'53-'615-'64-'65-'666-'71	-
-'72-'73-'74-'75-'77-'78-'79-'817-'899-'92-'99-'09-'12-'14	24
Tennessee – 1938-'392-'40-'463-'514-'56-'67-'69-'85-'899	
-'90-'97-'98	13
GEORGIA – 1942-'463-'48-'59-'666-'68-'76-'80-'817-'82-'02-'05.	12
LSU – 1935-'36-'58-'615-'70-'86-'888 -'01-'03-'07-'11	11
Florida – 1991-'93-'94-'95-'96-'00-'06-'08	8
Auburn – 1957-'83-'87-'888-'899-'04-'10-'13	8
Mississippi – 1947-'54-'55-'60-'62-'63	
Mississippi State – 1941	
Kentucky – 1950	1

- 1 Alabama and Tulane tied (1934)
- 2 Tennessee, Ga. Tech and Tulane tied (1939)
- 3 Georgia and Tennessee tied (1946)
- 4 Tennessee and Georgia Tech tied (1951)
- 5 Alabama and LSU tied (1961)
- 6 Alabama and Georgia tied (1966)
- 7 Alabama and Georgia tied (1981)
- 8 Auburn and LSU tied (1988)
- 9 Alabama, Auburn and Tennessee tied (1989)

	1
K 1	

	\sim	
1941	AP	Rec.
Nov. 17	20	6-1-1
Nov. 24	20	7-1-1
Dec. 1 (Final)	14	8-1-1
1942	AP	Rec.
Oct. 12	2	4-0-0
Oct. 19	2	5-0-0
Oct. 26	2	6-0-0
Nov. 2	1 1	7-0-0 8-0-0
Nov. 9 Nov. 16	1	9-0-0
Nov. 23	5	9-1-0
#Nov. 30 (Final)	2	10-1-0
1943	AP	Rec.
Oct. 11	20	3-1-0
1945	AP	Rec.
Oct. 15	12	4-0-0
Nov. 18	18	8-2-0
1946	AP	Rec.
Oct. 7	8	2-0-0
Oct. 14	8	3-0-0
Oct. 21	7 5	4-0-0
Oct. 28 Nov. 4	3	5-0-0 6-0-0
Nov. 11	3	7-0-0
Nov. 18	3	8-0-0
Nov. 25	3	9-0-0
Dec. 2 (Final)	3	10-0-0
1947 Oct. 6	AP 9	Rec. 2-1-0
1040	4 D	
1948 Oct. 11	AP 16	Rec. 2-1-0
Oct. 25	18	4-1-0
Nov. 1	13	5-1-0
Nov. 8	13	6-1-0
Nov. 15	11	7-1-0
Nov. 22 Nov. 29	12 8	8-1-0 9-1-0
1101.25		
1951 Oct. 1	AP 13	Rec. 2-0-0
1952	AP	Rec.
Oct. 6	19	3-0-0
1953 Sept. 28	AP 18	Rec. 2-0-0
1954	AP	Rec.
Nov. 8	20	6-1-1
1959	AP	Rec.
Sept. 21	17 13	1-0-0
Sept. 28 Oct. 26	14	2-0-0 5-1-0
Nov. 2	11	6-1-0
Nov. 9	12	7-1-0
Nov. 16	6	8-1-0
Nov. 23 Nov. 30	6 5	8-1-0 9-1-0
Dec. 7 (Final)	5	9-1-0
1000	4 D	_
1960 Pres.	AP 13	Rec. 0-0-0
*1965	AP	Rec.
Sept. 27	10	2-0-0
Oct. 4	4	3-0-0
Oct. 11 Oct. 18	5 10	4-0-0 4-1-0
Oct. 16	10	 1-0
*1966	AP	Rec.
Nov. 7	9	7-1-0
Nov. 14 Nov. 21	9 7	8-1-0 8-1-0
Nov. 28	4	9-1-0
Dec. 5 (Final)	4	9-1-0

*1967 Pres. Sept. 18 Sept. 25 Oct. 2 Oct. 9 Oct. 16 Oct. 23 Oct. 30	AP 6 7 5 5 3 8 6 5	Rec. 0-0-0 0-0-0 1-0-0 2-0-0 3-0-0 3-1-0 4-1-0 5-1-0
1968 Sept. 16 Sept. 30 Oct. 7 Oct. 14 Oct. 21 Oct. 28 Nov. 4 Nov. 11 Nov. 18 Nov. 25 Dec. 2 Final	AP 18 16 17 10 8 7 9 5 5 4 4 8	Rec. 0-0-1 1-0-1 2-0-1 3-0-1 4-0-1 5-0-1 5-0-2 6-0-2 7-0-2 8-0-2 8-1-2
Pres. Sept. 22 Sept. 29 Oct. 6 Oct. 13 Oct. 20 Oct. 27 Nov. 3 Nov. 10	AP 8 7 7 6 14 13 11 16 16	Rec. 0-0-0 1-0-0 2-0-0 3-0-0 3-1-0 4-1-0 5-1-0 5-2-0 5-2-0
1970 Sept. 14	AP 19	Rec. 0-0-0
Pres. Sept. 13 Sept. 20 Sept. 27 Oct. 4 Oct. 11 Oct. 18 Oct. 25 Nov. 1 Nov. 8 Nov. 15 Nov. 22 Nov. 29 Dec. 6 Final	AP 18 11 14 11 10 8 8 7 7 7 7 8 7 7	Rec. 0-0-0 1-0-0 2-0-0 3-0-0 4-0-0 5-0-0 6-0-0 7-0-0 8-0-0 9-1-0 9-1-0 10-1-0 11-1-0
1972 Pres. Sept. 11 Sept. 18	AP 17 16 16	Rec. 0-0-0 0-0-0 1-0-0
1975 Nov. 10 Nov. 17 Nov. 24 Dec. 1 Final	AP 20 15 15 12 19	Rec. 7-2-0 8-2-0 8-2-0 9-2-0 9-3-0
Pres. Sept. 13 Sept. 20 Sept. 27 Oct. 4 Oct. 11 Oct. 18 Oct. 25 Nov. 1 Nov. 8 Nov. 15 Nov. 22 Nov. 29 Final	AP 16 9 7 6 4 11 10 7 7 7 6 4 5 10	Rec. 0-0-0 1-0-0 2-0-0 3-0-0 4-0-0 4-1-0 5-1-0 6-1-0 7-1-0 8-1-0 9-1-0 10-1-0 10-2-0

1977 Pre-season Sept. 12	AP 19 17	Rec. 0-0-0 1-0-0
1978 Sept. 25 Oct. 16 Oct. 23 Oct. 30 Nov. 6 Nov. 13 Nov. 20 Nov. 27 Dec. 4 Final	AP 19 18 16 13 11 8 12 11 11	Rec. 2-0-0 4-1-0 5-1-0 6-1-0 8-1-1 8-1-1 9-1-1 9-2-1
1979 Pres. Sept. 10	AP 11 12	Rec. 0-0-0 0-0-0
Pres. Sept. 8 Sept. 15 Sept. 22 Sept. 29 Oct. 6 Oct. 13 Oct. 20 Oct. 27 Nov. 3 Nov. 10 Nov. 17 Nov. 24 Dec. 1 Dec. 8 Final	AP 16 12 10 10 8 6 5 4 2 1 1 1 1	Rec. 0-0-0 1-0-0 2-0-0 3-0-0 4-0-0 4-0-0 5-0-0 6-0-0 7-0-0 8-0-0 9-0-0 110-0-0 11-0-0 11-0-0
Pres. Sept. 7 Sept. 14 Sept. 21 Sept. 28 Oct. 5 Oct. 12 Oct. 19 Oct. 26 Nov. 2 Nov. 9 Nov. 16 Nov. 23 Nov. 30 Dec. 6 Final	AP 10 6 4 17 13 11 9 7 5 4 4 4 3 3 2 2 6	Rec. 0-0-0 1-0-0 2-0-0 2-1-0 3-1-0 3-1-0 3-1-0 4-1-0 5-1-0 6-1-0 7-1-0 8-1-0 9-1-0 9-1-0 10-1-0 10-2-0
Pres. Sept. 6 Sept. 13 Sept. 20 Sept. 27 Oct. 4 Oct. 11 Oct. 18 Oct. 25 Nov. 1 Nov. 8 Nov. 15 Nov. 22 Nov. 29 Dec. 6 Final	AP 7 6 7 7 6 5 4 3 3 1 1 1 1 4	Rec. 0-0-0 1-0-0 2-0-0 2-0-0 3-0-0 4-0-0 5-0-0 6-0-0 7-0-0 8-0-0 10-0-0 11-0-0 11-1-0
1983 Pres. Sept. 5 Sept. 12 Sept. 19 Sept. 26 Oct. 3 Oct. 10	AP 15 10 11 14 11 11 8	Rec. 0-0-0 1-0-0 1-0-0 1-0-1 2-0-1 3-0-1 4-0-1

Week Oct. 17 Oct. 24 Oct. 31 Nov. 7 Nov. 14 Nov. 21 Nov. 28 Dec. 5	AP 7 6 4 7 7 7 7 4	Rec. 5-0-1 6-0-1 7-0-1 8-0-1 8-1-1 9-1-1 10-1-1	
1984 Sept. 18 Sept. 26 Oct. 2 Oct. 10 Oct. 16 Oct. 24 Oct. 30 Nov. 7 Nov. 13 Nov. 21 Nov. 29	AP 20 12 20 15 14 13 8 8 15 20 18	Rec. 1-0-0 2-0-0 2-1-0 3-1-0 4-1-0 5-1-0 6-1-0 7-1-0 7-2-0 7-3-0 7-3-0	
1985 Oct. 1 Oct. 8 Oct. 15 Oct. 29 Nov. 6 Nov. 12 Nov. 20 Nov. 26	AP 18 18 16 18 17 12 20 20	Rec. 3-1-0 3-1-0 4-1-0 5-1-1 6-1-1 7-1-1 7-2-1	
1986 Nov. 4 Nov. 18 Nov. 26 Dec. 2	AP 19 20 18 17	Rec. 6-2-0 7-3-0 7-3-0 8-3-0	
Pres. Sept. 9 Sept. 16 Sept. 22 Sept. 30 Oct. 6 Oct. 14 Oct. 20 Oct. 28 Nov. 3 Nov. 11 Nov. 17 Nov. 25 Dec. 1 Dec. 9 Final	AP 20 20 18 20 20 16 18 12 10 8 14 14 15 13	Rec. 0-0-0 1-0-0 2-0-0 2-1-0 4-1-0 4-1-0 4-2-0 5-2-0 6-2-0 7-3-0 7-3-0 7-3-0 8-3-0 9-3-0	
1988 Pres. Aug. 30 Sept. 6 Sept. 13 Sept. 19 Sept. 27 Oct. 4 Oct. 11 Oct. 18 Oct. 25 Nov. 1 Nov. 8 Nov. 15 Nov. 22 Nov. 29 Dec. 6 Final	AP 12 12 8 7 6 15 15 13 11 18 19 17 20 20 19 19	Rec. 0-0-0 0-0-0 1-0-0 2-0-0 3-0-0 3-1-0 5-1-0 5-1-0 5-2-0 6-2-0 7-3-0 7-3-0 8-3-0 9-3-0	
1989 Sept. 26	AP 23	USAT/ CNN —	Rec 2-0-
1991 Sept. 9	AP —	USAT/ CNN 25	Red 2-0-

1998 Sept. 6 Sept. 13 Sept. 20 Sept. 27 Oct. 4 Oct. 11 Oct. 18 Oct. 25 Nov. 2 Nov. 9 Nov. 15 Nov. 23 Nov. 30 Dec. 7 Final	1997 Sept. 14 Sept. 21 Sept. 28 Oct. 5 Oct. 12 Oct. 19 Oct. 26 Nov. 2 Nov. 9 Nov. 16 Nov. 23 Nov. 30 Dec. 7 Final	1994 Pres. Sept. 5 1995 Sept. 4 Sept. 11 Sept. 18	1993 Pres. Aug. 30	1992 Pres. Aug. 31 Sept. 8 Sept. 14 Sept. 21 Sept. 28 Oct. 5 Oct. 12 Oct. 19 Oct. 26 Nov. 2 Nov. 9 Nov. 16 Nov. 23 Nov. 30 Dec. 7 Final	Sept. 16 Oct. 7 Oct. 14 Oct. 21 Oct. 29 Nov. 5 Nov. 18 Nov. 25 Dec. 2 Final
AP 15 12 13 12 7 13 11 11 19 17 14 12 19 19 14	AP 25 19 18 13 19 16 14 9 7 13 14 13 12 10	AP	AP 13 14	AP 14 14 14 19 18 16 12 10 7 7 7 15 12 10 9 8 8 8	25 22 17 24 22 23 24 25 24 17
ESPN/ USAT 13 12 12 12 7 14 11 11 18 18 15 12 19 19	ESPN/ USAT 25 20 19 15 21 18 15 9 7 14 14 13 11	24 22 24 23 18	USAT/ CNN 13 13	USAT/ CNN 16 15 15 23 18 16 13 11 8 8 13 12 10 7 8 8 8	22 22 17 — 22 23 — — 25 19
Rec. 1-0 2-0 3-0 3-0 4-0 4-1 5-1 6-2 6-2 7-2 8-2 8-3 9-3	Rec. 2-0-0 3-0-0 3-0-0 4-0-0 4-1-0 5-1-0 6-1-0 7-1-0 7-2-0 8-2-0 9-2-0 10-2-0	Rec. 0-0-0 1-0-0 1-0-0 1-1-0 2-1-0	Rec. 0-0-0 0-0-0	Rec. 0-0-0 0-0-0 1-0-0 1-1-0 2-1-0 3-1-0 4-1-0 5-1-0 6-1-0 7-2-0 8-2-0 8-2-0 9-2-0 10-2-0	2-0-0 4-1-0 5-1-0 5-2-0 6-2-0 7-3-0 7-3-0 8-3-0 9-3-0
	LLDOGS NN	RGIA BU	15 GEOI	20	





POLL HISTORY



		®						
			ESPN/		Sept. 7	8	8	2-0
	1999	AP	USAT	Rec.	Sept. 14	7	7	3-0
	Pres.	14	13	0-0	Sept. 21	12	12	3-1
	Aug. 29	12	13	0-0	Sept. 28	11	12	3-1
	Sept. 5	12	12	1-0	Oct. 5	5 4	8 5	4-1 5-1
	Sept. 12	11 11	11 9	2-0 2-0	Oct. 12 Oct. 19	4	5	6-1
	Sept. 19 Sept. 26	10	11	3-0	Oct. 19	4	4	7-1
	Oct. 3	10	9	4-0	Nov. 2	9	9	7-2
	Oct. 10	14	14	4-1	Nov. 9	7	6	7-2
	Oct. 17	14	14	5-1	Nov. 16	6	6	8-2
	Oct. 24	10	10	6-1	Nov. 23	5	5	9-2
	Oct. 31	14	16	6-2	Nov. 30	5	5	10-2
	Nov. 7	14	16	6-2	Dec. 7	11	11	10-3
	Nov. 14 Nov. 21	21 16	23 21	6-3 7-3	Final	7	6	11-3
	Nov. 28	21	24	7-4			ESPN/	
	Dec. 5	21	23	7-4	2004	AP	USAT	Rec.
	Final	16	16	8-4	Pres.	3	4	0-0
			ESPN/	_	Aug. 30	NR	4	0-0
	2000	AP	USAT	Rec.	Sept. 5 Sept. 12	3	3	1-0 2-0
	Pres.	10	11	0-0	Sept. 12 Sept. 19	3	3	3-0
	Sept. 4	9	10	1-0	Sept. 26	3	3	3-0
	Sept. 11	23	22	1-1	Oct. 3	3	3	4-0
	Sept. 18	24	24	1-1	Oct. 10	12	8	4-1
	Sept. 25	25	24	2-1	Oct. 17	10	6	5-1
	Oct. 2	19	19 13	3-1	Oct. 24	10	7	6-1
	Oct. 9 Oct. 16	14 12	12	4-1 5-1	Oct. 31	8	5	7-1
U	Oct. 10	13	12	6-1	Nov. 7 Nov. 14	8 11	5 10	8-1 8-2
U	Oct. 30	17	17	6-2	Nov. 14 Nov. 21	8	7	8-2
Ŏ	Nov. 6	14	13	6-2	Nov. 28	8	7	9-2
	Nov. 13	22	21	6-3	Dec. 5	8	7	9-2
	Nov. 20	19	18	7-3	Final	7	6	10-2
BULLDOGS	Nov. 27	24	24	7-4 7-4	_		ESPN/	_
	Dec. 3 Final	24 20	24 17	7-4 8-4	2005	AP	USAT	Rec.
	1 IIIai	20	17	_ 0-4	Pres.	13	13	0-0
20			ESPN/		Sept. 6	9	9	1-0
	2001	AP	USAT	Rec.	Sept. 11	7	6	2-0
4	Pres.	NR	NR 24	0-0	Sept. 18	7	6	3-0
	Sept. 2 Sept. 9	25 NR	NR	1-0 1-1	Sept. 25	7	6	4-0
U	Sept. 16	NR	NR	1-1	Oct. 2	5 5	4 4	4-0 5-0
EORGIA	Sept. 23	NR	NR	1-1	Oct. 9 Oct. 16	4	4	6-0
	Sept. 30	NR	NR	2-1	Oct. 10	4	4	7-0
	Oct. 7	19	NR	3-1	Oct. 30	11	10	7-1
Щ	Oct. 14	17	19	4-1	Nov. 6	9	9	7-1
U	Oct. 21 Oct. 28	15 18	16 23	5-1 5-2	Nov. 13	14	14	7-2
10	Nov. 4	19	21	5-2	Nov. 20	13	13	8-2
J	Nov. 11	23	NR	5-3	Nov. 27	13	13	9-2
2	Nov. 18	19	23	6-3	Dec. 4 Final	8 10	8 10	10-2 10-3
7	Nov. 25	16	19	7-3		10		•
•	Dec. 2	16	18	8-3			ESPN/	
201	Dec. 9 Final	16 22	19 25	8-3 8-4	2006	AP	USAT	Rec.
	1 IIIai		23	- 0-4	Pres. Sept. 5	15 12	14 11	0-0 1-0
			ESPN/		Sept. 10	10	9	2-0
	2002	AP	USAT	Rec.	Sept. 17	9	7	3-0
	Pres. Aug. 26	8 8	11 12	0-0 0-0	Sept. 24	10	9	4-0
	Sept. 2	8 10	12	0-0 1-0	Oct. 1	10	9	5-0
	Sept. 8	9	10	1-0	Oct. 8	16	14	5-1
	Sept. 15	8	8	2-0	Oct. 15	NR	24 ND	5-2
	Sept. 22	8	7	3-0	Oct. 22 Oct. 29	NR NR	NR NR	6-2 6-3
	Sept. 29	7	6	4-0	Nov. 5	NR	NR	6-4
	Oct. 6	6	6	5-0	Nov. 12	NR	NR	7-4
	Oct. 13	5 5	5 5	6-0 7-0	Nov. 19	NR	NR	7-4
	Oct. 20 Oct. 27	5	5	7-0 8-0	Nov. 26	NR	NR	8-4
	Nov. 3	7	8	8-1	Dec. 3	NR	NR	8-4
	Nov. 10	7	7	9-1	Final	23	NR	9-4
	Nov. 17	6	6	10-1			ESPN/	
	Nov. 24	5	5	10-1	2007	AP	USAT	Rec.
	Dec. 1	4	4	11-1	Pres.	13	13	0-0
	Dec. 8	4	4 3	12-1	Sept. 4	11	12	1-0
	Final	3	3	13-1	Sept. 9	23	25	1-1
			ESPN/		Sept. 16	22	21	2-1
	2003	AP	USAT	Rec.	Sept. 23 Sept. 30	15 12	16 11	3-1 4-1
	Pres.	11	9	0-0	Oct. 7	24	23	4-1
	Sept. 1	8	8	1-0	JJ. 1	27	20	1.2

CEORCI	A'C EINIAL DOLL E	ANKINGS
	A'S FINAL POLL F	KANKINGS
Associated Press	2004 — 7th	CNN/USA Today
1941 — 14th	2005 — 10th	1987 — 13th
#1942 — 2nd	2006 — 23rd	1988 — 16th
1945 — 18th	2007 — 2nd	1991 — 19th
1946 — 3rd	2008 — 13th	1992 — 8th
1948 — 8th	2011 — 19th	
1959 — 5th	2012 — 5th	ESPN/USA Today
1966 — 4th	2014 — 9th	1997 — 10th
1968 — 8th		1998 — 14th
1971 — 7th	United Press Int'l.	1999 — 16th
1975 — 19th	1959 — 5th	2000 — 17th
1976 — 10th	1965 — 15th	2001 — 25th
1978 — 16th	1966 — 4th	2002 — 3rd
1980 — 1st	1967 — 18th	2003 — 6th
1981 — 6th	1968 — 4th	2004— 6th
1982 — 4th	1971 — 8th	2005 — 10th
1983 — 4th	1975 — 19th	2007— 3rd
1987 — 13th	1976 — 10th	2008 — 10th
1988 — 15th	1978 — 15th	2011 — 20th
1991 — 17th	1980 — 1st	2012 — 4th
1992 — 8th	1981 — 5th	2014 — 9th
1997 — 10th	1982 — 4th	
1998 — 14th	1983 — 4th	FWAA (*2000-06)
1999 — 16th	1987 — 14th	2002 — 3rd
2000 — 20th	1988 — 15th	2003 — 6th
2001 — 22th	UPI began in 1950 and USA Today	2004 — 6th
2002 — 3rd	took over in 1987.	2005 — 9th
2003 — 7th		*discontinued
AP=Associated Press FWAA=GRANTLAND RIG (FOOTBALL WRITERS AS #UGA RANKED #1 IN MC	CE SUPER 16 POLL SN. OF AMERICA)	SPN / USA TODAY
4 21 20 5-2	Dec 6 NR NR 7.5	5 Oct 21 13 12

Oct. 14	21	20	5-2	Dec. 6	NR	NR	7-5	Oct. 21	13	12	6-1
Oct. 21	20	19	5-2	Final	NR	NR	8-5	Oct. 28	12	11	7-1
Oct. 28	10	10	6-2	_			-	Nov. 4	7	6	8-1
Nov. 4	10	10	7-2	2010	AP	USAT	Rec.	Nov. 11	5	5	9-1
Nov. 11	8	9	8-2	Pres.	23	21	0-0	Nov. 18	5	4	10-1
Nov. 18	6	7	9-2	Sept. 4	21	21	1-0	Nov. 25	3	3	11-1
Nov. 24	4	4	10-2	Sept. 11	22	19	1-1	Dec. 2	5	6	11-2
Dec. 2	4	4	10-2	Sept. 18	NR	NR	1-2	Final	5	4	12-2
Final	2	3	11-2	Sept. 25	NR	NR	1-3	l —			
_		ECDNI	_	Oct. 2	NR	NR	1-4	2013	AP	USAT	Rec.
2000	A D	ESPN/	D	Oct. 9	NR	NR	2-4	Pres.	5	5	0-0
2008	AP	USAT	Rec.	Oct. 16	NR	NR	3-4	Sept. 1	11	12	0-1
Pres.	1	1	0-0	Oct. 23	NR	NR	4-4	Sept. 9	9	10	1-1
Aug. 31	2	2	1-0	Oct. 30	NR	NR	4-5	Sept. 15	9	10	1-1
Sept. 7	2	2	2-0	Nov. 6	NR	NR	5-5	Sept. 22	9	10	2-1
Sept. 14	3	3	3-0	Nov. 13	NR	NR	5-6	Sept. 29	6	6	3-1
Sept. 21	3	3	4-0	Nov. 27	NR	NR	6-6	Oct. 7	7	7	4-1
Sept. 28	11	10	4-1	Dec. 31	NR	NR	6-7	Oct. 13	15	16	4-2
Oct. 5	10	10	5-1				-	Oct. 20	NR	NR	4-3
Oct. 12	10	9	6-1	2011	AP	USAT	Rec.	Oct. 27	NR	NR	4-3
Oct. 19	9	9	7-1	Pres.			0-0	Nov. 3	NR	NR	5-3
Oct. 26	8	8	7-1	Sept. 3	19	22	0-1	Nov. 10	25	25	6-3
Nov. 2	14	14	7-2	Sept. 10	NR	NR	0-2	Nov. 17	NR	NR	6-4
Nov. 9	13	12	8-2	Sept. 17	NR	NR	1-2	Nov. 24	NR	NR	7-4
Nov. 16	13	13	9-2	Sept. 24	NR	NR	2-2	Dec. 1	25	NR	8-4
Nov. 23	13	13	9-2	Oct. 1	NR	NR	3-2	Dec. 8	23	24	8-4
Nov. 30	17	19	9-3	Oct. 8	NR	NR	4-2	Final	NR	NR	8-5
Dec. 8	16	17	9-3	Oct. 15	NR	NR	5-2	2014	A D	TICATE	
Final	13	10	10-3	Oct. 29	22	21	6-2	2014	AP 12	USAT 12	Rec.
		ESPN/	_	Nov. 5	18	20	7-2	Pres.	6	6	0-0 1-0
2009	AP	USAT	Rec.	Nov. 12	14	16	8-2	Aug. 31	6	6	1-0
Pres.	13	13	0-0	Nov. 19	13	15	9-2	Sept. 7		6 14	1-0
Sept. 6	21	21	0-0	Nov. 26	13	14	10-2	Sept. 14	13		2-1
Sept. 13	23	20	1-1	Dec. 3	12	14	10-3	Sept. 21	12	13	3-1
	21	20 17	2-1	Jan. 2	18	18	10-4	Sept. 28	13	12	
Sept. 20	18	17	3-1	Final	19	20	10-4	Oct. 5	13	10	4-1
Sept. 27 Oct. 4	NR	NR	3-1				•	Oct. 12	10	10	5-1
	NR	NR NR	3-2 3-3	2012	AP	USAT	Rec.	Oct. 19	9	9	6-1
Oct. 11				Pres.	6	6	0-0	Oct. 26	9	8	6-1
Oct. 18	NR	NR	4-3	Sept. 2	6	6	1-0	Nov. 2	17	17	6-2
Oct. 25	NR	NR	4-3	Sept. 9	7	7	2-0	Nov. 9	16	14	7-2
Nov. 1	NR	NR	4-4	Sept. 16	7	7	3-0	Nov. 16	9	10	8-2
Nov. 8	NR	NR	5-4	Sept. 23	5	6	4-0	Nov. 23	8	9	9-2
Nov. 15	NR	NR	6-4	Sept. 30	5	5	5-0	Dec. 30	15	15	9-3
Nov. 22	NR	NR	6-5	Oct. 7	5	5	5-1	Dec. 7	13	13	9-3
Nov. 29	NR	NR	7-5	Oct 14	12	14	5-1	Final	9	9	10-3





Year 1959	Team	Score	Site/Network	12-28-85	Arizona	13-13	Sun Bowl (N) CBS		All	I-Time	TV
01-01-60	Missouri	14-0	Orange Bowl (N) CBS	1986 09-20-86	Clemson	28-31	Athens (R) ABC				Record
1960 09-17-60	Alabama	6-21	Birmingham (N) ABC		S. Carolina Ole Miss	31-26 14-10	Columbia (N) ESPN Athens (N) WTBS	Netwo			nmes W-L-T
	Texas Tech	7-0	Sun Bowl (N) CBS	10-18-86 11-15-86	Vanderbilt Auburn	38-16 20-16	Athens (N) WTBS Auburn (N) ESPN	CBS ABC			79 45-33-1 74 45-27-2
1965 09-18-65	Alabama	18-17	Athens (N) ABC	11-29-86 12-23-86	Ga. Tech Boston Coll	31-24 24-27	Athens (N) WTBS Hall of Fame Bowl MIZ	NBC ESPN			3 1-1-1 66 35-30-1
1966 12-31-66	SMU	24- 9	Cotton Bowl (N) CBS	1987 09-19-87	Clemson	20-21	Clemson (N) CBS	ESPN2 ESPNU			28 22-6-0 2 2-0-0
1967 11-11-67	Florida	16-17	Jacksonville (R) ABC	10-10-87	LSU Kentucky	23-26 17-14	Athens (N) ESPN Athens (N) TBS	FOX Sp	orts South Ne	ıt	2 1-1-0 9 7-2-0
11-25-67	Ga. Tech	21-14	Atlanta (N) ABC	11-07-87		23-10	Jacksonville (N) TBS	Jefferson		,,	25 22-3-0
12-16-67 1968	N.C. State	7-14	Liberty Bowl (N) ABC	11-14-87		11-27	Athens (N) ESPN	Lincoln l	Financial		5 4-1-0
	Tennessee	17-17	Knoxville (N) ABC	11-28-87	Ga. Tech Arkansas	30-16 20-17	Atlanta (N) ESPN Liberty Bowl (Raycom)	Mizlou			4 1-3-0 4 4-0-0
	Ole Miss	21-7	Athens (R) ABC	1988	7 H Kansas	20-17	Liberty Bowl (Raycolli)	Raycom SEC Net	work		5 4-1
1969	Arkansas	2-16	Sugar Bowl (N) NBC	09-03-88	Tennessee	28-17	Athens (N) ESPN	SECN (a	lso SEC TV)		9 8-1-0
11-08-69		13-13	Jacksonville (R) ABC		S. Carolina Kentucky	10-23 10-16	Columbia (N) TBS Lexington (N) TBS	CSS WTBS			3 3-0-0 25 16-9-0
	Nebraska	6-45	Sun Bowl (N) CBS	11-05-88		26-3	Jacksonville (N) TBS	WAGA/\	WIS TV		2 2-0-0
1970 10-31-70	S.Carolina	52-34	Athens (R) ABC	11-12-88	Auburn	10-20	Auburn (N) CBS	WSB TV	' Atlanta		3 3-0-0
11-07-70	Florida	17-24	Jacksonville (R) ABC	11-26-88	Ga. Tech Mich. State	24- 3 34-27	Athens (N) TBS Gator Bowl (N) ESPN	Total TV	Appearance	es	349 225-119-5
11-14-70 1971	Auburn	31-17	Auburn (R) ABC	1989	when state	54-27	Gator Bowl (14) ESI 14				since 1959 - 349
11-06-71	Florida	49-7	Jacksonville (R) ABC	09-16-89	Baylor	15-3	Athens (N) TBS				N-225, L-119, T-5
11-25-71	Ga. Tech	28-24	Atlanta (N) ABC		Tennessee	14-17	Knoxville (N) ESPN				231; Total Region- Local Appearances 5
12-31-71 1972	N. Carolina	7-3	Gator Bowl (N) NBC	11-11-89	Ole Miss Florida	13-17 17-10	Oxford (N) TBS Jacksonville (N) TBS	а дрре	arances	105, Iotai	Local Appearances 5
09-23-72	Tulane	13-24	New Orleans (R) ABC	11-18-89		3-20	Athens (N) WTBS	09-21-96	Texas Tech	15-12	Athens (N) ESPN2
11-18-72		10-27	Auburn (R) ABC		Syracuse	18-19	Peach Bowl (N) ABC	10-05-96	Miss. St.	38-19	Starkville (N) ESPN2
11-11-72 1973	Florida	10- 7	Jacksonville (R) ABC	1990 09-22-90	Alabama	17-16	Athens (N) CBS		Tennessee Vanderbilt	17-29 13- 2	Athens (N) ESPN
11-10-73		10-11	Jacksonville (R) ABC		Ole Miss	12-28	Athens (N) WTBS	11-02-96		7-47	Athens (R) Jeff. Pilot Jacksonville (R) CBS
	Maryland	17-16	Peach Bowl (N) MIZ	11-10-90		7-38	Jacksonville (N) TBS	11-16-96			Auburn (R) CBS
1974 12-20-74	M. of Ohio	10-21	Tangerine Bowl (N) MIZ	11-17-90 12-01-90		10-33 23-40	Auburn (N) ESPN Athens (N) WTBS	11-23-96 11-30-96		27-31 19-10	Athens (R) Jeff. Pilot Athens (R) CBS
1975 11-08-75	Florida	10- 7	Jacksonville (N) ABC	1991	r or i	21.10	1.1 (D) 1.DG	1997			
11-15-75		28-13	Athens (R) ABC	09-07-91	LSU Alabama	31-10 0-10	Athens (R) ABC Tuscaloosa (R) ABC		S. Carolina Tennessee	31-15 13-38	Athens (R) CBS Knoxville (R) CBS
11-27-75		42-26	Atlanta (N) ABC	10-05-91	Clemson	27-12	Athens (N) ESPN		Vanderbilt	34-13	Nashville (N) ESPN2
1976	Arkansas	10-31	Cotton Bowl (N) CBS		Mississippi	37-17 49-27	Oxford (R) Sports South	10-25-97		23-13	Athens (R) CBS
09-18-76	Clemson	41-0	Clemson (R) ABC	11-09-91	Kentucky Florida	13-45	Athens (N) TBS Jacksonville (N) ESPN	11-01-97 11-15-97		37-17 34-45	Jacksonville (R) CBS Athens (N) ESPN
11-06-76		41-27	Jacksonville (N) ABC	11-16-91	Auburn	37-27	Athens (N) WTBS		Ga. Tech	27-24	Atlanta (R) ABC
1977	Pittsburgh	3-27	Sugar Bowl (N) ABC	11-30-91	Ga. Tech Arkansas	18-15 24-15	Atlanta (R) JP Indep. Bowl (N) ABC		Wisconsin	33-6	Outback Bowl(N) ESPN
11-05-77	Florida	17-22	Jacksonville (N) ABC	1992	Aikaiisas	24-13	ilidep. bowl (N) ABC	1998	S. Carolina	17-3	Columbia (N) ESDN2
1978 09-16-78	Daylor	16-14	Athens (R) ABC		S. Carolina	28-6	Columbia (L)		Wyoming	16-9	Columbia (N), ESPN2 Athens (R) FOX SS
12-02-78		29-28	Athens (N) ABC	00 12 02	Tennessee	31-34	WAGA, WIS TV Athens (R) ABC	10-03-98	LŠU	28-27	Baton Rouge (N) ESPN
12-31-78	Stanford	22-25	Bluebonnet (N) M2LOU		Ole Miss	37-11	Athens (R) ABC		Tennessee Vanderbilt	3-22 31-6	Athens (R) CBS Athens (R) Jeff Pilot
1979 11-10-79	Florida	33-10	Jacksonville (R) ABC		Arkansas	27-3	Fayetteville (R) JP	10-24-98	Kentucky	28-26	Lexington (R) JP
11-24-79		16-3	Atlanta (R) ABC	10-17-92	Vanderbilt Florida	30-20 24-26	Athens (R) JP Jacksonville (R) ABC	10-31-98 11-14-98		7-38 28-17	Jacksonville (R) CBS Auburn (N) ESPN
1980	S.Carolina	13-10	Athens (N) ABC	11-14-92	Auburn	14-10	Auburn (R) ABC	11-28-98		19-21	Athens (N) CBS
11-01-80		26-21	Jacksonville (R) ABC		Ga. Tech Ohio State	31-17 21- 14	Athens (N) ESPN Citrus Bowl (N) ABC	12-31-98	Virginia	35-33	Atlanta (N)ESPN
01-01-81		17-10	Sugar Bowl (N) ABC	1993	Ollo State	21- 14	Citius Bowl (N) ABC	1999	C. C	24.0	Adlana (N) ECDNO
1981 10-17-81	Vanderbilt	53-21	Nashville (R) ABC	09-04-93	S. Carolina	21-23	Athens (R) Jeff. Pilot	09-11-99 10-2-99	S. Carolina LSU	24-9 23-22	Athens (N) ESPN2 Athens (R) Jeff Pilot
11-07-81	Florida	26-21	Jacksonville (N) ABC		Tennessee Kentucky	6-38	Knoxville (N) ESPN	10-11-99	Tennessee	20-37	Knoxville (N) ESPN
12-05-81	Ga. Tech Pittsburgh	44-7 20-24	Atlanta (N) ABC	10-23-93		33-28 26-33	Athens (R) Jeff. Pilot Jacksonville (R) ABC	10-23-99 10-30-99	Kentucky Florida	49-34 14-30	Athens (R) Jeff Pilot Jacksonville (N) CBS
1982	ı msourgii	20-24	Sugar Bowl (N) ABC	11-25-93	Ga. Tech	43-10	Atlanta (N) ABC	11-13-99	Auburn	21-38	Athens (N) ESPN2
09-06-82		13-7	Athens (N) ABC	1994	0.0 "	24.21	0.1 1: (1)	11-20-99 11-27-99		20-17	Oxford (N) ESPN 2
10-02-82 11-06-82		29-22 44- 0	Starkville (R) CBS Jacksonville (R) CBS	09-03-94	S. Carolina	24-21	Columbia (L) WAGA, WIS TV	11-27-99	Ga. Tech Purdue	48-51OT 28-25OT	Atlanta (R) ABC Outback Bowl(N) ESPN
	Penn State	23-27	Sugar Bowl (N) ABC	09-10-94	Tennessee	23-41	Athens (N) ESPN	2000			
1983	TICE A	10.0	4.1 AD 4.D.C		Alabama	28-29	Tuscaloosa (N) ESPN Athens (R) ABC		S. Carolina	10-21	Columbia(N) ESPN2
09-03-83 11-05-83		19- 8 10-9	Athens (N) ABC Jacksonville (R) CBS		Clemson Vanderbilt	40-14 30-43	Athens (R) Jeff Pilot	09-30-00	Arkansas Tennessee	38-7 21-10	Fayetteville (R) JP Athens (N) ESPN
11-12-83	Auburn	7-13	Athens (R) ABC	10-29-94	Flordia	14-52	Gainesville (N) ESPN		Kentucky	34-30	Lexington (R) JP
01-02-84 1984	Texas	10- 9	Cotton Bowl (N) CBS	11-12-94	Auburn Ga. Tech	23-23 48-10	Auburn (N) ESPN Athens (N) ESPN	10-28-00		23 -34	Jacksonville (R) CBS
10-06-84	Alabama	24-14	Birmingham (R) ABC	1995	Ga. Iccii	40-10	Athens (IV) ESI IV	11-11-00 11-18-00		26-29 OT 32-14	Auburn (N) ESPN Athens (N) ESPN2
10-13-84	Ole Miss	18-12	Athens (N) WTBS	09-02-95	S. Carolina	42-23	Athens (R) Jeff. Pilot	11-25-00	Ga. Tech	17-25	Athens (N) CBS
	Vanderbilt	62-35	Athens (N) WTBS		Tennessee	27-30	Knoxville (N) ESPN	12-24-00	Virginia	37-14	Oahu Bowl (N) ESPN
10-27-84	Kentucky Florida	37- 7 0-27	Lexington (N) WTBS Jacksonville (N) TBS		Alabama Vanderbilt	0-31 17-6	Athens (R) ABC Nashville (R) JP	2001	S. Carolina	9-14	Athens (N) ESPN
11-17-84	Auburn	12-21	Auburn (N) ESPN	10-21-95	Kentucky	12-3	Athens (R) JP	09-08-01		34-23	Athens (N) ESPN Athens (N) ESPN2
12-22-84 1985	Florida St.	17-17	Citrus Bowl (N) NBC	10-28-95 11-11-95		17-52 31-37	Athens (R) ABC Athens (N) ESPN	10-06-01	Tennessee	26-24	Knoxville (N) CBS
09-02-85		16-20	Athens (N) ABC	11-11-95		18-17	Atlanta (R) ABC	10-20-01 10-27-01	Kentucky Florida	43-29 10-24	Athens (R) Jeff Pilot Jacksonville (N) CBS
09-14-85	Baylor	17-14	Athens (N) WTBS	12-30-95		27-34	Atlanta (N) ESPN	11-10-01	Auburn	17-24	Athens (N) CBS
09-21-85 10-26-85	Clemson Kentucky	20-13 26- 6	Clemson (N) CBS Athens (N) WTBS	1996	Caratha 3.0	7.11	Advance (D) C (C) d	11-17-01		35-15	Oxford (R) Jeff Pilot
11-16-85	Auburn	10-24	Athens (R) ABC		Southern Miss S. Carolina	s 7-11 14-23	Athens (R) SportSouth Columbia (N) ESPN	11-24-01 12-28-01	Ga. Tech Boston Col.	31-17 16-20	Atlanta (N) ESPN Nashville (N) ESPN
11-30-85	Ga. Tech	16-20	Atlanta (N) WTBS	1.70	J. Janonina	0				=	() ===-





TELEVISION APPEARANCES



2002				10/28/06	Florida	14-21	Jacksonville (N) CBS	2011			
08-31-02		31-28	Athens (N) ESPN	11/11/06	Auburn	37-15	Auburn (R) LFS	9/3/11	Boise State	21-35	Atlanta (N) ESPN
	S. Carolina	13-7	Columbia (N) CBS	11/25/06	Ga. Tech	15-12	Athens (N) CBS	9/10/11	S. Carolina	42-45	Athens (N) ESPN
10-5-02	Alabama	27-25	Tuscaloosa (N) CBS	12/30/06	Virginia Tech	31-24	Chick-fil-A (N) ESPN	9/17/11	Coastal Car.	59-0	Athens (PPV)
	Tennessee	18-13	Athens (N) CBS	2007				9/24/11	Ole Miss	27-13	Oxford (R) SECN
	Vanderbilt	48-17	Athens (R) Jeff Pilot	09/01/07	Okla. State	35-14	Athens (N) ESPN2	10/1/11	Miss. State	24-10	Athens (R) FSSO
	Kentucky	52-24	Lexington (N) CBS		S. Carolina	12-16	Athens (N) ESPN2	10/8/11	Tennessee	20-12	Knoxville (N) ESPN2
11-02-02 11-09-02		13-20	Jacksonville (N) ESPN	09/22/07	Alabama 20	5-23(OT)	Tuscaloosa (N) ESPN	10/15/11	Vanderbilt	33-28	Nashville (R) FSSO
11-09-02		31-17 24-21	Athens (N) ESPN2 Auburn (N) CBS	10/06/07	Tennessee	14-35	Knoxville (N) CBS	10/29/11	Florida	24-20	Jacksonville (N) CBS
11-10-02		51-7	Athens (N) CBS	10/13/07	Vanderbilt	20-17	Nashville (N) ESPN2	11/5/11	N. Mexico St.		Athens (R) CSS
	Arkansas	30-3	Atlanta (N) CBS	10/27/07	Florida	42-30	Jacksonville (N) CBS		Auburn	45-7	Athens (N) CBS
	Florida St.	26-13	Sugar Bowl (N) ABC	11/10/07	Auburn	45-20	Athens (N) CBS	11/19/11	Kentucky	19-10	Athens (R) SECN
	r iorida 5t.	20-13	Sugai Bowi (N) ABC		Kentucky	24-13	Athens (R) LFS	11/26/11	Georgia Tech		Atlanta (N) ESPN
2003	CI	20.0	CI AD ADG	11/24/07	Ga. Tech	31-17	Atlanta (N) ABC	12/3/11	LSU Minh St 20	10-42	Atlanta (N) CBS
08-30-03		30-0	Clemson (N) ABC	01/01/08	Hawai'i	41-10	Sugar Bowl (N) Fox	1/2/12	Mich. St. 3	0-33 (O1)	Outback Bowl (N) ABC
	S Carolina	31-7	Athens (N) CBS	2008				2012			
09-20-03		10-17 37-23	Baton Rouge (N) CBS	09/6/08	Cent. Mich.	56-17	Athens (R) FSN	9/1/12	Buffalo	45-23	Athens (R) SECN
10-04-03	Tennessee	37-23 41-14	Athens (N)CBS Nashville (N) ESPN2	09/13/08	S. Carolina	14-7	Columbia (N) CBS	9/8/12	Missouri	41-20	Columbia (N) ESPN2
				09/20/08	Arizona St.	27-10	Tempe (N) ABC	9/15/12	Fla. Atlantic	56-20	Athens (R) CSS
11-01-03 11-15-03		13-16 26-7	Jacksonville (N) CBS Athens (N) CBS	09/27/08	Alabama	30-41	Athens (N) ESPN	9/22/12	Vanderbilt	48-3	Athens (N) ESPN2
	Kentucky	30-10	Athens (R) Jeff Pilot	10/11/08	Tennessee	26-14	Athens (N) CBS	9/29/12	Tennessee	51-44	Athens (N) CBS
11-22-03		34-17	Atlanta (N) ABC	10/18/08	Vanderbilt	24-14	Athens (R) Raycom	10/6/12	S. Carolina	7-35	Columbia (N), ESPN
12-06-03		13-34	Atlanta (N) CBS	10/25/08	LSU	52-38	Baton Rouge (N) CBS		Kentucky	29-24	Lexington (R) FSN
01-01-03		34-27	Citrus Bowl(N) ABC	11/1/08	Florida	10-49	Jacksonville (N) CBS	10/27/12 11/3/12	Ole Miss	17-9 37-10	Jacksonville (N) CBS
	1 didde	34-27	Citius Bowi(iv) / iBC	11/8/08	Kentucky	42-38	Lexington (R) Raycom	11/3/12		38-0	Athens (N) CBS Auburn (N) ESPN2
2004	0 0 4	40.00	Ad ONEGN	11/15/08	Auburn	17-13	Auburn (R) Raycom		Ga. South.	45-14	Athens (L) WSB TV
09-4-04 09/11/04	Ga. Southern S. Carolina	48-28	Athens (R)FSN	11/29/08	Ga. Tech	42-45	Athens (N) CBS	11/24/12	Georgia Tech		Athens (N) ESPN
10/02/04	LSU	20-16 45-16	Columbia (N) ESPN Athens (N) CBS	01/01/09	Mich. St.	24-12	Cap. One Bowl(N)ABC	12/1/12	Alabama	28-32	Atlanta (N) CBS
10/02/04	Tennessee	14-19	Athens (N) CBS	2009	0111	10.24	G.III	1/1/13	Nebraska	45-31	Cap. One Bowl (N) ABC
10/9/04	Vanderbilt	33-3	Athens (R) Jeff Pilot	09/5/09	Oklahoma St		Stillwater (R) ABC	2013	ricoraska	15 51	cup. One Bowl (14) / IBC
10/23/04	Arkansas	20-14	Little Rock (N)ESPN2	09/12/09 09/19/09	S. Carolina	41-37 52-41	Athens (N) ESPN2	8/31/13	Clemson	35-38	Clemson (N), ABC
10/30/04	Florida	31-24	Jacksonville (N)CBS	09/19/09	Arkansas	20-17	Fayetteville (N) ESPN	9/7/13	S. Carolina	41-30	Athens (N), ESPN
11/6/04	Kentucky	62-17	Lexington (R) JP	10/3/09	Arizona St LSU	13-20	Athens (N) ESPNU Athens (N) CBS	9/21/13	North Texas	45-21	Athens (R), SECN
11/13/04	Auburn	6-24	Auburn (N) CBS	10/3/09	Tennessee	19-45	Knoxville (R) SECN	9/21/13	LSU	44-41	Athens (N), CBS
11/27/04	Ga. Tech	19-13	Athens (N) CBS	10/17/09	Vanderbilt	34-10	Nashville (R) SECN	10/5/13	Tennessee 34		Knoxville (N), CBS
1/1/05	Wisconsin	24-21	Outback Bowl(N) ESPN	10/31/09	Florida	17-41	Jacksonville (N) CBS		Missouri	26-41	Athens (N), ESPN
2005				11/14/09	Auburn	31-24	Athens (N) ESPN2	10/19/13	Vanderbilt	27-31	Nashville (N), CBS
09/03/05	Boise State	48-13	Athens (N) ESPN	11/21/09	Kentucky	27-34	Athens (N) ESPN2	11/2/13	Florida	23-20	Jacksonville (N), CBS
09/10/05	S. Carolina	17-15	Athens (N) ESPN	11/28/09	Ga Tech	30-24	Atlanta (N) ABC	11/9/13	App. State	45-6	Athens (L), WSB TV
9/24/05	Miss. State	23-10	Starkville (N) ESPN	12/28/09	Texas A&M	44-20	Indep. Bowl (N) ESPN2	11/16/13		38-43	Auburn (N), CBS
10/8/05	Tennessee	27-14	Knoxville (N) CBS	2010			1 ()	11/23/13	Kentucky	59-17	Athens (N), ESPNU
10/15/05	Vanderbilt	34-17	Nashville (N) ESPN2	9/4/10	La. Lafayette	55.7	Athens (R) SECN	11/30/13	Georgia Tech 4	1-34 (OT)	Atlanta (N), ABC
10/22/05	Arkansas	23-20	Athens (R) Jeff Pilot	9/11/10	S. Carolina	6-17	Columbia (N) ESPN2	1/1/14	Nebraska	19-24	Jacksonville (N), ESPN2
10/29/05	Florida	10-14	Jacksonville (N) CBS	9/18/10	Arkansas	24-31	Athens (N) ESPN	2014			
11/12/05	Auburn	31-30	Auburn (N) ESPN	9/25/10	Miss. State	12-24	Starkville (R) Fox	8/30/14	Clemson	45-21	Athens (N), ESPN
11/19/05	Kentucky	45-13	Athens (R) Jeff Pilot	10/2/10	Colorado	27-29	Boulder (N) Fox	9/13/14	S. Carolina	35-38	Columbia (N), CBS
11/26/05	Ga. Tech	14-7	Atlanta (R) ABC	10/9/10	Tennessee	41-14	Athens (R) SECN	9/20/14	Troy	66-0	Athens (N), SECN
12/3/05	LSU	34-14	Atlanta (N) CBS	10/16/10	Vanderbilt	43-0	Athens (R) SECN	9/27/14	Tennessee	35-32	Athens (N), ESPN
1/2/06	W. Virginia	35-38	Atlanta (N) ABC	10/23/10	Kentucky	44-31	Lexington (R) CSS	10/4/14	Vanderbilt	44-17	Athens (N), SECN
2006				10/20/10	Florida 31-34		Jacksonville (N) CBS	10/11/14	Missouri	34-0	Columbia (N), CBS
09/02/06	Western Ky.	48-12	Athens (R) LFS	11/6/10	Idaho State	55-7	Athens (L) WSB TV	10/18/14	Arkansas	45-32	Little Rock (N) SECN
09/09/06	S. Carolina	18-0	Columbia (N) ESPN	11/13/10	Auburn	31-49	Auburn (N) CBS	11/1/14	Florida	20-38	Jacksonville (N), CBS
09/23/06	Colorado	14-13	Athens (R) LFS	11/27/10	Georgia Tech	42-34	Athens (N) ESPN	11/8/14	Kentucky	63-31	Lexington (N), ESPN
09/30/06	Ole Miss	14-9	Oxford (N) ESPN 2	12/31/10	Cent. Florida	6-10	Liberty Bowl (N) ESPN	11/15/14	Auburn	34-7	Athens (N), ESPN
10/07/06	m	33-51	Athens (N) ESPN					11/22/14	Charleston So	. 55-9	Athens (N), SECN
	Tennessee	33-31	Auleus (IV) ESFIV								
10/14/06	Vanderbilt	22-24	Athens (R) LFS						Ga. Tech 24 Louisville	1-30 (OT) 37-14	Athens (N), SECN Charlotte (N), ESPN

 $(N)\ National\ Appearance\ ;\ (R)\ Regional\ Appearance\ ;\ (L)\ Local\ TV$

ARTIFICIAL TURF GAMES

Georgia's record: 42-25-3

Data	0	C	18//1	Cita/Vanua
Date	Opponent			Site/Venue
11/4/67	Houston	15-14	L	Houston - Astrodome
9/14/68	Tennessee	17-17	T	Knoxville
12/20/69	Georgia	45-6	L	Sun Bowl-El Paso
10/16/71	Vanderbilt	24-0	W	Nashville
11/25/71	Ga.Tech	28-24	W	Atlanta
10/20/73	Vanderbilt	18-14	L	Nashville
11/3/73	Tennessee	35-31	W	Knoxville
12/1/73	Ga. Tech	10-3	W	Atlanta
9/27/75	S. Carolina	28-20	W	Columbia
10/11/75	Ole Miss	28-13	L	Oxford
11/27/75	Ga. Tech	42-46	W	Atlanta
1/1/76	Arkansas	31-10	L	Cotton Bowl - Dallas
10/9/76	Ole Miss	21-17	L	Oxford
1/1/77	Pittsburgh	27-3	L	New Orleans Superdome
9/24/77	S. Carolina	15-13	W	Columbia
10/1/77	Alabama	18-10	L	Tuscaloosa
10/15/77	Vanderbilt	24-13	W	Nashville
11/26/77	Ga. Tech	16-7	L	Atlanta
9/30/78	S. Carolina	27-10	L	Columbia
12/31/78	Stanford	25-22	L	Houston - Astrodome
10/6/79	Ole Miss	24-21	W	Oxford
10/20/79	Vanderbilt	31-10	W	Nashville

Doto	0	C	\A//I	Site/Memure
Date	Opponent			Site/Venue
11/24/79	Ga. Tech	16-3	W	Atlanta
9/6/80	Tennessee	16-15	W	Knoxville
1/1/81	Notre Dame	17-10	W	New Orleans Superdome
10/10/81	Ole Miss	37-7	W	Oxford
10/17/81	Vanderbilt	53-21	W	Nashville
12/5/81	Ga. Tech	44-7	W	Atlanta
1/1/82	Pittsburgh	24-20	L	New Orleans Superdome
9/25/82	S. Carolina	34-18	W	Columbia
1/1/83	Penn State	27-23	L	New Orleans Superdome
10/8/83	Ole Miss	36-11	W	Oxford
10/15/83	Vanderbilt	20-13	W	Nashville
11/26/83	Ga. Tech	27-24	W	Atlanta
1/1/84	Texas	10-9	W	Cotton Bowl - Dallas
10/6/84	Alabama	24-14	W	Birmingham
10/19/85	Vanderbilt	13-13	T	Nashville
11/30/85	Ga. Tech	20-16	L	Atlanta
12/28/85	Arizona	13-13	T	Sun Bowl-El Paso
10/17/87	Vanderbilt	52-24	W	Nashville
11/28/87	Ga. Tech	30-16	W	Atlanta
10/7/89	Tennessee	17-14	L	Knoxville
10/21/89	Vanderbilt	35-16	W	Nashville
12/2/89	Ga. Tech	33-22	L	Atlanta
10/19/91	Vanderbilt	27-25	L	Nashville
11/30/91	Ga. Tech	18-15	W	Atlanta
10/3/92	Arkansas	27-3	W	Fayetteville
10/11/93	Tennessee	38-6	L	Knoxville
10/16/93	Vanderbilt	41-3	W	Nashville

!	Date	Opponent	Score	W/L	Site/Venue
	11/25/93	Ga. Tech	43-10	W	Atlanta
	10/14/95	Vanderbilt	17-6	w	Nashville
	12/30/95	Virginia	34-27	L	Ga. Dome - Atlanta
	10/18/97	Vanderbilt	34-13	W	Nashville
	12/31/98	Virginia	35-34	W	Ga. Dome - Atlanta
	12/24/00	Virginia	37-14	W	Aloha Stadium - Honolulu
	12/702	Arkansas	30-3	W	Ga. Dome - Atlanta
	1/1/03	Florida State	26-13	W	New Orleans Superdome
	12/6/03	LSU	13-34	L	Ga. Dome - Atlanta
	12/3/05	LSU	34-14	W	Ga. Dome - Atlanta
	1/2/06	West Virginia	35-38	L	Ga. Dome - Atlanta
	9/30/06	Ole Miss	14-9	W	Oxford
	12/30/06	Va. Tech	31-24	W	Ga. Dome - Atlanta
	1/2/08	Hawai'i	41-10	W	New Orleans Superdome
	9/5/09	Oklahoma St	10-24	L	Stillwater
	12/28/09	Texas A&M	44-10	W	Shreveport, La.
,	12/31/10	Cent. Florida	6-10	L	Liberty Bowl - Memphis
	9/3/11	Boise State	21-35	L	Ga. Dome - Atlanta
ı	9/24/11	Ole Miss	27-13	W	Oxford
;	12/3/11	LSU	10-42	L	Ga. Dome - Atlanta
;	9/8/12	Missouri	41-20	W	Columbia, Mo.
ı	12/1/12	Alabama	28-32	L	Ga. Dome - Atlanta
:	1/1/13	Nebraska	44-31	W	Cap. One Bowl - Orlando
ı	10/19/13	Vanderbilt	27-31	L	Nashville
	10/11/14	Missouri	34-0	W	Columbia, Mo.
:	10/18/14	Arkansas	45-32	W	Little Rock, Ark.
:					

2015 GEORGIA BULLDOGS



BULLDOGS IN THE SPOTLIGHT





NATIONAL COACH OF THE YEAR

1980 - Vince Dooley (AFCA, FWAA, WC) 1982 – Vince Dooley (Chevrolet, WTBS)



MAXWELL AWARD

National Player of the Year award in honor of Robert W. (Tiny) Maxwell, legendary college player, official and sports columnist.

1946 - Charley Trippi 1982 - Herschel Walker

WALTER CAMP FOUNDATION NATIONAL PLAYER OF THE YEAR

1982 - Herschel Walker

"ESPY" PLAYER OF THE YEAR

1992 - Garrison Hearst



BRONKO NAGURSKI AWARD

National Defensive Player of the Year selected by the Football Writers Association and the Charlotte TD Club in honor of the Hall of Famer. 1998 - Champ Bailey



CHUCK BEDNARIK AWARD

National Defensive Player of the Year selected by the Maxwell Football Club in honor of the Hall of Famer. 2004 - David Pollack



DOAK **WALKER AWARD**

Nation's outstanding junior or senior running back selected by the GTE/SMU Athletic Forum in honor of the Hall of Famer. 1992 - Garrison Hearst, TB



OUTLAND **TROPHY**

Nation's outstanding interior lineman selected by the Football Writers Association of America. 1968 - Bill Stanfill



HEISMAN TROPHY WINNERS

Awarded annually to the outstanding college football player in the United States by the Downtown Athletic Club of New York, Inc.

1942 - Frank Sinkwich 1982 - Herschel Walker

ADDITIONAL TOP-10 FINISHES

1941 - Frank Sinkwich, 4th 1946 - Charley Trippi, 2nd

1966 - George Patton, 10th

1976 - Ray Goff, 7th

1980 - Herschel Walker, 3rd

1981 - Herschel Walker, 2nd

1983 - Terry Hoage, 5th


1992 - Garrison Hearst, 3rd

1993 - Eric Zeier, 10th

1994 - Eric Zeier, 7th

1998 - Champ Bailey, 7th

2012 - Jarvis Jones, 10th



ROTARY LOMBARDI AWARD

Awarded by the Houston Rotary Club to the lineman - offense or defense - who, in addition to outstanding performance and ability, best exemplifies the discipline of Vince Lombardi.

2004 - David Pollack

UPI NATIONAL BACK OF THE YEAR

1980 - Herschel Walker 1982 - Herschel Walker

TED HENDRICKS AWARD

Nation's top DE in honor of the Hall of Famer. 2003 - David Pollack

2004 - David Pollack



RAY GUY AWARD

Nation's outstanding punter selected by Greater Augusta Sports Council in honor of the Hall of Famer. 2009 - Drew Butler

THE LOTT TROPHY

Defensive player who had the biggest impact on and off the field selected by the Pacific Club in honor of the Hall of Famer. 2004 - David Pollack



PAUL HORNUNG AWARD

Nation's most versatile player as selected by the Louisville Sports Commission in honor of the Hall of Famer

2011 - Brandon Boykin

AFCA GOOD WORKS TEAM

Recognizing outstanding community service

1992 - Alec Millen 2005 - D.J. Shockley 1993 - Travis Jones 2006 - Quentin Moses

1995 - Brian Smith 2007 – Kelin Johnson

1996 - Matt Stinchcomb 2009 - Jeff Owens

1998 - Matt Stinchcomb 2011 - Aron White 2000 - Brett Millican 2012 - Aaron Murray

2014 - Chris Conley 2001 – Jon Stinchcomb

2003 - David Greene

SEC COACH OF THE YEAR

1942 - Wallace Butts-# 1978 - Vince Dooley-#,&

1946 - Wallace Butts-#,& 1980 - Vince Dooley-# 1959 - Wallace Butts-# 1997 – Jim Donnan-#

1966 - Vince Dooley-#,&,% 2002 - Mark Richt-#,&

1968 – Vince Dooley-#,&,% 2005 – Mark Richt-#

1976 - Vince Dooley-#,&,%

#-Coaches'; &-AP; %-UPI

SEC COACHES' **PLAYER OF THE YEAR**

1942 - Frank Sinkwich 1980 – Herschel Walker 1981 - Herschel Walker 1946 - Charley Trippi 1948 - Johnny Rauch 1982 - Herschel Walker 2002 - David Pollack

1968 - Jack Scott 1976 - Ray Goff 2004 - David Pollack

1978 - Willie McClendon

AP SEC PLAYER OF THE YEAR

2002 - David Greene (O) 2012 - Jarvis Jones (D)

2004 - David Pollack (D)

SEC

ROOKIE / FRESHMAN OF THE YEAR

1968 - Mike Cavan-@ 1992 - R. Godfrey (D)-^ 1975 - Kevin McLee-@ 1998 - Quincy Carter-# 2001 - David Greene-# 1978 - Lindsay Scott-@ 2007 - K. Moreno-# 1980 - H. Walker-@ 1981 - Kevin Butler-@ 2008 - A. J. Green-# 1990 - G. Hearst (O)-^ 2011 - I. Crowell-& 1991- Eric Zeier-^ 2014 - Nick Chubb-&#

@-Jax. Journal (1968-85); ^-Knox. News-Sentinel (1986-98);

#-Coaches (1999-present); &-AP



JACOBS AWARD WINNERS

Given annually to the outstanding blocker in the SEC, based on a poll of coaches

1968 - Brad Johnson, FB 1975 - Randy Johnson, OG 1980 – Nat Hudson, OT 1985 – Peter Anderson, C

1971 - Royce Smith, OG 1998 - Matt Stinchcomb, OT

1983 - Guy McIntyre, OT

SEC MOST VALUABLE SENIOR

1978 - Willie McClendon 1980 - Scott Woerner

1984 - Kevin Butler

SEC SCHOLAR-ATHLETE AWARD

2004 – David Greene (coaches)

SEC COMMUNITY SERVICE TEAM

1999 - Brett Millican

2000 – Labrone Mitchell 2009 – Jeff Owens

2001 – Jon Stinchcomb 2002 - Ben Watson

2003 - David Greene

2004 - David Pollack 2005 - D.J. Shockley

2006 – Quentin Moses

1998 - Matt Stinchcomb 2007 - Kelin Johnson

2008 – Mo. Massaguoi

2010 - Kris Durham 2011 - Drew Butler

2012 - Aaron Murray 2013 - Chris Burnette

2014 – Chris Conley

ATLANTA SPORTS AWARDS

College Athlete of the Year



BULLDOG

GEORGIA

2006 - D.J. Shockley 2009 - Knowshon Moreno 2012 – Jarvis Jones (left)

2013 – Jarvis Jones

2014 - Aaron Murray

ATLANTA TD CLUB AWARDS

Back of the Year

1941 - Frank Sinkwich 1946 – Charley Trippi 1948 - John Rauch

1952 - Zeke Bratkowski

1959 - Fran Tarkenton 1976 - Ray Goff

1978 – Willie McClendon

1980 - Scott Woerner

Terry Hoage 1983 - Terry Hoage

1981 - Buck Belue

1982 - Herschel Walker

1984 - Knox Culpepper

1986 - John Little 1989 - Rodney Hampton

2002 - Boss Bailey

Lineman of the Year

1953 - John Carson 1980 - Nat Hudson 1985 - Peter Anderson 1960 - Pat Dye 1966 - George Patton 1988 - Todd Wheeler 1967 – Edgar Chandler 1993 - Mitch Davis

1968 - Bill Stanfill 1998 - Matt Stinchcomb 1969 - Steve Greer 2001 - Curt McGill

1971 - Royce Smith 2002 - Tony Gilbert 1974 - Craig Hertwig 2003 - David Pollack

1975 - Randy Johnson 1976 - Joel Parrish and

Mike Wilson

Special Teams Player of the Year

2009 - Drew Butler 2003 - Billy Bennett

From 1945-63 "SEC" Award Since 1964 "Southeast Area" Award Since 1980 both an off. and def. winners chosen

Circle of Honor

Student-athletes and coaches who have brought honor to the University and have contributed to the tradition of the Georgia Bulldogs. Inductees (year inducted) and sport follow.

Kim Arnold (2009), Gymnastics; George Bezecny (2006), Men's Tennis; Zeke Bratkowski (2006), Football: John Carson (2003), Football: Mike Castronis (2003), Football, UGA Fr. & JV FB Coach; Marisa Catlin (2014), Women's Tennis; Spurgeon Chandler (2000), Baseball; Lisa Coole (1999), Women's Swimming; Dick Copas (2006), Men's Golf Coach; Vince Dooley (2004), Hall of Fame FB Coach (1964-88), Director of Athletics (1979-2004), Six SEC FB Titles, 1980 FB National Champions; Teresa Edwards (1996), Women's Basketball; Pat Dye (2014), Football; Debbie Ferguson (2010), Track; Steve Greer (2014), Football; Janet Harris (2002) Women's Basketball: William Hartman (1999), Football; Terry Hoage (2001), Football; Alec Kessler (2000), Men's Basketball; Kristy Kowal (2012), Women's Swimming; Angela Lettiere (2005), Women's Tennis; Karin Lichey (2013), Gymnastics; Bernadette Locke (2009), Women's Basketball; Dr. Tom Lyons (1999), Football; Katrina McClain (1998). Women's Basketball; Dan Magill (1996), Men's Tennis Coach, Sports Information Director, Bulldog unparalled; Bob McWhorter (1996) Football; Terri Moody (1997), Women's Golf; Allen Miller (1998), Men's Tennis; Zippy Morocco (2002), Football, Men's Basketball; Liz Murphey (2001), Women's Golf Coach, SWA; Brent Noon (2009), Track & Field; Priscilla Pacheco (2006), Volleyball; Al Parker (2001), Men's Tennis; Reid Patterson (1997), Men's Swimming; George Patton (2002), Football; Billy Payne (2012), Football; Stephanie Yarem Ransom (2014), Soccer; John Rauch (2001), Football; Sauida Roundtree (2013), Women's Basketball; Cindy Schreyer (2003), Women's Golf; Courtney Shealy (2012), Women's Swimming; Frank Sinkwich (1996), Football, 1942 Heisman Trophy Winner; Royce Smith (2007), Football; Vernon "Catfish" Smith (1998), Football; Hope Spivey (2007) Gymnastics; Herb St. John (2004), Football; Bill Stanfill (2000), Football, 1968 Outland Trophy winner; Heather Stepp (2006), Gymnastics; Jon Stinchcomb (2013), Football; Matt Stinchcomb (2009), Football; Lori Strong (2014); Gymnastics; Sheila Taormina (2004), Women's Swimming; Fran Tarkenton (1998), Football; Forrest "Spec" Towns (1997), Track; Charley Trippi (1996), Football and 1946 Maxwell Award winner; Lucy Wener (2000), Gymnastics; Jim Wilson (2005), Football; Scott Woerner (2003), Football; Corrine Wright (2005), Gymnastics; Suzanne Yoculan (2014), Gymnastics; Eric Zeier (2010), Football; Ben Zambiasi (2007) Football.

SEC PLAYERS OF THE WEEK

1985 Season J. Little vs. Clemson

G. Waters vs. Kentucky

K. Henderson vs. Florida G. Waters vs. Florida

1986 Season

S. Boswell vs. Auburn L. Tate vs. Ga. Tech

1987 Season L. Tate vs. Virginia

R. Tardits vs. S. Carolina R. Hampton vs. Ole Miss

T. Webster vs. Kentucky

B. Smith vs. Florida 1988 Season

R. Hampton vs. Tennessee

Worley vs. Miss. State T. Worley vs. Ole Miss

T. Worley vs. Florida

D. Douglas vs. Florida 1989 Season

R. Hampton vs. Kentucky B. Smith vs. Kentucky

1991 Season E. Zeier vs. Clemson

D. Simmons vs. Clemson

E. Zeier vs. Kentucky

G. Hearst vs. Ga. Tech

1992 Season

G. Hearst vs. Cal St.-Full. E. Zeier vs. Ole Miss

G. Hearst vs. Vanderbilt

G. Tremble vs. Kentucky

G. Hearst vs. Auburn G. Hearst vs. Ga. Tech

1993 Season E. Zeier vs. So. Miss

E. Zeier vs. Ga. Tech

1994 Season E. Zeier vs. S. Carolina

H. Graham vs. Kentucky

1995 Season R. Edwards vs. S. Carolina

1996 Season B. Tolbert vs. Texas Tech H. Ward vs. Auburn

1997 Season

M. Bobo vs. S. Carolina G. Bright vs. Miss. State R. Bailey vs. Kentucky H. Ward vs. Florida

M. Bobo vs. Ga. Tech 1998 Season A. Hollingshed vs. S.

Carolina

Q. Carter vs. LSU C. Bailey vs. Auburn O. Gary vs. Ole Miss

1999 Season R. Seymour vs. S. Carolina C. Grant vs. Kentucky

Q. Carter vs. Ole Miss 2000 Season

R. Seymour vs. Tennessee T. Wansley vs. Vanderbilt M. Smith vs. Ole Miss

2001 Season

D. Greene vs. Tennessee J. Phillips vs. Ole Miss 2002 Season

B. Bailey vs. Clemson D. Pollack vs. S. Carolina

B. Bennett vs. Alabama B. Bennett vs. Tennessee

T. Edwards vs. Kentucky M. Johnson vs. Auburn S. Jones vs. Auburn

2003 Season

T. Davis vs. Clemson Ely-Kelso vs. S. Carolina

D. Pollack vs. Tennessee S. Jones vs. Vanderbilt

O. Thurman vs. Auburn B. Bennett vs. Ga. Tech

2004 Season T. Browning vs. Ga. Sou.

Ely-Kelso vs. S. Carolina D Pollack vs. LSU

M. Jean-Gilles vs. Vanderbilt D. Pollack vs. Arkansas D. Greene vs. Florida

N. Jones vs. Kentucky D. Pollack vs. Ga. Tech 2005 Season

D.J. Shockley vs. Boise St. D. Roland vs. S. Carolina D. Inman vs. La.-Monroe

Q. Moses vs. Miss. State M. Jean-Gilles vs. Tennessee T. Flowers vs. Tennessee

D. Inman vs. Vanderbilt Q. Moses vs. Vanderbilt M. Jean-Gilles vs. Arkansas N. Jones vs. Kentucky

T. Flowers vs. Ga. Tech 2006 Season

Q. Moses vs. Western Ky. C. Johnson vs. S. Carolina F. Velasco vs. UAB

C. Johnson vs. Ole Miss T. Battle vs. Auburn P. Oliver vs. Ga. Tech

2007 Season F. Velasco vs. Okla. State

J. Owens vs. W. Carolina T. Brown vs. Ole Miss

K. Moreno vs. Florida F. Velasco vs. Auburn

G. Atkins vs. Kentucky 2008 Season

K. Moreno vs. C. Michigan R. Curran vs. S. Carolina

Boling vs. Tennessee K. Moreno vs. Vanderbilt

K. Moreno vs. LSU D. Gamble vs. LSU

B. Jones vs. Kentucky 2009 Season B. Boykin vs. S. Carolina

C. Boling vs. S. Carolina J. Cox vs. Arkansas

A.J. Green vs. Arizona St. J. Houston vs. Arizona St. G. Atkins vs. Vanderbilt

M. Robinson vs. Tenn. Tech 2010 Season

B. Jones vs. Vanderbilt J. Houston vs. Kentucky Jones vs. Ga. Tech

2011 Season M. Gilliard vs. Tennessee B. Walsh vs. Tennessee

C. Glenn vs. Florida J. Jones vs. Florida B. Jones vs. New Mex. St.

B. Jones vs. Auburn A. Jones vs. Kentucky B. Walsh vs. Kentucky

G. Smith vs. Ga. Tech 2012 Season

J. Jones vs. Missouri S. Commings vs. Tennessee A. Murray vs. Kentucky

J. Jones vs. Florida A. Murray vs. Ole Miss D. Andrews vs. Auburn B. Rambo vs. Ga. Tech

2013 Season T. Gurley vs. Clemson

A. Murray vs. S. Carolina M. Morgan vs. LSU A. Murray vs. LSU

C. Burnette vs. Tennessee M. Morgan vs. Tennessee

M. Morgan vs. Florida G. Smith vs. Florida

G. Smith vs. Kentucky 2014 Season - T. Gurley vs. Clemson; A. Herrera

vs. Clemson; T. Gurley vs. Tennessee; D. Swann vs. Arkansas; N. Chubb vs.

Arkansas; I. McKenzie vs. Kentucky; L. Carter vs. Kentucky

SEC **FRESHMEN OF** THE WEEK

2006 Season

J. Cox vs. Colorado M. Stafford vs. Miss. State M. Stafford vs. Auburn

2007 Season K. Moreno vs. Alabama

K. Moreno vs. Vandy K. Moreno vs. Troy

R. Curran vs. Kentucky 2008 Season A.J. Greene vs. Arizona St.

A.J. Green vs. Auburn 2009 Season W. Ealey vs. Auburn

W. Ealey vs. Ga. Tech 2010 Season A. Murray vs. Tennessee

A. Murray vs. Vanderbilt 2011 Season I. Crowell vs. S. Carolina

I. Crowell vs. Ole Miss I. Crowell vs. Miss. State R. Drew vs. Vanderbilt

I. Crowell vs. Auburn 2012 Season T. Gurley vs. Buffalo

T. Gurley vs. Vanderbilt Marshall & Gurley vs. Tenn.

2013 Season R. Davis vs. North Texas 2014 Season - S. Michel vs. Troy; N. Chubb vs. Vanderbilt; N.

Chubb vs. Missouri; N. Chubb vs. Kentucky; N. Chubb vs. Auburn; N. Chubb vs. Charleston Sou.



BULLDOGS IN THE SPOTLIGHT



THE VINCE DOOLEY **MVP AWARD**

1998 - Champ Bailey

1999 - Richard Seymour

2000 - Richard Seymour

2001 – Jermaine Phillips

2002 - David Pollack

2003 - Thomas Davis

2004 - David Pollack

2005 - D.J. Shockley

2006 – Tony Taylor

2007 - Knowshon Moreno

2008 - Matthew Stafford

2009 - Rennie Curran

2010 - A.J. Green

2011 - Ben Jones

2012 - A. Murray & J. Jones

2013 - Aaron Murray

2014 -- David Andrews

THE **DAVID JACOBS AWARD**

Awarded to the player who shows courage to overcome adversity and "Finish the Drill"



2001 - David Jacobs 2002 - Tony Gilbert

2003 - David Pollack

2004 - Kedric Golston 2005 - Will Thompson 2006 - Tra Battle

2007 - Kregg Lumpkin

2008 - Drew Williams B. Southerland

2009 - Jeff Owens

2010 - Shaun Chapas 2011 - Chris Burnette,

Alec Ogletree

2012 - Richard Samuel,

Abry Jones

2013 - Kolton Houston

2014 -- Hutson Mason



THE LEON FARMER STRENGTH & CONDITIONING AWARD

Presented annually to the player whose dedication to the Strength & Conditioning Program results in a significant contribution to the football team

1997 - Drew Cronic

1998 - Champ Bailey, Matt Stinchcomb

1999 - Orantes Grant, Steve Herndon

2000 - Brett Millican, Richard Seymour

2001 - Curt McGill, Will Witherspoon

2002 - Tony Gilbert, J.T. Wall

2003 – Ben Watson

2004 - David Pollack

2005 - Kedric Golston

2006 - Nick Jones, Joe Tereshinski III

2007 - Thomas Brown, Fernando Velasco

2008 - Mohamed Massaquoi, Brannan Southerland

2009 - Michael Moore

2010 - Clint Boling, Shaun Chapas

2011 - Brandon Boykin, Ben Jones

2012 - David Andrews

2013 - Amarlo Herrera, Aaron Murray

2014 - Chris Conley, Kosta Vavlas

MOST OUTSTANDING PLAYERS

OFFENSIVE	DEFENSIVE	SPECIAL TEAMS
1971 – Jimmy Shirer, FLK	Mixon Robinson, DE	Lynn Hunnicutt, SE
1972 - Robert Honeycutt, FB	Jerone Jackson, S	Kim Braswell, PK
1973 – Bob Burns, FLK	Danny Jones, DG	Glynn Harrison, RB
1974 – Glynn Harrison, RB	Keith Harris, LB	Butch Box, FLK
1975 – Glynn Harrison, RB	Ben Zambiasi, LB	Butch Box, FLK
1976 – Ray Goff, QB	Ben Zambiasi, LB	Allan Leavitt, PK
1977 – George Collins, OG	Ronnie Swoopes, DG	Scott Woerner, CB
1978 - Willie McClendon, TB	Ricky McBride, LB	Rex Robinson, PK
1979 – Ray Donaldson, C	Jeff Hipp, S	Mike Garrett, P
1980 - Herschel Walker, TB	Jeff Hipp, S	S.Woerner, CB; R. Robinson, PK
1981 – Buck Belue, QB	Jimmy Payne, DT	Kevin Butler, PK
1982 – Herschel Walker, TB	Terry Hoage, ROV	Jim Broadway, P
1983 – John Lastinger, QB	Freddie Gilbert, DE	Kevin Butler, PK
1984 – Andre Smith, FB	Knox Culpepper, MLB	Kevin Butler, PK
1985 – Peter Anderson, C	Greg Waters, DE	Tron Jackson, KR
1986 – Kim Stephens, OE	John Brantley, MLB	Cris Carpenter, P
1987 – James Jackson, QB	John Brantley, MLB	Mike Guthrie, DE
1988 – Tim Worley, TB	Richard Tardits, OLB	Chuck Carswell, CB
1989 - Rodney Hampton, TB	Ben Smith, FS	J. Hester, P; J. Kasay, PK
1990 – NA	NA	John Kasay, PK
1992 – Garrison Hearst, RB	A. Jackson, SS; G. Jackson, OLB	Todd Peterson, PK
1998 – Quincy Carter, QB	Kirby Smart, SS	Jermaine Phillips, SE
1999 - Quincy Carter, QB	Richard Seymour, DT	Hap Hines, PK
2000 - Quincy Carter, QB	Marcus Stroud, DT	Billy Bennett, PK
2001 - Verron Haynes, FB	Tony Gilbert, MLB	A. Hogan, SN; J. Kilgo, P
2002 - T. Edwards, FLK; J. Stinchcomb, OT	Johnathan Sullivan, DT	Burt Jones, ROV
2003 – David Greene, QB	Sean Jones, ROV	Billy Bennett, PK
2004 - D. Greene, QB; R. Brown, SE	David Pollack, DE	Thomas Davis, FS
2005 – Leonard Pope, TE	Q., Moses, DE; G. Blue, FS	B. Coutu, PK; G. Ely-Kelso, P
2006 - Nick Jones, C	Tony Taylor, MLB	T. Brown, RB; G. Ely-Kelso, P
2007 – Thomas Brown, TB	Dannell Ellerbe, LB	Brandon Coutu, PK
2008 - Knowshon Moreno, TB	Rennie Curran, LB	Drew Williams, SS
2009 – A.J. Green, WR	Geno Atkins, DT	D. Bulter, P; B. Walsh, PK
2010 – Aaron Murray, QB	Justin Houston, OLB	D. Butler, P; B. Walsh, PK
2011 – Aaron Murray, QB	Jarvis Jones, OLB	D. Butler, P; K. Vavlas, ILB
2012 – Aaron Murray, QB	J. Jones, OLB; A. Ogletree, ILB	C. Norman, FS; B. Sailors, CB
2013 – Aaron Murray, QB	Amarlo Herrera, ILB	C. Norman, FS; K. Vavlas, ILB
2014 – Todd Gurley, TB	Leonard Floyd, OLB	K. Vavlas, ILB

SCOUT TEAMS

1971 - Frank Brice, C

1972 - Clarence Pope, LB

1973 - Lawrence Craft, DE; Joe Tereshinski, C; Josh Watt, E

1974 - Tony Kight, B

1975 - Joel Hunnicutt, DB

1976 - Neal Franklin, LB;

Steve Rogers, QB 1977 - Mike Brunson, DG;

Rick Mosso, RB

1978 - Jeff Paulk, OB: Dale Williams, DG

1979 - Keith Hall, DE; Jeff Paulk, QB

1980 - Mat Clark, RB; Jay McAlister, DG

1981 – Jim Auer, DL

1982 - Jim Auer, DL

1983 - Jim Auer, DL

1984 - Ron Herman, DL; Sam Palmer, WR

1985 - Jimps Cole, DE; Ronnie Hammonds, TB

1986 - Mike Guthrie, DE; Todd Wade, QB

1987 - Derrick Harris, QB; Wycliffe Lovelace, DE

1988 - Joey Alfonso, WR; Tommy Ingalsbe, DT 1989 - Alan Gordon, DB; Jeff Kaluk,

1990 - Alec Millen, OT

1992 - Jason Hurt, LB; Jason Pickett, LB; Marisa Simpson, RB

1998 - Johnny Brown, RB; Tony Gilbert, LB; Cory Phillips, QB

1999 - Johnny Brown, RB; Kentrell Curry, CB; Ben Dukes, DE; Braxton Snyder, OL

2000 - Johnny Brown, RB

2001 - Adam Johnson, WR; Jeremy Thomas, FB; Derrick White, LB

2002 - Michael DiFiore, TE; Quentin Moses, DE; Joe Tereshinski, QB

2003 - Drew Williams, DB; Bryan Abbott, OL; John DeGenova, OL; William Koehler, OL; Porter Lady, OL; Sean Rivas, DB; Stephen White, LB

2004 - Chris Gaunder, FS; Chase Green, LB; Jason Johnson, RB; Tony Taylor; LB

2005 - Joe Cox, QB; Ramarcus Brown, RB; Charles Krauth; LB; Chris Gaunder, LB; Joseph O'Keefe, CB; Rowdy Francis, FS

2006 - Jonathan DeLaurel, OB: Chad Gloer, DB; Quentin Banks, DB; Joseph O'Keefe, DB

2007 - Justin Fields, LB; Chad Gloer, CB; Justin Lyles, OT/DT; Wes Jacobs, DE

2008 - Christian Robinson, LB; Josh Bagby, TB; Kevin Lanier, FB

Cameron Allen, LB; Reuben Faloughi, DE; Kwame Geathers, DT; Jackson Griffeth, LB; Ben Reynolds, C; Derek Rich, TE

2010 - Jeremy Longo, DE; Hugh Williams, OL; Michael Erdman, WR; Wes Van Dyke RB; Lucas Redd, S

2011 - Greg Bingham, QB; Corey Campbell, LB; Eric Elliot, CB; Luis Capella, CB

2012 - Corey Campbell, FB: Dustin Royston, FB; Faton Bauta, QB; Luis Capella, CB; Lucas Redd, S

2013 - Kosta Vavlas, ILB; Tristan Askew, CB; Clay Johnson, FLK; Austin Herod, SS

Detric Bing-Dukes, FB; Jacob Park, QB; Jared Chapple, TE; A.J. McDonald, ILB; Jonah Guinn, FS







BULLDOGS IN THE SPOTLIGHT



COFFEE COUNTY "HUSTLE AWARD"

Awarded for showing desire in the Spring

- 1961 Bill Godfrey, FB
- 1962 Ray Clark, DE
- 1963 Benny Boyd, T
- 1964 Wayne Swinford, RB
- 1965 Jimmy Denney, G
- 1966 John Kasay, OG; Marvin Tootle, DE
- 1967 Pat Rodrigue, OG; David McKnight, DE
- 1968 Penny Pennington, DB
- 1969 Steve Greer, DG; Tim Callaway, DG
- 1970 Charles Whittemore, SE
- 1971 Chuck Heard, DT; Mixon Robinson, DE
- 1972 Lynn Hunnicutt, DE
- 1973 Mac McWhorter, OG
- 1974 Abb Ansley, SAF
- 1975 Joe Tereshinski, C
- 1976 Jeff Sanders, DT
- 1977 Jim Griffith, LB
- 1978 Willie McClendon, TB
- 1979 Robert Goodwin, DT
- 1980 Hugh Nall, C
- 1981 Keith Hall, DE
- 1982 Tim Crowe, DG
- 1983 Knox Culpepper, LB
- 1984 Knox Culpepper, LB
- 1985 John Brantley, LB
- 1986 Steve Boswell, LB
- 1987 Mike Brown, ROV
- 1988 Todd Wheeler, C
- 1989 Bill Goldberg, DT
- 1990 Torrey Evans, LB
- 1991 Chuck Carswell, DB; Russell DeFoor, C
- 1992 Jack Swan, C
- 1993 Shannon Mitchell, TE
- 1994 Travis Jones, DT
- 1995 David Weeks, C
- 1996 Selma Calloway, FB; Gene Toodle, DE
- 1997 Greg Bright, MLB; Hines Ward, SE
- 1998 Antonio Cochran, LB; Olandis Gary, RB; Kirby Smart, FS; Chris Terry, OT
- 1999 Rob Arnaud, RB; Orantes Grant, LB
- 2000 Randy McMichael, TE; Marcus Stroud, DT;
- 2001 Curt McGill, C; Jermaine Phillips, S
- 2002 Michael Johnson, FLK; David Pollack, DE
- 2003 Ray Gant, DT; Max Jean-Gilles, OT
- 2004 Nick Jones, OG; Bryan McClendon, WR; David Pollack, DE; Will Thompson, DE
- 2005 Mike Gilliam, CB; Nick Jones, OG; Quentin Moses, DE; Dennis Roland, OT
- 2006 Tra Battle, ROV; Thomas Brown, RB; Ray Gant, DT; Nick Jones, C
- 2007 Darius Dewberry, LB; Demarcus Dobbs, DE; Jason Johnson, RB; Jeff Owens, DL; Fernando Velasco, OL
- 2008 Quintin Banks, SS; Rennie Curran, LB; Knowshon Moreno, TB
- 2009 Joe Cox, QB, Demarcus Dobbs, DE; Bryan Evans, DB; Michael Moore, WR; Nick Williams, LB
- 2010 Demarcus Dobbs, DL/LB; Washaun Ealey, TB; DeAngelo Tyson, DT
- 2011 Kolton Houston, OT; Christian Robinson, ILB
- 2012 Michael Erdman, SE; Kolton Houston, OG; Garrison Smith, DE
- 2013 Justin Scott-Wesley, FLK; Ramik Wilson, ILB
- 2014 Chris Conley, WR; J.J. Green, DB
- 2015 Nick Chubb, RB; Isaiah McKenzie, WR



THE **MARION HUBERT OUTSTANDING STUDENT** ATHLETIC TRAINER **AWARD**

Presented in memory of Dr. Marion Hubert, football

physician, 1936-83, to the undergrad student trainer for excellence in athletics, academics, leadership and service

- 1985 Mark Starnes 1986 - Mark Starnes
- 1987 Michael Clanton
- 1988 Michael Clanton
- 1989 David Toburen 1990 - David Toburen
- 1991 Kelly Ward
- 1992 Kelly Ward
- 1993 Lew Blackman
- 1994 Doug Hubert
- 1995 Doug Hubert
- 1996 Jimbo Wood 1997 – Harris Patel
- 1998 Leigh Gordy
- 1999 Eric Claas
- 2000 James Williams
- 2001 Bryant Baugh
- 2002 David Wright
 - Maureen LeFevre

- 2003 Christopher Felton 2004 - Christopher Felton
- 2005 Kristen Thaver
- 2006 Amanda Scott Carrie Sizemore
- 2007 Ben Seagraves
- 2008 Anna Arp
- 2009 Jordan Mellinger
- 2010 Ashley Dykes
- 2011 Caleb Mellinger
- 2012 Lindsay Tant
- 2013 Katie Hughes
- Vanessa Doyley
- 2014 Jubliee Price 2015 - Lisa Anthony
 - Chris Polascik
 - Lora Beth Walker





THE **BILLY PAYNE AWARD**

Honoring four-year football players with a cumulative GPA of 3.00 or higher.

- 1997 Richard "Trey" Sipe, Hines Ward
- 1998 Kirby Smart, Matt Stinchcomb
- 1999 Steve Herndon, Brad Register
- 2000 Brett Millican
- 2001 Brady Pate
- 2002 Brett Kirouac, Braxton Snyder, Jon Stinchcomb
- 2004 David Greene, Jake Hooten, Bill Koehler, Jeremy Thomas
- 2005 John DeGenova, Lee Jackson, Brian Jordan, Bryan McClendon, Ryan
- Schnetzer, D.J. Shockley, Russ Tanner 2006 - Joe Tereshinski III, Quentin Moses, Stephen White, Joseph O'Keefe
- 2007 Chris Gaunder, Justin Lyles
- 2008 Wes Jacobs, Brian Mimbs, Brannan Southerland, Andrew Gully
- 2009 Joe Cox, Casey Nickels
- 2010 Shaun Chapas, Kris Durham, Andrew Johnson, Christian Norton, Aron White, Charles White
- 2011 Matt DeGenova, Drew Butler, Mohamed Massaquoi, Josh Sailors
- 2012 Jon Bodin, Ty Frix, Jeremy Longo, Aaron Murray
- 2014 Greg Bingham, Chris Burnette, Corey Campbell, Austin Herod, Arthur Lynch, Connor Norman, Alex Parsons, Blake Sailors
- Michael Bennett, Chris Conley, Adam Erickson, Taylor Maxey, Lucas Redd, Kosta



1996 - Bryan Jones

1998 - Chris Terry

1999 – Miles Luckie

2000 - Jonas Jennings

2003 - David Pollack

THE **MIKE CASTRONIS AWARD**

...for the man who "never, never, never gave up the fight"

- 1989 Steve Harmon 2004 - David Pollack 1992 - Mack Strong 2005 - Will Thompson
- 1993 Earl Fouch 2006 - Tra Battle 1994 - Will Muschamp
- 2007 Kregg Lumpkin 1995 – David Weeks 2008 – Drew Williams,
 - B. Southerland 2009 – Jeff Owens
- 1997 Hines Ward Jake Fleming 2010 – Shaun Chapas
 - 2011 Chris Burnette,
 - Alec Ogletree 2012 -Richard Samuel,

2014 -Hutson Mason

2001 - David Jacobs Abry Jones 2002 - Tony Gilbert 2013 -Kolton Houston

GEORGIA-FLORIDA HALL OF FAME

Since Jacksonville became home for the annual Georgia-Florida game in 1933, the tradition and competition have grown between these two renowned programs. In celebration of the nation's premiere rivalry, the Jacksonville Sports and Entertainment Board, a division of the Jacksonville Economic Development Commission, created the Hall of Fame to preserve the remarkable records, notable careers and outstanding memories of the series.

University of Georgia Inductees

- 1996 Buck Belue, Vince Dooley, Frank Sinkwich, Herschel Walker
- 1997 Mike Cavan, Terry Hoage, Matt Robinson
- 1998 Wally Butts, Jake Scott, Bill Stanfill, Tommy Thurson, Charley Trippi
- 1999 Lindsay Scott
- 2000 Richard Appleby, John Rauch
- 2001 Charley Britt, Robert Edwards
- 2002 Bob Etter, Ray Goff
- 2003 Kevin Butler, George Patton
- 2004 Larry Munson, Erk Russell
- 2005 Cy Grant, Kevin McLee 2006 - Rodney Hampton, Willie McClendon
- 2007 Dan Magill, Tim Worley 2008 - Gene Washington, Eric Zeier
- 2009 Garrison Hearst, David Pollack
- 2010 Zeke Bratkowski, Knox Culpepper 2011 - John Brantley, Bill Saye
- 2012 David Greene, Charley Whittemore
- 2013 Peter Anderson, Matt Stinchcomb

Bowl Game Halls of Fame

Inductees into bowl game Halls of Fame:

Cotton Bowl - Kent Lawrence Gator Bowl - Jack Bush,

Wally Butts and Vince Dooley **Independence Bowl** – Andre Hastings

Chick-Fil-A Peach Bowl - Vince Dooley Rose Bowl - Charley Trippi

Sun Bowl - Vince Dooley Citrus Bowl - Lars Tate, Vince Dooley Sun Bowl – Jim Wilson (75th anniv. team)





BOWL SERIES RECORD

Bowl	Games	\mathbf{W}	L	T	P	PA
Belk	1	1	0	0	37	14
Bluebonnet	1	0	1	0	22	25
Capital One/Citrus /Tangerine	6	4	1	1	151	122
Chick-Fil-A/Peach	5	3	2	0	128	126
Cotton	3	2	1	0	44	49
TaxSlayer.com / Gato	r 4	2	1	1	80	74
Hall of Fame	1	0	1	0	24	27
Independence	2	2	0	0	68	35
Liberty	3	1	2	0	33	41
Music City	1	0	1	0	16	20
O'ahu	1	1	0	0	37	14
Oil	1	1	0	0	20	6
Orange	3	2	1	0	82	67
Outback	4	3	1	0	115	85
Presidential Cup	1	0	1	0	20	40
Rose	1	1	0	0	9	0
Sugar	9	4	5	0	187	175
Sun	3	1	1	1	26	58

SEC CHAMPIONSHIP GAME HISTORY

12/7/02	30	Arkansas	3	Atlanta, Ga.
12/6/03	13	LSU	34	Atlanta, Ga.
12/3/05	34	LSU	14	Atlanta, Ga.
12/3/11	10	LSU	42	Atlanta, Ga.
12/1/12	28	Alabama	32	Atlanta, Ga.

GEORGIA'S BOWL RESULTS

	GEORGIA'S BOWL RESULTS					
ı			1 28, Lost 19, Tied			
ı	Date	Bowl	Opponent	Score	Coach	
П	1-1-42	Orange	TCU	40-26	Wallace Butts	
ı	1-1-43	Rose	UCLA	9-0	Wallace Butts	
П	1-1-46	Oil	Tulsa	20-6	Wallace Butts	
П	1-1-47	Sugar	North Carolina	20-10	Wallace Butts	
П	1-1-48	Gator	Maryland	20-20	Wallace Butts	
П	1-1-49	Orange	Texas	28-41	Wallace Butts	
П	12-9-50	Pres. Cup	Texas A&M	20-40	Wallace Butts	
ı	1-1-60	Orange	Missouri	14-0	Wallace Butts	
П	12-26-64	Sun	Texas Tech	7-0	Vince Dooley	
П	12-31-66	Cotton	SMU	24-9	Vince Dooley	
П	12-16-67	Liberty	N.C. State	7-14	Vince Dooley	
П	1-1-69	Sugar	Arkansas	2-16	Vince Dooley	
ı	12-20-69	Sun	Nebraska	6-45	Vince Dooley	
П	12-31-71	Gator	North Carolina	7-3	Vince Dooley	
П	12-28-73	Peach	Maryland	17-16	Vince Dooley	
П	12-21-74	Tangerine	Miami, Ohio	10-21	Vince Dooley	
П	1-1-76	Cotton	Arkansas	10-31	Vince Dooley	
П	1-1-77	Sugar	Pittsburgh	3-27	Vince Dooley	
ı	12-31-78	Bluebonnet	Stanford	22-25	Vince Dooley	
П	1-1-81	Sugar	Notre Dame	17-10	Vince Dooley	
П	1-1-82	Sugar	Pittsburgh	20-24	Vince Dooley	
ı	1-1-83	Sugar	Penn State	23-27	Vince Dooley	
П	1-2-84	Cotton	Texas	10-9	Vince Dooley	
П	12-22-84	Citrus	Florida State	17-17	Vince Dooley	
П	12-28-85	Sun	Arizona	13-13	Vince Dooley	
П	12-23-86	Hall of Fame	Boston College	24-27	Vince Dooley	
ı	12-29-87	Liberty	Arkansas	20-17	Vince Dooley	
П	1-1-89	Gator	Michigan State	34-27	Vince Dooley	
ı	12-30-89	Peach	Syracuse	18-19	Ray Goff	
ı	12-29-91	Independence	Arkansas	24-15	Ray Goff	
ı	1-1-93	Florida Citrus	Ohio State	21-14	Ray Goff	
П	12-30-95	Peach	Virginia	27-34	Ray Goff	
ı	1-1-98	Outback	Wisconsin	33-6	Jim Donnan	
ı	12-31-98	Peach	Virginia	35-33	Jim Donnan	
ı	1-1-00	Outback	Purdue	28-25	Jim Donnan	
П	12-24-00	O'ahu	Virginia	37-14	Jim Donnan	
ı	12-28-01	Music City	Boston College	16-20	Mark Richt	
П	1-1-03	Sugar	Florida State	26-13	Mark Richt	
ı	1-1-04	Capital One	Purdue	34-27	Mark Richt	
П	1-1-05	Outback Bowl	Wisconsin	24-21	Mark Richt	
П	1-3-06	Sugar Bowl	West Virginia	35-38	Mark Richt	
ı	12-30-06	Chick-fil-A	Virginia Tech	31-24	Mark Richt	
П	1-1-08	Sugar Bowl	Hawai'i	41-10	Mark Richt	
П	1-1-09	Capital One	Michigan State	24-12	Mark Richt	
	12-28-09	Independence	Texas A&M	44-20	Mark Richt	
	12-31-10	Liberty	UCF	6-10	Mark Richt	
	1-2-12	Outback	Michigan State	30-33	Mark Richt	
	1-1-13	Capital One	Nebraska	45-31	Mark Richt	
	1-1-14	TaxSlayer.com	Nebraska	19-24	Mark Richt	
	12-30-14	Belk	Louisville	37-14	Mark Richt	

BOWL HONORS

BELK BOWL: Most Valuable Player — Nick Chubb, TB. Most Rushing Attempts 33 by Nick Chubb, TB; **Most Rushing Yards** — 266 by Nick Chubb, TB; **Longest** Non-Scoring Run — 82 yards by Nick Chubb, TB. Most Interceptions — 2 by Dominick Sanders, CB.

BLUEBONNET BOWL: Most TD Passes Caught — Carmon Prince, WR, 2.

BLUE-GRAY: Longest punt: 68 yards by Laneair Roberts, E, in 1956; Most Valuable Back for Grays: Charley Trippi, HB, 1944; Billy Mixon, LH, 1950; Theron Sapp, FB, 1958; Larry Rakestraw, QB, 1963.

COTTON BOWL: Game's Outstanding Player: Kent Lawrence, RB, 1966; John Lastinger, QB, 1984.

FLORIDA CITRUS/CAPITAL ONE BOWL: Most Valuable Player: James Jackson, QB, 1984; Garrison Hearst, TB, 1993; David Greene, QB, 2004; Matthew Stafford, QB, 2009; Aaron Murray, QB, 2013. Most Valuable Offensive Player: Lars Tate, TB, 1984; Garrison Hearst, TB, 1993; David Greene, QB, 2004. Most Valuable Defensive Player: Kevin Harris, CB, 1984; Mitch Davis, OLB, 1993; David Pollack, DE, 2004.

GATOR BOWL: Most Yards Passing: 215 by Johnny Rauch, QB, 1948; Most Passes Completed: 13 by Johnny Rauch, QB, 1948; Longest Pass: 58 yards by Johnny Rauch to Billy Henderson, 1948; Most Yards Passing (Team) — 215 by Georgia, 1948; Most Valuable Player: Jimmy Poulos, TB, 1971; Wayne Johnson, QB, 1989; Todd Gurley, 2014

HALL OF FAME BOWL: Most Valuable Offensive Player: James Jackson, QB, 1986; Most Valuable Defensive Player: Gary Moss, CB, 1986.

HULA BOWL: Most Valuable Player: Francis Tarkenton, QB, 1960, 19 x 33 passes for 204 yards; Freddie Gilbert, DE, 1984.

INDEPENDENCE BOWL: Most Valuable Defensive Player, Torrey Evans, ILB, 1991; Most Valuable Offensive Player, Andre Hastings, FLK, 1991; Aron White, TE, 2009

LIBERTY BOWL: Outstanding Back: Kent Lawrence, RB, 1967; Outstanding Lineman — Edgar Chandler, RT, 1967; Most Valuable Offensive Player: James Jackson, QB, 1987; Most Valuable Defensive Player: John Brantley, LB, 1987. Most Valuable Ga. Offensive Player: A.J. Green, WR, 2010; Most Valuable Ga. Defensive Player: Brandon Boykin, CB, 2010.

O'AHU BOWL: Most Valuable Player: Terrence Edwards, WR, 2000.

ORANGE BOWL: Total Offense (Rushing and Passing) — 382 yards by Frank Sinkwich, QB, 1942; Most TD Passes Thrown: 3 by Frank Sinkwich, 1942; Most Points Running and Passing: 24 by Frank Sinkwich, 1942; Best Punting Average: 46.9 by Bobby Walden, RHB, in 1960; **Most TD Passes** (Team) — 4 by Georgia, 1942; **Most** Passes Intercepted (Team): 6 by Georgia, 1942.

OUTBACK BOWL: Most Valuable Player: Mike Bobo, 1997; David Pollack, 2005; Brandon Boykin, 2012

PEACH BOWL/CHICK-FIL-A: Outstanding Defensive Player: Sylvester Boler, LB, 1973; Longest Punt: 67 yards by Don Golden, SAF, 1973; Most Valuable Offensive Player: Rodney Hampton, TB, 1989; Most Valuable Defensive Player: Morris Lewis, OLB, 1989; Most Valuable Offensive Player: Hines Ward, SE, 1995; Most Pass Attempts: 59, Hines Ward, SE, 1995; Total Offense: 469, Hines Ward, SE, 1995; Most Valuable Defensive Player: Whit Marshall, LB, 1995; Most Valuable Offensive Player: Olandis Gary, RB, 1998; Most Valuable Defensive Player: Champ Bailey, CB, 1998...

CHICK-FIL-A: Most Valuable Defensive Player LB Tony Taylor, Most Valuable Offensive Player: QB Matthew Stafford, 2006.

ROSE BOWL: All-Time 1st Team: Charley Trippi, LH, 1943 winner of Helms Award as game's outstanding player, Georgia vs. UCLA.

SENIOR BOWL: Most Points: 12 by Theron Sapp, FB, (tie with four others), 1959 and Fred Brown, HB, 1960. Outstanding Player Award: Theron Sapp, FB, 1959 (tie with Norm Odyniec, Notre Dame); Outstanding Back for South: Charley Britt, QB, 1960; Punting Average: 49.8 by Bobby Walden, RHB, 1961, on five punts.

SUGAR BOWL: Longest TD Pass: 67 yards, Charley Trippi, HB, to Dan Edwards, E, 1947; All-Sugar Bowl team: 1945-54: Joe Tereshinski, E, and Charley Trippi, LH, 1947; Most Valuable Player: Herschel Walker, RB, 1981; Musa Smith, RB, 2003; Marcus Howard, DE, 2008; Most FGs Att.: Billy Bennett, 2003, (5 tied); Longest FG: Brandon Coutu, 2008, 52 yards; Longest Kickoff Return: Ramarcus Brown, 2008, 90 yards

SUN BOWL: Most Valuable Player: Preston Ridlehuber, QB, 1964, total offense 164 yards; Most Valuable Lineman: Jim Wilson, RT, 1964; Peter Anderson, C, 1985 vs.







INDIVIDUAL RECORDS

RUSHING

RUSHING Most Rushes — 36 by Herschel Walker, 1981 Sugar Bowl Most Rushes — 66, 1978 Bluebonnet Bowl Most Yards — 266 by Nick Chubb, 2014 Belk Bowl Most Yards — 315, 1978 Bluebonnet Bowl **Most TDs** – 3 by Robert Edwards, 1998 Outback Bowl Most TDs - 4, 1998 Outback Bowl Longest Rush — 82 yards by Nick Chubb, 2014 Belk Bowl

PASSING

Most Pass Attempts — 59, 1995 Peach Bowl **Most Pass Completions** — 31 (x59) 1995 Peach Bowl **Most Yards** — 427 (18x33), 2013 Capital One Bowl Most TDs - 5, 2013 Capital One Bowl

TOTAL OFFENSE

Most Offensive Plays - 95, 1995 Peach Bowl Most Total Yards — 589 (on 71 plays), 2013 Capital One Bowl

FIRST DOWNS

Most First Downs Rushing — 17, 1978 Bluebonnet Bowl Most First Downs Passing — 15, 1995 Peach Bowl; 2004 Capital One Bowl; 2009 Capital One Bowl; 2014 TaxSlayer.com Bowl Most Total First Downs — 27, 1978 Bluebonnet Bowl and 2006 Sugar Bowl

TEAM RECORDS

SCORING

Most Points Scored — 45, 2013 Capital One Bowl Most TD's Scored — 6, 1942 Orange Bowl, 2009 Independence Bowl, 2013 Capital One Bowl

KICKING

Most Field Goals — 4 in 1995 Peach Bowl; 2003 Sugar Bowl; 2014 TaxSlayer.com Bowl Longest Field Goal — 52-yarder, 2008 Sugar Bowl Most PAT's - 5 in 2006 Sugar Bowl; 2008 Sugar Bowl, 2009 Independence Bowl

Most Punts — 11, 1981 Sugar Bowl **Highest Punting Average** — 48.3, 2008 Sugar Bowl

KICK RETURNS

Most Punt Returns — 9, 1971 Gator Bowl Most Punt Return Yards — 92, 2012 Outback Bowl Most Kickoff Returns — 7, 1950 Presidential Cup Most Kickoff Return Yards — 177 (5 returns), 2001 Music City Bowl Best Kickoff Return Average (min. 2) — 53.5 (2 ret.), 2009 Independence Bowl

DEFENSE

Most Points Allowed — 45, 1969 Sun Bowl **Fewest Rushing Yards Allowed** — minus 5, 2008 Sugar Bowl **Fewest Passing Yards Allowed** — 14, 1974 Tangerine Bowl Fewest Yards Total Offense Allowed — 128, 1964 Sun Bowl **Most Interceptions** — 5, 1991 Independence Bowl Most Sacks - 8, 2008 Sugar Bowl Most Offensive Plays Allowed - 92, 2009 Independence Bowl **Registered a Safety** — 1943 Rose Bowl; 1969 Sun Bowl; 1989 Peach Bowl;

Fewest Points Allowed — 0, 1960 Orange Bowl; 1964 Sun Bowl

GENERAL

Most Fumbles — 7, 1950 Presidential Cup; 1969 Sugar Bowl Most Fumbles Lost — 5, 1969 Sugar Bowl; 1978 Bluebonnet Bowl Most Penalties —11, 2008 Sugar Bowl **Most Yards Penalized** — 100, 2008 Sugar Bowl Largest Margin Of Victory — 31, 2008 Sugar Bowl Largest Margin of Defeat — 39, 1969 Sun Bowl Overtime Record — 2-1

2012 Outback Bowl; 2013 Capital One Bowl

Most Attempts — 59 by Hines Ward, 1995 Peach Bowl **Most Completions** — 31 (x59) by Hines Ward, 1995 Peach Bowl Best Percentage — 93% by Mike Bobo (26x28), '98 Outback Bowl

Most Yards — 427 by Aaron Murray, 2013 Capital One Bowl **Most Touchdowns** — 5 by Aaron Murray, 2013 Capital One Bowl Most Interceptions Thrown − 3 by Matt Robinson, 1977 Sugar Bowl **Longest Passing Play** — 87 yard TD from Aaron Murray to Chris Conley, 2013 Capital One Bowl

Most Yards Total Offense - 469 by Hines Ward, 1995 Peach Bowl

RECEIVING

Most Receptions — 12 by Hines Ward, 1998 Outback Bowl Most Yards — 205 yards by Tavarres King, 2012 Outback Bowl Most Touchdown Receptions — 2 by Carmon Prince, 1978 Bluebonnet Bowl; Rodney Hampton, 1989 Gator Bowl; Fred Gibson, 2004 Capital One Bowl; Aron White, 2009 Independence Bowl; Chris Conley, 2013 Capital One Bowl

SCORING

Most Points Scored — 18 by Rodney Hampton, 1989 Gator Bowl Most TD's Scored — 3 by Rodney Hampton, 1989 Gator Bowl; Robert Edwards, 1998 Outback Bowl

KICKING

Most PATs — 5 by Brandon Coutu in 2006 Sugar Bowl, 2008 Sugar Bowl; Blair Walsh in 2009 Independence Bowl; Marshall Morgan in 2013 Capital One Bowl

Most Field Goals — 4 by Kanon Parkman, 1995 Peach Bowl; Billy Bennett, 2003; Marshall Morgan, 2014 TaxSlayer.com Bowl

Most Points Kicking — 14 by Billy Bennett, 2003 Sugar Bowl **Longest Field Goal** — 52 by Brandon Coutu, 2008 Sugar Bowl Most Punts — 11 by Mark Malkiewicz, 1981 Sugar Bowl

Best Punting Avg – 49.2 by Brian Mimbs, 2009 Capital One Bowl

DEFENSE

Most Tackles — 15 by Ben Zambiasi, 1976 Cotton Bowl

Most Interceptions — 2 by Scott Woerner, 1981 Sugar Bowl;

Ronnie Harris, 1982 Sugar Bowl; Tony Taylor, 2006 Chick-Fil-A Bowl; Asher Allen, 2008 Sugar Bowl; Damian Swann, 2013 Capital One Bowl; Dominick Sanders, 2014 Belk Bowl

Longest INT Ret. for a TD - 81 by Gary Moss, 1986 Hall of Fame Bowl **Longest Fumble Ret. for a TD** — 10 yards, Jason Ferguson, 1995 Peach Bowl

PUNT/KICKOFF RETURNS

Most Punt Returns — 9 by Buzy Rosenberg, 1971 Gator Bowl Most Punt Return Yards — 92 by Brandon Boykin, 2012 Outback Bowl Best Punt Return Average (min. 2) — 19.5 (on 4 ret.) by Zippy Morocco, 1950 Presidential Cup

Longest Punt Return — 92-yards TD by Brandon Boykin, 2012 Outback

Most Kickoff Returns — 4 by Glynn Harrison, 1973 Peach Bowl; 4 by Asher Allen, Chick-Fil-A Bowl; 4 by Brandon Boykin, 2012 Outback Bowl

Most Kickoff Return Yards — 114 by Glynn Harrison, 1973 Peach

Best Kickoff Return Average (min. 2) — 53.5 (2 returns) by Brandon Boykin, 2009 Independence Bowl.

Longest Kickoff Return — 90 yards by Ramarcus Brown, 2008 Sugar Bowl

The historic Arch which sits on the edge of North campus was installed in 1864. For years, freshmen were forbidden to walk under the Arch. Violators risked punishment from upper classmen. Once rigidly enforced, the tradition of hazing of freshmen became passe'. However, many freshmen, learning of the tradition during orientation or from other sources, still choose to honor the century-old tradition.

The "G"

In 1963 after becoming the Bulldogs' Head Football Coach, Vince Dooley redesigned the football uniform choosing a red helmet with a black "G" on a white background as the dominate feature of the new uniform for the 1964 season.

He discussed with his staff that a forward-looking "G" would be an appropriate emblem for the helmet of the Georgia team. Dooley had just hired John Donaldson, former Georgia player from 1945 to 1948, as backfield coach. John was keen on the idea of a new image and volunteered his wife, Anne, who had a BFA in commercial art from UGA to design a logo for the new Georgia helmet with the general specifications Dooley had outlined. Dooley accepted Anne's original "G" which fit his vision for a forward look to Georgia's new emblem.

Since the Georgia "G" though different in design and color was similar to Green Bay's "G", Coach Dooley thought it best to clear the use of Georgia's new emblem with the NFL team. Athletic Director Joel Eaves called for permission which was granted. However, since its inception in 1961, the Green Bay "G" has been redesigned several times and now looks like Georgia's original 1964 "G." Georgia is proud that the Packers apparently liked the special nuances of the Bulldogs' forward-looking "G."

Georgia's oval "G", eventually replacing Georgia's old block "G" as the official UGA symbol, has stood the test of time. It made its first appearance in the opening game in 1964 and was an immediate hit with the Georgia fans, especially after Dooley's first three teams were so successful—highlighted by the 1966 SEC Championship.

"Silver Britches"

Silver Britches were an innovation of Coach Wally Butts, who took over as head coach in 1939. The handsome pants, complimented by a bright red jersey, made for a striking uniform. Through the years, fans referred to the Bulldogs' silver britches in their chants and on banners, but the phrase really caught on in the early fifties with a cheer, banners, and colorful vests that proclaimed "Go, You Silver Britches." Coach Vince Dooley re-designed the uniform when he came in 1964 and used white pants; however, he re-instituted the silver britches in 1980 just prior to what turned out to be Georgia's national championship season.

The Chapel Bell

The ringing of the chapel bell after a Georgia victory is a tradition that continues even though freshmen are no longer ordered to do the chore. In the 1890's, the playing field was located only yards from the Chapel and first-year students were compelled to ring the bell until midnight in celebration of a Bulldog victory. Today students, alumni, and townspeople still rush to the Chapel to ring the bell after a gridiron victory.



The Arch



Chapel Bell





"Bulldogs"



"Between the Hedges"



"Lone Trumpeter"



"Silver Britches"

"Glory, Glory"

Among the University's oldest and most lasting traditions is the school fight song, "Glory, Glory" which is sung to the tune of "The Battle Hymn of the Republic." It was sung at games as early as the 1890's, but arranged in its present form by Georgia's immortal musician-composer Hugh Hodgson in 1915. There have been many Bulldog songs through the years and at least two collections dating back to 1909 have been published, but none have enjoyed more acceptance than "Glory, Glory."

"How 'Bout Them Dogs"

This is a slogan of recent vintage, but one that has become a battle cry of Bulldog fans probably because of its obvious grammatical slur. It first surfaced during the mid to late 1970's especially during the 1978 season when the Bulldogs posted several remarkable, come-from-behind victories. It gained national attention and exposure when Georgia won the national championship in 1980. A major wire-service used the phrase in its story of Georgia's victory over Notre Dame and many newspapers picked it up in glaring headlines across the country proclaiming "How 'Bout Them Dogs!"

"Bulldogs"

Many oldtimers say Georgia acquired the nickname, "Bulldogs," because of the strong ties with Yale whose nickname is "Bulldogs." Georgia's first president, Abraham Baldwin, was a Yale man and the early buildings on campus were designed from blueprints of the same buildings at Yale. However, the first references to the nickname "Bulldogs" actually came in the 1910's (1911-20) by Atlanta newspaper writers covering both football and baseball games. Although used occasionally during the previous decade, the nickname began to be consistently used around 1920.

On Nov. 3, 1920, Morgan Blake of the Atlanta Journal wrote about school nicknames and said "The Georgia Bulldogs would sound good because there is a certain dignity about a bulldog, as well as ferocity." After a 0-0 tie with Virginia in Charlottesville on Nov. 6, 1920, Atlanta Constitution writer Cliff Wheatley used the name "Bulldogs" in his story five times. Gene Hinton also used the term "Bulldogs." The nickname seemed to be off and running.

'Between The Hedges"

A reference to Sanford Stadium that dates to the early 1930's. The famous Chinese privet hedges that surround Sanford's playing field were only one foot high when the stadium was dedicated in 1929 and were protected by a wooden fence. It was natural for a clever sports writer, referring to an upcoming home game, to observe "that the Bulldogs will have their opponent 'between the hedges." At least one old-timer says the phrase was first coined by the legendary Atlanta sportswriter Grantland Rice.

"Lone Trumpeter"

Seven minutes before kickoff in Sanford Stadium, the Bulldog Nation directs its attention to a lone trumpeter standing in the upper deck of the southwest corner of the stadium. The soloist is recognized and begins to play the first 14 notes of "The Battle Hymn of the Republic." The Battle Hymn solo was originally composed in 1987 as a student project by Jeff Simmons and became a part of the pre-game traditions in 2000. Each year, 25-30 members of the Redcoat Band audition for one of the 4-5 soloist positions.



Although the University of Georgia is now known as the home of Uga, the pure white English bulldog, several mascots led the Red and Black before Frank W. Seiler provided the current lineage beginning in 1956.

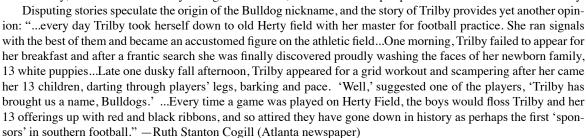
1890s

The Goat, Feb. 22, 1892

Georgia's mascot for its first football game against Auburn, February 22, 1892 in Atlanta, Ga., was a goat. Old newspaper clippings indicate that the goat wore a black coat with red U.G. letters on each side. He also had on a hat with ribbons all down his high horns, and the Auburn fans yelled throughout the game "shoot the billy-goat."

Trilby, 1894

In 1894, Georgia's mascot was a solid white female bull terrier owned by a student, Charles H. Black, Sr., of Atlanta. Trilby, named after a novel by George Du Maurier, served as the campus pet and mascot for Chi Phi fraternity.



"After the rein of Trilby and her family, chaos developed in the mascot department at the university. Many games had several, depending on which alumnus got his dog to the game first." -AJC, Nov. 18, 1962



1940s

Mr. Angel, 1944-46

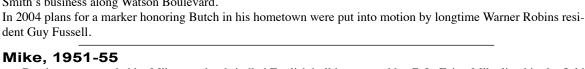
Mr. Angel, a brindle and white colored English Bulldog owned by Eastman, Ga., physician, Warren Coleman, filled a void during some of the war years. There was no mascot roaming the sidelines and Coleman took Mr. Angel to games and stood with him on the sidelines. His picture on the field and with the Georgia cheerleaders appears in the 1945 and '46 UGA annual, the Pandora.

Mr. Angel

1950s

Butch, 1947-50

Butch was a brindled English bulldog owned by Mabry Smith of Warner Robins, Ga. He was spotted by students who were attending the 1946 Georgia-Georgia Tech game in Athens, and the canine appeared to be suited for the mascot position. Smith agreed to loan Butch to the University during the football season along with a female puppy named Tuffy. The female died of a heart attack following the Georgia-Kentucky game in 1948, but Butch continued to serve. Spending the off-season at Smith's home in Warner Robins, Butch was tragically shot in the summer of 1951 by a policeman after the dog escaped from his pen and was found roaming the streets. Butch is buried behind Smith's business along Watson Boulevard.



Butch was succeeded by Mike, another brindled English bulldog, owned by C. L. Fain. Mike lived in the field house on campus and died of natural canine causes in 1955. As his master's thesis, Gene Owens of Fort Worth, Texas, cast the bronze statue of Mike which is located at the entrance of Memorial Hall.

1956 - Uga Takes the Field

In the last 100 years of intercollegiate football, Georgia's UGA has established himself as the nation's most well-known mascot. The line of pure white English bulldogs, which epitomizes everything Georgia, has been owned by the Frank W. "Sonny" Seiler family of Savannah, Ga., since Uga I first graced the campus in 1956.

Through the years, Uga has been defined by his spiked collar, a symbol of the position which he holds. He was given his name, an abbreviation for the university, by William Young of Columbus, a law school classmate of Seiler. Each of the Uga mascots is awarded a varsity letter in the form of a plaque, identical to those presented to all Bulldog athletes who letter in their respective sports.

As determined and published by the Pittsburgh Press, the University of Georgia is the only major college that actually buries its mascots within the confines of the stadium. Ugas I, II, III, IV, V, VI, VII and VIII are buried in marble vaults near the main gate in the embankment of the South stands. Epitaphs to the dogs are inscribed in bronze, and before each home game, flowers are placed on their graves. The memorial plot attracts hundreds of fans and visitors each year.

For the past 20 years, UGA's jerseys have been custom-made at the beginning of each season from the same material used for the players' jerseys. Old jerseys are destroyed.

UGA's on-field home is a permanent air conditioned doghouse located next to the cheerleader's platform, providing comfort in the heat of August and September. The custom-made doghouse is a gift from the Bahamian Bulldog Club of Nassau, Bahamas, through the courtesy of Fred Hazlewood.

UGA, THE MASCOT LEGACY 4



1960s



Uga I, 1956-66 — "Hood's Ole Dan" Record: 53-48-6

The current Uga line of solid white English bulldogs began with Uga I, Hood's Ole Dan, born Dec. 2, 1955, in Columbus. Uga I was given to Cecelia Seiler by a friend, Frank Heard of Columbus and appeared in his first game in the 1956 home opener. As recalled by Sonny Seiler, "...his original red jerseys were made by Cecelia. It was necessary to take up children's t-shirts to fit the dog in the right places. There is no telling how many of these jerseys he wore out. During the early games in Athens, especially the hot ones before he had a dog house, the large green hedges that surround Sanford Stadium afforded welcomed shade in the heat of battle. Unfortunately, the hedges constantly tore these jerseys and new ones had to be made." Epitaph: Damn Good Dog

Uga II, 1966-72 — "Ole Dan's Uga" Record: 42-16-3

Uga I was succeeded by his son, Ole Dan's Uga at an impressive pregame ceremony at Homecoming, 1966. With the Georgia Redcoat Band lining the field, Uga II was led to the center of the field by Charles Seiler, son of Sonny and Cecelia. The student body erupted in a cheer that was picked up by the entire stadium, "Damn Good Dog!" Uga II had an impressive reign as Georgia participated in five bowl games and won two SEC championships.

Epitaph: Not Bad for A Dog



Uga III, 1972-80 — "Seiler's Uga Three"

Record: 71-32-2

Born Oct. 9, 1972, Seiler's Uga III was present for Georgia football's finest moment as Herschel Walker took the Bulldogs to the 1980 national championship. He led Georgia to six bowl games in nine years and closed out his career in ultimate fashion winning the 1980 NCAA championship. Uga III retired on the 100th football game of his career, marking the season-opener of the 1981 season. He died just weeks later. Epitaph: How 'Bout This Dawg



Uga IV, 1981-89 — "Seiler's Uga Four"

Record: 77-27-4

Uga IV was perhaps the most active of all the Georgia mascots, standing as the only one to attend a bowl game every year of his service (1981-89). He took over for Uga III in the 1981 season opener and over the next nine seasons, led Georgia to a record of 77-27-4. The highlight of his career was his personal appearance at the Heisman Trophy Banquet with Herschel Walker in New York on December 9, 1982. Uga IV was escorted through thebanquet hall by the president of the Downtown Athletic Club, and was earlier photographed with Herschel by photographers from across the country. The proud Bulldog donned his game jersey for the outing and added the formal touch of a collar and black tie. Uga IV was the first mascot invited to the Heisman Banquet.Declared "Dog of the Decade" by Vince Dooley in 1991, Uga IV was posthumously awarded the highest honor available to University of Georgia mascots — the Georgia varsity letter. Epitaph: The Dog of the Decade



1980s

Otto, 1986 — "The Substitute"

Record: 3-1

Although Otto was not pure white like his father, he was called upon to fill in for his younger brother, Uga IV, who injured ligaments in his left hind knee when jumping off a hotel bed before the Vanderbilt contest. In four games during the 1986 season, Otto led the team to a 3-1 record and also co-mascotted (along with Uga IV), a victory over instate rival Georgia Tech. After winning his first two games, fans cheered, "2-and-0 with Otto!" Dooley, serving as head coach during Otto's brief tenure, favored the substitute the most. "I have always had a great affection for those who came off the bench and performed, and he did that and had a great time," Dooley said. Otto is buried in the Seiler's backyard.

1990s



Uga V, 1990-99 — "Uga IV's Magillicuddy II" Record: 65-39-1

In the first game of 1990, Uga V officially began his reign as the Georgia mascot taking over from his father Uga IV, who passed away at his home in Savannah on Feb. 26, 1990. Uga V was the last pup sired by Uga IV and was born on March 6, 1990. Named in honor of one of the greatest Bulldogs, Dan Magill, former Assistant Athletic Director for Public Relations and longtime tennis coach and sports information director. Surprisingly, the Seiler family became aware that Uga IV's mate was expecting only 10 days before the litter was due. This notice came a week after Uga IV had passed away at his home in Savannah from kidney failure. There were only three pups in the litter and the last one born on March 6 was the only solid white male. Uga V had been perhaps the most well known of all the Bulldog mascots, highlighted by his appearance on the cover of the April 28, 1997, Sports Illustrated which declared him the nation's best college mascot. Rocketing to stardom, he also appeared in Clint Eastwood's "Midnight In The Garden



GEORGIA BULLDOGS

UGA V (cont'd.)

Of Good And Evil" — filmed in his hometown of Savannah, Ga. Uga V also presided over Georgia's most successful collective sporting effort in department history as the Bulldogs claimed four NCAA team titles during the 1998-99 season — women's swimming and diving, women's gymnastics, men's tennis and men's golf — and placed second in the Directors' Cup race. He died on Nov. 22, 1999, just over two months after his retirement. Epitaph: "Nation's Best College Mascot"—Sports Illustrated

Uga VI, 1999-2008 - "Uga V's Whatchagot Loran" Record: 87-27

In 2007, Uga VI became the winningest mascot in school history and owned a record of 87-27. The fall of 2008 would have been his 10th season after Uga VI reigned over more games than any other mascot with 114. He died on June 27, 2008. In his last game, the Bulldogs defeated Hawai'i 41-10 in the Allstate Sugar Bowl in New Orleans on Jan. 1, 2008. Georgia finished the season ranked second in the AP poll.

The pregame passing of the bone ceremony from Uga V to his heftier and friskier son, Whatchagot Loran, took place at the 1999 Georgia-South Carolina contest. Only a year old at his coronation, Uga VI stands as the biggest of all the Uga mascots weighing in at 65 pounds -20 pounds heavier than his father.

His first season climaxed in a magnificent come from behind victory over Purdue at the Outback Bowl in Tampa. The comeback from a 25-point deficit marked an unprecedented feat in Georgia annals and the largest comeback in collegiate bowl

The 2000 season ended in Hawaii, but due to the distance and a quarantine rule, Uga VI missed the O'ahu Bowl, marking the first time the Georgia mascot had missed the postseason game since the 1969 Sun Bowl.

Alongside first-year head coach Mark Richt, Uga VI saw his third consecutive 8-4 season, which included a 26-24 win at then-No. 6 Tennessee for the Bulldogs' first win in Knoxville since 1980.

Uga VI and Georgia experienced their best season in two decades as the 2002 Bulldogs won a record 13 games (to only one loss), and topped Arkansas to win the program's first league title since 1982. And Uga VI roamed the sidelines as the Bulldogs defeated Florida State in the 2003 Nokia Sugar Bowl, 26-13.

The 2006 season marked the 50th anniversary of the Uga legacy of mascots at UGA. Georgia returned to Atlanta, Ga. to defeat Virginia Tech in the Chick-fil-A Bowl on December 30, 2006 to end the season with a 9-4 record.

In 2007, Uga VI passed Uga IV (77-27-4) for the most wins of any bulldog in school history.

Epitaph: A Big Dog For A Big Job, And He Handled It Well



2000s

Uga VII, 2008-2009 - "Loran's Best" Record: 16-7

The seventh in the Uga line of Georgia mascots was introduced to the Georgia people on Aug. 30, 2008, during pre-game ceremonies of the Bulldogs' season opener against Georgia Southern.

"Loran's Best" officially became "Uga VII," when he was introduced for the first time to the Sanford Stadium crowd prior to kickoff of the Georgia vs. Georgia Southern game. He was escorted onto the field by members of the Frank W. "Sonny" Seiler family of Savannah who have owned the continuous line of mascots since Uga I took up the mantle in 1956.

Uga VII passed away unexpectedly on Nov. 19 of heart-related causes. It was the Thursday before the final home game of the 2009 season and the Bulldogs did not have a live mascot at the game. Instead, a wreath was placed on UGA VII's doghouse, and the players wore a special UGA VII decal on their helmets to remember him. "Russ," the five-year-old half brother of Uga VII, served as the Bulldog mascot for the Georgia Tech game in Atlanta and helped his squad to a 30-24 win. He was the first substitute mascot since "Otto" in 1986. "Russ" also served as the mascot in the 2009 bowl game. Epitaph: Gone Too Soon



Uga VIII, 2010 - "Big Bad Bruce" Record: 4-2

Born Sept. 12, 2009 in Savannah, Ga., Uga VIII is the grandson of Uga VI. He carries on the tradition of more than 60 years of all-white bulldogs bred by Frank "Sonny" Seiler and family.

Uga VIII was named in honor of Dr. Bruce Hollett from the University's School of Veterinary Medicine. Dr. Hollett has been a long time caregiver for the famed line of English bulldogs. UGA VIII served six games in the 2010 season before he became ill and missed the AutoZone Liberty Bowl. He passed away with lymphoma on February 4, 2011. Epitaph: He Never Had A Chance



Uga IX, 2012-Present - aka "Russ," 2009-2012 Record: 16-9 **Total Current Record: 44-19**

Uga IX

Uga IX, formerly "Russ," the half-brother of Uga VII, served as an interim Bulldog mascot for a total of 25 games. He worked nine games during the 2009 and 2010 seasons after Uga VII and VIII passed away. He roamed the sidelines at all 14 games during the 2011 season. He then served for two wins at the beginning of the 2012 season before being promoted as Uga IX prior to the Florida Atlantic game on Sept. 15, 2012. His time as mascot has included the 2011 and 2012 SEC Eastern Division championships, three road wins at Georgia Tech and a victory over Texas A&M in the 2009 Independence Bowl in Shreveport, La. He completed 2012 with a 12-2 record and a win over Nebraska in the Capital One Bowl. In 2013, he finished with an 8-5 record before the Bulldogs completed the 2014 season with a 10-3 mark, capped by a victory over 20th-ranked Louisville in the Belk Bowl.



Southeastern Conference

The Southeastern Conference, now into its 83rd storied year of athletic achievements and academic excellence, has built perhaps the greatest tradition of intercollegiate competition of any league in the country since its inception in 1933.

Since its formation, the SEC achieved both stature and stability by designating governing/voting power to the presidents of the member institutions. They have determined the policies of the conference and, through the years, this involvement has been the principal source of strength in the evolution of the SEC. Throughout its history, the SEC has provided leadership on the vital issues facing intercollegiate competition. In 1993, the member institutions adopted The Principles of Gender Equity. Committed to increasing the quantity and quality of women's athletic opportunities, each school will provide at least two more women's intercollegiate programs than the number of men's.

On July 1, 2012, the conference expanded to 14 teams, welcoming Missouri and Texas A&M. It was the first expansion in the SEC since 1992 when Arkansas and South Carolina came into the SEC. The four schools join charter members Alabama, Auburn, Florida, Georgia, Kentucky, LSU, Ole Miss, Mississippi State, Tennessee and Vanderbilt to form the current membership. The addition of Arkansas and South Carolina allowed for the SEC to split into divisional play and have the nation's first-ever Division I football conference championship game in 1992.

SEC schools began athletic competition with one another almost 100 years ago as members of the Southern Intercollegiate Athletic Association. Seven institutions (Alabama, Auburn, Georgia, Georgia Tech, North Carolina, Sewanee and Vanderbilt) attended the SIAA organizational meeting of faculty representatives, called by Dr. William L. Dudley of Vanderbilt, in Atlanta on Dec. 22, 1894.

The first football game in the Southeast was played April 9, 1880, on the ground now called Old Stoll Field at the University of Kentucky. Kentucky A & M (now UK) organized a team and in November 1881, played Transylvania College in a three-game series. By 1895, 11 current SEC members were playing football.

The administration of women's athletics officially came under the auspices of the conference office on Sept. 1, 1984. The SEC currently regulates nine men's sports and 12 women's sports: Men - baseball, basketball, cross country, football, golf, swimming, tennis and track (indoor and outdoor); Women - basketball, cross country, equestrian, golf, gymnastics, soccer, softball, swimming, tennis, track (indoor and outdoor) and volleyball.

Since 1990, the SEC has won 160 national team championships for an average of more than six per year. In 2013-14, ten SEC schools placed in the top 40 of the NACDA Director's Cup rankings.

Redcoat Band



The University of Georgia Redcoat Band is considered by many to be the "heart" of the Bulldog Spirit. The 440-member component of the Hugh Hodgson School of Music was the first SEC band to receive the prestigious Sudler Trophy for long-term musical and visual excellence in 2000. Dr. Michael C. Robinson is the Director of Athletic Bands and the Director of the

111th edition of the Redcoat Band. Other directors include Director of Bands Dr. Cynthia Johnston-Turner, Associate Director of Bands Jaclyn Hartenberger, and Assistant Directors of Bands Brett Bawcum and Rob Akridge.

An extensive staff is vital to the operation of the Redcoat Band. UGA alumnus Tom Wallace prepares the band's musical arrangements while alumnus John Cypert oversees the scoring and instruction for the UGA Drumline. The auxiliary units of the band (Georgettes, Majorettes, Flagline, and Feature Twirler) are under the leadership of Coordinators Ashley Clark and Cassie Moates. Rebecca Yarbrough, Redcoat Band Administrative Assistant, oversees all office matters. The Properties Crew Chiefs, Matt Eady and Anna Schmidt, are responsible for the band's logistical concerns. Kappa Kappa Psi, a band service fraternity, undertakes many projects serving the entire band program.

The talented students of the Redcoat Band are the key to the organization's success. Being a Redcoat requires an academic background of significant accomplishment and a great deal of talent and preparation in one's area of performance specialty. Redcoats commit themselves to 6 to 8 hours of rehearsal per academic week while maintaining some of the highest grade-point averages at UGA. Though some 25% of its members are music majors, most are pursuing degrees from many of the other academic disciplines at the university. The uniquely diverse student population that makes up the Redcoat Band contributes to an organization of which Georgia supporters can be justifiably proud. Its colorful presence, limitless school spirit, and exciting music and motion are a part of what makes college football so special to Bulldog fans.

Keep your seats, everyone, the Redcoats are coming!

2015-2016 **UGA Cheerleading**

First Row (L-R) - Sydney Smith, Caroline Ridley, Caroline Brown, McKenzie Rutan, Ashleigh Morris. Second Row (L-R) - Colby Sycoff, McKenna Cornett, Michelle Luce, Benjie Klouda, Sarah Trowbridge, Callie Walraven, Emily Johnson, Abbey Coppenger

Third Row (L-R) – Chloe Deitrich, Cassie Koes, Maggie McGovern, Lexie Williams, Caroline Glessner, Alison Forehand, Olivia Gagnier, Kendra Fiori, Taylor Turnipseed

Fourth Row (L-R) - Ashley Gordon, Jack Bentley, Brooke Montgomery, Doug Legg, Kate Rider, Drew Hixson, Makenzie Blalock, Trey Fountain, Deja Jackson, Andrew Hutto, Meredith Hunnicutt, Michael Kalinin, Makenzie Kitchens, Josh Burns, Michael Yang

NOT PICTURED: Mackenzie Carlson, Austin Edquist, Madeleine Laymac, Rilee Racine, Alex Stephens, Alex Vick

SPIRIT COORDINATOR: Ben O'Brien





DOGS





ere W. Morehead became the University of Georgia's 22nd President on July 1, 2013. Prior to becoming President, he served UGA in many key administrative roles, including Senior Vice President for Academic Affairs and Provost, Vice President for Instruction, and Associate Provost and Director of the Honors Program.

President Morehead is the Meigs
Professor of Legal Studies in the Terry
College of Business, where he has held
a faculty appointment since 1986. He is
a co-author of several books and book
chapters, including The Legal and Regulatory Environment of Business, and he
has published scholarly articles on legal
topics ranging from export controls to
jury selection. He has served as editorin-chief of the American Business Law
Journal and previously held several other
editorial board positions with the ABLJ.

President Morehead has received



several university-wide teaching awards, including the Josiah Meigs Award— UGA's highest honor for teaching excellence—the Richard B. Russell Award for Excellence in Undergraduate Teaching, the Teacher of the Year Award in the Terry College of Business, and the Lothar Tresp Outstanding Honors Professor Award. He also received the Distinguished Service Scroll Award, the Law School Alumni Association's highest honor, and has been included in Georgia Trend's list of Most Influential Georgians for two consecutive years.

President Morehead is the first alumnus of UGA to be named President in more than forty-five years. He received his law degree (J.D.) from the University of Georgia in 1980 and served as an Assistant United States Attorney with the Department of Justice from 1980 to 1986.

Athletic Board

The business and affairs of the Georgia Athletic Association are managed by the Board of Directors. The Board has general control of the business and affairs of the Association, subject to the express limitation that all operations of the Association shall be subject to the powers vested by laws of the State of Georgia in the Board of Regents of the University System and the powers delegated by the Regents to the Chancellor of the University System and the President of UGA.

Pres. Jere W. Morehead, Chairman Dr. Pamela Whitten, Vice Chair Professor David E. Shipley, Secretary Mr. Ryan A. Nesbit, Treasurer

APPOINTED FACULTY MEMBERS

Dr. K. Paige Carmichael Dr. George C. Foreman Dr. Gregory H. Robinson

FACULTY ELECTED BY UNIVERSITY COUNCIL

Dr. Janet E. Frick Dr. Audrey A. Haynes Dr. Jennifer A. Samp

ALUMNI

Chris Cummiskey
The Hon. Steve C. Jones
Donald M. Leebern, III
Jon C. Stinchcomb
The Hon. Lisa G. Wood
Joel O. Wooten, Jr.
William D. Young, Jr.

PRESIDENT, ALUMNI ASSOCIATION

Ruth Ann Bartlett

STUDENT REPRESENTATIVES

Bert F. Thompson, Jr. Mary Beth Box Kisean Smith

David Shipley

Faculty Athletics Representative







EORGIA

U





Greg McGarity

J. Reid Parker Director of Athletics

thens native and University of Georgia graduate Greg McGarity was named Director of Athletics at UGA on August 13, 2010, after serving 18 years in the athletic department at the University of Florida.

Since that time, McGarity has injected a program of imagination and innovation into the Georgia Athletic Association with emphasis on exploring

new ideas and initiatives designed to move the organization forward in all areas of competition, academics, and service.

Among the many initiatives are a nutrition program for all sports, greater emphasis on customer service as well as community service, scoreboard upgrades enhancing the in-game experience for guests and patrons in all sports, and development of leadership programs fostering staff development. In addition, he has encouraged the experimentation of new ideas such as moving volleyball competition to Stegeman Coliseum and helping bring a sold-out concert (Jason Aldean, 65,000) to Sanford Stadium for the first time in stadium history. He was also instrumental in development and implementation, along with Nike, of a new brand identity program which brings consistency in use of colors, logos, lettering and numerals to Georgia sports teams.

McGarity oversees a 21-sport athletics program supported by a budget of \$99 million. Since he became Director of Athletics, UGA teams have won national championships in women's swimming and diving (2013-14) and equestrian (2014) and SEC championships in men's tennis (2011, '13, '14, and '15), women's tennis (2013), women's tennis SEC Tournament ('14), women's swimming and diving (2011, '12, '13, '14, and '15), men's tennis SEC Tournament (2012 and '13), and two SEC eastern division titles in football (2011 and 2012). During that time 18 different Georgia teams have been ranked in the nation's top 20 and 10 in the top ten. Georgia's standing in the Learfield Director's Cup, which annually measures athletic teams success in NCAA championships, has improved from 20th in 2011 to 10th in 2013 and is consistently in the top 20.

McGarity has also been a standard bearer for academic achievement. Since his arrival, Georgia student-athletes have been the recipients of eight NCAA Post Graduate Scholarships, 21 CoSIDA Academic All-American awards, three NCAA Top Ten honors, three SEC Boyd McWhorter SEC Scholar-Athletes of the Year, and two SEC Brad Davis Awards.

In addition, he has been at the forefront of facility expansion and renovation. Recently completed are a \$12 million Foley Field (baseball) facility renovation, and new scoreboards/video boards at baseball, softball and soccer. New sound systems in Stegeman Coliseum and Sanford Stadium have also been installed to improve the fan experience, as well as improved rest rooms and concessions stands. In addition, a new Indoor Athletic Facility is scheduled to be constructed adjacent to the Butts-Mehre Building, which will provide a facility for all sports to use.

McGarity was appointed as the athletic director's representative to the SEC Executive Committee in 2013. He was named recipient of the 2013 Tom Osborne Award presented by the Collegiate and Professional Sports Dietitians Association (CPSDA) for special achievement and contributions to advanced-practice sports nutrition. A 1976 graduate of UGA's Grady College of Journalism and Mass Communication, McGarity is a 2012 inductee into the Grady Fellowship, a recognition program to honor those whose influence, achievements and service to the media professions have enhanced the reputation of the Grady College.

He served on the NCAA Division I Football Issues Committee from 2012-14. McGarity is also currently serving on the NCAA National Letter of Intent Football Recruiting Group, SEC Fan Experience Working Group, and the U.S. Tennis Association Athletic Director's Advisory Group.

McGarity was a letterman on the 1973 Bulldog tennis team and following

graduation began his professional career at UGA. After serving as a student assistant from 1973-77, he held positions as assistant sports information director and head women's tennis coach (1977-81), administrative assistant (1982-88), and assistant athletic director for facilities and event management (1988-92).

McGarity is married to the former Sheryl Holland, who graduated from UGA in 1976 with a Bachelor of Science degree in education. They have one son, Alex, a graduate of the University of Florida and the University of

Administrative Staff



Carla Williams Deputy Athletic Director



Jim Booz Sr. Assoc. AD/ Compliance



Ron Courson Sr. Assoc. AD/ Sports Med.



Claude Felton Sr. Assoc. AD/ Sports Comm.



Glada Horvat Sr. Assoc. AD./ Academics & **Eliaibility**



Andy Platt Sr. Assoc. AD / CFO



Ted White Sr. Assoc. AD / Academic Services



Matt Brachowski Assoc. AD / Event Management

ORGIA



Tim Cearley Assoc. AD/ Ticket Operations



Stephanie Ransom Assoc. AD/ **Business Ops**



Alan Thomas Assoc. AD/ External Operations



John Bateman Asst. AD/ Marketing



Steve Bryant Asst. AD/ Sports Med.



Emily Deitz Asst. AD/ **Promotions**



Steve Flippen Asst. AD/ Compliance



Rhonda Kilpatrick Asst. AD/ Academics & Eligibility



Christie Purks Asst. AD/ **Event** Management



Melvin Robinson Asst. AD/ Facility Ops



Mark Slonaker Exec. Director, Ga. Bulldog Club





2015



UGA ATHLETIC STAFF



Chris Argo	Information Technology
Greg Bailey	Facilities
Amy Bales	Human Resources
	Sports Communications
John Bateman	Marketing
Jack Bauerle	Head Swim Coach
	Grounds
Ben Beaty	Sports Communications
Brad Bell	Development
	Academics
Meghan Boenig	Head Equestrian Coach
	Grounds
	Compliance
	Building Services
Barbara Boyd	Travel
Matt Brachowski	Event Management
	Nutrition
	Head Women's Golf Coach
	Sports Medicine
	Development
	Tickets
	Building Services
	Facilities
	Sports Communications
	Academics
	Academics
	Sports Medicine
Ioni Crenshaw	Head W. Basketball Coach
Jeff Daniel	Information Technology
	Development
Emily Deitz	Promotions
	Building Services
	Facilities
	Head Men's Tennis Coach
Shannon Dolezal	Sports Medicine
	Head Gymnastics Coach
	Event Management
Melvin Flder	Equipment
	Development
	Academics
	Building Services
	Sports Communications
	Head Men's Basketball Coach
	Engineer
TATOM I TOUTHAIL	

John Frierson	Tennis Curator
Leigh Futch	
Jen Galas	Sports Communications
Bryant Gantt	Student Services
Courtney Gay	Academics
Linda Glenn	Building Services
Benito Gonzalez	Facilities
Patrick Gray	Development
Ashley Gresham	Academics
Matt Grogan	Academics
Chris Haack	Head Men's Golf Coach
Scott Hallberg	
Sarah Hebberd	Compliance
Jolie Helton	Promotions
Hunter Hinkle	Equipment
Tim Hix	Sports Communications
Norma Holliday	Business
Glada Horvat	Student Services
Barbara Howell	Development
Karen Huff	Sports Communications
Dolores Hughes	Development
Brad Hutcherson	Facility Operations
Julianna Jeffers	
Jeremy Jenkins	Tickets
Andre Johnson	
Donna Johnson	Building Services
Michelle Jones	Hospitality
Nick Jones	Academics
Rachel Jones	
Sharon Kelley	
Jen Ketterly	Nutrition
Rhonda Kilpatrick	Eligibility
Justin Klein	Nutrition
Elizabeth Klueter	
Katrin Koch	
Cory Kopaniasz	
Heather LaBarbera	
Christopher Lakos	
Ludlow Lawson	
Billy Lesesne	
Jay Lowe	Development
Gayle McBride	
Ryan McBroom	
Diane McCauley	Facilities
Greg McGarity J. Re	eid Parker Dir. of Athletics
Robert Miles	
Keith Mitchell	Facilities

Mike Mobley	Sports Communications
Ashley Montgomery	Academics
Daniel Moore	Grounds
Lisa Moss	Building Services
	Head Track & Field Coach
	Spirit Coordinator
Christy Por	Building Services
	Facilities
Jonathan Paulish	Equipment
	Business Office
Daniel Prince	Grounds
Christie Purks	Event Management
Jeff Puryear	Grounds
Stephanie Ransom	Business Office
	Facilities
	Building Services
	Business Office
	Promotions
	Development
Rodney Smith	Facilities
	Sports Communications
Brett Strahm	Academic Counseling
Lizzy Stemke	Head Volleyball Coach
	Building Services
Tanner Stines	Internal Operations
Joshua Stokes	Grounds
Scott Stricklin	Head Baseball Coach
Brittany Tankersley	Academic Counseling
	Building Services
	Program Coordinator
	External Operations
	Internal Operations
Indi Tambull	Building Services
	Tickets
	Head Women's Tennis Coach
	Marketing
	Business
	Academics
Peggy Whitfield	Human Resources
Wendy Whittington	Tickets
Dave Williams	Event Management
	Video
Carla Williams	Deputy Director of Athletics
Chris Williamson	Facilities
	Facilities
	Building Services
	Grounds
Paul Zakrewski	Grounds

DEWEY DEAN EMPLOYEE OF THE YEAR AWARD

1994 - Mark Caldwell

1995 - Lewis Gainey

1996 - Glada Gunnells Horvat

1997 - Dewey Dean

1998 - Dick Copas

1999 - Elaine Craine &

Elaine Thacker

2000 - Ray McEwen

2001 - Steve Bryant

2002 - Jack Ollie

2003 - Mike Dillon

2004 - Tim Cearley 2005 - Ann Hunt

2006 - Harris Patel

2007 - Robert Miles

2008 - Christie Purks

2009 - Peggy Whitfield

2010 - Barbara Boyd

2011 - Leland Barrow

2012 - Scott Hallberg 2013 - Amadou Diop

2014 - Steven Colquitt

2015 - Mark Delafchell



2015 UGAAA Employee of the Year Mark Delafchell receives the Dewey Dean Employee of the Year award. With Mark at the presentation in April of 2015, (L-R) father Robert Delafchell, brother Michael Delafchell, mother Setsuko Delafchell, Dewey Dean's brother Terry and J. Reid Parker Director of Athletics Greg McGarity.



BILL POWELL Outstanding **Service Award**

Named for former Faculty Athletics Rep Bill Powell and presented for outstanding service to the Athletic Association by an individual not employed by the UGAA.

1993 - Bill Powell

1994 - Otis Jones

1995 - Roy Gatchell

1996 - Claude McBride

1997 - Jerry Studdard

1998 - David Hall

1999 - Butch Mulherin

2000 - Allan Barber

2001 - Jack Turner

2002 - Sonny Seiler Family 2003 - Jack Davis

2004 - Dr. Gary Couvillon

2005 - Stu McGarity, Sr. 2006 - Frank Watson 2007 - Wayne Hughes 2008 - Jo Reynolds 2009 - Dan Evans

2010 - Jere Morehead

2011 - Nevel Ollie

2012 - Mike Kennon

2013 - Dr. Ron Elliott

2014 - Kelly Ward

2015 - Derrick Floyd



